

Ontario Energy Board Commission de l'énergie de l'Ontario

DECISION AND RATE ORDER

EB-2016-0091

LONDON HYDRO INC.

Application for electricity distribution rates and other charges beginning May 1, 2017

BEFORE: Emad Elsayed Presiding Member

> Victoria Christie Board Member

Susan Frank Board Member

March 23, 2017

TABLE OF CONTENTS

1	INTRODUCTION AND SUMMARY	2
2	THE PROCESS	4
3	DECISIONS ON THE ISSUES	5
4		6
5	ORDER	.7

SCHEDULE A: SETTLEMENT PROPOSAL

SCHEDULE B: ACCOUNTING ORDERS

SCHEDULE C: TARIFF OF RATES AND CHARGES

1 INTRODUCTION AND SUMMARY

London Hydro Inc. (London Hydro) filed an application with the Ontario Energy Board (OEB) to change its electricity distribution rates effective May 1, 2017 (the Application). Under the OEB Act, distributors must apply to the OEB to change the rates they charge their customers.

London Hydro provides electricity distribution services to approximately 156,800 customers in the City of London, Ontario.

The OEB's policy for rate setting is set out in a report of the OEB entitled "*Renewed Regulatory Framework for Electricity Distributors: A Performance-Based Approach*" (RRF). The RRF provides the distributor with performance-based rate application options that support the cost-effective planning and efficient operation of a distribution network. This framework provides an appropriate alignment between a sustainable, financially viable electricity sector and the expectations of customers for reliable service at a reasonable price.

London Hydro asked the OEB to approve its rates for 2017 with a cost of service application. With the approval of the 2017 base year, London Hydro can apply annually to adjust its distribution rates in each of the next four years using the RRF Price-Cap Incentive rate-setting option. With this option, the approved 2017 rates are adjusted mechanistically based on inflation and the OEB's assessment of London Hydro's efficiency.

The OEB approved four intervenors in this proceeding (School Energy Coalition (SEC), Vulnerable Energy Consumers Coalition (VECC), London Property Management Association (LPMA), and Consumers Council of Canada (CCC)). London Hydro and the intervenors (collectively, the parties) resolved all issues associated with the Application at a January 25 and 26, 2017 settlement conference and filed a Settlement Proposal with the OEB on February 9, 2017.

The OEB held a Settlement Proposal Presentation Day¹ on February 16, 2017. After the Settlement Proposal presentation, the OEB issued its decision, ruling that one section of the Proposal, Issue 3.3.1 (Residential Rate Design) could not be accepted by the OEB.² The OEB allowed the parties additional time to return with an amended Settlement Proposal. The parties presented an amended Settlement Proposal with the Residential Rate Design issue severed from the proposal. The OEB accepted the

¹ The Presentation Day Transcript is available on the OEB website.

² The Settlement Proposal contained a provision where London Hydro would postpone the next step toward fully fixed Residential class rates for one year, pending additional customer consultation.

amended Settlement Proposal. The OEB then addressed the severed issue, and determined that London Hydro should implement the Residential Rate Policy as set out in the OEB Report "A New Distribution Rate Design for Residential Electricity Customers"³.

The Settlement Proposal as approved reduces the applied for 2017 base revenue requirement, as amended following the interrogatory responses, by approximately 2.6% (from \$68,116,946 to \$66,339,088). It also reduces the grossed up revenue deficiency from the amended \$3,453,564 to \$1,185,678 (a reduction of approximately 66%).

In the Settlement Proposal, the intervenors accepted London Hydro's evidence that the level of planned capital expenditures and the rationale for planning and pacing choices are appropriate to maintain system reliability, service quality objectives and the reliable and safe operations of the distribution system.

For a typical residential customer with monthly consumption of 750 kWh, the total bill impacts under the amended Settlement Proposal including OEB's decision on residential rate design and the removal of the Ontario Electricity Support Program Charge⁴ would be a decrease of \$0.95 or 0.75%. The original application showed a bill decrease of \$0.42 per month for the typical residential customer.

The OEB finds that the outcomes of the amended Settlement Proposal are compatible with the operational effectiveness and other performance objectives of the RRFE.⁵ The OEB approves the rates that arise from the amended Settlement Proposal and its decision regarding residential rate design.

³ EB-2012-0410 issued on April 2, 2015

⁴ EB-2017-0135, Decision and Order on Ontario Electricity Support Program Charge, March 23, 2017

⁵ Report of the Board: Renewed Regulatory Framework for Electricity Distributors: A Performance Based Approach, October 18, 2012

2 THE PROCESS

London Hydro filed an application on August 26, 2016 for 2017 rates. The OEB issued a Notice of Application on October 17, 2016, inviting parties to apply for intervenor status. SEC, VECC, LPMA and CCC applied for intervenor status and cost eligibility. All of the parties were granted intervenor status and eligibility for cost awards. OEB staff was also a party in this proceeding.

The OEB issued Procedural Order No.1 on November 25, 2016. This order established, among other things, the timetable for a written interrogatory discovery process and a settlement conference. London Hydro responded to interrogatories and follow-up questions submitted by OEB staff and the intervenors.

The settlement conference took place on January 25 and 26, 2017. London Hydro and the intervenors resolved all issues and filed a Settlement Proposal with the OEB on February 9, 2017 (see Schedule A attached). In a submission filed on February 15, 2017, OEB staff submitted that the OEB should reject the Settlement Proposal as it included a provision that London Hydro not implement the second step of the OEB's Residential Rate Policy as set out in the OEB Report, "A New Distribution Rate Design for Residential Electricity Customers"⁶.

The OEB held a Settlement Proposal Presentation Day where it issued its decision that Issue 3.3.1 (Residential Rate Design) could be severed from the Settlement Proposal. The OEB approved an amended Settlement Proposal. The OEB then addressed the severed issue, ruling that London Hydro must implement the Residential Rate Policy.

London Hydro filed a draft rate order on February 22, 2017, reflecting the OEB's decision. London Hydro also filed an amended Tariff of Rates and Charges, on February 23, 2017 to reflect format and definition changes suggested by OEB staff.

⁶ EB-2012-0410 issued on April 2, 2015

3 DECISIONS ON THE ISSUES

The amended Settlement Proposal filed by the parties and the draft rate order addressed all elements of the OEB's approved issues list for this proceeding, and represented a full settlement of all the issues, with the exception of the Residential Rate Design policy issue. Through the settlement process, the parties agreed to certain reductions to London Hydro's proposed capital expenditures and operating, maintenance and administrative costs. These adjustments resulted in an overall reduction in the costs from those filed in London Hydro's original Application.

Findings

The OEB approves the Settlement Proposal (see Schedule A attached) as amended in the OEB's decision and also approves the draft rate order as amended, to reflect the OEB's decision on the Residential Rate Design policy. The OEB also approves the two Accounting Orders filed with the draft rate order (see Schedule B).

The OEB finds that the amended Settlement Proposal benefits consumers and produces outcomes that are consistent with the operational effectiveness and other performance objectives of the RRFE.

4 IMPLEMENTATION

The new rates are to be effective and implemented May 1, 2017. With the draft rate order and the amended tariff sheets, London Hydro included detailed supporting material, including all relevant calculations showing the impact of the implementation of the decision on its approved revenue requirement, the allocation of the revenue requirement to its rate classes and the determination of the final rates and rate riders, including bill impacts.

The amended tariff sheets included some wording and format changes to ensure consistency with the tariff sheets of other Ontario electricity distributors. The final, approved Tariffs of Rates and Charges are attached as Schedule C to this Decision and Rate Order.

On March 23, 2017, the OEB issued a Decision and Order rescinding the OESP charge effective May 1, 2017 (EB-2017-0135), and that charge has been removed from the attached tariff.

As noted above, VECC, SEC, LPMA and CCC are eligible for cost awards in this proceeding. The OEB has made provision in this Decision and Rate Order for these intervenors to file their cost claims. The OEB will issue its cost award decision after the following steps are completed.

5 ORDER

THE ONTARIO ENERGY BOARD ORDERS THAT:

- The Tariff of Rates and Charges set out in Schedule C of this Order are final effective May 1, 2017, and will apply to electricity consumed, or estimated to have been consumed, on and after May 1, 2017. London Hydro Inc. shall notify its customers of the rate changes no later than the delivery of the first bill reflecting the new rates.
- 2. VECC, SEC, LPMA and CCC shall submit their cost claims no later than 7 days from the date of issuance of this Decision and Rate Order.
- 3. London Hydro Inc. shall file with the OEB and forward to the intervenors any objections to the claimed costs within 14 days from the date of issuance of this Decision and Rate Order.
- 4. The intervenors shall file with the OEB and forward to London Hydro Inc. any responses to any objections for cost claims within 21 days from the date of issuance of this Decision and Rate Order.
- 5. London Hydro Inc. shall pay the OEB's costs incidental to this proceeding upon receipt of the OEB's invoice.

All filings to the OEB must quote the file number, EB-2016-0091, filed through the Board's web portal at <u>https://www.pes.ontarioenergyboard.ca/eservice/</u>, and consist of two paper copies and one electronic copy in searchable / unrestricted PDF format. Filings must clearly state the sender's name, postal address and telephone number, fax number and e-mail address. Parties must use the document naming conventions and document submission standards outlined in the RESS Document Guideline found at <u>http://www.ontarioenergyboard.ca/OEB/Industry</u>. If the web portal is not available parties may email their documents to the address below. Those who do not have internet access are required to submit all filings on a CD in PDF format, along with two paper copies. Those who do not have computer access are required to file seven paper copies.

All communications should be directed to the attention of the Board Secretary at the address below, and be received no later than 4:45 p.m. on the required date.

With respect to distribution lists for all electronic correspondence and materials related to this proceeding, parties must include the Case Manager, Harold Thiessen at

harold.thiessen@ontarioenergyboard.ca and Board Counsel, Ljuba Djurdjevic at ljuba.djurdjevic@ontarioenergyboard.ca.

DATED at Toronto March 23, 2017

ONTARIO ENERGY BOARD

Original Signed By

Kirsten Walli Board Secretary

SCHEDULE A: SETTLEMENT PROPOSAL DECISION AND RATE ORDER LONDON HYDRO INC. EB-2016-0091 MARCH 23, 2017



London Hydro 111 Horton Street P.O. Box 2700 London, ON N6A 4H6

February 9, 2017

Ms. Kirsten Walli Board Secretary Ontario Energy Board P.O. Box 2319 2300 Yonge Street, 27th Floor Toronto, ON M4P 1E4

Re: 2017 Cost of Service Application EB-2016-0091

Dear Ms. Walli:

Please be advised the Parties in this matter have reached a complete settlement. Pursuant to Procedural Order No. 1 please find attached the settlement proposal in this matter as well as supporting documentation.

Should the board have questions regarding this matter please contact Martin Benum at benumm@londonhydro.com or myself at arnoldd@ londonhydro.com

Respectfully Submitted,

Mr. David Arnold Chief Financial Officer; Vice-President of Finance; Corporate Secretary London Hydro Inc. Telephone: 519-661-5800 x 5624



File Number: EB-2016-0091

Date Filed: February 9, 2017

Tab 1 of 1

Settlement Agreement

London Hydro Inc.

2017 Cost of Service Application

Settlement Proposal

EB-2016-0091

Filed: February 8, 2017

Contents

LI	ST OF A	ATTACHMENTS	4
SI	ETTLEM	ENT PROPOSAL	5
SI	JMMAI	τΥ	8
R	RFE OU	TCOMES	10
1	PLA	NNING	11
	1.1	Capital	11
	1.2	OM&A	13
2	REV	ENUE REQUIREMENT	15
	2.1 detern	Are all elements of the Revenue Requirement reasonable, and have they been appropriately nined in accordance with OEB policies and practices?	
	2.1.1 (Cost of Capital	17
	2.1.2 F	Rate Base	19
	2.1.3 V	Vorking Capital Allowance	20
	2.1.4 [Depreciation	22
	2.1.5 T	axes	23
	2.1.6 0	Other Revenue	24
	2.2	Has the revenue requirement been accurately determined based on these elements?	25
3	LOA	D FORECAST, COST ALLOCATION AND RATE DESIGN	26
	-	Are the proposed load and customer forecast, loss factors, CDM adjustments and resulting determinants appropriate, and, to the extent applicable, are they an appropriate reflection o ergy and demand requirements of London Hydro's customers?	
	3.1.1 0	Customer/Connection Forecast	28
	3.1.2 L	.oad Forecast	29
	3.1.1 L	oss Factors	31
	3.1.2 L	RAMVA Baseline	32
	3.2 approp	Is the proposed cost allocation methodology, the allocations and revenue-to-cost ratios priate?	33
	3.3	Are London Hydro's proposals for rate design appropriate?	35
	3.3.1 F	Residential Rate Design	37
	3.4 approp	Are the proposed Retail Transmission Service Rates and Low Voltage service rates priate?	38
	3.4.1 F	Retail Transmission Service Rates	39

EB-2016- Settlement Prop Page 3 3.5 Is London Hydro's proposal to dissolve the current microFIT class and assign microFIT/FIT customers to the GS<50 kW and GS>50 kW rate classes, based on boilerplate ratings without application of volumetric distribution rates, appropriate?	oosal of 50 2017
3.6 Is London Hydro's proposal to apply volumetric distribution rates based on gross absolute volumetric values to net-metered customers appropriate?	.41
 Is London Hydro's Proposal to implement a new charge for cellular meter reading appropriate 42 	?
ACCOUNTING	.43
4.1 Have all impacts of any changes in accounting standards, policies, estimates, and adjustmer been properly identified and recorded, and is the rate-making treatment of each of these impacts appropriate?	
4.2 Are London Hydro's proposals for deferral and variance accounts, including the balances in existing accounts and their disposition, requests for new accounts and the continuation of existing accounts, appropriate?	
4.2.1 Effective Date	.49
ATTACHMENTS	.50

London Hydro Inc.

LIST OF ATTACHMENTS

- 1. Revenue Requirement Workform
- 2. Proposed Tariff Sheet
- 3. Bill Impacts
- 4. 2016 and 2017 Fixed Asset Continuity Schedule
- 5. Accounting Order OPEB's

Note:

London Hydro Inc. has filed revised models as evidence to support this Settlement Proposal. The models have been filed through the OEB's e-filing service and include:

- a) London Hydro Settlement 2013 Load Profile 2017.xlsx
- b) London Hydro Settlement 2017 DVA Class A B.xlsx
- c) London Hydro Settlement 2017 DVA Continuity Schedule.xlsm
- d) London Hydro Settlement 2017_Test_year_Income_Tax_PILs_Workform.xlsm
- e) London Hydro Settlement ACM Model.xlsm
- f) London Hydro Settlement Chapter 2 Appendices.xlsm
- g) London Hydro Settlement Cost Allocation Model.xlsm
- h) London Hydro Settlement Load Forecast Settlement Version.xlsx
- i) London Hydro Settlement LRAMVA Work Form.xlsm
- j) London Hydro Settlement RRWF.xlsm
- k) London Hydro Settlement RTSR.xlsm
- I) London Hydro Settlement Smart Grid Disposal Generator.xlsm
- m) London Hydro Settlement Tariff Sheet Model.xlsm

The models listed below have not been impacted by this Settlement Proposal, and therefore have not been revised. The most current versions of these models have been filed in conjunction with Interrogatory Responses, or in conjunction with Technical Conference Undertakings, as required:

a) 2017 Load Forecast Model - Wholesale

SETTLEMENT PROPOSAL

London Hydro Inc. (the "Applicant" or "LH") filed a Cost of Service application with the Ontario Energy Board (the "OEB") on August 26, 2016 under section 78 of the *Ontario Energy Board Act, 1998*, S.O. 1998, c. 15, (Schedule B) (the "Act"), seeking approval for changes to the rates that LH charges for electricity distribution, to be effective May 1, 2017 (OEB file number EB-2016-0091) (the "Application").

The OEB issued a Letter of Direction and Notice of Application on October 17, 2016. In Procedural Order No. 1, dated November 25, 2016, the OEB approved VECC, LPMA, SEC, and CCC for intervenor status as well as prescribing dates for the following: written interrogatories from OEB staff, VECC, LPMA, SEC, and CCC; LH's responses to interrogatories; a Settlement Conference; and various other elements in the proceeding.

Following the receipt of interrogatories, LH filed its interrogatory responses with the OEB on January 17, 2017.

On January 20, 2017, following interrogatories, OEB Staff submitted a proposed issues list as agreed to by the parties. On January 20, 2017 the OEB issued its decision on the proposed issues list, approving the list submitted by OEB staff as the final issues list (the "Issues List").

The settlement conference was convened on January 25 and 26, 2017 in accordance with the OEB's *Rules of Practice and Procedure* (the "Rules") and the OEB's Practice Direction on Settlement Conferences (the "Practice Direction"). Mr. Chris Haussmann acted as facilitator for the Settlement Conference.

LH and the following intervenors (the "Intervenors"), participated in the Settlement Conference:

- Vulnerable Energy Consumers Coalition ("VECC");
- London Property Management Association ("LPMA");
- School Energy Coalition ("SEC").
- Consumers Council of Canada ("CCC")

LH and the Intervenors are collectively referred to below as the "Parties".

Ontario Energy Board staff ("OEB staff") also participated in the Settlement Conference. The role adopted by OEB staff is set out on page 5 of the Practice Direction. Although OEB staff is not a party to this Settlement Proposal, as noted in the Practice Direction, OEB staff who did participate in the Settlement Conference are bound by the same confidentiality and privilege rules that apply to the Parties to the proceeding.

This document is called a "Settlement Proposal" as this is a proposal, by the Parties, presented to the OEB to settle the issues in this proceeding. It is termed a proposal as between the Parties and the OEB. However, as between the Parties, and subject only to the OEB approval of this Settlement Proposal, this document is intended to be a legal agreement, creating mutual obligations, and binding and enforceable in accordance with its terms. As set forth later in this Preamble, this agreement is subject to a condition subsequent, that if it is not accepted by the OEB in its entirety, then unless amended by the Parties it is null and void and of no further effect. In entering into this agreement, the Parties understand and agree that, pursuant to the Act, the OEB has exclusive jurisdiction with respect to the interpretation and enforcement of the terms hereof.

These settlement proceedings are subject to the rules relating to confidentiality and privilege contained in the Practice Direction. The Parties acknowledge that this settlement proceeding is confidential in accordance with the OEB's Practice Direction on settlement conferences. The Parties understand that confidentiality in that context does not have the same meaning as confidentiality in the OEB's Practice Direction on Confidential Filings, and the rules of that latter document do not apply. Instead, in this settlement conference, and in this Settlement Proposal, the specific rules with respect to confidentiality and privilege set out in the Practice Direction on Settlement Conferences, as amended on October 28, 2016, apply. Parties have interpreted the revised Practice Direction to mean that the documents and other information provided during the course of the settlement proceeding, the discussion of each issue, the offers and counter-offers, and the negotiations leading to the settlement – or not – of each issue during the settlement conference are strictly privileged and without prejudice. None of the foregoing is admissible as evidence in this proceeding, or otherwise, with one exception, the need to resolve a subsequent dispute over the interpretation of any provision of this Settlement Proposal. Further, the Parties shall not disclose those documents or other information to persons who were not attendees at the Settlement Conference. However, the Parties agree that "attendees" is deemed to include, in this context, persons who were not physically in attendance at the Settlement Conference but were a) any persons or entities that the Parties engage to assist them with the settlement conference, and b) any persons or entities from whom they seek instructions with respect to the negotiations; in each case provided that any such persons or entities have agreed to be bound by the same confidentiality provisions.

This Settlement Proposal provides a brief description of each of the settled issues, as applicable, together with references to the evidence. The Parties agree that references to the "evidence" in this Settlement Proposal shall, unless the context otherwise requires, include a) additional information included by the Parties in this Settlement Proposal, and b) the Appendices to this document. The supporting Parties for each settled issue, as applicable, agree that the evidence in respect of that settled issue, as applicable, is sufficient in the context of the overall settlement to support the proposed settlement, and the sum of the evidence in this proceeding provides an appropriate evidentiary record to support acceptance by the OEB of this Settlement Proposal. The Parties agree that references to the evidence in this Settlement Proposal shall, unless the context otherwise requires, include, in addition to the Application, the responses to interrogatories, responses to clarification questions and undertakings, and all other components of the

record up to and including the date hereof, including additional information included by the Parties in this Settlement Proposal and the Attachments to this document.

Included with the Settlement Proposal are Attachments that provide further support for the proposed settlement. The Parties acknowledge that the Attachments were prepared by LH. While the Intervenors and OEB Staff have reviewed the Attachments, the Intervenors are relying on the accuracy of the Attachments and the underlying evidence in entering into this Settlement Proposal.

For ease of reference, this Settlement Proposal follows the format of the final Approved Issues List.

The Parties have reached a full settlement with respect to the issues in this proceeding.

According to the Practice Direction (p.4), the Parties must consider whether a Settlement Proposal should include an appropriate adjustment mechanism for any settled issue that may be affected by external factors. These adjustments are specifically set out in the text of the Settlement Proposal.

The Parties have settled the issues as a package, and none of the parts of this Settlement Proposal are severable. If the OEB does not accept this Settlement Proposal in its entirety, then there is no settlement (unless the Parties agree in writing that any part(s) of this Settlement Proposal that the OEB does not accept may continue as a valid settlement without inclusion of any part(s) that the OEB does not accept.)

In the event that the OEB directs the Parties to make reasonable efforts to revise the Settlement Proposal, the Parties agree to use reasonable efforts to discuss any potential revisions, but no Party will be obligated to accept any proposed revision. The Parties agree that all of the Parties must agree with any revised Settlement Proposal as it relates to that issue, or take no position, prior to its resubmission to the OEB.

Unless stated otherwise, the settlement of any particular issue in this proceeding and the positions of the Parties in this Settlement Proposal are without prejudice to the rights of the Parties to raise the same issue and/or to take any position thereon in any other proceeding, whether or not LH is a party to such proceeding, provided that no Party shall take a position that would result in the Agreement not applying in accordance with the terms contained herein.

Where in this Agreement, the Parties "Accept" the evidence of LH, or "agree" to a revised term or condition, including a revised budget or forecast, then unless the Agreement expressly states to the contrary, the words "for the purpose of settlement of the issues herein" shall be deemed to qualify that acceptance or agreement.

SUMMARY

In reaching this Settlement, the Parties have been guided by the Filing Requirements for 2017 rates and the Approved Issues List.

This Settlement Proposal reflects a full settlement of the issues in the proceeding. The Parties have described below, in detail, areas where they have settled an issue by agreeing to adjustments to the Application as updated.

The Parties note that this Settlement Proposal includes all tables, appendices and the live Excel models that represent the evidence and the settlement between the Parties at the time of filing the settlement proposal.

A Revenue Requirement Work Form, incorporating all terms that have been agreed to in this Proposal is filed with the Settlement Proposal. Through the settlement process, LH has agreed to certain adjustments to its original 2017 Application. The changes are described in the following sections.

LH has provided the following Table 1 highlighting the changes to its Rate Base and Capital, Operating Expenses and Revenue Requirement from LH's Application as filed as a result of interrogatories and this Settlement Proposal.

Description		Application (A)	IR/TC Responses(B)	Variance (C) = (B) - (A)	Settlement (D)	Variance (E) = (D) - (B)
Cost of Capital	Regulated Return on Capital	15,393,336	15,557,979	164,643	15,210,905	(347,074)
	Regulated Rate of Return	5.10%	5.10%	0.00%	5.08%	(0.02)%
Rate Base &	Rate Base	301,772,414	305,000,090	3,227,676	299,568,785	(5,431,305)
Capital	Working Capital	438,336,563	446,181,266	7,844,703	450,610,715	4,429,449
Expenditures	Working Capital Allowance	38,003,780	38,683,916	680,136	33,795,804	(4,888,112)
Operating	Amortization/Depreciation	17,128,312	17,278,391	150,079	17,272,758	(5,633)
	Grossed Up Income Taxes	1,199,406	1,147,739	(51,667)	982,051	(165,688)
Expenses	OM&A	39,097,000	39,097,000	0	37,880,700	(1,216,300)
	Service Revenue					
	Requirement	72,818,055	73,081,110	263,055	71,346,413	(1,734,697)
Revenue	Other Revenues	4,964,164	4,964,164	0	5,007,326	43,162
Requirement						
nequirement	Base Revenue Requirement	67,853,891	68,116,946	263,055	66,339,088	(1,777,858)
	Grossed Up Revenue					
	Deficiency/(Sufficiency)	3,113,099	3,453,564	340,465	1,185,678	(2,267,886)

Table 1: Revenue Requirement

Based on the foregoing, and the evidence and rationale provided below, the Parties accept this Settlement Proposal as appropriate and recommend its acceptance by the OEB.

Table 2 below illustrates the updated Bill Impacts based on the results of this Settlement Proposal.

Table 2: Bill Impact Summary

Customer Classification and	Energy kWh	Demand kW	Total Bill							
Billing Type					Chan	ge				
			Current Rates	Settlement	\$	%				
Residential; TOU	750		133.53	133.60	0.07	0.05%				
GS<50 kW	2,000		350.65	351.10	0.45	0.13%				
GS>50 kW		200	13,321.34	12,615.91	(705.43)	(5.30)%				
Co-Gen		1,372	49,287.09	47,130.14	(2,156.95)	(4.38)%				
Large User		18,000	1,433,110.53	1,414,485.39	(18,625.14)	(1.30)%				
Street Lighting		0.1	10.25	10.09	(0.16)	(1.56)%				
Sentinel Lighting		0.3	22.55	24.63	2.08	9.22%				
USL	296		51.55	51.96	0.41	0.80%				

RRFE OUTCOMES

The Parties accept the Applicant's compliance with the Board's required outcomes as defined by the Renewed Regulatory Framework for Electricity (RRFE). Subject to the adjustments noted in this Settlement Proposal, the Parties accept that LH's proposed rates in the 2017 Test Year will, in all reasonably foreseeable circumstances, allow the Applicant to meet its obligations to its customers while maintaining its financial viability.

1 PLANNING

1.1 Capital

Is the level of planned capital expenditures appropriate and is the rationale for planning and pacing choices appropriate and adequately explained, giving due consideration to:

- Customer feedback and preferences;
- Productivity;
- Compatibility with historical expenditures;
- Compatibility with applicable benchmarks;
- Reliability and service quality;
- Impact on distribution rates;
- Trade-offs with OM&A spending;
- Government-mandated obligations; and
- The objectives of London Hydro and its customers.

Full Settlement

Subject to:

- an increase of \$1,000,000 in the forecasted contributions in aid of construction for the 2017 Test Year from \$2,101,000 to \$3,101,000 as shown in App. 2 BA Fixed Asset Continuity;
- the reduction of the forecast contribution in aid of construction payable to Hydro One for the Talbot Transmission Station in the related ACM application from \$1,000,000 to \$500,000 as shown in the updated ACM model; and
- an adjustment of \$92,700 to account for the removal of capitalized amounts related to the change in accounting for OPEBs costs from an accrual basis to a cash basis pending the Board resolution in EB-2015-0040.

The Parties accept the 2017 capital expenditures as appropriate.

A summary of gross capital expenditures is presented in Table 3 below. Note that the only adjustment affecting Gross Capital Expenditures is the OPEB's reduction applied on a prorated basis. The adjustment to contributions in aid of construction for the 2017 Test Year are reflected in Table 3.1 which calculates the Average Net Fixed Assets used in the calculation of Cost Of Capital.

Table 3: 2017 Gross Capital Expenditures

Category	Application (A)	IR/TC Responses(B)	Variance (C) = (B) - (A)	Settlement (D)	Variance (E) = (D) - (B)
System Access	8,441,000	8,441,000	0	8,412,400	(28,600)
System Renewal	14,319,000	14,319,000	0	14,277,500	(41,500)
System Service	895,000	895,000	0	892,500	(2,500)
General Plant	8,920,000	8,920,000	0	8,899,900	(20,100)
Total Expenditure	32,575,000	32,575,000	0	32,482,300	(92,700)

The Parties accept the evidence of LH that the level of planned capital expenditures and the rationale for planning and pacing choices are appropriate in order to maintain system reliability, service quality objectives and the reliable and safe operations of the distribution system.

Table 3.1: Average Net Fixed Assets

	Ap	plication (A)	IR/1	FC Responses(B)	Va	riance (C) = (B) - (A)	Sett	lement (D)	Varianc	e (E) = (D) - (B)
	_									
Opening Gross Fixed Assets (2016)	\$	451,710,106	\$	450,224,234	\$	(1,485,872)	\$4	50,224,234	\$	-
Closing Net Fixed Assets(2017)	\$	469,319,009	\$	466,585,116	\$	(2,733,892)	\$4	65,477,163	\$	(1,107,954
Average Net Fixed Assets	\$	460,514,557	\$	458,404,675	\$	(2,109,882)	\$4	57,850,699	\$	(553,977
Opening Accumulated Depreciation (2016)	\$	(193,199,445)	\$	(189,118,010)	\$	4,081,435	\$(1	89,118,010)	\$	-
Closing Accumulated Depreciation (2017)	\$	(200,449,709)	\$	(195,216,298)	\$	5,233,411	\$(1	95,194,731)	\$	21,567
Average Accumulated Depreciation	\$	(196,824,577)	\$	(192,167,154)	\$	4,657,423	\$(1	92,156,371)	\$	10,783
1576 CGAAP To IFRS (2016)	\$	157,307	\$	157,307	\$	-	\$	157,307	\$	-
1576 CGAAP To IFRS (2017)	\$	-	\$	-	\$	-	\$	-	\$	-
Average 1576 CGAAP To IFRS	\$	78,654	\$	78,654	\$	-	\$	78,654	\$	-
			•						•	
Average Net Fixed Assets	\$	263,768,634	\$	266,316,175	\$	2,547,541	\$2	65,772,981	\$	(543,193

Evidence References

- Ex.1/Tab 1/Sch.2 Executive Summary/Management Discussion and Analysis
- Ex.1/Tab 5/Sch.4 Rate Base and Capital Plan
- Exhibit 2: Rate Base, Including Ex.2/Tab 3/Sch.1/Att.6 Distribution System Plan

IR Responses

- 2-Staff-12 to 2-Staff-40
- 2-CCC-23 & 2-CCC-24
- 2-LPMA-5 to 2-LPMA-22
- 2-SEC-13 & 2-SEC-14
- 2-VECC-8 to 2-VECC-22
- Supplemental 2-LPMA-1

Supporting Parties

LH, VECC, LPMA, SEC, CCC

1.2 OM&A

Is the level of planned OM&A expenditures appropriate and is the rationale for planning choices appropriate and adequately explained, giving due consideration to:

- Customer feedback and preferences;
- Productivity;
- Compatibility with historical expenditures;
- Compatibility with applicable benchmarks;
- Reliability and service quality;
- Impact on distribution rates;
- Trade-offs with capital spending;
- Government-mandated obligations; and
- The objectives of London Hydro and its customers.

Full Settlement

The Parties have agreed to a reduction in the applied for total OM&A expenses for 2017 in the amount of \$1,000,000. The Parties have also agreed that LH will move to recording OPEB costs on a cash basis rather than its current practice to record them on an accrual basis pending the OEB's decision in EB-2015-0040, the impact of this is a reduction of \$216,300 in the OM&A Test Year. Subject to these changes the Parties accept the evidence of LH that this adjusted level of planned OM&A expenditures for 2017 and the rationale for planning and pacing choices are appropriate in order to maintain system reliability, service quality objectives and the reliable and safe operations of the distribution system.

LH has accounted for illustrative purposes the \$1,216,300 reduction in OMA and OPEB costs across all OM&A categories, other than in the Community Relations budget. The Parties understand and agree that LH has the discretion and responsibility to manage the proposed reduction as it sees fit during the test year.

Description	Application (A)	IR/TC Responses(B)	Variance (C) = (B) - (A)	Settlement (D)	Variance (E) = (D) - (B)
Operations	10,026,900	10,026,900	0	9,654,835	(372,065)
Maintenance	8,212,047	8,212,047	0	7,896,612	(315,435)
Billing and Collecting	5,600,023	5,600,023	0	5,313,923	(286,100)
Community Relations	225,974	225,974	0	225,974	0
Administrative and General	15,032,056	15,032,056	0	14,789,356	(242,700)
Total Expenditure	39,097,000	39,097,000	0	37,880,700	(1,216,300)

Table 4: 2017 Test Year OM&A Expenditures

Evidence References

- Ex.1/Tab 1/Sch.2 Executive Summary/Management Discussion and Analysis
- Ex.1/Tab 5/Sch.5 OM&A Expense
- Exhibit 4: Operating Costs

IR Responses

- 4-Staff-43 to 4-Staff-51
- 4-CCC-25 to 4-CCC-28
- 4-LPMA-33 to 4-LPMA-45
- 4-SEC-15 to 4-SEC-20
- 4-VECC-32 to 4-VECC-52
- Supplemental 4-Staff-49, 4-Staff-50, & 4-Staff-56
- Supplemental 4-LPMA-3 to 4-LPMA-7
- Supplemental 4-VECC-73

Supporting Parties

LH, VECC, LPMA, SEC, CCC

2 REVENUE REQUIREMENT

2.1 Are all elements of the Revenue Requirement reasonable, and have they been appropriately determined in accordance with OEB policies and practices?

Full Settlement

The parties agree that the methodology used by LH to calculate the Revenue Requirement is appropriate.

A summary of the adjusted Revenue Requirement reflecting adjustments and settled issues in accordance with the above is presented in Table 5 below.

Table 5: Revenue Requirement

Description		Application (A)	IR/TC Responses(B)	Variance (C) = (B) - (A)	Settlement (D)	Variance (E) = (D) - (B)
Cost of Capital	Regulated Return on Capital	15,393,336	15,557,979	164,643	15,210,905	(347,074)
	Regulated Rate of Return	5.10%	5.10%	0.00%	5.08%	(0.02)%
Rate Base &	Rate Base	301,772,414	305,000,090	3,227,676	299,568,785	(5,431,305)
Capital	Working Capital	438,336,563	446,181,266	7,844,703	450,610,715	4,429,449
Expenditures	Working Capital Allowance	38,003,780	38,683,916	680,136	33,795,804	(4,888,112)
Onerating	Amortization/Depreciation	17,128,312	17,278,391	150,079	17,272,758	(5,633)
Operating Exponence	Grossed Up Income Taxes	1,199,406	1,147,739	(51,667)	982,051	(165,688)
Expenses	OM&A	39,097,000	39,097,000	0	37,880,700	(1,216,300)
	Service Revenue					
	Requirement	72,818,055	73,081,110	263,055	71,346,413	(1,734,697)
Revenue	Other Revenues	4,964,164	4,964,164	0	5,007,326	43,162
Requirement	Base Revenue Requirement	67,853,891	68,116,946	263,055	66,339,088	(1,777,858)
	Grossed Up Revenue					
	Deficiency/(Sufficiency)	3,113,099	3,453,564	340,465	1,185,678	(2,267,886)

An updated Revenue Requirement Work Form Model has been filed though the OEB's e-filing service, and a copy is included in the attachments to this Agreement.

Evidence References

- Ex.1/Tab 5/Sch.1 Revenue Requirement
- Exhibit 6 Calculation of Revenue Deficiency or Sufficiency
- Test Year RRWF

IR Responses

- 6-LPMA-49 & 6-LPMA-50
- Updated RRWF

London Hydro Inc. EB-2016-0091 Settlement Proposal Page 16 of 50 Filed: February 8, 2017

Supporting Parties

LH, VECC, LPMA, SEC, CCC

2.1.1 Cost of Capital

Full Settlement

The Parties agree to LH's proposed cost of capital parameters as updated to reflect the OEB's deemed cost of capital parameters for the 2017 test year, subject to the following adjustment:

LH has agreed to adjust the cost of capital calculation by removing the forecast 2017 debt issuance ٠ at a long term debt rate of 3%, and instead has used only the debt rates for all existing instruments. The effect of this is to reduce the proposed 2017 cost of debt from 2.71% to 2.67%.

	Debt instruments												
	This table must be completed for all required historical years, the bridge year and the test year.												
	Year 2017												
			Affiliated or Third-	Fixed or		Term	Principal			1			Additional
Row	Description	Lender	Party Debt?	Variable-Rate?	Start Date	(years)	(\$)	Rate (%) 2	Days O/S	Ave	rage Balance	Interest (\$) 1	Comments, if any
	Unsecured, non-revolving term instalment									1			
	loan bearing interest at the 7.58 year												
	Bankers' Acceptance rate of 2.46% plus a stamping fee of 0.19%, interest only												
		Royal Bank	Third-Party	Fixed Rate	29-Nov-14	8	\$ 85,000,000	2.650%	365	\$	85,000,000	\$ 2,252,500	
	Unsecured, non-revolving term instalment						, , ,			r'			
	loan bearing interest at the												
	7.75 year Bankers' Acceptance rate of												
	2.43% plus a stamping												
	fee of 0.9%, payable in monthly instalments of \$192												
		Royal Bank	Third-Party	Fixed Rate	1-Oct-10	9	\$ 3,826,000	3.330%	365	\$	3,826,000	\$ 127,406	
4												s -	
										_			
Total							\$ 88,826,000	2.67%		\$	88,826,000	\$ 2,379,906	

Appendix 2-OB Debt Instruments

Table 6 below details the cost of capital calculation.

Table 6: Cost of Capital Calculation

Capitalization/Cost of Capital

Initial Application Debt (%) (S) (%) (S) 1 Longtern Debt 56.0% $S168.992.552$ 2.71% $S4.522.641$ 2 Short-tern Debt 60.0% $S120.0708.967$ 1.76% $S4.522.641$ 3 Total Debt 60.00% $S120.0708.965$ 8.78% $S10.598.247$ 4 Common Equity 40.00% $S120.708.965$ 8.78% $S10.598.247$ 7 Total Equity 40.00% $S120.708.965$ 8.78% $S10.598.247$ 7 Total 100.00% $S301.772.414$ 5.10% $S10.598.247$ 7 Total 100.00% $S120.708.965$ 8.78% $S10.598.247$ 7 Total 100.00% $S10.717.2.414$ $S.10.598.247$ $S10.598.247$ 7 Total 100.00% $S1170.801.587$ 2.71% $S4.631.698$ 2 Short-tern Debt 40.00% $S122.001.134$ 8.78% $S10.711.700$ 5 Fr	Line No.	Particulars	Capitaliz	ation Ratio	Cost Rate	Return
$\begin{array}{c c c c c c c c c c c c c c c c c c c $			Initial A	pplication		
$ \begin{array}{c c c c c c c c c c c c c c c c c c c $			(%)	(\$)	(%)	(\$)
$\begin{array}{c c c c c c c c c c c c c c c c c c c $						
$\begin{array}{c c c c c c c c c c c c c c c c c c c $						
$\begin{array}{c c c c c c c c c c c c c c c c c c c $						
$\begin{array}{c c c c c c c c c c c c c c c c c c c $	3	Total Debt	60.00%	\$181,063,448	2.65%	\$4,795,089
$ \begin{array}{c c c c c c c c c c c c c c c c c c c $		Equity				
	4	Common Equity	40.00%	\$120,708,965	8.78%	\$10,598,247
$\begin{array}{c ccccccccccccccccccccccccccccccccccc$	5	Preferred Shares	0.00%	\$ -	0.00%	\$ -
$\begin{array}{c c c c c c c c c c c c c c c c c c c $	6	Total Equity	40.00%	\$120,708,965	8.78%	\$10,598,247
$\begin{array}{c ccccccccccccccccccccccccccccccccccc$	7	Total	100.00%	\$301,772,414	5.10%	\$15,393,336
$\begin{array}{c ccccccccccccccccccccccccccccccccccc$			Applicati	ion Undato		
$\begin{tabular}{ c c c c c c c c c c c c c c c c c c c$			Applicati			
1 Long-term Debt 56.00% \$170,801,587 2.71% \$4,631,698 2 Short-term Debt 4.00% \$12,200,113 1.76% \$214,722 3 Total Debt 60.00% \$183,001,701 2.65% \$4,846,420 4 Common Equity Preferred Shares 0.00% \$122,001,134 8.78% \$10,711,700 7 Total Equity 40.00% \$122,001,134 8.78% \$10,711,700 7 Total 100.00% \$305,002,835 5.10% \$15,558,119 Per Board Decision (%) (\$) (%) \$147,758,520 2.67% \$4,479,152 9 Short-rem Debt 56.00% \$117,982,751 1.76% \$24,10,896 10 Total Debt 60.00% \$117,97,741,271 2.61% \$4,690,049 11 Common Equity 40.00% \$119,827,514 8.78% \$10,520,856 13 Total Equity 40.00% \$119,827,514 8.78% \$10,520,856			(%)	(\$)	(%)	(\$)
$\begin{array}{c ccccccccccccccccccccccccccccccccccc$				* - = 0 0 0 1 = 0 =		.
3 Total Debt 60.00% \$183,001,701 2.65% \$4,846,420 4 Common Equity Preferred Shares 40.00% \$122,001,134 8.78% \$10,711,700 5 Preferred Shares 0.00% \$122,001,134 8.78% \$10,711,700 7 Total Equity 40.00% \$122,001,134 8.78% \$10,711,700 7 Total 100.00% \$305,002,835 5.10% \$15,558,119 Per Board Decision (%) (\$) (%) (\$) \$4,479,152 9 Short-term Debt 56.00% \$167,758,520 2.67% \$4,479,152 9 Short-term Debt 4.00% \$119,827,511 1.76% \$240,896 10 Total Debt 40.00% \$119,827,514 8.78% \$10,520,856 12 Prefered Shares 0.00% \$119,827,514 8.78% \$10,520,856 13 Total Equity 40.00% \$119,827,514 8.78% \$10,520,856						
$\begin{array}{c c c c c c c c c c c c c c c c c c c $						
4 Common Equity Preferred Shares 40.00% 0.00% \$122,001,134 8.78% 0.00% \$10,711,700 5 Total Equity 40.00% \$122,001,134 8.78% \$10,711,700 7 Total 100.00% \$305,002,835 5.10% \$15,558,119 Per Board Decision (%) (\$) (%) (\$) 8 Long-term Debt 56.00% \$167,758,520 2.67% \$4,479,152 9 Short-term Debt 60.00% \$119,827,511 1.76% \$210,896 10 Total Debt 60.00% \$119,827,514 8.78% \$10,520,856 13 Total Equity 40.00% \$119,827,514 8.78% \$10,520,856	3	Total Debt	60.00%	\$183,001,701	2.65%	\$4,846,420
5 Preferred Shares 0.00% \$- 0.00% \$- \$- 0.00% \$- \$- \$- 0.00% \$- \$- \$- 0.00% \$- \$- \$- 0.00% \$-						
6 Total Equity 40.00% \$122,001,134 8.78% \$10,711,700 7 Total 100.00% \$305,002,835 5.10% \$15,558,119 Per Board Decision (%) (\$) (\$) (\$) 8 Long-term Debt 56.00% \$167,758,520 2.67% \$4,479,152 9 Short-term Debt 56.00% \$119,827,551 1.76% \$210,886 10 Total Debt 60.00% \$179,741,271 2.61% \$4,690,049 11 Common Equity 40.00% \$119,827,514 8.78% \$10,520,856 12 Preferred Shares 0.00% \$119,827,514 8.78% \$10,520,856 13 Total Equity 40.00% \$119,827,514 8.78% \$10,520,856						
7 Total 100.00% \$305,002,835 5.10% \$15,558,119 Per Board Decision (%) (\$) (%) (\$) 9 Short-term Debt 56.00% \$167,758,520 2.67% \$4,479,152 9 Short-term Debt 56.00% \$119,82,751 1.76% \$210,896 10 Total Debt 60.00% \$119,827,514 8.78% \$10,520,856 11 Common Equity 40.00% \$119,827,514 8.78% \$10,520,856 13 Total Equity 40.00% \$119,827,514 8.78% \$10,520,856						
Per Board Decision 0% (%)<	6	Total Equity	40.00%	\$122,001,134	8.78%	\$10,711,700
Debt (%) (\$) (%) (\$) 8 Long-term Debt 56.00% \$167,758,520 2.67% \$4,479,152 9 Short-term Debt 4.00% \$11,982,751 1.76% \$210,896 10 Total Debt 60.00% \$179,741,271 2.61% \$4,690,049 Equity 40.00% \$119,827,514 8.78% \$10,520,856 12 Preferred Shares 0.00% \$119,827,514 8.78% \$10,520,856 13 Total Equity 40.00% \$119,827,514 8.78% \$10,520,856	7	Total	100.00%	\$305,002,835	5.10%	\$15,558,119
Debt Schotter Schotter <th< td=""><td></td><td></td><td>Per Boar</td><td>rd Decision</td><td></td><td></td></th<>			Per Boar	rd Decision		
Debt 56.00% \$167,758,520 2.67% \$4,479,152 9 Short-term Debt 50.00% \$11,982,751 1.76% \$210,896 10 Total Debt 60.00% \$179,741,271 2.61% \$4,690,049 11 Common Equity 40.00% \$119,827,514 8.78% \$10,520,856 12 Preferred Shares 0.00% \$119,827,514 8.78% \$10,520,856 13 Total Equity 40.00% \$119,827,514 8.78% \$10,520,856			(0/)	(*)	(0/)	
8 Long-term Debt 56.00% \$167,758,520 2.67% \$4,479,152 9 Short-term Debt 4.00% \$11,982,751 1.76% \$210,896 10 Total Debt 60.00% \$179,741,271 2.61% \$4,499,152 11 Common Equity 40.00% \$119,827,514 8.78% \$10,520,856 12 Preferred Shares 0.00% \$119,827,514 8.78% \$10,520,856 13 Total Equity 40.00% \$119,827,514 8.78% \$10,520,856		Debt	(%)	(\$)	(%)	(\$)
9 Short-term Debt 4.00% \$11,982,751 1.76% \$210,896 10 Total Debt 60.00% \$179,741,271 2.61% \$4,690,049 11 Common Equity 40.00% \$119,827,514 8.78% \$10,520,856 12 Preferred Shares 0.00% \$119,827,514 8.78% \$10,520,856 13 Total Equity 40.00% \$119,827,514 8.78% \$10,520,856	8		56.00%	\$167 758 520	2 67%	\$4 479 152
I0 Total Debt 60.00% \$179,741,271 2.61% \$4,690,049 Equity 11 Common Equity 40.00% \$119,827,514 8.78% \$10,520,856 12 Preferred Shares 0.00% \$119,827,514 8.78% \$10,520,856 13 Total Equity 40.00% \$119,827,514 8.78% \$10,520,856						
11 Common Equity 40.00% \$119,827,514 8.78% \$10,520,856 12 Preferred Shares 0.00% \$19,827,514 8.78% \$10,520,856 13 Total Equity 40.00% \$119,827,514 8.78% \$10,520,856	-					
11 Common Equity 40.00% \$119,827,514 8.78% \$10,520,856 12 Preferred Shares 0.00% \$19,827,514 8.78% \$10,520,856 13 Total Equity 40.00% \$119,827,514 8.78% \$10,520,856						
12 Preferred Shares 0.00% \$- 0.00% \$-<	11		40.00%	¢110 927 514	0 700/	\$10 E20 8E6
13 Total Equity 40.00% \$119,827,514 8.78% \$10,520,856						
14 Total 100.00% \$299,568,786 5.08% \$15,210,905	13	rotal Equity	40.00%	φ11 3 ,027,514	0.7070	φ10,020,000
	14	Total	100.00%	\$299,568,786	5.08%	\$15,210,905

Evidence References

- Ex.1/Tab 5/Sch.6 Cost of Capital
- Exhibit 5 Cost of Capital and Capital Structure

IR Responses

- 5-LPMA-46 to 5-LPMA-48
- 5-VECC-53 to 5-VECC-54

Supporting Parties

LH, VECC, LPMA, SEC, CCC

2.1.2 Rate Base

Full Settlement

Parties have agreed to reduce the Working Capital Allowance from 8.67% to 7.5% (see Issue 2.1.3). This reduces Rate Base by \$4,890,856. The Parties accept the evidence of LH that the Rate Base calculations, after making the adjustment to the working capital rate base as detailed in this Settlement Proposal, are reasonable and have been appropriately determined in accordance with OEB policies and practices.

Table 7 below outlines LH's Rate Base calculation.

Table 7: Rate Base

Description	Application (A)	IR/TC Responses(B)	Variance (C) = (B) - (A)	Settlement (D)	Variance (E) = (D) - (B)
Gross Fixed Assets (Average)	460,593,211	458,483,329	(2,109,882)	457,850,699	(632,630)
Accumulated Depreciation (Average)	(196,824,577)	(192,167,154)	4,657,423	(192,077,717)	89,437
Net Fixed Assets (Average)	263,768,634	266,316,175	2,547,541	265,772,981	(543,194)
Working Capital Base	438,336,563	446,212,920	7,876,357	450,610,715	4,397,795
Working Capital Allowance (%)	8.67%	8.67%	0	7.5%	(1.17)%
Allowance for Working Capital	38,003,780	38,686,660	682,880	33,795,804	(4,890,856)
Total Rate Base	301,772,414	305,002,835	3,230,421	299,568,785	(5,434,050)

Evidence References

- Ex.1/Tab 5/Sch.4 Rate Base and Capital Plan
- Exhibit 2 Rate Base

IR Responses

- 2-Staff-12 to 2-Staff-40
- 2-CCC-23 & 2-CCC-24
- 2-LPMA-5 to 2-LPMA-22
- 2-SEC-13 & 2-SEC-14
- 2-VECC-8 to 2-VECC-22
- Supplemental 2-LPMA-1

Supporting Parties

LH, VECC, LPMA, SEC, CCC

Full Settlement

The Working Capital Allowance base has been adjusted to reflect the following agreed to updates:

- The removal of amounts related to vehicle and power operated equipment depreciation from the OM&A component of the calculation; and
- The use of a Working Capital percentage of 7.5%.

The impact of these changes is to reduce the Working Capital Allowance to \$33,795,804, a reduction of \$4,890,856. The Parties accept the revised Working Capital Allowance amount incorporating the changes noted above. Table 8 below illustrates the calculation of the Working Capital Allowance.

The Parties note that the two major drivers that differentiated the proposed Working Capital percentage of 8.67% in the filed Lead Lag Study and the OEB's default Working Capital percentage of 7.5% are:

- An additional 0.5 days of lag for LH with respect to billings, and
- An additional 4 days of lag for LH with respect to collections.

As part of this Settlement Proposal LH has agreed to review the causes of these two deviations in lag as between LH's actual and the OEB's default values, with a view to determining whether: a) there are appropriate, cost efficient measures that can be implemented in order to reduce the difference between the Board's default lag parameters and LH's actual lag parameters, or; b) the real lag experienced by LH is appropriate in all the circumstances. The Parties agree that, until LH's next rebasing application, it is appropriate to use the OEB's default working capital percentage, which the OEB has encouraged LDC's to treat as a target.

Table 8: Working Capital Allowance Calculation

Description	Application (A)	IR/TC Responses(B)	Variance (C) = (B) - (A)	Settlement (D)	Variance (E) = (D) - (B)
Operations	10,026,900	10,026,900	0	9,654,835	(372,065)
Maintenance	8,212,047	8,212,047	0	7,896,612	(315,435)
Billing and Collecting	5,600,023	5,600,023	0	5,313,923	(286,100)
Community Relations	225,974	225,974	0	225,974	0
Administrative and General	15,032,056	15,032,056	0	14,389,197	(642,859)
Total	39,097,000	39,097,000	0	37,480,541	(1,616,459)
Cost of Power	399,239,563	407,115,920	7,876,357	413,130,174	6,014,254
Working Capital Base	438,336,563	446,212,920	7,876,357	450,610,715	4,397,795
Working Capital Allowance (%)	8.67%	8.67%	0	7.50%	(1.17)%
Working Capital Allowance (\$)	38,003,780	38,686,660	682,880	33,795,804	(4,890,856)

London Hydro Inc. EB-2016-0091 Settlement Proposal Page 21 of 50 Filed: February 8, 2017

Evidence References

• Ex.2/Tab 1/Sch.3 – Allowance for Working Capital

IR Responses

- 1-CCC-4
- 2-Staff-17
- 2-LPMA-10 to 2-LPMA-21
- Supplemental 2-LPMA-1
- •

Supporting Parties

LH, VECC, LPMA, SEC, CCC

2.1.4 Depreciation

Full Settlement

The parties accept that the updated forecast of depreciation/amortization expenses is appropriate.

Table 9: Depreciation

Description	Application (A)	IR/TC Responses(B)	Variance (C) = (B) - (A)	Settlement (D)	Variance (E) = (D) - (B)
Depreciation	17,128,312	17,278,391	150,079	17,272,758	(5,633)

Evidence References

• Ex.4/Tab 5 – Depreciation and Amortization Expense

IR Responses

• 2-LPMA-7

Supporting Parties

LH, VECC, LPMA, SEC, CCC

2.1.5 Taxes

Full Settlement

The Parties accept the evidence of LH that its forecast taxes, as adjusted, are appropriate and have been correctly determined in accordance with OEB accounting policies and practices.

A summary of the updated Taxes is presented in Table 10 below.

Table 10: Income Taxes

Description	Application (A)	IR/TC Responses(B)	Variance (C) = (B) - (A)	Settlement (D)	Variance (E) = (D) - (B)
Grossed-Up Income Taxes	1,199,406	1,147,739	(51,667)	982,051	(165,688)

An updated Tax Model has been submitted in Live Excel format as part of this Settlement Proposal.

Evidence References

• Ex.4/Tab 6 – Taxes or Payments in Lieu of Taxes

IR Responses

None

Supporting Parties

LH, VECC, LPMA, SEC, CCC

2.1.6 Other Revenue

Full Settlement

The Parties accept the evidence of LH that its proposed Other Revenues are appropriate and have been correctly determined in accordance with OEB accounting policies and practices.

The adjustment of \$43,162 relates to the settlement with respect to 2017 amortization of the agreed to \$1,000,000 increase in contributions in aid of construction, and the resulting IFRS required treatment of contributions amortization as deferred revenue.

Table 11: Other Revenue

Description	Application (A)	IR/TC Responses(B)	Variance (C) = (B) - (A)	Settlement (D)	Variance (E) = (D) - (B)
Specific Service Charges	1,689,119	1,689,119	0	1,689,119	0
Late Payment Charges	1,967,000	1,967,000	0	1,967,000	0
Other Distribution Revenue	550,900	550,900	0	594,062	43,162
Other Income and Deductions	757,145	757,145	0	757,145	0
Total Revenue Offsets	4,964,164	4,964,164	0	5,007,326	43,162

Evidence References

• Ex.3/Tab 3 – Other Revenues

IR Responses

- 3-LPMA-31
- 3-VECC-31
- Supplemental 3-VECC-72

Supporting Parties

LH, VECC, LPMA, SEC, CCC

2.2 Has the revenue requirement been accurately determined based on these elements?

Full Settlement

The Parties accept the evidence of LH that the proposed Base Revenue Requirement has been determined accurately.

Evidence References

IR Responses

Supporting Parties

LH, VECC, LPMA, SEC, CCC

3.1 Are the proposed load and customer forecast, loss factors, CDM adjustments and resulting billing determinants appropriate, and, to the extent applicable, are they an appropriate reflection of the energy and demand requirements of London Hydro's customers?

Full Settlement

The Parties accept the evidence of LH and its methodology used for the load forecast, customer forecast, loss factors and Conservation and Demand Management ("CDM") adjustments after incorporating the following:

- An adjustment to change the 2015 CDM persistence to 0% reflected in updated load forecast;
- An adjustment to change the 2016 CDM persistence to 50% reflected in updated load forecast; and
- An addition of 15.5 GWh to billed kWh's to reflect the trend of historical 2006 2015 CDM which is already included in the underlying forecast amount.

The resulting billing determinants are presented in Table 12 below.

Rate Class	Application	ו (A)	IR/TC Respo	onses(B)	Variance (C) =	= (B) - (A)	Settlement (D)		Variance (E) = (D) - (B)		
	kWh	kW	kWh	kW	kWh	kW	kWh	kW	kWh	kW	
Residential	1,068,671,798	0	1,069,466,426	0	794,628	0	1,080,124,093	0	10,657,667	0	
GS<50	371,911,863	0	369,565,609	0	(2,346,254)	0	388,005,727	0	18,440,118	0	
GS>50	1,486,650,047	3,778,018	1,471,000,883	3,751,052	(15,649,164)	(26,966)	1,483,228,611	3,782,233	12,227,727	31,181	
GS>50 WMP	0	0	17,668,115	32,066	17,668,115	32,066	17,674,182	32,077	6,067	11	
Cogen	34,191,555	65,844	10,913,365	72,320	(23,278,190)	6,476	10,938,724	72,320	25,358	0	
Standby	0	154,800	23,359,835	154,800	23,359,835	0	23,414,113	154,800	54,279	0	
Large User	82,923,505	159,628	88,987,425	171,301	6,063,920	11,673	95,045,673	182,963	6,058,248	11,662	
Street Light	19,502,488	54,607	19,597,552	54,873	95,064	266	22,397,552	62,713	2,800,000	7,840	
Sentinel Light	706,221	1,907	696,900	1,882	(9,321)	(25)	696,900	1,882	0	0	
USL	5,464,035	0	5,414,248	0	(49,787)	0	5,414,248	0	0	0	
Total	3,070,021,512	4,214,804	3,076,670,357	4,238,294	6,648,845	23,490	3,126,939,822	4,288,988	50,269,465	50,694	

Table 49, 2047 Teat Veer Dilling	. Determinente	/for Coot Allocation on	d Data Daalam)
Table 12: 2017 Test Year Billing	Determinants	(for Cost Anocation an	a Rate Design)

An updated copy of LH's Load Forecast Model has been submitted in Live Excel format as part of this Settlement Proposal.

Evidence References

- Ex.1/Tab 5/Sch.3 Load Forecast Summary
- Ex.3/Tabs 1 & 2 Load and Revenue Forecasts & Accuracy of Load Forecast and Variance Analyses

London Hydro Inc. EB-2016-0091 Settlement Proposal Page 27 of 50 Filed: February 8, 2017

• London Hydro 2017 Load Forecast Model

IR Responses

- 3-Staff-41
- 3-LPMA-25
- 3-VECC-25 to 3-VECC-29

Supporting Parties

LH, VECC, LPMA, SEC, CCC

Full Settlement

The Parties have agreed to a reduction in the forecast of customers/connections as a result of the response to interrogatory request to updating the calculation of average customers for 2016 results as set out in Table 13 below.

Table 13: Summary of Load Forecast Customer Counts/Connections

Rate Class	Application (A)	IR/TC Responses(B)	Variance (C) = (B) - (A)	Settlement (D)	Variance (E) = (D) - (B)
Residential	142,509	141,991	(518)	141,991	0
GS<50	12,999	12,953	(46)	12,703	(250)
GS>50	1,611	1,302	(309)	1,552	250
GS>50 WMP	0	4	4	4	0
Cogen	4	4	0	4	0
Standby	0	0	0		0
Large User	1	1	0	1	0
Street Light	35,912	36,048	136	36,048	0
Sentinel Light	599	606	7	606	0
USL	1,537	1,526	(11)	1,526	0
Total	195,172	194,435	(737)	194,435	0

Evidence References

- Ex.1/Tab 5/Sch.3 Load Forecast Summary
- Ex.3/Tabs 1 & 2 Load and Revenue Forecasts & Accuracy of Load Forecast and Variance Analyses
- London Hydro 2017 Load Forecast Model

IR Responses

• 3-LPMA-23, 3-LPMA-24, & 3-LPMA-27

Supporting Parties

LH, VECC, LPMA, SEC, CCC

3.1.2 Load Forecast

Full Settlement

The Parties have agreed to the following update in the Load Forecast Model:

- Wholesale kWh purchases updated to include 2016 actual,
- Change in customer counts moving to 2016 actual,
- Update to include 2015 losses applied to billed kWh,
- An adjustment to change the 2015 CDM persistence to 0% reflected in updated load forecast;
- An adjustment to change the 2016 CDM persistence to 50% reflected in updated load forecast; and An addition of 15.5 GWh to billed kWh's to reflect the trend of historical 2006 2015 CDM which is already included in the underlying forecast amount.

This impact of the above changes results in volumetric increases to all customer classes thereby reducing calculated rates.

Table 14 below provides the weather normalized billed kWh and billed demand forecast by rate class. The billed demand forecast for the 2017 Test Year is based on an average ratio of kW to kWh for the classes that are billed distribution on a demand basis.

Table 14: Summary of Load Forecast Billed kWh (CDM Adjusted)

Rate Class	Application	ו (A)	IR/TC Respo	onses(B)	Variance (C) =	= (B) - (A)	Settleme	Settlement (D)		: (D) - (B)
	kWh	kW	kWh	kW	kWh	kW	kWh	kW	kWh	kW
Residential	1,068,671,798	0	1,069,466,426	0	794,628	0	1,080,124,093	0	10,657,667	0
GS<50	371,911,863	0	369,565,609	0	(2,346,254)	0	388,005,727	0	18,440,118	0
GS>50	1,486,650,047	3,778,018	1,471,000,883	3,751,052	(15,649,164)	(26,966)	1,483,228,611	3,782,233	12,227,727	31,181
GS>50 WMP	0	0	17,668,115	32,066	17,668,115	32,066	17,674,182	32,077	6,067	11
Cogen	34,191,555	65,844	10,913,365	72,320	(23,278,190)	6,476	10,938,724	72,320	25,358	0
Standby	0	154,800	23,359,835	154,800	23,359,835	0	23,414,113	154,800	54,279	0
Large User	82,923,505	159,628	88,987,425	171,301	6,063,920	11,673	95,045,673	182,963	6,058,248	11,662
Street Light	19,502,488	54,607	19,597,552	54,873	95,064	266	22,397,552	62,713	2,800,000	7,840
Sentinel Light	706,221	1,907	696,900	1,882	(9,321)	(25)	696,900	1,882	0	0
USL	5,464,035	0	5,414,248	0	(49,787)	0	5,414,248	0	0	0
Total	3,070,021,512	4,214,804	3,076,670,357	4,238,294	6,648,845	23,490	3,126,939,822	4,288,988	50,269,465	50,694

Evidence References

- Ex.1/Tab 5/Sch.3 Load Forecast Summary
- Ex.3/Tabs 1 & 2 Load and Revenue Forecasts & Accuracy of Load Forecast and Variance Analyses
- London Hydro 2017 Load Forecast Model

IR Responses

London Hydro Inc. EB-2016-0091 Settlement Proposal Page 30 of 50 Filed: February 8, 2017

- 3-Staff-41
- 3-LPMA-25
- 3-VECC-25 to 3-VECC-29

Supporting Parties

LH, VECC, LPMA, SEC, CCC

3.1.1 Loss Factors

Full Settlement

The Parties have agreed to the Loss Factors as calculated Appendix 2-R and summarized in Table 15 below:

Table 15: Loss Factors

Description	2017 Proposed
Total Loss Factor - Secondary Metered Customer < 5,000 kW	1.0315
Total Loss Factor - Secondary Metered Customer > 5,000 kW	1.0146
Total Loss Factor - Primary Metered Customer < 5,000 kW	1.0212
Total Loss Factor - Primary Metered Customer > 5,000 kW	1.0045

Evidence References

• Ex.8/Tab 9 – Loss Adjustment Factors

IR Responses

• None

Supporting Parties

LH, VECC, LPMA, SEC, CCC

3.1.2 LRAMVA Baseline

Full Settlement

The Parties have agreed to adjust the LRAMVA threshold to reflect 100% of 2016 and 2017 CDM Forecast, as set out in Table 16 below

Table 16: LRAMVA	Baseline	kWhs and kWs
------------------	----------	--------------

	2016 LRAMVA	2017 LRAMVA	Total LRAMVA	LRAMVA
Rate Class	Baseline kWh	Baseline kWh	Baseline kWh	Baseline kW
	А	В	C = A + B	
Residential	4,407,000	5,234,185	9,641,185	0
GS<50	13,716,667	13,716,667	27,433,333	0
GS>50	2,053,000	2,053,000	4,106,000	10,470
Cogen			0	0
Standby			0	0
Large User	11,666,667	11,666,667	23,333,333	44,917
Street Light	5,600,000		5,600,000	15,680
Sentinel Light			0	0
USL			0	0
Total	37,443,333	32,670,518	70,113,852	71,067

Evidence References

- Ex.3/Tab 1/Sch. 3 CDM Adjusted for the Load Forecast
- London Hydro 2017 Load Forecast Model

IR Responses

- 3-LPMA-28
- 3-VECC-28

Supporting Parties

LH, VECC, LPMA, SEC, CCC

3.2 Is the proposed cost allocation methodology, the allocations and revenue-tocost ratios appropriate?

Full Settlement

As part of the application LH proposed to use updated load profiles as part of the 2017 cost allocation run; as part of this Settlement Proposal the Parties have agreed to use the 2013 (based on 2004 informational filing) load profiles in view of the fact that LH only has 1 year of data from smart meters underpinning the proposed new load profiles. As a result of reverting to the 2013 load profiles the resulting status quo R/C ratios are such that the Parties have agreed to move all R/C ratios to within the Board's acceptable ranges in the test year, as set out in Table 17.

Rate Class	Application (A) Status Quo Ratios	IR/TC Responses(B) Status Quo Ratios	Variance (C) = (B) - (A)	Settlement (D) Status Quo Ratios	Variance (E) = (D) - (B)	Settlement Proposed R/C Ratio
Residential	102.15%	101.66%	(0.50%)	99.14%	(2.52%)	99.25%
GS<50	124.58%	124.15%	(0.43%)	107.47%	(16.67%)	107.59%
GS>50	82.44%	83.34%	0.91%	95.35%	12.01%	95.54%
Cogen	80.31%	86.28%	5.97%	145.75%	59.48%	120.20%
Standby	84.34%	85.26%	0.92%	98.85%	13.60%	99.25%
Large User	107.65%	113.24%	5.60%	110.18%	(3.07%)	110.15%
Street Light	125.53%	125.87%	0.34%	123.77%	(2.10%)	119.98%
Sentinel Light	65.09%	64.71%	(0.38%)	62.60%	(2.11%)	79.98%
USL	74.83%	75.05%	0.22%	73.64%	(1.42%)	79.98%

The Parties accept the evidence of LH that all elements of the cost allocation methodology allocation and Revenue-to-Cost ratios have been correctly determined in accordance with OEB policies and practices.

Evidence References

- Exhibit 7 Cost Allocation
- 2017 Test Year Cost Allocation Model

IR Responses

- 7-Staff-52
- 7-LPMA-51 to 7-LPMA-57
- 7-VECC-55 to 7-VECC-58
- Supplemental 7-LPMA-8
- Supplemental 7-VECC-74 & 7-VECC-75

Supporting Parties

London Hydro Inc. EB-2016-0091 Settlement Proposal Page 34 of 50 Filed: February 8, 2017

LH, VECC, LPMA, SEC, CCC

3.3 Are London Hydro's proposals for rate design appropriate?

Full Settlement

The Parties accept the evidence of LH that all elements of the rate design have been correctly determined in accordance with OEB policies and practices, subject to the following adjustments:

- The Parties have agreed that for all rate classes where the status quo fixed rate is already above the applicable ceiling, the fixed rate will remain frozen and the applicable rate increases will be made within the volumetric charge; and
- The Parties have agreed to suspend the implementation of LH's proposal to move residential rates to a fully fixed charge by one year. This reduces the residential fixed rate from RRWF calculated \$19.34 to \$16.15. See issue 3.3.1 for details.

The result of these adjustments is set out in Table 18 below:

Rate Class	F	ixed Rate	Billing Determinant	Variable Rate	Fixed %	Variable %
Residential	\$	16.51	kWh	\$ 0.0127	67.22%	32.78%
GS<50	\$	32.25	kWh	\$ 0.0108	53.75%	46.25%
GS>50	\$	157.55	kW	\$ 2.7202	22.25%	77.75%
Cogen	\$	2,150.92	kW	\$ 3.7573	27.53%	72.47%
Standby	\$	-	kW	\$ 3.1034	0.00%	100.00%
Large User	\$	20,286.64	kW	\$ 2.2638	37.02%	62.98%
Street Light	\$	1.64	kW	\$ 8.2073	57.92%	42.08%
Sentinel Light	\$	4.62	kW	\$ 15.2176	53.97%	46.03%
USL	\$	2.32	kWh	\$ 0.0200	28.08%	71.92%

Table 18: May 1, 2017 Distribution Rates

Evidence References

- Exhibit 8 Rate Design
- 2017 Test Year Rate Design Model
- OEB RRWF model

IR Responses

- 8-Staff-53
- 8-LPMA-58 & 8-LPMA-59
- 8-SEC-21 & 8-SEC-22
- 8-VECC-59 to 8-VECC-63
- Supplemental 8-LPMA-9 to 8-LPMA-11
- Supplemental 8-VECC-76 to 8-VECC-79

Supporting Parties

London Hydro Inc. EB-2016-0091 Settlement Proposal Page 36 of 50 Filed: February 8, 2017

LH, VECC, LPMA, SEC, CCC

3.3.1 Residential Rate Design

Full Settlement

The Parties accept that LH's proposal to move to a fully fixed monthly charge by 2019 is in accordance with OEB policies. However, the Parties also note that, as part of LH's customer engagement and particularly at the Community Day sponsored by the OEB, it received strong negative feedback from customers regarding this change. Customer engagement about this rate design change was not included in the formal surveys or focus groups used by LH, so the information on customer opposition is currently anecdotal rather than statistical. Rather than ignore the direct customer feedback on this change, the Parties have agreed that LH should be provided the opportunity to pursue further customer engagement regarding residential rate design, in order to collect the views of residential customers regarding the change to a fully fixed monthly charge and provide to the OEB a report on the results of consultation. Therefore, as part of this Settlement Agreement, the Parties have agreed that it would be appropriate for LH to suspend the continued implementation until its next rate filing. Attached, as Attachment 6 to this Settlement Proposal, is an updated Fully Fixed Charge Implementation Proposal that takes into account this proposal to engage the customers on this issue.

Evidence References

- Ex.8/Tabs 1 & 2 Fixed/Variable Proportion & Residential Rate Design Policy
- 2017 Test Year Rate Design Model

IR Responses

- 1-Staff-1
- 1-SEC-3

Supporting Parties

LH, VECC, LPMA, SEC, CCC

3.4 Are the proposed Retail Transmission Service Rates and Low Voltage service rates appropriate?

Full Settlement

The Parties accept the evidence of LH that all elements of the Retail Transmission Service Rates have been correctly determined in accordance with OEB policies and practices.

• Issue 3.4.1 – Retail Transmission Service Rates

Evidence References

IR Responses

Supporting Parties

LH, VECC, LPMA, SEC, CCC

Full Settlement

The Parties have agreed to the RTSR rates presented in Table 20 below. An updated copy of the OEB's RTSR model incorporating the new load forecast has been submitted in live Excel format as part of this settlement proposal.

Table 20: Updated RTSR Network and Connection Rates

Rate Class	Billing Determinant	Propos	sed Network	Propose	d Connection
Residential	kWh	\$	0.0069	\$	0.0062
GS<50	kWh	\$	0.0065	\$	0.0055
GS>50	kW	\$	2.2788	\$	2.0035
GS>50 Interval	kW	\$	2.9222	\$	2.7918
Cogen	kW	\$	3.3735	\$	2.9531
Standby	kW				
Large User	kW	\$	2.9934	\$	2.7918
Street Light	kW	\$	2.0064	\$	1.7641
Sentinel Light	kW	\$	2.0091	\$	1.7665
USL	kWh	\$	0.0065	\$	0.0055

Evidence References

- Ex.8/Tab 3 Retail Transmission Service Rates
- RTSR Model

IR Responses

• None

Supporting Parties

LH, VECC, LPMA, SEC, CCC

3.5 Is London Hydro's proposal to dissolve the current microFIT class and assign microFIT/FIT customers to the GS<50 kW and GS>50 kW rate classes, based on boilerplate ratings without application of volumetric distribution rates, appropriate?

Full Settlement

The Parties have agreed, as part of this Settlement Proposal, that LH will withdraw its proposal to dissolve the current microFIT class and re-assignment of microFIT/FIT customers to the GS<50 kW and GS>50 kW rate classes. This is based on the premise that Parties may individually request that the OEB initiate a generic review of customer cross-subsidization of costs of all embedded generation on local distribution systems.

Evidence References

• Ex.8/Tab 1– Fixed/Variable Proportion

IR Responses

- 8-Staff-53
- 8-LPMA-59
- 8-SEC-21
- 8-VECC-60
- Supplemental 8-LPMA-9 & 8-LPMA-11
- Supplemental 8-VECC-77

Supporting Parties

LH, VECC, LPMA, SEC, CCC

3.6 Is London Hydro's proposal to apply volumetric distribution rates based on gross absolute volumetric values to net-metered customers appropriate?

Full Settlement

The Parties have agreed as part of this Settlement Proposal that LH will withdraw its proposal to apply volumetric distribution rates based on gross absolute volumetric values to net metered customers. This is based on the premise that Parties may individually request that the OEB conduct a generic review of customer cross-subsidization of costs of all embedded generation on local distribution systems.

Evidence References

• Ex.8/Tab 11/Sch.1 – Net Metering

IR Responses

- 8-VECC-62
- Supplemental 8-VECC-78

Supporting Parties

LH, VECC, LPMA, SEC, CCC

3.7 Is London Hydro's Proposal to implement a new charge for cellular meter reading appropriate?

Full Settlement

The Parties have agreed that the proposed \$30.00 cellular meter reading charge is appropriate.

Evidence References

• Ex.8/Tab 7/Sch.2 – Cellular Meter Read Charge

IR Responses

• 8-SEC-22

Supporting Parties

LH, VECC, LPMA, SEC, CCC

4 ACCOUNTING

4.1 Have all impacts of any changes in accounting standards, policies, estimates, and adjustments been properly identified and recorded, and is the rate-making treatment of each of these impacts appropriate?

Full Settlement

The Parties accept the evidence of LH that all impacts of changes to accounting standards, policies, estimates, and adjustments have been properly identified and recorded in accordance with the OEB's policies and properly reflected in rates.

An updated EDDVAR Continuity Schedule is provided in working Excel format reflecting this Settlement Proposal and includes the calculation of the various riders discussed above.

Evidence References

• Ex.1/Tab 5/Sch.2 – Budgeting and Accounting Assumptions

IR Responses

• 4-SEC-19

Supporting Parties

LH, VECC, LPMA, SEC, CCC

4.2 Are London Hydro's proposals for deferral and variance accounts, including the balances in the existing accounts and their disposition, requests for new accounts and the continuation of existing accounts, appropriate?

Full Settlement

With the exceptions detailed below, the Parties accept the evidence of LH that all elements of the applied for deferral and variance accounts are appropriate, including the balances in the existing accounts and their disposition commencing May 1, 2017. The Parties have also agreed to the continuation of existing accounts:

- With respect to the proposed account to capture actuarial adjustments to pension amounts as a
 result of the transition to IFRS, the Parties have agreed that the account should be created for the
 2017 rate year and beyond. The amounts that were tracked in the account prior to 2017
 (amounting to approximately \$1,500,000) will not be captured in the account and will not be
 recoverable from ratepayers;
- The Parties have agreed to a deferral and variance account to record the impact of including in revenue requirement LH's OPEB costs on cash basis rather than on an accrual basis pending the Board's decision in EB-2015-0040;
- The Parties have agreed that because the proposed Climate Change Account relates to generic issues that affect all LDCs, LH will withdraw the request for such an account in this proceeding. Parties may individually request that the OEB initiate a process to consider the implementation of such an account for all affected LDCs;
- The Parties have agreed that because the proposed Burden Reduction Account relates to generic issues that affect all LDCs, LH will withdraw the request for such an account in this proceeding. Parties may individually request that the Board initiate a process to consider the implementation of such an account for all affected LDCs; and
- The Parties have agreed that LH will withdraw its request for an account related to Retiree Life Insurance Costs.

The rate riders have been updated to reflect the settlement proposal of the customer and load forecast. Table 21 below summarizes the updated amounts for disposition and associated rate riders by rate class.

Rate Class Rate Rider for Smart Meter Entity Charge \$/kWh \$/kW \$/month/customer Residential 0.79 GS<50 0.79 GS>50 Cogen Standby Large User Street Light Sentinel Light USL Rate Class Rate Rider for Disposition of Climate Change Projects (2017) \$/month/customer \$/kWh \$/kW Residential 0.35 GS<50 0.35 GS>50 0.35 0.35 Cogen Standby Large User 0.35 Street Light Sentinel Light USL Rate Rider for Recovery of LRAM Variance Account (2017) Rate Class \$/kWh \$/kW \$/month/customer Residential 0.0001 GS<50 0.0007 GS>50 0.0445 Cogen (0.1557) Standby (0.1557) Large User (0.1857)Street Light (0.3531)Sentinel Light (0.5049)USL (0.0006)

Table 21: Updated DVA and LRAMVA Rate Riders

Rate Class	Filed: Febru Rate Rider for Disposition of Deferral/Variance Accounts (2017)							
	\$/kWh	\$/kW	\$/month/customer					
Residential	(0.0003)							
GS<50	(0.0003)							
GS>50		(0.1005)						
Cogen		(0.0388)						
Standby		(0.0388)						
Large User		(0.1334)						
Street Light		(0.0917)						
Sentinel Light		(0.0951)						
USL	(0.0003)							
Rate Class	Applicable for all cu Participants	stomers who are n	Variance Accounts (2017) ot Wholesale Market					
	\$/kWh	\$/kW	\$/month/customer					
Residential	(0.0024)							
GS<50	(0.0024)	()						
GS>50		(0.9588)						
Cogen		(0.3698)						
Standby		(0.3698)						
Large User		(1.2701)						
Street Light		(0.8732)						
Sentinel Light	(0.000.0)	(0.9053)						
USL	(0.0024)							
Rate Class	Rate Rider for Dispo (2017)	osition of Capacity E	Based Recovery - Class B					
	\$/kWh	\$/kW	\$/month/customer					
Residential	0.0003							
GS<50	0.0003							
GS>50		0.1124						
Cogen		0.0279						
Standby		0.0000						
Large User		0.0000						
Street Light		0.1016						
Sentinel Light		0.1054						
USL	0.0003							

Rate Class	Rate Rider for Dispos Accounts (2017)	Rate Rider for Disposition of Group Two Deferral/VarianceAccounts (2017)\$/kWh\$/kWh\$/kW					
	\$/kWh						
Residential			0.03				
GS<50			(0.05)				
GS>50			(3.47)				
Cogen			(9.91)				
Standby			(28.37)				
Large User			(345.86)				
Street Light			0.04				
Sentinel Light			0.03				
USL			0.03				

Also required is the direct disposition of Capacity Based Recovery and Global Adjustment charges related to new Class A customers who were in Class B. Customers may elect a one-time disposition or recovery over twelve billing periods.

Allocation of RSVA WMS CBR Class B charge to new class A customers who were Class B in the first half of 2015: Summary of Proposed Direct Settlement

	RSVA WMS CBR		
	Ne	w Class A	
New Class A customers	Tot	al Amount	
Customer 4	\$	1,455.31	
Customer 5	\$	1,299.98	
Customer 6	\$	1,889.57	
Customer 7	\$	135.74	
Customer 8	\$	437.95	
Customer 9	\$	1,187.67	
Total	\$	6,406.22	

Allocation of Total GA Balance \$

RSVAGA-	New Class A portion for	Dispo	sition - Actual Amo	unts	
	New Class A customers		RSVA GA Total Amount		Monthly ljustments
Customer 4		\$	65,122.81	\$	5,426.90
Customer 5		\$	57,100.80	\$	4,758.40
Customer 6		\$	77,397.76	\$	6,449.81
Customer 7		\$	8,489.83	\$	707.49
Customer 8		\$	17,627.44	\$	1,468.95
Customer 9		\$	52,878.68	\$	4,406.56
Total		\$	278,617.31		

Evidence References

- Ex.1/Tab 5/Sch.8 Deferral and Variance Accounts
- Exhibit 9 Deferral and Variance Accounts
- 2017 Test Year EDDVAR Continuity Schedule

IR Responses

- 9-Staff-54 to 9-Staff-64
- 9-LPMA-60 to 9-LPMA-62
- 9-SEC-23
- 9-VECC-64 & 9-VECC-65
- Supplemental 9-Staff-59 & 9-Staff-64
- Supplemental 9-LPMA-12

Supporting Parties

LH, VECC, LPMA, SEC, CCC

4.2.1 Effective Date

Full Settlement

The Parties have agreed that LH's new rates should be made effective May 1, 2017. In the event there is a delay to the implementation of new rates on May 1, 2017 the parties agree that existing rates should be made interim as of May 1, 2017 and that a deferral account be established to track the foregone revenue that accrues as a result of the late implementation date.

Evidence References

- Ex.1/Tab 3/Sch.1 Legal Application
- Ex.1/Tab 3/Sch.17 List of specific approvals requested

IR Responses

None

Supporting Parties

LH, VECC, LPMA, SEC, CCC

London Hydro Inc. EB-2016-0091 Settlement Proposal Page 50 of 50 Filed: February 8, 2017

5 ATTACHMENTS



File Number:EB-2016-0091

Tab:1Schedule:1

Date Filed:February 9, 2017

Attachment 1 of 6

Revenue Requirement Work Form



Revenue Requirement Workform (RRWF) for 2017 Filers



Version	7	'.	0	2
---------	---	----	---	---

Utility Name	London Hydro Inc.	
Service Territory	City of London	
Assigned EB Number	EB-2016-0091	
Name and Title	Martin Benum	
Phone Number	519-661-5800 x 5750	
Email Address	benumm@londonhydro.com	

The RRWF has been enhanced commencing with 2017 rate applications to provide estimated base distribution rates. The enhanced RRWF is not intended to replace a utility's formal rate generator model which should continue to be the source of the proposed rates as well as the final ones at the conclusion of the proceeding. The load forecasting addition made to this model is intended to be demonstrative only and does not replace the information filed in the utility's application. In an effort to minimize the incremental work required from utilities, the cost allocation and rate design additions to this model do in fact replace former appendices that were required to be filed as part of the cost of service (Chapter 2) filing requirements.

This Workbook Model is protected by copyright and is being made available to you solely for the purpose of filing your application. You may use and copy this model for that purpose, and provide a copy of this model to any person that is advising or assisting you in that regard. Except as indicated above, any copying, reproduction, publication, sale, adaptation, translation, modification, reverse engineering or other use or dissemination of this model without the express written consent of the Ontario Energy Board is prohibited. If you provide a copy of this model to a person that is advising or assisting you in preparing the application or reviewing your draft rate order, you must ensure that the person understands and agrees to the restrictions noted above.

While this model has been provided in Excel format and is required to be filed with the applications, the onus remains on the applicant to ensure the accuracy of the data and the results.



Revenue Requirement Workform (RRWF) for 2017 Filers

<u>1. Info</u>	<u>8. Rev_Def_Suff</u>
2. Table of Contents	<u>9. Rev_Reqt</u>
<u>3. Data Input Sheet</u>	10. Load Forecast
<u>4. Rate_Base</u>	11. Cost Allocation
5. Utility Income	12. Residential Rate Design
<u>6. Taxes_PILs</u>	13. Rate Design and Revenue Reconciliation
7. Cost_of_Capital	14. Tracking Sheet

Notes:

- (1) Pale green cells represent inputs
- (2) Pale green boxes at the bottom of each page are for additional notes
- (3) Pale yellow cells represent drop-down lists
- (4) Please note that this model uses MACROS. Before starting, please ensure that macros have been enabled.
- (5) Completed versions of the Revenue Requirement Work Form are required to be filed in working Microsoft Excel format.

Ontario Energy Board

Revenue Requirement Workform (RRWF) for 2017 Filers

Data Input⁽¹⁾

	-	Initial Application	(2)	Adjustments		Application Update	(6)	Adjustments	Per Board Decision
1	Rate Base								
	Gross Fixed Assets (average)	\$460,593,211		(\$2,109,882)		\$ 458,483,329		(\$632,630)	\$457,850,699
	Accumulated Depreciation (average)	(\$196,824,577)	(5)	\$4,657,423		(\$192,167,154)		\$89,437	(\$192,077,717)
	Allowance for Working Capital:								
	Controllable Expenses	\$39,097,000				\$ 39,097,000		(\$1,616,459)	\$37,480,541
	Cost of Power	\$399,239,563	(0)	\$7,876,357		\$ 407,115,920		\$6,014,254	\$413,130,174
	Working Capital Rate (%)	8.67%	(9)			8.67%	(9)		7.50% (9)
2	Utility Income								
	Operating Revenues:								
	Distribution Revenue at Current Rates	\$64,740,792		(\$77,410)		\$64,663,382		\$490,026	\$65,153,409
	Distribution Revenue at Proposed Rates	\$67,853,776		\$263,345		\$68,117,121		(\$1,778,033)	\$66,339,088
	Other Revenue:								
	Specific Service Charges	\$1,689,119		\$0		\$1,689,119		\$0	\$1,689,119
	Late Payment Charges	\$1,967,000		\$0		\$1,967,000		\$0	\$1,967,000
	Other Distribution Revenue	\$550,900		\$0		\$550,900		\$43,162	\$594,062
	Other Income and Deductions	\$757,145		(\$0)		\$757,145		\$0	\$757,145
	Total Revenue Offsets	\$4,964,164	(7)	(\$0)		\$4,964,164		\$43,162	\$5,007,326
	Operating Expenses:								
	OM+A Expenses	\$39,097,000				\$ 39,097,000		(\$1,216,300)	\$37,880,700
	Depreciation/Amortization	\$17,128,312		\$150,079		\$ 17,278,391		(\$5,633)	\$17,272,758
	Property taxes								
	Other expenses								
3	Taxes/PILs								
	Taxable Income:								
		(\$5,793,856)	(3)			(\$6,050,515)			(\$6,319,319)
	Adjustments required to arrive at taxable income								
	Utility Income Taxes and Rates:								
	Income taxes (not grossed up)	\$881,564				\$843,614			\$721,807
	Income taxes (grossed up)	\$1,199,406				\$1,147,774			\$982,050
	Federal tax (%)	15.00%				15.00%			15.00%
	Provincial tax (%)	11.50%				11.50%			11.50%
	Income Tax Credits	(\$391,600)				(\$391,600)			(\$391,600)
4	Capitalization/Cost of Capital								
	Capital Structure:								
	Long-term debt Capitalization Ratio (%)	56.0%				56.0%			56.0%
	Short-term debt Capitalization Ratio (%)	4.0%	(8)			4.0%	(8)		4.0% (8)
	Common Equity Capitalization Ratio (%)	40.0%				40.0%			40.0%
	Prefered Shares Capitalization Ratio (%)								
	=	100.0%			i	100.0%			100.0%

Cost of Capital				
Long-term debt Cost Rate (%)	2.71%	2.71%	2.67%	5
Short-term debt Cost Rate (%)	1.76%	1.76%	1.76%	5
Common Equity Cost Rate (%)	8.78%	8.78%	8.78%	5
Prefered Shares Cost Rate (%)				

Notes:

- General Data inputs are required on Sheets 3. Data from Sheet 3 will automatically complete calculations on sheets 4 through 9 (Rate Base through Revenue Requirement). Sheets 4 through 9 do not require any inputs except for notes that the Applicant may wish to enter to support the results. Pale green cells are available on sheets 4 through 9 to enter both footnotes beside key cells and the related text for the notes at the bottom of each sheet.
 - (1) All inputs are in dollars (\$) except where inputs are individually identified as percentages (%)
 - (2) Data in column E is for Application as originally filed. For updated revenue requirement as a result of interrogatory responses, technical or settlement conferences, etc., use column M and Adjustments in column I
 - ⁽³⁾ Net of addbacks and deductions to arrive at taxable income.
 - ⁽⁴⁾ Average of Gross Fixed Assets at beginning and end of the Test Year
 - ⁽⁵⁾ Average of Accumulated Depreciation at the beginning and end of the Test Year. Enter as a negative amount.
 - ⁽⁶⁾ Select option from drop-down list by clicking on cell M10. This column allows for the application update reflecting the end of discovery or Argument-in-Chief. Also, the outcome of any Settlement Process can be reflected.
 - ⁽⁷⁾ Input total revenue offsets for deriving the base revenue requirement from the service revenue requirement
 - ⁽⁸⁾ 4.0% unless an Applicant has proposed or been approved for another amount.
 - ⁽⁹⁾ The default Working Capital Allowance factor is **7.5%** (of Cost of Power plus controllable expenses), per the letter issued by the Board on June 3, 2015. Alternatively, a WCA factor based on lead-lag study, with supporting rationale could be provided.

Contario Energy Board Revenue Requirement Workform (RRWF) for 2017 Filers

Rate Base and Working Capital

	Rate Base					
Line No.	Particulars	Initial Application	Adjustments	Application Update	Adjustments	Per Board Decision
1	Gross Fixed Assets (average) (2	\$460,593,211	(\$2,109,882)	\$458,483,329	(\$632,630)	\$457,850,699
2	Accumulated Depreciation (average) (2	(\$196,824,577)	\$4,657,423	(\$192,167,154)	\$89,437	(\$192,077,717)
3	Net Fixed Assets (average) (2	\$263,768,634	\$2,547,541	\$266,316,175	(\$543,193)	\$265,772,982
4	Allowance for Working Capital (1	\$38,003,780	\$682,880	\$38,686,660	(\$4,890,857)	\$33,795,804
5	Total Rate Base	\$301,772,414	\$3,230,421	\$305,002,835	(\$5,434,049)	\$299,568,786

(1) Allowance for Working Capital - Derivation

6 7 8	Controllable Expenses Cost of Power Working Capital Base		\$39,097,000 \$399,239,563 \$438,336,563	\$ - <u>\$7,876,357</u> \$7,876,357	\$39,097,000 \$407,115,920 \$446,212,920	(\$1,616,459) \$6,014,254 \$4,397,795	\$37,480,541 \$413,130,174 \$450,610,715
9	Working Capital Rate %	(1)	8.67%	0.00%	8.67%	-1.17%	7.50%
10	Working Capital Allowance		\$38,003,780	\$682,880	\$38,686,660	(\$4,890,857)	\$33,795,804

Notes (1)

Some Applicants may have a unique rate as a result of a lead-lag study. The default rate for 2017 cost of service applications is 7.5%, per the letter issued by the Board on June 3, 2015.

⁽²⁾ Average of opening and closing balances for the year.

Ontario Energy Board

Revenue Requirement Workform (RRWF) for 2017 Filers

Utility Income

Line No.	Particulars	Initial Application	Adjustments	Application Update	Adjustments	Per Board Decision
1	Operating Revenues: Distribution Revenue (at Proposed Rates)	\$67,853,776	\$263,345	\$68,117,121	(\$1,778,033)	\$66,339,088
2	Other Revenue	(1) \$4,964,164	(\$0)	\$4,964,164	\$43,162	\$5,007,326
3	Total Operating Revenues	\$72,817,940	\$263,345	\$73,081,285	(\$1,734,871)	\$71,346,414
4 5 6 7	Operating Expenses: OM+A Expenses Depreciation/Amortization Property taxes Capital taxes	\$39,097,000 \$17,128,312 \$ - \$ -	\$ - \$150,079 \$ - \$ - \$ -	\$39,097,000 \$17,278,391 \$ -	(\$1,216,300) (\$5,633) \$ - \$ -	\$37,880,700 \$17,272,758 \$ -
8	Other expense	\$ -	\$ -		\$ -	
9	Subtotal (lines 4 to 8)	\$56,225,312	\$150,079	\$56,375,391	(\$1,221,933)	\$55,153,458
10	Deemed Interest Expense	\$4,795,089	\$51,331	\$4,846,420	(\$156,371)	\$4,690,049
11	Total Expenses (lines 9 to 10)	\$61,020,401	\$201,410	\$61,221,811	(\$1,378,304)	\$59,843,507
12	Utility income before income taxes	\$11,797,539	\$61,935	\$11,859,474	(\$356,567)	\$11,502,907
13	Income taxes (grossed-up)	\$1,199,406	(\$51,632)	\$1,147,774	(\$165,724)	\$982,050
14	Utility net income	\$10,598,132	\$113,567	\$10,711,700	(\$190,843)	\$10,520,857

<u>Notes</u>

(1)

Other Revenues / Revenue Offsets

Specific Service Charges	\$1,689,119	\$ -	\$1,689,119	\$ -	\$1,689,119
Late Payment Charges	\$1,967,000	\$ -	\$1,967,000	\$ -	\$1,967,000
Other Distribution Revenue	\$550,900	\$ -	\$550,900	\$43,162	\$594,062
Other Income and Deductions Total Revenue Offsets	\$757,145 \$4,964,164	(\$0) (\$0)	\$757,145 \$4,964,164	\$0\$43,162	\$757,145 \$5,007,326



Ontario Energy Board

Revenue Requirement Workform (RRWF) for 2017 Filers

Taxes/PILs

Line No.	Particulars	Application	Application Update	Per Board Decision	
	Determination of Taxable Income				
1	Utility net income before taxes	\$10,598,247	\$10,711,700	\$10,520,856	
2	Adjustments required to arrive at taxable utility income	(\$5,793,856)	(\$6,050,515)	(\$6,319,319)	
3	Taxable income	\$4,804,392	\$4,661,185	\$4,201,537	
	Calculation of Utility income Taxes				
4	Income taxes	\$881,564	\$843,614	\$721,807	
6	Total taxes	\$881,564	\$843,614	\$721,807	
7	Gross-up of Income Taxes	\$317,843	\$304,160	\$260,243	
8	Grossed-up Income Taxes	\$1,199,406	\$1,147,774	\$982,050	
9	PILs / tax Allowance (Grossed-up Income taxes + Capital taxes)	\$1,199,406	\$1,147,774	\$982,050	
10	Other tax Credits	(\$391,600)	(\$391,600)	(\$391,600)	
	Tax Rates				
11 12 13	Federal tax (%) Provincial tax (%) Total tax rate (%)	15.00% 11.50% 26.50%	15.00% 11.50% 26.50%	15.00% 11.50% 26.50%	

<u>Notes</u>

5

Contario Energy Board

Revenue Requirement Workform (RRWF) for 2017 Filers

Capitalization/Cost of Capital

Line No.	Particulars	Capitali	zation Ratio	Cost Rate	Return	
		Initial A	Application			
	Debt	(%)	(\$)	(%)	(\$)	
1	Long-term Debt	56.00%	\$168,992,552	2.71%	\$4,582,641	
2	Short-term Debt	4.00%	\$12,070,897	1.76%	\$212,448	
3	Total Debt	60.00%	\$181,063,448	2.65%	\$4,795,089	
	Equity					
4	Common Equity	40.00%	\$120,708,965	8.78%	\$10,598,247	
5 6	Preferred Shares	0.00%	<u>\$-</u>	0.00%	<u>\$-</u>	
O	Total Equity	40.00%	\$120,708,965	8.78%	\$10,598,247	
7	Total	100.00%	\$301,772,414	5.10%	\$15,393,336	
		Applica	tion Update			
		(%)	(\$)	(%)	(\$)	
	Debt	50.000/		0 7404	* 4 004 000	
1 2	Long-term Debt Short-term Debt	56.00% 4.00%	\$170,801,587 \$12,200,113	2.71% 1.76%	\$4,631,698 \$214,722	
2	Total Debt	60.00%	\$183,001,701	2.65%	\$4,846,420	
-			<i></i>		<i> </i>	
	Equity	10.000/	* + * * * * * * * *	0 700/		
4 5	Common Equity Preferred Shares	40.00% 0.00%	\$122,001,134 \$ -	8.78% 0.00%	\$10,711,700 ش	
6	Total Equity	40.00%	- پ \$122,001,134	8.78%	<u> </u>	
7	Total	100.00%	\$305,002,835	5.10%	\$15,558,119	
		Por Bos	ard Decision			
		(%)	(\$)	(%)	(\$)	
8	Debt Long-term Debt	56.00%	¢167 759 500	2.67%	¢1 170 150	
9	Short-term Debt	4.00%	\$167,758,520 \$11,982,751	1.76%	\$4,479,152 \$210,896	
10	Total Debt	60.00%	\$179,741,271	2.61%	\$4,690,049	
	Equity					
11	Common Equity	40.00%	\$119,827,514	8.78%	\$10,520,856	
12	Preferred Shares	0.00%	\$ -	0.00%	<u>\$ -</u>	
13	Total Equity	40.00%	\$119,827,514	8.78%	\$10,520,856	
14	Total	100.00%	\$299,568,786	5.08%	\$15,210,905	

<u>Notes</u>

Ontario Energy Board

Revenue Requirement Workform (RRWF) for 2017 Filers

Revenue Deficiency/Sufficiency

		Initial Application		Application Update		Per Board Decision	
Line No.	Particulars	At Current Approved Rates	At Proposed Rates	At Current Approved Rates	At Proposed Rates	At Current Approved Rates	At Proposed Rates
1	Revenue Deficiency from Below		\$3,113,099		\$3,453,739		\$1,185,679
2	Distribution Revenue	\$64,740,792	\$64,740,677	\$64,663,382	\$64,663,382	\$65,153,409	\$65,153,409
3	Other Operating Revenue Offsets - net	\$4,964,164	\$4,964,164	\$4,964,164	\$4,964,164	\$5,007,326	\$5,007,326
4	Total Revenue	\$69,704,956	\$72,817,940	\$69,627,546	\$73,081,285	\$70,160,735	\$71,346,414
5	Operating Expenses	\$56,225,312	\$56,225,312	\$56,375,391	\$56,375,391	\$55,153,458	\$55,153,458
6	Deemed Interest Expense	\$4,795,089	\$4,795,089	\$4,846,420	\$4,846,420	\$4,690,049	\$4,690,049
8	Total Cost and Expenses	\$61,020,401	\$61,020,401	\$61,221,811	\$61,221,811	\$59,843,507	\$59,843,507
9	Utility Income Before Income Taxes	\$8,684,555	\$11,797,539	\$8,405,735	\$11,859,474	\$10,317,228	\$11,502,907
10	Tax Adjustments to Accounting Income per 2013 PILs model	(\$5,793,856)	(\$5,793,856)	(\$6,050,515)	(\$6,050,515)	(\$6,319,319)	(\$6,319,319)
11	Taxable Income	\$2,890,699	\$6,003,683	\$2,355,220	\$5,808,959	\$3,997,909	\$5,183,588
12	Income Tax Rate	26.50%	26.50%	26.50%	26.50%	26.50%	26.50%
13		\$766,035	\$1,590,976	\$624,133	\$1,539,374	\$1,059,446	\$1,373,651
	Income Tax on Taxable Income						
14	Income Tax Credits	(\$391,600)	(\$391,600)	(\$391,600)	(\$391,600)	(\$391,600)	(\$391,600)
15	Utility Net Income	\$8,310,119	\$10,598,132	\$8,173,201	\$10,711,700	\$9,649,382	\$10,520,857
16	Utility Rate Base	\$301,772,414	\$301,772,414	\$305,002,835	\$305,002,835	\$299,568,786	\$299,568,786
17	Deemed Equity Portion of Rate Base	\$120,708,965	\$120,708,965	\$122,001,134	\$122,001,134	\$119,827,514	\$119,827,514
18	Income/(Equity Portion of Rate Base)	6.88%	8.78%	6.70%	8.78%	8.05%	8.78%
19	Target Return - Equity on Rate Base	8.78%	8.78%	8.78%	8.78%	8.78%	8.78%
20	Deficiency/Sufficiency in Return on Equity	-1.90%	0.00%	-2.08%	0.00%	-0.73%	0.00%
21	Indicated Rate of Return	4.34%	5.10%	4.27%	5.10%	4.79%	5.08%
22	Requested Rate of Return on Rate Base	5.10%	5.10%	5.10%	5.10%	5.08%	5.08%
23	Deficiency/Sufficiency in Rate of Return	-0.76%	0.00%	-0.83%	0.00%	-0.29%	0.00%

24	Target Return on Equity	\$10,598,247	\$10,598,247	\$10,711,700	\$10,711,700	\$10,520,856	\$10,520,856
25	Revenue Deficiency/(Sufficiency)	\$2,288,128	(\$115)	\$2,538,498	(\$0)	\$871,474	\$1
26	Gross Revenue	\$3,113,099 ⁽¹⁾		\$3,453,739 (1)		\$1,185,679 ⁽¹⁾	
	Deficiency/(Sufficiency)						

Notes:

⁽¹⁾ Revenue Deficiency/Sufficiency divided by (1 - Tax Rate)

Ontario Energy Board

Revenue Requirement Workform (RRWF) for 2017 Filers

Revenue Requirement

Line No.	Particulars	Application	Application Update	Per Board Decision
1	OM&A Expenses	\$39,097,000	\$39,097,000	\$37,880,700
2	Amortization/Depreciation	\$17,128,312	\$17,278,391	\$17,272,758
3	Property Taxes	¢11,120,012 \$ -	¢11,210,001	<i>Q11</i> ,212,100
5	Income Taxes (Grossed up)	\$1,199,406	\$1,147,774	\$982,050
6	Other Expenses	\$ -	ψ	<i>\\\\\\\\\\\\\\\\\\\\\\\\\\\\\\\\\\\\\</i>
7	Return	\$		
•	Deemed Interest Expense	\$4,795,089	\$4,846,420	\$4,690,049
	Return on Deemed Equity	\$10,598,247	\$10,711,700	\$10,520,856
		····,····,_··	····,····	<u> </u>
8	Service Revenue Requirement			
-	(before Revenues)	\$72,818,055	\$73,081,285	\$71,346,413
	· · · · ·			
9	Revenue Offsets	\$4,964,164	\$4,964,164	\$5,007,326
10	Base Revenue Requirement	\$67,853,891	\$68,117,121	\$66,339,087
	(excluding Tranformer Owership		······································	
	Allowance credit adjustment)			
11	Distribution revenue	\$67,853,776	\$68,117,121	\$66,339,088
12	Other revenue	\$4,964,164	\$4,964,164	\$5,007,326
		÷ .,•• ., •• .	· · · · · · · · · · · · · · · ·	<u>++++++++++++++++++++++++++++++++</u>
13	Total revenue	\$72,817,940	\$73,081,285	\$71,346,414
- •		+·,-··,-··	····,····, -··	······································
14	Difference (Total Revenue Less			
-	Distribution Revenue Requirement			
	before Revenues)	(\$115)	(1) \$ -	⁽¹⁾ \$1 ⁽¹⁾

Summary Table of Revenue Requirement and Revenue Deficiency/Sufficiency

	Application	Application Update	Δ% ⁽²⁾	Per Board Decision	Δ% (2)
Service Revenue Requirement Grossed-Up Revenue	\$72,818,055	\$73,081,285	\$0	\$71,346,413	(\$1)
Deficiency/(Sufficiency)	\$3,113,099	\$3,453,739	\$0	\$1,185,679	(\$1)
Base Revenue Requirement (to be recovered from Distribution Rates)	\$67,853,891	\$68,117,121	\$0	\$66,339,087	(\$1)
	+,	$\psi 00, 117, 121$	÷ -		(φ)

<u>Notes</u>

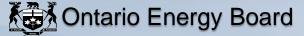
(2)

⁽¹⁾ Line 11 - Line 8

Percentage Change Relative to Initial Application



8



Revenue Requirement Workform (RRWF) for 2017 Filers

Load Forecast Summary

This spreadsheet provides a summary of the customer and load forecast on which the test year revenue requirement is derived. The amounts serve as the denominators for deriving the rates to recover the test year revenue requirement for purposes of this RRWF.

The information to be input is inclusive of any adjustments to kWh and kW to reflect the impacts of CDM programs up to and including CDM programs planned to be executed in the test year. i.e., the load forecast adjustments determined in Appendix 2-I should be incorporated into the entries. The inputs should correspond with the summary of the Load Forecast for the Test Year in Appendix 2-IB and in Exhibit 3 of the application.

Appendix 2-IB is still required to be filled out, as it also provides a year-over-year variance analysis of demand growth andf trends from historical actuals to the Bridge and Test Year forecasts.

	Stage in Process:		Per	Board Decision							
	Customer Class		Init	ial Application		Ар	oplication Update		Pe	er Board Decision	
	Input the name of each customer class.	Customer / Connections Test Year average or mid-year		kWh Annual	kW/kVA ⁽¹⁾ Annual	Customer / Connections Test Year average or mid-year	kWh Annual	kW/kVA ⁽¹⁾ Annual	Customer / Connections Test Year average or mid-year	kWh Annual	kW/kVA ⁽¹⁾ Annual
1 2 3 4 5 6 7 8 9 10 11 23 14 5 16 17 18 19 20	Residential GS < 50 kW GS > 50 - 4,999 kW Wholesale Market Participant Co-Generation Standby Large Use Street Lights Sentinel Lights Unmetered Scattered Load	142,509 12,999 1,611 0 4 - 1 35,912 599 1,537	23	1,068,671,798371,911,8631,486,650,047034,191,555-82,923,50519,502,488706,2215,464,035	- 3,778,018 0 65,844 154,800 159,628 54,607 1,907 -	141,991 12,953 1,302 4 4 - 1 36,048 606 1,526	1,069,466,426 369,565,609 1,471,000,883 17,668,115 10,913,365 23,359,835 88,987,425 19,597,552 696,900 5,414,248	- 3,751,052 32,066 72,320 154,800 171,301 54,873 1,882 -	141,991 12,703 1,552 4 - 1 36,048 606 1,526	1,080,124,093 388,005,727 1,483,228,611 17,674,182 10,938,724 23,414,113 95,045,673 22,397,552 696,900 5,414,248	- 3,782,233 32,077 72,320 154,800 182,963 62,713 1,882 -
	Total	195,172		3,070,021,512	4,214,804	194,435	3,076,670,357	4,238,294	194,435	3,126,939,823	4,288,988


Notes:

⁽¹⁾ Input kW or kVA for those customer classes for which billing is based on demand (kW or kVA) versus energy consumption (kWh)

2 Proposed Forecast of 12,703 plus 300 microFIT less 50 FIT

3 Proposed Forecast of 1,556 plus 50 FIT





Contario Energy Board

Revenue Requirement Workform (RRWF) for 2017 Filers

Cost Allocation and Rate Design

This spreadsheet replaces Appendix 2-P and provides a summary of the results from the Cost Allocation spreadsheet, and is used in the determination of the class revenue requirement and, hence, ultimately, the determination of rates from customers in all classes to recover the revenue requirement.

Stage in Application Process: Per Board Decision

Allocated Costs A)

Name of Customer Class ⁽³⁾		Allocated from vious Study ⁽¹⁾	%		Ilocated Class nue Requirement	%
From Sheet 10. Load Forecast					(1) (7A)	
1 Residential 2 GS < 50 kW	\$ \$	37,252,651 9,516,761	56.17% 14.35%	\$ \$	45,669,060 9,075,447	64.01% 12.72%
3 GS > 50 - 4,999 kW 4 Wholesale Market Participant	\$	15,604,675	23.53%	\$	13,928,003	19.52%
5 Co-Generation 6 Standby 7 Large Use	\$ \$ \$	229,772 580,185 1,343,950	0.35% 0.87% 2.03%	\$ \$ \$	282,766 401,694 622,123	0.40% 0.56% 0.87%
8 Street Lights 9 Sentinel Lights	\$ \$	1,576,108 65,751	2.38% 0.10%	\$ \$	1,083,750 83,063	1.52% 0.12%
0 Unmetered Scattered Load 1 2 3	\$	156,180	0.24%	\$ \$	200,507 -	0.28%
4 5 6 7						
8 9 0	_					
Total	\$	66,326,034	100.00%	\$	71,346,413	100.00%
			Service Revenue Requirement (from Sheet 9)	\$	71,346,413.00	

Class Allocated Revenue Requirement, from Sheet O-1, Revenue to Cost || RR, row 40, from the Cost Allocation Study in this application. This excludes costs in deferral and variance (1) accounts. For Embedded Distributors, Account 4750 - Low Voltage (LV) Costs are also excluded.

Host Distributors - Provide information on any embedded distributor(s) as a separate class, if applicable. If embedded distributors are billed in a General Service class, include the (2) allocated costs and revenues of the embedded distributor(s) in the applicable class, and also complete Appendix 2-Q.

Customer Classes - If these differ from those in place in the previous cost allocation study, modify the customer classes to match the proposal in the current application as closely as (3) possible.



B) Calculated Class Revenues

Name of Customer Class	Load Forecast (LF) X current approved		proved rates X		approved rates X		Proposed Rates	Μ	iscellaneous Revenues
	rates (7B)		(1+d) (7C)		(7D)		(7E)		
1 Residential	\$ 41,047,408	\$	41,794,400	\$	41,842,702	\$	3,482,134		
2 GS < 50 kW	\$ 8,951,321	\$	9,114,219	\$	9,124,600	\$	639,473		
3 GS > 50 - 4,999 kW	\$ 12,307,159	\$	12,531,128	\$	12,557,215	\$	749,386		
4 Wholesale Market Participant		\$	-			\$	-		
5 Co-Generation	\$ 396,619	\$	403,836	\$	331,582	\$	8,309		
6 Standby	\$ 379,043	\$	385,941	\$	387,527	\$	11,148		
7 Large Use	\$ 646,013	\$	657,769	\$	657,627	\$	27,667		
8 Street Lights	\$ 1,243,382	\$	1,266,009	\$	1,224,883	\$	75,350		
9 Sentinel Lights	\$ 46,919	\$	47,773	\$	62,214	\$	4,222		
10 Unmetered Scattered Load	\$ 135,545	\$	138,012	\$	150,738	\$	9,635		
11	\$ -			\$	-				
12									
13									
14									
15									
16									
17									
18									
19									
20									
Total	\$ 65,153,410	\$	66,339,087	\$	66,339,088	\$	5,007,326		

(4) In columns 7B to 7D, LF means Load Forecast of Annual Billing Quantities (i.e., customers or connections, as applicable X 12 months, and kWh, kW or kVA as applicable. Revenue quantities should be net of the Transformer Ownership Allowance for applicable customer classes. Exclude revenues from rate adders and rate riders.

(5) Columns 7C and 7D - Column Total should equal the Base Revenue Requirement for each.

Column 7C - The OEB-issued cost allocation model calculates "1+d" on worksheet O-1, cell C22. "d" is defined as Revenue Deficiency/Revenue at Current Rates. (6)

(7) Column 7E - If using the OEB-issued cost allocation model, enter Miscellaneous Revenues as it appears on worksheet O-1, row 19,

C) Rebalancing Revenue-to-Cost Ratios

Name of Customer Class	Previously Approved Ratios	Status Quo Ratios	Proposed Ratios	Policy Range
	Most Recent Year:	(7C + 7E) / (7A)	(7D + 7E) / (7A)	
	2013			
	%	%	%	%
1 Residential	109.68%	99.14%	99.25%	85 - 115
2 GS < 50 kW	93.76%	107.47%	107.59%	80 - 120
3 GS > 50 - 4,999 kW	82.67%	95.35%	95.54%	80 - 120
4 Wholesale Market Participant				80 - 120
5 Co-Generation	109.10%	145.75%	120.20%	80 - 120
6 Standby	64.53%	98.85%	99.25%	80 - 120
7 Large Use	115.75%	110.18%	110.15%	85 - 115
8 Street Lights	81.30%	123.77%	119.98%	80 - 120
9 Sentinel Lights	81.06%	62.60%	79.98%	80 - 120
10 Unmetered Scattered Load	82.03%	73.64%	79.98%	80 - 120
11		#DIV/0!	#DIV/0!	
12				
13				
14				
15				
16				
17				
18				
19				
20				

(8) Previously Approved Revenue-to-Cost (R/C) Ratios - For most applicants, the most recent year would be the third year (at the latest) of the Price Cap IR period. For example, if the applicant, rebased in 2012 with further adjustments to move within the range over two years, the Most Recent Year would be 2015. However, the ratios in 2015 would be equal to those after the adjustment in 2014.

(9) Status Quo Ratios - The OEB-issued cost allocation model provides the Status Quo Ratios on Worksheet O-1. The Status Quo means "Before Rebalancing".

(10) Ratios shown in red are outside of the allowed range. Applies to both Tables C and D.

(D) Proposed Revenue-to-Cost Ratios (11)

Name of Customer Class	Propos	Policy Range			
	Test Year	Price Cap	IR Period		
	2017	2018	2019		
1 Residential	99.25%			85 - 115	
2 GS < 50 kW	107.59%			80 - 120	
3 GS > 50 - 4,999 kW	95.54%			80 - 120	
4 Wholesale Market Participant				80 - 120	
5 Co-Generation	120.20%			80 - 120	
6 Standby	99.25%			80 - 120	
7 Large Use	110.15%			85 - 115	
8 Street Lights	1.199753915			80 - 120	
9 Sentinel Lights	0.799840294			80 - 120	
10 Unmetered Scattered Load	0.799837522			80 - 120	
11	#DIV/0!				
12					
13					
14					
15					
16					
17					
18					
19					
20					

(11) The applicant should complete Table D if it is applying for approval of a revenue-to-cost ratio in 2017 that is outside of the OEB's policy range for any customer class. Table D will show that the distributor is likely to enter into the 2018 and 2019 Price Cap IR models, as necessary. For 2018 and 2019, enter the planned revenue-to-cost ratios that will be "Change" or "No Change" in 2017 (in the current Revenue/Cost Ratio Adjustment Workform, Worksheet C1.1 'Decision - Cost Revenue Adjustment, column d), and enter TBD for class(es) that will be entered as 'Rebalance'.

Ontario Energy Board

Revenue Requirement Workform (RRWF) for 2017 Filers

New Rate Design Policy For Residential Customers

Please complete the following tables.

A Data Inputs (from Sheet 10. Load Forecast)

Test Year Billing Determinants for Residential Class						
141,991						
1,080,124,093						
1						

Proposed Residential Class Specific\$ 41,842,701.59Revenue Requirement¹\$

Residential Base Rates on Current Tariff						
Monthly Fixed Charge (\$)	16.42					
Distribution Volumetric Rate (\$/kWh)	0.0121					

B Current Fixed/Variable Split

	Base Rates	Billing Determinants	Revenue	% of Total Revenue
Fixed	16.42	141,991	\$ 27,977,906.64	68.16%
Variable	0.0121	1,080,124,093	\$ 13,069,501.53	31.84%
TOTAL	-	-	\$ 41,047,408.17	-

C Calculating Test Year Base Rates

Number of Remaining Rate Design Policy	0
Transition Years ²	3

	Test Year Revenue @ Current F/V Split	Test Year Base Rates @ Current F/V Split	Reconciliation - Test Year Base Rates @ Current F/V Split	
Fixed	\$ 28,519,978.50	16.74	\$ 28,523,152.08	
Variable	\$ 13,322,723.08	0.0123	\$ 13,285,526.34	
TOTAL	\$ 41,842,701.59	-	\$ 41,808,678.42	

							Revenue		
		Reve	Revenue @ new		venue @ new Final Adjusted		Final Adjusted		Reconciliation @
	New F/V Split	I	F/V Split		Base Rates		Adjusted Rates		
Fixed	78.77%	\$	32,960,886.20	\$	19.34	\$	32,953,271.28		
Variable	21.23%	\$	8,881,815.39	\$	0.0082	\$	8,857,017.56		
TOTAL	-	\$	41,842,701.59		-	\$	41,810,288.84		

Checks ³	
Change in Fixed Rate	\$ 2.60
Difference Between Revenues @	(\$32,412.74)
Proposed Rates and Class Specific	-0.08%

Notes:

- ¹ The final residential class specific revenue requirement, excluding allocated Miscellaneous Revenues, as shown on Sheet 11. Cost Allocation, should be used (i.e. the revenue requirement after any proposed adjustments to R/C ratios).
- ² The distributor should enter the number of years remaining before the transition to fully fixed rates is completed. A distributor transitioning to fully fixed rates over a four year period and began the transition in 2016 would input the number "3" into cell D40. A distributor transitioning over a five-year period would input the number "4". Where the change in the residential rate design will result in the fixed charge increasing by more than \$4/year, a distributor may propose an additional transition year.
- ³ Change in fixed rate due to rate design policy should be less than \$4. The difference between the proposed class revenue requirement and the revenue at calculated base rates should be minimal (i.e. should be reasonably considered as a rounding error)

Ontario Energy Board

Revenue Requirement Workform (RRWF) for 2017 Filers

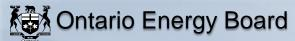
Rate Design and Revenue Reconciliation

This sheet replaces Appendix 2-V, and provides a simplified model for calculating the standard monthly and voluemtric rates based on the allocated class revenues and fixed/variable split resulting from the cost allocation study and rate design and as proposed by the applicant. However, the RRWF does not replace the rate generator model that an applicant distributor may use in support of its application. The RRWF provides a demonstrative check on the derivation of the revenue requirement and on the proposed base distribution rates to recover the revenue requirement, based on summary information from a more detailed rate generator model and other models that applicants use for cost allocation, load forecasting, taxes/PILs, etc.

Stage in Process:		P	Per Board Decision	1	Clas	s Allocated Reve	enues					Dis	stribution Rates				Revenue Reconcilia	ion
	Customer and Lo	oad Forecast				1. Cost Allocatior sidential Rate De		Percentage to	iable Splits ² be entered as a ween 0 and 1									
Customer Class	Volumetric Charge Determinant	Customers / Connections	kWh	kW or kVA	Total Class Revenue	Monthly Service Charge	Volumetric	Fixed	Variable	Transformer Ownership	Monthly Serv	ice Charge No. of		umetric Ra	ate No. of		Volumetric	Distribution Revenu less Transformer
From sheet 10. Load Forecast	Determinant				Requirement	Charge				Allowance ¹ (\$)	Rate	decimals	Rate		decimals	MSC Revenues	revenues	Ownership Allowan
Residential GS < 50 kW GS > 50 - 4,999 kW Wholesale Market Participant Co-Generation Standby Large Use Street Lights Sentinel Lights Unmetered Scattered Load	kWh kW kW kW kW kW kW kW kW	141,991 12,703 1,552 4 4 - 1 36,048 606 1,526 - - - - - - - - - - - - - - - - - - -	1,080,124,093 388,005,727 1,483,228,611 17,674,182 10,938,724 23,414,113 95,045,673 22,397,552 696,900 5,414,248 - - - - - - - - - - - - - - - - -	- 3,782,233 32,077 72,320 154,800 182,963 62,713 1,882 - - - - - - - - - - - - - - - - - -	\$ 41,842,702 \$ 9,124,600 \$ 12,557,215 \$ 331,582 \$ 387,527 \$ 657,627 \$ 1,224,883 \$ 62,214 \$ 150,738 \$ -	 \$ 28,124,661 \$ 4,916,766 \$ 2,934,298 \$ 103,244 \$ - \$ 243,440 \$ 710,178 \$ 33,575 \$ 42,535 	 \$ 9,622,917 \$ 228,337 \$ 387,527 \$ 414,187 	67.22% 53.88% 23.37% 31.14% 0.00% 37.02% 57.98% 53.97% 28.22%	32.78% 46.12% 76.63% 100.00% 62.98% 42.02% 46.03% 71.78%	\$ 665,487 \$ 43,392 \$ 92,880	\$16.51 \$32.25 \$157.55 \$2,150.92 \$0.00 \$20,286.64 \$1.64 \$4.62 \$2.32 \$0.00		\$2.7202 \$3.7573 \$3.1034 \$2.2638 \$8.2073 \$15.2176	/kWh /kW /kW /kW /kW /kW /kW	4	\$ 28,131,256.92 \$ 4,916,061.00 \$ 2,934,211.20 \$ - \$ 103,244.16 \$ - \$ 243,439.68 \$ 709,424.64 \$ 33,596.64 \$ 42,483.84 \$ - \$ - \$ - \$ - \$ - \$ - \$ - \$ -	<pre>\$ 13,717,575.9811 \$ 4,190,461.8516 \$ 10,288,430.2066 \$ - \$ 271,727.9360 \$ 480,406.3200 \$ 414,191.6394 \$ 514,704.4049 \$ 28,639.5232 \$ 108,284.9600 \$ - \$ 5 - \$ - \$ - \$ - \$ - \$ - \$ - \$ - \$ - \$ - \$</pre>	\$ 41,848,832 \$ 9,106,522 \$ 12,557,154 \$ \$ 331,579 \$ 387,526 \$ 657,631 \$ 1,224,129 \$ 62,236 \$ 150,768 \$ \$ \$ \$ \$ \$ \$ \$ \$ \$ \$ \$ \$ \$ \$ \$ \$ \$ \$
							Тс	otal Transformer Ow	nership Allowance	\$ 801,759						Total Distribution Reve	nues	\$ 66,326,381
otes:													Rates recover r	revenue req	uirement	Base Revenue Require	ment	\$ 66,339,087
Transformer Ownership Allowance is	entered as a positive a	amount, and only for	those classes to wh	hich it applies.												Difference % Difference		-\$ 12,705 -0.01

² The Fixed/Variable split, for each customer class, drives the "rate generator" portion of this sheet of the RRWF. Only the "fixed" fraction is entered, as the sum of the "fixed" and "variable" portions must sum to 100%. For a distributor that may set the Monthly Service Charge, the "fixed" ratio is calcutated as: [MSC x (average number of customers or connections) x 12 months] / (Class Allocated Revenue Requirement).





Revenue Requirement Workform (RRWF) for 2017 Filers

Tracking Form

The first row shown, labelled "Original Application", summarizes key statistics based on the data inputs into the RRWF. After the original application filing, the applicant provides key changes in capital and operating expenses, load forecasts, cost of capital, etc., as revised through the processing of the application. This could be due to revisions or responses to interrogatories. The last row shown is the most current estimate of the cost of service data reflecting the original application and any updates provided by the applicant distributor (for updated evidence, responses to interrogatories, undertakings, etc.)

Please ensure a Reference (Column B) and/or Item Description (Column C) is entered. Please note that unused rows will automatically be hidden and the PRINT AREA set when the PRINT BUTTON on Sheet 1 is activated. ⁽¹⁾ Short reference to evidence material (interrogatory response, undertaking, exhibit number, Board Decision, Code, Guideline, Report of the Board, etc.)

⁽²⁾ Short description of change, issue, etc.

Summary of Proposed Changes

		Cost of	Capital	Rate Bas	e and Capital Exp	enditures	Оре	erating Expense	es		Revenue R	Requirement	
Reference ⁽¹⁾	Item / Description ⁽²⁾	Regulated Return on Capital	Regulated Rate of Return	Rate Base	Working Capital	Working Capital Allowance (\$)	Amortization / Depreciation	Taxes/PILs	OM&A	Service Revenue Requirement	Other Revenues		•
	Original Application	\$ 15,393,336	5.10%	\$ 301,772,414	\$ 438,336,563	\$ 38,003,780	\$ 17,128,312	\$ 1,199,406	\$ 39,097,000	\$ 72,818,055	\$ 4,964,164	\$ 67,853,891	\$ 3,113,099
	Load Forecast Adjustment Change	\$ 15,428,836 \$ 35,500	5.10% 0.00%	\$ 302,468,352\$ 695,938				\$ 1,208,219 \$ 8,812		\$ 72,862,367 \$ 44,312	\$ 4,964,164 -\$ 0	\$ 67,898,203 \$ 44,312	. , ,
	Update 2016 Fixed Assets and Depreciation Change	\$ 15,557,979 \$ 129,143	5.10% 0.00%	\$ 305,000,090\$ 2,531,738				. , ,		\$73,081,110\$218,743	\$ 4,964,164 \$ 0	\$ 68,116,946\$ 218,743	. , ,
	Settlement Change	\$ 15,210,905 -\$ 347,074	5.08% -0.02%										



File Number:EB-2016-0091

Tab:1Schedule:1

Date Filed:February 9, 2017

Attachment 2 of 6

Proposed Tariff Sheet

Effective and Implementation Date May 1, 2017 This schedule supersedes and replaces all previously

approved schedules of Rates, Charges and Loss Factors

EB-2016-0091

RESIDENTIAL SERVICE CLASSIFICATION

This classification applies to an account taking electricity at 750 volts or less where the electricity is used exclusively in a separate metered living accommodation. Separately metered dwellings within a town house complex or apartment building also qualify as residential customers. Multi-unit residential establishments such as apartment buildings supplied through one service (bulk meter) shall be classified as General Service. Where electricity service is provided to combined residential and business (including agricultural) usage and the wiring does not provide for separate metering, the classification shall be at the discretion of London Hydro and should be based on such considerations as the estimated predominant consumption. Non IESO generation accounts, primarily net-metered accounts taking electricity at 750 volts or less where the electricity is used exclusively in a separate metered living accommodation shall be classified as residential. Further servicing details are available in London Hydro's Conditions of Service.

APPLICATION

The application of these rates and charges shall be in accordance with the Licence of the Distributor and any Code or Order of the Ontario Energy Board, and amendments thereto as approved by the Ontario Energy Board, which may be applicable to the administration of this schedule.

No rates and charges for the distribution of electricity and charges to meet the costs of any work or service done or furnished for the purpose of the distribution of electricity shall be made except as permitted by this schedule, unless required by the Distributor's Licence or a Code or Order of the Ontario Energy Board, and amendments thereto as approved by the Ontario Energy Board, or as specified herein.

Unless specifically noted, this schedule does not contain any charges for the electricity commodity, be it under the Regulated Price Plan, a contract with a retailer or the wholesale market price, as applicable. In addition, the charges in the MONTHLY RATES AND CHARGES - Regulatory Component of this schedule do not apply to a customer that is an embedded wholesale market participant.

In the case of non IESO contracted generators, specifically net-metered generators, the application of the monthly service charge shall apply to each meter installed. For these accounts the distribution volumetric rate shall be applied on a "gross absolute" reading, being positive (consumption) and negative (generation) readings shall totaled in absolute value. Deferral and Variance account disposition shall be determined by the Ontario Energy Board.

MONTHLY RATES AND CHARGES - Delivery Component		
Service Charge	\$	16.51
Rate Rider for Smart Metering Entity Charge - effective until October 31, 2018	\$	0.79
Rate Rider for Disposition of Climate Change Projects (2017) effective until April 30, 2018	\$	0.35
Rate Rider for Disposition of Group Two Deferral/Variance Accounts (2017) effective until April 30, 2018	\$	0.03
Distribution Volumetric Rate	\$/kWh	0.0127
Rate Rider for Recovery of LRAM Variance Account (2017) effective until April 30, 2018	\$/kWh	0.0001
Rate Rider for Disposition of Deferral/Variance Accounts (2017) effective until April 30, 2018	\$/kWh	-0.0003
Rate Rider for Disposition of Deferral/Variance Accounts (2017) Applicable for all customers who are not Wholesale Market Participants effective until April 30, 2018	\$/kWh	-0.0024
Rate Rider for Disposition of Capacity Based Recovery - Class B (2017) effective until April 30, 2018	\$/kWh	0.0003

Effective and Implementation Date May 1, 2017

This schedule supersedes and replaces all previously approved schedules of Rates. Charges and Loss Factors

EB-2016-0091

	CD.	-2010-0091
Rate Rider for Disposition of Global Adjustment Account (2017) Applicable only for Class B, Non-RPP Customers who are not Wholesale Market	¢//.0.1/h	
	\$/kWh	
Participants effective until April 30, 2018		-0.0006
Retail Transmission Rate - Network Service Rate	\$/kWh	0.0069
Retail Transmission Rate - Line and Transformation Connection Service Rate	\$/kWh	0.0062
MONTHLY RATES AND CHARGES - Regulatory Component		
Wholesale Market Service Rate	\$/kWh	0.0036
Rural or Remote Electricity Rate Protection Charge (RRRP)	\$/kWh	0.0021
Ontario Electricity Support Program Charge (OESP)	\$/kWh	0.0011
Standard Supply Service - Administrative Charge (if applicable)	\$	0.25

Effective and Implementation Date May 1, 2017

This schedule supersedes and replaces all previously approved schedules of Rates. Charges and Loss Factors

EB-2016-0091

ONTARIO ELECTRICITY SUPPORT PROGRAM RECIPIENTS

In addition to the charges specified on page 1 of this tariff of rates and charges, the following credits are to be applied to eligible residential customers.

APPLICATION

The application of the charges are in accordance with the Distribution System Code (Section 9) and subsection 79.2(4) of the Ontario Energy Board Act, 1998.

The application of these charges shall be in accordance with the Licence of the Distributor and any Code or Order of the Ontario Energy Board, and amendments thereto as approved by the Ontario Energy Board, which may be applicable to the administration of this schedule.

In this class:

"Aboriginal person" includes a person who is a First Nations person, a Métis person or an Inuit person;

"account-holder" means a consumer who has an account with a distributor that falls within a residential-rate classification as specified in a rate order made by the Ontario Energy Board under section 78 of the Act, and who lives at the service address to which the account relates for at least six months in a year;

"electricity-intensive medical device" means an oxygen concentrator, a mechanical ventilator, or such other device as may be specified by the Ontario Energy Board;

"household" means the account-holder and any other people living at the account-holder's service address for at least six months in a year, including people other than the account-holder's spouse, children or other relatives;

"household income" means the combined annual after-tax income of all members of a household aged 16 or over;

MONTHLY RATES AND CHARGES

Class A

(a) account-holders with a household income of \$28,000 or less living in a household of one or two persons;

(b) account-holders with a household income of between \$28,001 and \$39,000 living in a household of three persons;

(c) account-holders with a household income of between \$39,001 and \$48,000 living in a household of five persons; and

(d) account-holders with a household income of between \$48,001 and \$52,000 living in a household of seven or more persons;

but does not include account-holders in Class E.

OESP Credit

	\$	(30.00)
Class B (a) account-holders with a household income of \$28,000 or less living in a household of three persons; (b) account-holders with a household income of between \$28,001 and \$39,000 living in a household of four persons; (c) account-holders with a household income of between \$39,001 and \$48,000 living in a household of six persons; but does not include account-holders in Class F. OESP Credit		
	\$	(34.00)
Class C		
 (a) account-holders with a household income of \$28,000 or less living in a household of four persons; (b) account-holders with a household income of between \$28,001 and \$39,000 living in a household of five persons; (c) account-holders with a household income of between \$39,001 and \$48,000 living in a household of seven or more persons; 	;	
but does not include account-holders in Class G.		
OESP Credit		
	\$	(38.00)

Class D

Effective and Implementation Date May 1, 2017

This schedule supersedes and replaces all previously

approved schedules of Rates, Charges and Loss Factors		EB 2016 0001
(a) account-holders with a household income of \$28,000 or less living in a household of five persons; and		EB-2016-0091
(b) account-holders with a household income of between \$28,001 and \$39,000 living in a household of six persons;		
but does not include account-holders in Class H. OESP Credit	\$	(42.00)
 Class E Class E comprises account-holders with a household income and household size described under Class A who als meet any of the following conditions: (a) the dwelling to which the account relates is heated primarily by electricity; (b) the account-holder or any member of the account-holder's household is an Aboriginal person; or (c) the account-holder or any member of the account-holder's household regularly uses, for medical purposes, an electricity-intensive medical device at the dwelling to which the account relates. OESP Credit 	so \$	(45.00)
Class F (a) account-holders with a household income of \$28,000 or less living in a household of six or more persons; (b) account-holders with a household income of between \$28,001 and \$39,000 living in a household of seven or m persons; or (c) account-holders with a household income and household size described under Class B who also meet any of th following conditions:		
 i. the dwelling to which the account relates is heated primarily by electricity; ii. the account-holder or any member of the account-holder's household is an Aboriginal person; or iii. the account-holder or any member of the account-holder's household regularly uses, for medical purposes, an electricity-intensive medical device at the dwelling to which the account relates 		
 OESP Credit Class G Class G comprises account-holders with a household income and household size described under Class C who al meet any of the following conditions: (a) the dwelling to which the account relates is heated primarily by electricity; (b) the account-holder or any member of the account-holder's household is an Aboriginal person; or (c) the account-holder or any member of the account-holder's household regularly uses, for medical purposes, an electricity-intensive medical device at the dwelling to which the account relates. 	\$ so \$	(50.00)
 Class H Class H comprises account-holders with a household income and household size described under Class D who al meet any of the following conditions: (a) the dwelling to which the account relates is heated primarily by electricity; (b) the account-holder or any member of the account-holder's household is an Aboriginal person ; or (c) the account-holder or any member of the account-holder's household regularly uses, for medical purposes, an electricity-intensive medical device at the dwelling to which the account relates. OESP Credit 	50	
 Class I Class I comprises account-holders with a household income and household size described under paragraphs (a) of (b) of Class F who also meet any of the following conditions: (a) the dwelling to which the account relates is heated primarily by electricity; (b) the account-holder or any member of the account-holder's household is an Aboriginal person; or (c) the account-holder or any member of the account-holder's household regularly uses, for medical purposes, an electricity-intensive medical device at the dwelling to which the account relates. 	\$ r	(60.00)
OESP Credit	\$	(75.00)

Effective and Implementation Date May 1, 2017

This schedule supersedes and replaces all previously

approved schedules of Rates, Charges and Loss Factors

EB-2016-0091

GENERAL SERVICE LESS THAN 50 KW SERVICE CLASSIFICATION

This classification applies to a non-residential account taking electricity at 750 volts or less whose average monthly maximum demand is less than, or is forecast to be less than, 50 kW. Multi-unit residential establishments such as apartment buildings supplied through one service (bulk meter) shall be classified as General Service. Where electricity service is provided to combined residential and business (including agricultural) usage and the wiring does not provide for separate metering, the classification shall be at the discretion of London Hydro and should be based on such considerations as the estimated predominant consumption. Further servicing details are available in London Hydro's Conditions of Service.

APPLICATION

MONTHLY RATES AND CHARGES - Delivery Component

The application of these rates and charges shall be in accordance with the Licence of the Distributor and any Code or Order of the Ontario Energy Board, and amendments thereto as approved by the Ontario Energy Board, which may be applicable to the administration of this schedule.

No rates and charges for the distribution of electricity and charges to meet the costs of any work or service done or furnished for the purpose of the distribution of electricity shall be made except as permitted by this schedule, unless required by the Distributor's Licence or a Code or Order of the Ontario Energy Board, and amendments thereto as approved by the Ontario Energy Board, or as specified herein.

Unless specifically noted, this schedule does not contain any charges for the electricity commodity, be it under the Regulated Price Plan, a contract with a retailer or the wholesale market price, as applicable. In addition, the charges in the MONTHLY RATES AND CHARGES - Regulatory Component of this schedule do not apply to a customer that is an embedded wholesale market participant.

MONTHET RATES AND CHARGES - Derivery Component		
Service Charge	\$	32.25
Rate Rider for Smart Metering Entity Charge - effective until October 31, 2018	\$	0.79
	·	
Rate Rider for Disposition of Climate Change Projects (2017) effective until April 30, 2018	\$	0.35
Rate Rider for Disposition of Group Two Deferral/Variance Accounts (2017) effective until		
April 30, 2018	\$	-0.05
Distribution Volumetric Rate	\$/kWh	0.0108
	A # 1 4	
Rate Rider for Recovery of LRAM Variance Account (2017) effective until April 30, 2018	\$/kWh	0.0007
Rate Rider for Disposition of Deferral/Variance Accounts (2017) effective until April 30,	A " 1 1 1	
2018	\$/kWh	-0.0003
Rate Rider for Disposition of Deferral/Variance Accounts (2017) Applicable for all	\$/kWh	
customers who are not Wholesale Market Participants effective until April 30, 2018		-0.0024
Rate Rider for Disposition of Capacity Based Recovery - Class B (2017) effective until April	• " • • "	
30, 2018	\$/kWh	0.0003
Rate Rider for Disposition of Global Adjustment Account (2017)		
Applicable only for Class B, Non-RPP Customers who are not Wholesale Market	\$/kWh	
Participants effective until April 30, 2018		-0.0006
Retail Transmission Rate - Network Service Rate	\$/kWh	0.0065
Retail Transmission Rate - Line and Transformation Connection Service Rate	\$/kWh	0.0055
MONTHLY RATES AND CHARGES - Regulatory Component		
Wholesale Market Service Rate	\$/kWh	0.0036
Rural or Remote Electricity Rate Protection Charge (RRRP)	\$/kWh	0.0021
Ontario Electricity Support Program Charge (OESP)	\$/kWh	0.0011
Standard Supply Service - Administrative Charge (if applicable)	\$	0.25

Effective and Implementation Date May 1, 2017

This schedule supersedes and replaces all previously

approved schedules of Rates, Charges and Loss Factors

EB-2016-0091

GENERAL SERVICE 50 TO 4,999 KW SERVICE CLASSIFICATION

This classification applies to a non residential account whose average monthly maximum demand used for billing purposes is equal to or greater than, or is forecast to be equal to or greater than, 50 kW but less than 5,000 kW. Note that for the determination of the billing demand and the application of the Retail Transmission Rate - Network Service Rate and the Retail Transmission Rate - Line and Transformation Connection Service Rate the following sub-classifications apply:

General Service 50 to 199 kW non-interval metered

General Service 50 to 4,999 kW interval metered.

Class A and Class B consumers are defined in accordance with O.Reg. 429/04. Further servicing details are available in London Hydro's Conditions of Service.

APPLICATION

The application of these rates and charges shall be in accordance with the Licence of the Distributor and any Code or Order of the Ontario Energy Board, and amendments thereto as approved by the Ontario Energy Board, which may be applicable to the administration of this schedule.

No rates and charges for the distribution of electricity and charges to meet the costs of any work or service done or furnished for the purpose of the distribution of electricity shall be made except as permitted by this schedule, unless required by the Distributor's Licence or a Code or Order of the Ontario Energy Board, and amendments thereto as approved by the Ontario Energy Board, or as specified herein.

Unless specifically noted, this schedule does not contain any charges for the electricity commodity, be it under the Regulated Price Plan, a contract with a retailer or the wholesale market price, as applicable. In addition, the charges in the MONTHLY RATES AND CHARGES - Regulatory Component of this schedule do not apply to a customer that is an embedded wholesale market participant.

It should be noted that this schedule does not list any charges, assessments, or credits that are required by law to be invoiced by a distributor and that are not subject to Ontario Energy Board approval, such as the Debt Retirement Charge, the Global Adjustment and the HST.

MONTHLY RATES AND CHARGES - Delivery Component

Service Charge	\$	157.55
Rate Rider for Disposition of Climate Change Projects (2017) effective until April 30, 2018	\$	0.35
Rate Rider for Disposition of Group Two Deferral/Variance Accounts (2017) effective until April 30, 2018	\$	-3.47
Distribution Volumetric Rate	\$/kW	2.7202
Rate Rider for Recovery of LRAM Variance Account (2017) effective until April 30, 2018	\$/kW	0.0445
Rate Rider for Disposition of Deferral/Variance Accounts (2017) effective until April 30, 2018	\$/kW	-0.1005
Rate Rider for Disposition of Deferral/Variance Accounts (2017) Applicable for all customers who are not Wholesale Market Participants effective until April 30, 2018	\$/kW	-0.9588
Rate Rider for Disposition of Capacity Based Recovery - Class B (2017) effective until April 30, 2018	\$/kW	0.1124
Rate Rider for Disposition of Global Adjustment Account (2017) Applicable only for Class B, Non-RPP Customers who are not Wholesale Market Participants effective until April 30, 2018	\$/kWh	-0.0006
Retail Transmission Rate - Network Service Rate	\$/kW	2.2788
Retail Transmission Rate - Line and Transformation Connection Service Rate	\$/kW	2.0035
Retail Transmission Rate - Network Service Rate - Interval Metered Retail Transmission Rate - Line and Transformation Connection Service Rate - Interval Metered	\$/kW	2.9222
	\$/kW	2.7918
MONTHLY RATES AND CHARGES - Regulatory Component	• • • • • •	
Wholesale Market Service Rate	\$/kWh	0.0036

Effective and Implementation Date May 1, 2017

This schedule supersedes and replaces all previously approved schedules of Rates. Charges and Loss Factors

approved schedules of Rales, charges and Loss Factors		
	EB-	2016-0091
Rural or Remote Electricity Rate Protection Charge (RRRP)	\$/kWh	0.0021
Ontario Electricity Support Program Charge (OESP)	\$/kWh	0.0011
Standard Supply Service - Administrative Charge (if applicable)	\$	0.25

Effective and Implementation Date May 1, 2017

This schedule supersedes and replaces all previously

approved schedules of Rates. Charges and Loss Factors

EB-2016-0091

GENERAL SERVICE 1,000 TO 4,999 KW (CO-GENERATION) SERVICE

Embedded generation, co-generation or load displacement customers have the option to reserve demand capacity on the London Hydro distribution system for import load through mutual agreement/contract. For the embedded generation customers with a gross peak demand annual average of less than 1,000 kW and equal to or greater than 50 kW per month, the General Service 50 to 4,999 kW distribution rates will be applied, as long as there is no requirement for reserve capacity from the customer. For the embedded generation customers with a gross peak demand annual average of less than 50 kW per month, the General Service Less Than 50 kW distribution rates will be applied, as long as there is no requirement for reserve capacity from the customer. Class A and Class B consumers are defined in accordance with O.Reg. 429/04. Further servicing details are available in London Hydro's Conditions of Service.

APPLICATION

The application of these rates and charges shall be in accordance with the Licence of the Distributor and any Code or Order of the Ontario Energy Board, and amendments thereto as approved by the Ontario Energy Board, which may be applicable to the administration of this schedule.

No rates and charges for the distribution of electricity and charges to meet the costs of any work or service done or furnished for the purpose of the distribution of electricity shall be made except as permitted by this schedule, unless required by the Distributor's Licence or a Code or Order of the Ontario Energy Board, and amendments thereto as approved by the Ontario Energy Board, or as specified herein.

Unless specifically noted, this schedule does not contain any charges for the electricity commodity, be it under the Regulated Price Plan, a contract with a retailer or the wholesale market price, as applicable. In addition, the charges in the MONTHLY RATES AND CHARGES - Regulatory Component of this schedule do not apply to a customer that is an embedded wholesale market participant.

It should be noted that this schedule does not list any charges, assessments, or credits that are required by law to be invoiced by a distributor and that are not subject to Ontario Energy Board approval, such as the Debt Retirement Charge, the Global Adjustment and the HST.

MONTHLY RATES AND CHARGES - Delivery Component Service Charge

Service Charge	\$	2,150.92
Rate Rider for Disposition of Climate Change Projects (2017) effective until April 30, 2018	\$	0.35
Rate Rider for Disposition of Group Two Deferral/Variance Accounts (2017) effective until April 30, 2018	\$	-9.91
Distribution Volumetric Rate is applied to billed demand in excess of contracted amount (e.g. nameplate rating of the generation facility)	\$/kW	3.7573
Rate Rider for Recovery of LRAM Variance Account (2017) effective until April 30, 2018	\$/kW	-0.1557
Rate Rider for Disposition of Deferral/Variance Accounts (2017) effective until April 30, 2018	\$/kW	-0.0388
Rate Rider for Disposition of Deferral/Variance Accounts (2017) Applicable for all customers who are not Wholesale Market Participants effective until April 30, 2018	\$/kW	-0.3698
Rate Rider for Disposition of Capacity Based Recovery - Class B (2017) effective until April 30, 2018	\$/kW	0.0279
Rate Rider for Disposition of Global Adjustment Account (2017) Applicable only for Class B, Non-RPP Customers who are not Wholesale Market Participants effective until April 30, 2018 Retail Transmission Rate - Network Service Rate Retail Transmission Rate - Line and Transformation Connection Service Rate	\$/kWh \$/kW \$/kW	-0.0006 3.3735 2.9531
MONTHLY RATES AND CHARGES - Regulatory Component Wholesale Market Service Rate	\$/kWh	0.0036
Rural or Remote Electricity Rate Protection Charge (RRRP)	\$/kWh	0.0021

Effective and Implementation Date May 1, 2017

This schedule supersedes and replaces all previously approved schedules of Rates. Charges and Loss Factors

Ontario Electricity Support Program Charge (OESP) Standard Supply Service - Administrative Charge (if applicable) **EB-2016-0091** \$/kWh 0.0011 \$ 0.25

Effective and Implementation Date May 1, 2017

This schedule supersedes and replaces all previously

approved schedules of Rates, Charges and Loss Factors

EB-2016-0091

STANDBY POWER SERVICE CLASSIFICATION

This classification refers to an account that has Load Displacement Generation and requires London Hydro to provide backup service. The distribution Standby Power rate will be applied to all monthly kW's reserved. Further servicing details are available in London Hydro's Conditions of Service.

APPLICATION

The application of these rates and charges shall be in accordance with the Licence of the Distributor and any Code or Order of the Ontario Energy Board, and amendments thereto as approved by the Ontario Energy Board, which may be applicable to the administration of this schedule.

No rates and charges for the distribution of electricity and charges to meet the costs of any work or service done or furnished for the purpose of the distribution of electricity shall be made except as permitted by this schedule, unless required by the Distributor's Licence or a Code or Order of the Ontario Energy Board, and amendments thereto as approved by the Ontario Energy Board, or as specified herein.

Unless specifically noted, this schedule does not contain any charges for the electricity commodity, be it under the Regulated Price Plan, a contract with a retailer or the wholesale market price, as applicable.

It should be noted that this schedule does not list any charges, assessments, or credits that are required by law to be invoiced by a distributor and that are not subject to Ontario Energy Board approval, such as the Debt Retirement Charge, the Global Adjustment and the HST.

MONTHLY RATES AND CHARGES - Delivery Component

\$	-28.37
\$/kW	3.1034
\$/kW	-0.1557
\$/kW	-0.0388
\$/kW	-0.3698
\$/kWh	-0.0006
	\$/kW \$/kW \$/kW \$/kW

Effective and Implementation Date May 1, 2017

This schedule supersedes and replaces all previously

approved schedules of Rates, Charges and Loss Factors

EB-2016-0091

LARGE USE SERVICE CLASSIFICATION

This classification applies to an account whose average monthly maximum demand used for billing purposes is equal to or greater than, or is forecast to be equal to or greater than, 5,000 kW. Further servicing details are available in London Hydro's Conditions of Service.

APPLICATION

The application of these rates and charges shall be in accordance with the Licence of the Distributor and any Code or Order of the Ontario Energy Board, and amendments thereto as approved by the Ontario Energy Board, which may be applicable to the administration of this schedule.

No rates and charges for the distribution of electricity and charges to meet the costs of any work or service done or furnished for the purpose of the distribution of electricity shall be made except as permitted by this schedule, unless required by the Distributor's Licence or a Code or Order of the Ontario Energy Board, and amendments thereto as approved by the Ontario Energy Board, or as specified herein.

Unless specifically noted, this schedule does not contain any charges for the electricity commodity, be it under the Regulated Price Plan, a contract with a retailer or the wholesale market price, as applicable. In addition, the charges in the MONTHLY RATES AND CHARGES - Regulatory Component of this schedule do not apply to a customer that is an embedded wholesale market participant.

It should be noted that this schedule does not list any charges, assessments, or credits that are required by law to be invoiced by a distributor and that are not subject to Ontario Energy Board approval, such as the Debt Retirement Charge, the Global Adjustment and the HST.

MONTHLY RATES AND CHARGES - Delivery Component

Service Charge	\$	20,286.64
Rate Rider for Disposition of Climate Change Projects (2017) effective until April 30, 2018	\$	0.35
Rate Rider for Disposition of Group Two Deferral/Variance Accounts (2017) effective until April 30, 2018	\$	-345.86
Distribution Volumetric Rate	\$/kW	2.2638
Rate Rider for Recovery of LRAM Variance Account (2017) effective until April 30, 2018	\$/kW	-0.1857
Rate Rider for Disposition of Deferral/Variance Accounts (2017) effective until April 30, 2018	\$/kW	-0.1334
Rate Rider for Disposition of Deferral/Variance Accounts (2017) Applicable for all customers who are not Wholesale Market Participants effective until April 30, 2018	\$/kW	-1.2701
Applicable only for Class B, Non-RPP Customers who are not Wholesale Market Participants effective until April 30, 2018	\$/kWh	0.0000
Retail Transmission Rate - Network Service Rate - Interval Metered	\$/kW	2.9934
Retail Transmission Rate - Line and Transformation Connection Service Rate - Interval Metered	\$/kW	2.7918
MONTHLY RATES AND CHARGES - Regulatory Component Wholesale Market Service Rate Rural or Remote Electricity Rate Protection Charge (RRRP) Ontario Electricity Support Program Charge (OESP) Standard Supply Service - Administrative Charge (if applicable)	\$/kWh \$/kWh \$/kWh \$	0.0036 0.0021 0.0011 0.25

Effective and Implementation Date May 1, 2017

This schedule supersedes and replaces all previously

approved schedules of Rates, Charges and Loss Factors

EB-2016-0091

STREET LIGHTING SERVICE CLASSIFICATION

This classification applies to an account for roadway lighting with a Municipality, Regional Municipality, Ministry of Transportation and private roadway lighting, controlled by photo cells. The consumption for these customers will be based on the calculated connected load times the required lighting times established in the approved Ontario Energy Board street lighting load shape template. Further servicing details are available in London Hydro's Conditions of Service.

APPLICATION

The application of these rates and charges shall be in accordance with the Licence of the Distributor and any Code or Order of the Ontario Energy Board, and amendments thereto as approved by the Ontario Energy Board, which may be applicable to the administration of this schedule.

No rates and charges for the distribution of electricity and charges to meet the costs of any work or service done or furnished for the purpose of the distribution of electricity shall be made except as permitted by this schedule, unless required by the Distributor's Licence or a Code or Order of the Ontario Energy Board, and amendments thereto as approved by the Ontario Energy Board, or as specified herein.

Unless specifically noted, this schedule does not contain any charges for the electricity commodity, be it under the Regulated Price Plan, a contract with a retailer or the wholesale market price, as applicable. In addition, the charges in the MONTHLY RATES AND CHARGES - Regulatory Component of this schedule do not apply to a customer that is an embedded wholesale market participant.

Service Charge (per connection)	\$	1.64
Rate Rider for Disposition of Group Two Deferral/Variance Accounts (2017) effective until April 30, 2018	\$	0.04
Distribution Volumetric Rate	\$/kW	8.2073
Rate Rider for Recovery of LRAM Variance Account (2017) effective until April 30, 2018	\$/kW	-0.3531
Rate Rider for Disposition of Deferral/Variance Accounts (2017) effective until April 30, 2018	\$/kW	-0.0917
Rate Rider for Disposition of Deferral/Variance Accounts (2017) Applicable for all customers who are not Wholesale Market Participants effective until April 30, 2018	\$/kW	-0.8732
Rate Rider for Disposition of Capacity Based Recovery - Class B (2017) effective until April 30, 2018	\$/kW	0.1016
Rate Rider for Disposition of Global Adjustment Account (2017) Applicable only for Class B, Non-RPP Customers who are not Wholesale Market Participants effective until April 30, 2018 Retail Transmission Rate - Network Service Rate	\$/kWh \$/kW	-0.0006 2.0064
Retail Transmission Rate - Line and Transformation Connection Service Rate	\$/kW	1.7641
MONTHLY RATES AND CHARGES - Regulatory Component		
Wholesale Market Service Rate	\$/kWh	0.0036
Rural or Remote Electricity Rate Protection Charge (RRRP)	\$/kWh	0.0021
Ontario Electricity Support Program Charge (OESP) Standard Supply Service - Administrative Charge (if applicable)	\$/kWh \$	0.0011 0.25
	Ψ	0.20

Effective and Implementation Date May 1, 2017

This schedule supersedes and replaces all previously approved schedules of Rates. Charges and Loss Factors

EB-2016-0091

SENTINEL LIGHTING SERVICE CLASSIFICATION

This classification refers to accounts that are an unmetered lighting load supplied to a sentinel light. Further servicing details are available in London Hydro's Conditions of Service.

APPLICATION

The application of these rates and charges shall be in accordance with the Licence of the Distributor and any Code or Order of the Ontario Energy Board, and amendments thereto as approved by the Ontario Energy Board, which may be applicable to the administration of this schedule.

No rates and charges for the distribution of electricity and charges to meet the costs of any work or service done or furnished for the purpose of the distribution of electricity shall be made except as permitted by this schedule, unless required by the Distributor's Licence or a Code or Order of the Ontario Energy Board, and amendments thereto as approved by the Ontario Energy Board, or as specified herein.

Unless specifically noted, this schedule does not contain any charges for the electricity commodity, be it under the Regulated Price Plan, a contract with a retailer or the wholesale market price, as applicable. In addition, the charges in the MONTHLY RATES AND CHARGES - Regulatory Component of this schedule do not apply to a customer that is an embedded wholesale market participant.

MONTHLY RATES AND CHARGES - Delivery Component		
Service Charge (per connection)	\$	4.62
Rate Rider for Disposition of Group Two Deferral/Variance Accounts (2017) effective until April 30, 2018	\$	0.03
Distribution Volumetric Rate	\$/kW	15.2176
Rate Rider for Recovery of LRAM Variance Account (2017) effective until April 30, 2018	\$/kW	-0.5049
Rate Rider for Disposition of Deferral/Variance Accounts (2017) effective until April 30, 2018	\$/kW	-0.0951
Rate Rider for Disposition of Deferral/Variance Accounts (2017) Applicable for all customers who are not Wholesale Market Participants effective until April 30, 2018	\$/kW	-0.9053
Rate Rider for Disposition of Capacity Based Recovery - Class B (2017) effective until April 30, 2018	\$/kW	0.1054
Rate Rider for Disposition of Global Adjustment Account (2017) Applicable only for Class B, Non-RPP Customers who are not Wholesale Market Participants effective until April 30, 2018	\$/kWh	-0.0006
Retail Transmission Rate - Network Service Rate	\$/kW	2.0091
Retail Transmission Rate - Line and Transformation Connection Service Rate	\$/kW	1.7665
MONTHLY RATES AND CHARGES - Regulatory Component		
Wholesale Market Service Rate	\$/kWh	0.0036
Rural or Remote Electricity Rate Protection Charge (RRRP)	\$/kWh	0.0021
Ontario Electricity Support Program Charge (OESP)	\$/kWh	0.0011
Standard Supply Service - Administrative Charge (if applicable)	\$	0.25

Effective and Implementation Date May 1, 2017

This schedule supersedes and replaces all previously approved schedules of Rates. Charges and Loss Factors

EB-2016-0091

UNMETERED SCATTERED LOAD SERVICE CLASSIFICATION

This classification applies to an account taking electricity at 750 volts or less whose average monthly maximum demand is less than, or is forecast to be less than, 50 kW and the consumption is unmetered. Such connections include cable TV power packs, bus shelters, telephone booths, traffic lights, railway crossings, etc. The level of the consumption will be agreed to by the distributor and the customer, based on detailed manufacturer information /documentation with regard to electrical consumption of the unmetered load or periodic monitoring of actual consumption. Further servicing details are available in London Hydro's Conditions of Service.

APPLICATION

The application of these rates and charges shall be in accordance with the Licence of the Distributor and any Code or Order of the Ontario Energy Board, and amendments thereto as approved by the Ontario Energy Board, which may be applicable to the administration of this schedule.

No rates and charges for the distribution of electricity and charges to meet the costs of any work or service done or furnished for the purpose of the distribution of electricity shall be made except as permitted by this schedule, unless required by the Distributor's Licence or a Code or Order of the Ontario Energy Board, and amendments thereto as approved by the Ontario Energy Board, or as specified herein.

Unless specifically noted, this schedule does not contain any charges for the electricity commodity, be it under the Regulated Price Plan, a contract with a retailer or the wholesale market price, as applicable. In addition, the charges in the MONTHLY RATES AND CHARGES - Regulatory Component of this schedule do not apply to a customer that is an embedded wholesale market participant.

It should be noted that this schedule does not list any charges, assessments, or credits that are required by law to be invoiced by a distributor and that are not subject to Ontario Energy Board approval, such as the Debt Retirement Charge, the Global Adjustment and the HST.

MONTHLY RATES AND CHARGES - Delivery Component

Service Charge (per connection)	\$	2.32
Rate Rider for Disposition of Group Two Deferral/Variance Accounts (2017) effective until April 30, 2018	\$	0.03
Distribution Volumetric Rate	\$/kWh	0.0200
Rate Rider for Recovery of LRAM Variance Account (2017) effective until April 30, 2018	\$/kWh	-0.0006
Rate Rider for Disposition of Deferral/Variance Accounts (2017) effective until April 30, 2018	\$/kWh	-0.0003
Rate Rider for Disposition of Deferral/Variance Accounts (2017) Applicable for all customers who are not Wholesale Market Participants effective until April 30, 2018	\$/kWh	-0.0024
Rate Rider for Disposition of Capacity Based Recovery - Class B (2017) effective until April 30, 2018	\$/kWh	0.0003
Rate Rider for Disposition of Global Adjustment Account (2017) Applicable only for Class B, Non-RPP Customers who are not Wholesale Market Participants effective until April 30, 2018	\$/kWh	-0.0006
Retail Transmission Rate - Network Service Rate Retail Transmission Rate - Line and Transformation Connection Service Rate	\$/kWh	0.0065
MONTHLY RATES AND CHARGES - Regulatory Component	\$/kWh	0.0055
Wholesale Market Service Rate Rural or Remote Electricity Rate Protection Charge (RRRP) Ontario Electricity Support Program Charge (OESP) Standard Supply Service - Administrative Charge (if applicable)	\$/kWh \$/kWh \$/kWh \$	0.0036 0.0021 0.0011 0.25

Effective and Implementation Date May 1, 2017

This schedule supersedes and replaces all previously

approved schedules of Rates, Charges and Loss Factors

EB-2016-0091

microFIT SERVICE CLASSIFICATION

This classification applies to an electricity generation facility contracted under the Independent Electricity System Operator's microFIT program and connected to the distributor's distribution system. Further servicing details are available in London Hydro's Conditions of Service.

APPLICATION

The application of these rates and charges shall be in accordance with the Licence of the Distributor and any Code or Order of the Ontario Energy Board, and amendments thereto as approved by theOntario Energy Board, which may be applicable to the administration of this schedule.

No rates and charges for the distribution of electricity and charges to meet the costs of any work or service done or furnished for the purpose of the distribution of electricity shall be made except as permitted by this schedule, unless required by the Distributor's Licence or a Code or Order of the Ontario Energy Board, and amendments thereto as approved by the Ontario Energy Board, or as specified herein.

Unless specifically noted, this schedule does not contain any charges for the electricity commodity, be it under the Regulated Price Plan, a contract with a retailer or the wholesale market price, as applicable.

MONTHLY RATES AND CHARGES - Delivery Component		
Service Charge (per connection)	\$	5.40
ALLOWANCES		
Transformer Allowance for Ownership - per kW of billing demand/month	\$/kW	(0.6000)
Primary Metering Allowance for transformer losses - applied to measured demand and energy	%	(1.00)

Effective and Implementation Date May 1, 2017

This schedule supersedes and replaces all previously

approved schedules of Rates, Charges and Loss Factors

EB-2016-0091

SPECIFIC SERVICE CHARGES

The application of these rates and charges shall be in accordance with the Licence of the Distributor and any Code or Order of the Ontario Energy Board, and amendments thereto as approved by the Ontario Energy Board, which may be applicable to the administration of this schedule.

No charges to meet the costs of any work or service done or furnished for the purpose of the distribution of electricity shall be made except as permitted by this schedule, unless required by the Distributor's Licence or a Code or Order of the Ontario Energy Board, and amendments thereto as approved by the Ontario Energy Board, or as specified herein.

Customer Administration		
Easement letter	\$	15.00
Special meter reads	\$	30.00
Account set up charge/change of occupancy charge (plus credit agency costs if applicable)	\$	30.00
Returned cheque (plus bank charges)	\$	15.00
Cellular Meter Read Charge	\$	30.00
Non-Payment of Account		
Late payment - per month	%	1.50
Late payment - per annum	%	19.56
Collection of account charge - no disconnection	\$	10.00
Disconnect/reconnect at meter - during regular hours	\$	35.00
Disconnect/reconnect at meter - after regular hours	\$	185.00
Disconnect/reconnect at pole - during regular hours	\$	185.00
Disconnect/reconnect at pole - after regular hours	\$	415.00
Other		
Meter interrogation charge	\$	5.50
Temporary service - install & remove - overhead - no transformer	\$	500.00
Temporary service - install & remove - underground - no transformer	\$	300.00
Service call - after regular hours	\$	165.00
Specific charge for access to the power poles - \$/pole/year (with the exception of wireless attachments)	\$	22.35
Install/remove load control device - during regular hours	\$	65.00
Install/remove load control device - after regular hours	\$	185.00

Effective and Implementation Date May 1, 2017

This schedule supersedes and replaces all previously

approved schedules of Rates, Charges and Loss Factors

EB-2016-0091

RETAIL SERVICE CHARGES (if applicable)

The application of these rates and charges shall be in accordance with the Licence of the Distributor and any Code or Order of the Ontario Energy Board, and amendments thereto as approved by the Ontario Energy Board, which may be applicable to the administration of this schedule.

No rates and charges for the distribution of electricity and charges to meet the costs of any work or service done or furnished for the purpose of the distribution of electricity shall be made except as permitted by this schedule, unless required by the Distributor's Licence or a Code or Order of the Ontario Energy Board, and amendments thereto as approved by the Ontario Energy Board, or as specified herein.

Unless specifically noted, this schedule does not contain any charges for the electricity commodity, be it under the Regulated Price Plan, a contract with a retailer or the wholesale market price, as applicable.

It should be noted that this schedule does not list any charges, assessments, or credits that are required by law to be invoiced by a distributor and that are not subject to Ontario Energy Board approval, such as the Debt Retirement Charge, the Global Adjustment and the HST.

Retail Service Charges refer to services provided by a distributor to retailers or customers related to the supply of competitive electricity.

One-time charge, per retailer, to establish the service agreement between the distributor and the retailer	\$	100.00
Monthly fixed charge, per retailer	\$	20.00
Monthly variable charge, per customer, per retailer	\$/cust.	0.50
Distributor-consolidated billing monthly charge, per customer, per retailer	\$/cust.	0.30
Retailer-consolidated billing monthly credit, per customer, per retailer	\$/cust.	(0.30)
Service Transaction Requests (STR)		
Request fee, per request, applied to the requesting party	\$	0.25
Processing fee, per request, applied to the requesting party	\$	0.50
Request for customer information as outlined in Section 10.6.3 and Chapter 11 of the Retail		
Settlement Code directly to retailers and customers, if not delivered electronically through the		
Electronic Business Transaction (EBT) system, applied to the requesting party		
Up to twice a year	\$	no charge
More than twice a year, per request (plus incremental delivery costs)	\$	2.00
LOSS FACTORS		

If the distributor is not capable of prorating changed loss factors jointly with distribution rates, the revised loss factors will be implemented upon the first subsequent billing for each billing cycle.

aport the mot subsequent bining for each bining eyele.	
Total Loss Factor - Secondary Metered Customer < 5,000 kW	1.0315
Total Loss Factor - Secondary Metered Customer > 5,000 kW	1.0146
Total Loss Factor - Primary Metered Customer < 5,000 kW	1.0212
Total Loss Factor - Primary Metered Customer > 5,000 kW	1.0045



File Number:EB-2016-0091

Tab:1Schedule:1

Date Filed:February 9, 2017

Attachment 3 of 6

Bill Impacts

Residential	Volume	CURRENT RATE \$	CHARGE \$	Volume	PROPOSED RATE \$	CHARGE \$	Change \$	Change %	% of Total Bill
Service Charge	1	16.42	16.42	1	16.51	16.51	0.09	0.5%	48.40%
Distribution Volumetric Rate	100	0.0121	1.21	100	0.0127	1.27	0.06	5.0%	3.72%
Total: Distribution Loss Adjustment - Energy			17.63 0.39			17.78 0.35	0.15 -0.04	0.9% (9.9)%	52.13% 1.03%
Fixed Rate Riders			0.80	4	ŀ	1.17	0.37	46.3%	3.43%
Volumetric Rate Riders			-0.13	-	ł	-0.24	-0.11	84.6%	-0.70%
Total: Distribution With Deferrals			18.69			19.06	0.37	2.0%	55.88%
Retail Transmission			1.31			1.35	0.04	3.1%	3.96%
Sub-Total: Delivery (Distribution and Retail Transmission)			20.00			20.41	0.41	2.1%	59.84%
Regulatory			0.95	4	ļ	0.95	0.00	0.0%	2.79%
			11.13	4	-	11.13	-0.00	(0.0)%	32.63%
Debt Retirement Charge (DRC)			0.00	4		0.00	0.00	0.0%	0.00%
HST Total Bill Before Adjustments			4.17 36.25			4.22 36.71	0.05 0.46	1.2%	12.37% 107.62%
Ontario Rebate for Electricity Consumers	32.08	-8%	-2.57	32.49	-8%	-2.60	-0.03	1.2%	-7.62%
Total Bill After Adjustments	02.00	070	33.68	02.40	070	34.11	0.43	1.3%	100.00%
Residential	Volume	CURRENT RATE	CHARGE	Volume	PROPOSED RATE	CHARGE	Change	Change	% of Total
Service Charge	1	\$	\$ 16.42	1	\$	\$	\$	%	Bill
Distribution Volumetric Rate	250	16.42 0.0121	3.03	250	16.51 0.0127	16.51 3.18	0.09 0.15	0.5% 5.0%	28.92% 5.57%
Total: Distribution	200	0.0121	19.45	200	0.0121	19.69	0.13	1.2%	34.49%
Loss Adjustment - Energy			0.97			0.88	-0.10	(9.9)%	1.54%
Fixed Rate Riders			0.80	1	ł	1.17	0.37	46.3%	2.05%
Volumetric Rate Riders			-0.33	1	ł	-0.60	-0.27	81.8%	-1.05%
Total: Distribution With Deferrals			20.89			21.14	0.24	1.2%	37.03%
Retail Transmission			3.29			3.38	0.09	2.7%	5.92%
Sub-Total: Delivery (Distribution and Retail Transmission)			24.18			24.52	0.33	1.4%	42.95%
Regulatory			2.00			2.00	0.00	0.0%	3.50%
Energy			27.85	4		27.85	0.01	0.0%	48.79%
Debt Retirement Charge (DRC)			0.00	4	Ļ	0.00	0.00	0.0%	0.00%
HST			7.02			7.07	0.05	0.7%	12.38%
Total Bill Before Adjustments	54.00	00/	61.05	54.07	00/	61.44	0.39	0.6%	107.62%
Ontario Rebate for Electricity Consumers Total Bill After Adjustments	54.03	-8%	-4.32 56.73	54.37	-8%	-4.35 57.09	-0.03 0.36	0.7% 0.6%	-7.62% 100.00%
			50.75			57.09	0.30	0.078	100.00 /8
Residential	Volume	CURRENT RATE	CHARGE	Volume	PROPOSED RATE	CHARGE	Change	Change	% of Total
		\$	\$	T Olamo	\$	\$	\$	%	Bill
Service Charge Distribution Volumetric Rate	286	16.42 0.0121	16.42 3.46	286	16.51 0.0127	16.51 3.63	0.09 0.17	0.5% 4.9%	26.37% 5.80%
Total: Distribution	200	0.0121	19.88	200	0.0127	20.14	0.17	4.9%	32.16%
Loss Adjustment - Energy			1.12			1.01	-0.11	(9.9)%	1.61%
Fixed Rate Riders			0.80	1		1.17	0.37	46.3%	1.87%
Volumetric Rate Riders			-0.37	1	ľ	-0.69	-0.32	86.5%	-1.10%
Total: Distribution With Deferrals			21.43			21.63	0.20	0.9%	34.53%
Retail Transmission			3.76			3.87	0.11	2.9%	6.18%
Sub-Total: Delivery (Distribution and Retail Transmission)			25.19			25.50	0.31	1.2%	40.71%
Regulatory			2.27	4	Ļ	2.25	-0.02	(0.9)%	3.59%
Energy			31.89	4	Ļ	31.89	0.00	0.0%	50.93%
			0.00			0.00	0.00	0.0%	0.00%
Debt Retirement Charge (DRC)			7 70				• <u> </u>	0 407	40.000/
HST			7.72			7.75	0.03	0.4%	12.38%
HST Total Bill Before Adjustments	50 35	-8%	67.07	50 61	-8%	67.39	0.32	0.5%	107.62%
HST	59.35	-8%		59.64	-8%				
HST Total Bill Before Adjustments Ontario Rebate for Electricity Consumers	59.35		67.07 -4.75 62.32	59.64		67.39 -4.77 62.62	0.32 -0.02 0.30	0.5% 0.4% 0.5%	107.62% -7.62% 100.00%
HST Total Bill Before Adjustments Ontario Rebate for Electricity Consumers Total Bill After Adjustments	59.35 Volume	-8% CURRENT RATE	<mark>67.07</mark> -4.75	59.64 Volume	-8% PROPOSED RATE	<mark>67.39</mark> -4.77	0.32 -0.02	0.5% 0.4% 0.5% Change	107.62% -7.62% 100.00% % of Total
HST Total Bill Before Adjustments Ontario Rebate for Electricity Consumers Total Bill After Adjustments Residential		CURRENT RATE	67.07 -4.75 62.32 CHARGE \$		PROPOSED RATE \$	67.39 -4.77 62.62 CHARGE \$	0.32 -0.02 0.30 Change \$	0.5% 0.4% 0.5% Change %	107.62% -7.62% 100.00% % of Total Bill
HST Total Bill Before Adjustments Ontario Rebate for Electricity Consumers Total Bill After Adjustments			67.07 -4.75 62.32			67.39 -4.77 62.62	0.32 -0.02 0.30	0.5% 0.4% 0.5% Change	107.62% -7.62% 100.00% % of Total
HST Total Bill Before Adjustments Ontario Rebate for Electricity Consumers Total Bill After Adjustments Residential Service Charge	Volume 1	CURRENT RATE \$ 16.42	67.07 -4.75 62.32 CHARGE \$ 16.42	Volume 1	PROPOSED RATE \$ 16.51	67.39 -4.77 62.62 CHARGE \$ 16.51	0.32 -0.02 0.30 Change \$ 0.09	0.5% 0.4% 0.5% Change % 0.5%	107.62% -7.62% 100.00% % of Total Bill 17.32%
HST Total Bill Before Adjustments Ontario Rebate for Electricity Consumers Total Bill After Adjustments Residential Service Charge Distribution Volumetric Rate	Volume 1	CURRENT RATE \$ 16.42	67.07 -4.75 62.32 CHARGE \$ 16.42 6.05	Volume 1	PROPOSED RATE \$ 16.51	67.39 -4.77 62.62 CHARGE \$ 16.51 6.35	0.32 -0.02 0.30 Change \$ 0.09 0.30	0.5% 0.4% 0.5% Change % 0.5% 5.0%	107.62% -7.62% 100.00% % of Total Bill 17.32% 6.66%
HST Total Bill Before Adjustments Ontario Rebate for Electricity Consumers Total Bill After Adjustments Residential Service Charge Distribution Volumetric Rate Total: Distribution Loss Adjustment - Energy Fixed Rate Riders	Volume 1	CURRENT RATE \$ 16.42	67.07 -4.75 62.32 CHARGE \$ 16.42 6.05 22.47	Volume 1	PROPOSED RATE \$ 16.51	67.39 -4.77 62.62 CHARGE \$ 16.51 6.35 22.86	0.32 -0.02 0.30 Change \$ 0.09 0.30 0.39	0.5% 0.4% 0.5% Change % 0.5% 5.0% 1.7%	107.62% -7.62% 100.00% % of Total Bill 17.32% 6.66% 23.98%
HST Total Bill Before Adjustments Ontario Rebate for Electricity Consumers Total Bill After Adjustments Residential Service Charge Distribution Volumetric Rate Total: Distribution Loss Adjustment - Energy Fixed Rate Riders Volumetric Rate Riders	Volume 1	CURRENT RATE \$ 16.42	67.07 -4.75 62.32 CHARGE \$ 16.42 6.05 22.47 1.95 0.80 -0.65	Volume 1	PROPOSED RATE \$ 16.51	67.39 -4.77 62.62 CHARGE \$ 16.51 6.35 22.86 1.76 1.17 -1.20	0.32 -0.02 0.30 Change \$ 0.09 0.30 0.30 0.39 -0.19 0.37 -0.55	0.5% 0.4% 0.5% Change % 0.5% 5.0% 5.0% 1.7% (9.9)% 46.3% 84.6%	107.62% -7.62% 100.00% % of Total Bill 17.32% 6.66% 23.98% 1.84% 1.23% -1.26%
HST Total Bill Before Adjustments Ontario Rebate for Electricity Consumers Total Bill After Adjustments Residential Service Charge Distribution Volumetric Rate Total: Distribution Loss Adjustment - Energy Fixed Rate Riders Volumetric Rate Riders Total: Distribution With Deferrals	Volume 1	CURRENT RATE \$ 16.42	67.07 -4.75 62.32 CHARGE \$ 16.42 6.05 22.47 1.95 0.80 -0.65 24.57	Volume 1	PROPOSED RATE \$ 16.51	67.39 -4.77 62.62 CHARGE \$ 16.51 6.35 22.86 1.76 1.17 -1.20 24.59	0.32 -0.02 0.30 Change \$ 0.09 0.30 0.30 0.39 -0.19 0.37 -0.55 0.02	0.5% 0.4% 0.5% Change % 0.5% 5.0% 1.7% (9.9)% 46.3% 84.6% 0.1%	107.62% -7.62% 100.00% % of Total Bill 17.32% 6.66% 23.98% 1.84% 1.23% -1.26% 25.79%
HST Total Bill Before Adjustments Ontario Rebate for Electricity Consumers Total Bill After Adjustments Residential Service Charge Distribution Volumetric Rate Total: Distribution Loss Adjustment - Energy Fixed Rate Riders Volumetric Rate Riders Volumetric Rate Riders Retail Transmission	Volume 1	CURRENT RATE \$ 16.42	67.07 -4.75 62.32 CHARGE \$ 16.42 6.05 22.47 1.95 0.80 -0.65 24.57 6.57	Volume 1	PROPOSED RATE \$ 16.51	67.39 -4.77 62.62 CHARGE \$ 16.51 6.35 22.86 1.76 1.17 -1.20 24.59 6.76	0.32 -0.02 0.30 Change \$ 0.09 0.30 0.30 0.39 -0.19 0.37 -0.55 0.02 0.19	0.5% 0.4% 0.5% Change % 0.5% 5.0% 1.7% (9.9)% 46.3% 84.6% 0.1% 2.9%	107.62% -7.62% 100.00% % of Total Bill 17.32% 6.66% 23.98% 1.84% 1.23% -1.26% 25.79% 7.09%
HST Total Bill Before Adjustments Ontario Rebate for Electricity Consumers Total Bill After Adjustments Residential Service Charge Distribution Volumetric Rate Total: Distribution Loss Adjustment - Energy Fixed Rate Riders Volumetric Rate Riders Volumetric Rate Riders Total: Distribution With Deferrals Retail Transmission Sub-Total: Delivery (Distribution and Retail Transmission)	Volume 1	CURRENT RATE \$ 16.42	67.07 -4.75 62.32 CHARGE \$ 16.42 6.05 22.47 1.95 0.80 -0.65 24.57 6.57 31.14	Volume 1	PROPOSED RATE \$ 16.51	67.39 -4.77 62.62 CHARGE \$ 16.51 6.35 22.86 1.76 1.17 -1.20 24.59 6.76 31.35	0.32 -0.02 0.30 Change \$ 0.09 0.30 0.30 0.39 -0.19 0.37 -0.55 0.02 0.19 0.19 0.21	0.5% 0.4% 0.5% Change % 0.5% 5.0% 1.7% (9.9)% 46.3% 84.6% 0.1% 2.9% 0.7%	107.62% -7.62% 100.00% % of Total Bill 17.32% 6.66% 23.98% 1.84% 1.23% -1.26% 25.79% 7.09% 32.88%
HST Total Bill Before Adjustments Ontario Rebate for Electricity Consumers Total Bill After Adjustments Residential Service Charge Distribution Volumetric Rate Total: Distribution Loss Adjustment - Energy Fixed Rate Riders Volumetric Rate Riders Volumetric Rate Riders Total: Distribution With Deferrals Retail Transmission Sub-Total: Delivery (Distribution and Retail Transmission) Regulatory	Volume	CURRENT RATE \$ 16.42	67.07 -4.75 62.32 CHARGE \$ 16.42 6.05 22.47 1.95 0.80 -0.65 24.57 6.57 31.14 3.77	Volume 1	PROPOSED RATE \$ 16.51	67.39 -4.77 62.62 CHARGE \$ 16.51 6.35 22.86 1.76 1.17 -1.20 24.59 6.76 31.35 3.76	0.32 -0.02 0.30 Change \$ 0.09 0.30 0.30 0.39 -0.19 0.37 -0.55 0.02 0.19 0.19 0.19 0.21 -0.01	0.5% 0.4% 0.5% Change % 0.5% 5.0% 1.7% (9.9)% 46.3% 84.6% 0.1% 2.9% 0.3)%	107.62% -7.62% 100.00% % of Total Bill 17.32% 6.66% 23.98% 1.84% 1.23% -1.26% 25.79% 7.09% 32.88% 3.94%
HST Total Bill Before Adjustments Ontario Rebate for Electricity Consumers Total Bill After Adjustments Residential Service Charge Distribution Volumetric Rate Total: Distribution Loss Adjustment - Energy Fixed Rate Riders Volumetric Rate Riders Volumetric Rate Riders Retail Transmission Sub-Total: Delivery (Distribution and Retail Transmission) Regulatory Energy	Volume	CURRENT RATE \$ 16.42	67.07 -4.75 62.32 CHARGE \$ 16.42 6.05 22.47 1.95 0.80 -0.65 24.57 6.57 31.14 3.77 55.69	Volume 1	PROPOSED RATE \$ 16.51	67.39 -4.77 62.62 CHARGE \$ 16.51 6.35 22.86 1.76 1.76 1.17 -1.20 24.59 6.76 31.35 3.76 55.69	0.32 -0.02 0.30 Change \$ 0.09 0.30 0.30 0.39 -0.19 0.37 -0.55 0.02 0.19 0.21 -0.01 0.00	0.5% 0.4% 0.5% Change % 0.5% 5.0% 1.7% (9.9)% 46.3% 84.6% 0.1% 2.9% 0.7% (0.3)% 0.0%	107.62% -7.62% 100.00% % of Total Bill 17.32% 6.66% 23.98% 1.84% 1.23% -1.26% 25.79% 7.09% 32.88% 3.94% 58.42%
HST Total Bill Before Adjustments Ontario Rebate for Electricity Consumers Total Bill After Adjustments Residential Service Charge Distribution Volumetric Rate Total: Distribution Loss Adjustment - Energy Fixed Rate Riders Volumetric Rate Riders Total: Distribution With Deferrals Retail Transmission Sub-Total: Delivery (Distribution and Retail Transmission) Regulatory Energy Debt Retirement Charge (DRC)	Volume	CURRENT RATE \$ 16.42	67.07 -4.75 62.32 CHARGE \$ 16.42 6.05 22.47 1.95 0.80 -0.65 24.57 6.57 31.14 3.77 55.69 0.00	Volume 1	PROPOSED RATE \$ 16.51	67.39 -4.77 62.62 CHARGE \$ 16.51 6.35 22.86 1.76 1.17 -1.20 24.59 6.76 31.35 3.76 55.69 0.00	0.32 -0.02 0.30 Change \$ 0.09 0.30 0.30 0.39 -0.19 0.37 -0.55 0.02 0.19 0.19 0.19 0.21 -0.01 0.00 0.00	0.5% 0.4% 0.5% Change % 0.5% 5.0% 1.7% (9.9)% 46.3% 84.6% 0.1% 2.9% 0.7% (0.3)% 0.0%	107.62% -7.62% 100.00% % of Total Bill 17.32% 6.66% 23.98% 1.84% 1.23% -1.26% 25.79% 7.09% 32.88% 3.94% 58.42% 0.00%
HST Total Bill Before Adjustments Ontario Rebate for Electricity Consumers Total Bill After Adjustments Residential Service Charge Distribution Volumetric Rate Total: Distribution Loss Adjustment - Energy Fixed Rate Riders Volumetric Rate Riders Volumetric Rate Riders Total: Distribution With Deferrals Retail Transmission Sub-Total: Delivery (Distribution and Retail Transmission) Regulatory Energy Debt Retirement Charge (DRC) HST	Volume	CURRENT RATE \$ 16.42	67.07 -4.75 62.32 CHARGE \$ 16.42 6.05 22.47 1.95 0.80 -0.65 24.57 6.57 31.14 3.77 55.69 0.00 11.78	Volume 1	PROPOSED RATE \$ 16.51	67.39 -4.77 62.62 CHARGE \$ 16.51 6.35 22.86 1.76 1.17 -1.20 24.59 6.76 31.35 3.76 55.69 0.00 11.80	0.32 -0.02 0.30 Change \$ 0.09 0.30 0.30 0.39 -0.19 0.37 -0.55 0.02 0.19 0.21 -0.01 0.00 0.00 0.00 0.00	0.5% 0.4% 0.5% Change % 0.5% 5.0% 1.7% (9.9)% 46.3% 84.6% 0.1% 2.9% 0.7% (0.3)% 0.0% 0.2%	107.62% -7.62% 100.00% % of Total Bill 17.32% 6.66% 23.98% 1.84% 1.23% -1.26% 25.79% 7.09% 32.88% 3.94% 58.42% 0.00% 12.38%
HST Total Bill Before Adjustments Ontario Rebate for Electricity Consumers Total Bill After Adjustments Residential Service Charge Distribution Volumetric Rate Total: Distribution Loss Adjustment - Energy Fixed Rate Riders Volumetric Rate Riders Total: Distribution With Deferrals Retail Transmission Sub-Total: Delivery (Distribution and Retail Transmission) Regulatory Energy Debt Retirement Charge (DRC)	Volume	CURRENT RATE \$ 16.42	67.07 -4.75 62.32 CHARGE \$ 16.42 6.05 22.47 1.95 0.80 -0.65 24.57 6.57 31.14 3.77 55.69 0.00	Volume 1	PROPOSED RATE \$ 16.51	67.39 -4.77 62.62 CHARGE \$ 16.51 6.35 22.86 1.76 1.17 -1.20 24.59 6.76 31.35 3.76 55.69 0.00	0.32 -0.02 0.30 Change \$ 0.09 0.30 0.30 0.39 -0.19 0.37 -0.55 0.02 0.19 0.19 0.19 0.21 -0.01 0.00 0.00	0.5% 0.4% 0.5% Change % 0.5% 5.0% 1.7% (9.9)% 46.3% 84.6% 0.1% 2.9% 0.7% (0.3)% 0.0%	107.62% -7.62% 100.00% % of Total Bill 17.32% 6.66% 23.98% 1.84% 1.23% -1.26% 25.79% 7.09% 32.88% 3.94% 58.42% 0.00%

Residential	Volume	CURRENT RATE	CHARGE	Volume	PROPOSED RATE	CHARGE	Change د	Change %	% of Total Bill
Service Charge	1	⊅ 16.42	9 16.42	1	ə 16.51	9 16.51	ə 0.09	0.5%	12.36%
Distribution Volumetric Rate	750	0.0121	9.08	750	0.0127	9.53	0.45	5.0%	7.13%
Total: Distribution			25.50			26.04	0.54	2.1%	19.49%
Loss Adjustment - Energy Fixed Rate Riders			2.92 0.80	4	ŀ	2.63	-0.29	(9.9)% 46.3%	1.97% 0.88%
Volumetric Rate Riders			-0.98	4	ŀ	1.17 -1.80	0.37 -0.82	46.3% 83.7%	-1.35%
Total: Distribution With Deferrals			28.24			28.04	-0.82 -0.20	(0.7)%	20.99%
Retail Transmission			9.86			10.14	0.28	2.8%	7.59%
Sub-Total: Delivery (Distribution and Retail Transmission)			38.10			38.18	0.08	0.2%	28.58%
Regulatory			5.52	4		5.51	-0.01	(0.2)%	4.12%
			83.55	4		83.55	0.00	0.0%	62.53%
Debt Retirement Charge (DRC) HST			0.00	4	ŀ	0.00	0.00	0.0%	0.00%
Total Bill Before Adjustments			16.53 143.70			16.54 143.78	0.01 0.08	0.1% 0.1%	12.38% 107.62%
Ontario Rebate for Electricity Consumers	127.17	-8%	-10.17	127.24	-8%	-10.18	-0.01	0.1%	-7.62%
Total Bill After Adjustments			133.53			133.60	0.07	0.1%	100.00%
				•					
Residential	Volume	CURRENT RATE \$	CHARGE ¢	Volume	PROPOSED RATE	CHARGE ¢	Change د	Change %	% of Total Bill
Service Charge	1	پ 16.42	16.42	1	v 16.51	9 16.51	0.09	0.5%	9.61%
Distribution Volumetric Rate	1,000	0.0121	12.10	1,000	0.0127	12.70	0.60	5.0%	7.39%
Total: Distribution			28.52			29.21	0.69	2.4%	17.00%
Loss Adjustment - Energy			3.90			3.51	-0.39	(9.9)%	2.04%
Fixed Rate Riders			0.80	4		1.17	0.37	46.3%	0.68%
Volumetric Rate Riders Total: Distribution With Deferrals			-1.30			-2.40	-1.10	84.6%	-1.40%
Retail Transmission			31.92 13.14			31.49 13.52	-0.43 0.38	(1.3)% 2.9%	18.32% 7.87%
Sub-Total: Delivery (Distribution and Retail Transmission)			45.06			45.01	-0.05	(0.1)%	26.19%
Regulatory			7.29			7.26	-0.03	(0.4)%	4.22%
Energy			111.39			111.39	-0.00	(0.0)%	64.82%
Debt Retirement Charge (DRC)			0.00		[0.00	0.00	0.0%	0.00%
HST	_		21.29			21.28	-0.01	(0.0)%	12.38%
Total Bill Before Adjustments	400.74	00/	185.03	402.00	00/	184.94	-0.09	(0.0)%	107.62%
Ontario Rebate for Electricity Consumers Total Bill After Adjustments	163.74	-8%	-13.10 171.93	163.66	-8%	-13.09 171.85	0.01 -0.08	(0.1)% (0.0)%	-7.62% 100.00%
			111.50			111.00	0.00	(0.0)/0	100.0070
Residential	Volume	CURRENT RATE	CHARGE	Volume	PROPOSED RATE	CHARGE	Change	Change	% of Total
Service Charge	1	\$ 16.42	\$ 16.42	1	\$ 16.51	\$ 16.51	\$ 0.09	% 0.5%	Bill 6.65%
Distribution Volumetric Rate	1,500	0.0121	18.15	1,500	0.0127	19.05	0.90	5.0%	7.67%
Total: Distribution	,		34.57	,		35.56	0.99	2.9%	14.32%
Loss Adjustment - Energy			5.85			5.07			
			5.85		L	5.27	-0.58	(9.9)%	2.12%
Fixed Rate Riders			0.80			5.27 1.17	0.37	46.3%	0.47%
Volumetric Rate Riders			0.80 -1.95			1.17 -3.60	0.37 -1.65	46.3% 84.6%	0.47% -1.45%
Volumetric Rate Riders Total: Distribution With Deferrals			0.80 -1.95 39.27			1.17 -3.60 38.40	0.37 -1.65 -0.87	46.3% 84.6% (2.2)%	0.47% -1.45% 15.46%
Volumetric Rate Riders Total: Distribution With Deferrals Retail Transmission	I		0.80 -1.95 39.27 19.71			1.17 -3.60 38.40 20.27	0.37 -1.65 -0.87 0.56	46.3% 84.6% (2.2)% 2.8%	0.47% -1.45% 15.46% 8.16%
Volumetric Rate Riders Total: Distribution With Deferrals Retail Transmission Sub-Total: Delivery (Distribution and Retail Transmission)			0.80 -1.95 39.27 19.71 58.98			1.17 -3.60 38.40 20.27 58.67	0.37 -1.65 -0.87 0.56 -0.31	46.3% 84.6% (2.2)% 2.8% (0.5)%	0.47% -1.45% 15.46% 8.16% 23.62%
Volumetric Rate Riders Total: Distribution With Deferrals			0.80 -1.95 39.27 19.71			1.17 -3.60 38.40 20.27	0.37 -1.65 -0.87 0.56	46.3% 84.6% (2.2)% 2.8%	0.47% -1.45% 15.46% 8.16%
Volumetric Rate Riders Total: Distribution With Deferrals Retail Transmission Sub-Total: Delivery (Distribution and Retail Transmission) Regulatory			0.80 -1.95 39.27 19.71 58.98 10.81			1.17 -3.60 38.40 20.27 58.67 10.77	0.37 -1.65 -0.87 0.56 -0.31 -0.04	46.3% 84.6% (2.2)% 2.8% (0.5)% (0.4)%	0.47% -1.45% 15.46% 8.16% 23.62% 4.34%
Volumetric Rate Riders Total: Distribution With Deferrals Retail Transmission Sub-Total: Delivery (Distribution and Retail Transmission) Regulatory Energy Debt Retirement Charge (DRC) HST			0.80 -1.95 39.27 19.71 58.98 10.81 167.08 0.00 30.79			1.17 -3.60 38.40 20.27 58.67 10.77 167.08 0.00 30.75	0.37 -1.65 -0.87 0.56 -0.31 -0.04 0.00 0.00 -0.04	46.3% 84.6% (2.2)% 2.8% (0.5)% (0.4)% 0.0% 0.0% (0.1)%	0.47% -1.45% 15.46% 8.16% 23.62% 4.34% 67.28% 0.00% 12.38%
Volumetric Rate Riders Total: Distribution With Deferrals Retail Transmission Sub-Total: Delivery (Distribution and Retail Transmission) Regulatory Energy Debt Retirement Charge (DRC) HST Total Bill Before Adjustments			0.80 -1.95 39.27 19.71 58.98 10.81 167.08 0.00 30.79 267.66			1.17 -3.60 38.40 20.27 58.67 10.77 167.08 0.00 30.75 267.27	0.37 -1.65 -0.87 0.56 -0.31 -0.04 0.00 0.00 -0.04 -0.39	46.3% 84.6% (2.2)% 2.8% (0.5)% (0.4)% 0.0% 0.0% (0.1)% (0.1)%	0.47% -1.45% 15.46% 8.16% 23.62% 4.34% 67.28% 0.00% 12.38% 107.62%
Volumetric Rate Riders Total: Distribution With Deferrals Retail Transmission Sub-Total: Delivery (Distribution and Retail Transmission) Regulatory Energy Debt Retirement Charge (DRC) HST Total Bill Before Adjustments Ontario Rebate for Electricity Consumers	236.87	-8%	0.80 -1.95 39.27 19.71 58.98 10.81 167.08 0.00 30.79 267.66 -18.95	236.52	-8%	1.17 -3.60 38.40 20.27 58.67 10.77 167.08 0.00 30.75 267.27 -18.92	0.37 -1.65 -0.87 0.56 -0.31 -0.04 0.00 0.00 -0.04 -0.04 -0.39 0.03	46.3% 84.6% (2.2)% 2.8% (0.5)% (0.4)% 0.0% 0.0% (0.1)% (0.1)% (0.2)%	0.47% -1.45% 15.46% 8.16% 23.62% 4.34% 67.28% 0.00% 12.38% 107.62% -7.62%
Volumetric Rate Riders Total: Distribution With Deferrals Retail Transmission Sub-Total: Delivery (Distribution and Retail Transmission) Regulatory Energy Debt Retirement Charge (DRC) HST Total Bill Before Adjustments	236.87	-8%	0.80 -1.95 39.27 19.71 58.98 10.81 167.08 0.00 30.79 267.66	236.52	-8%	1.17 -3.60 38.40 20.27 58.67 10.77 167.08 0.00 30.75 267.27	0.37 -1.65 -0.87 0.56 -0.31 -0.04 0.00 0.00 -0.04 -0.39	46.3% 84.6% (2.2)% 2.8% (0.5)% (0.4)% 0.0% 0.0% (0.1)% (0.1)%	0.47% -1.45% 15.46% 8.16% 23.62% 4.34% 67.28% 0.00% 12.38% 107.62%
Volumetric Rate Riders Total: Distribution With Deferrals Retail Transmission Sub-Total: Delivery (Distribution and Retail Transmission) Regulatory Energy Debt Retirement Charge (DRC) HST Total Bill Before Adjustments Ontario Rebate for Electricity Consumers Total Bill After Adjustments		-8% CURRENT RATE	0.80 -1.95 39.27 19.71 58.98 10.81 167.08 0.00 30.79 267.66 -18.95		-8% PROPOSED RATE	1.17 -3.60 38.40 20.27 58.67 10.77 167.08 0.00 30.75 267.27 -18.92	0.37 -1.65 -0.87 0.56 -0.31 -0.04 0.00 0.00 -0.04 -0.04 -0.39 0.03	46.3% 84.6% (2.2)% 2.8% (0.5)% (0.4)% 0.0% 0.0% (0.1)% (0.1)% (0.2)%	0.47% -1.45% 15.46% 8.16% 23.62% 4.34% 67.28% 0.00% 12.38% 107.62% -7.62% 100.00%
Volumetric Rate Riders Total: Distribution With Deferrals Retail Transmission Sub-Total: Delivery (Distribution and Retail Transmission) Sub-Total: Delivery (Distribution and Retail Transmission) Regulatory Energy Debt Retirement Charge (DRC) HST Total Bill Before Adjustments Ontario Rebate for Electricity Consumers Total Bill After Adjustments Residential	236.87 Volume	CURRENT RATE \$	0.80 -1.95 39.27 19.71 58.98 10.81 167.08 0.00 30.79 267.66 -18.95 248.71 CHARGE \$	236.52 Volume	PROPOSED RATE \$	1.17 -3.60 38.40 20.27 58.67 10.77 167.08 0.00 30.75 267.27 -18.92 248.35 CHARGE \$	0.37 -1.65 -0.87 0.56 -0.31 -0.04 0.00 0.00 -0.04 -0.39 0.03 -0.36 Change \$	46.3% 84.6% (2.2)% 2.8% (0.5)% (0.4)% 0.0% (0.1)% (0.1)% (0.2)% (0.1)% Change %	0.47% -1.45% 15.46% 8.16% 23.62% 4.34% 67.28% 0.00% 12.38% 107.62% -7.62% 100.00% % of Total Bill
Volumetric Rate Riders Total: Distribution With Deferrals Retail Transmission Sub-Total: Delivery (Distribution and Retail Transmission) Regulatory Energy Debt Retirement Charge (DRC) HST Total Bill Before Adjustments Ontario Rebate for Electricity Consumers Total Bill After Adjustments Residential Service Charge	Volume	CURRENT RATE \$ 16.42	0.80 -1.95 39.27 19.71 58.98 10.81 167.08 0.00 30.79 267.66 -18.95 248.71 CHARGE \$ 16.42	Volume 1	PROPOSED RATE \$ 16.51	1.17 -3.60 38.40 20.27 58.67 10.77 167.08 0.00 30.75 267.27 -18.92 248.35 CHARGE \$ 16.51	0.37 -1.65 -0.87 0.56 -0.31 -0.04 0.00 0.00 -0.04 -0.39 0.03 -0.36 Change \$ 0.09	46.3% 84.6% (2.2)% 2.8% (0.5)% (0.4)% 0.0% 0.0% (0.1)% (0.1)% (0.2)% (0.1)% Change % 0.5%	0.47% -1.45% 15.46% 8.16% 23.62% 4.34% 67.28% 0.00% 12.38% 107.62% -7.62% 100.00% % of Total Bill 5.08%
Volumetric Rate Riders Total: Distribution With Deferrals Retail Transmission Sub-Total: Delivery (Distribution and Retail Transmission) Regulatory Energy Debt Retirement Charge (DRC) HST Total Bill Before Adjustments Ontario Rebate for Electricity Consumers Total Bill After Adjustments Residential		CURRENT RATE \$	0.80 -1.95 39.27 19.71 58.98 10.81 167.08 0.00 30.79 267.66 -18.95 248.71 CHARGE \$		PROPOSED RATE \$	1.17 -3.60 38.40 20.27 58.67 10.77 167.08 0.00 30.75 267.27 -18.92 248.35 CHARGE \$	0.37 -1.65 -0.87 0.56 -0.31 -0.04 0.00 0.00 -0.04 -0.39 0.03 -0.36 Change \$	46.3% 84.6% (2.2)% 2.8% (0.5)% (0.4)% 0.0% (0.1)% (0.1)% (0.2)% (0.1)% Change %	0.47% -1.45% 15.46% 8.16% 23.62% 4.34% 67.28% 0.00% 12.38% 107.62% -7.62% 100.00% % of Total Bill
Volumetric Rate Riders Total: Distribution With Deferrals Retail Transmission Sub-Total: Delivery (Distribution and Retail Transmission) Regulatory Energy Debt Retirement Charge (DRC) HST Total Bill Before Adjustments Ontario Rebate for Electricity Consumers Total Bill After Adjustments Service Charge Distribution Volumetric Rate	Volume	CURRENT RATE \$ 16.42	0.80 -1.95 39.27 19.71 58.98 10.81 167.08 0.00 30.79 267.66 -18.95 248.71 CHARGE \$ 16.42 24.20	Volume 1	PROPOSED RATE \$ 16.51	1.17 -3.60 38.40 20.27 58.67 10.77 167.08 0.00 30.75 267.27 -18.92 248.35 CHARGE \$ 16.51 25.40	0.37 -1.65 -0.87 0.56 -0.31 -0.04 0.00 0.00 -0.04 -0.39 0.03 -0.36 Change \$ 0.09 1.20	46.3% 84.6% (2.2)% 2.8% (0.5)% (0.4)% 0.0% (0.1)% (0.1)% (0.2)% (0.1)% (0.2)% (0.5)% 5.0%	0.47% -1.45% 15.46% 8.16% 23.62% 4.34% 67.28% 0.00% 12.38% 107.62% -7.62% 100.00% % of Total Bill 5.08% 7.82%
Volumetric Rate Riders Total: Distribution With Deferrals Retail Transmission Sub-Total: Delivery (Distribution and Retail Transmission) Regulatory Energy Debt Retirement Charge (DRC) HST Total Bill Before Adjustments Ontario Rebate for Electricity Consumers Total Bill After Adjustments Service Charge Distribution Volumetric Rate Total: Distribution Loss Adjustment - Energy Fixed Rate Riders	Volume	CURRENT RATE \$ 16.42	0.80 -1.95 39.27 19.71 58.98 10.81 167.08 0.00 30.79 267.66 -18.95 248.71 CHARGE \$ 16.42 24.20 40.62	Volume 1	PROPOSED RATE \$ 16.51	1.17 -3.60 38.40 20.27 58.67 10.77 167.08 0.00 30.75 267.27 -18.92 248.35 CHARGE \$ 16.51 25.40 41.91	0.37 -1.65 -0.87 0.56 -0.31 -0.04 0.00 0.00 -0.04 -0.39 0.03 -0.36 Change \$ 0.09 1.20 1.29	46.3% 84.6% (2.2)% 2.8% (0.5)% (0.4)% 0.0% 0.0% (0.1)% (0.1)% (0.2)% (0.1)% Change % 0.5% 5.0% 3.2%	0.47% -1.45% 15.46% 8.16% 23.62% 4.34% 67.28% 0.00% 12.38% 107.62% 107.62% 100.00% 300.00% 100.00% 100.00% 100.00% 100.00% 100.00% 100.00% 100.00% 100.00% 100.00% 100.00% 100.00% 100.00% 100.00% 100.00% 100.00% 100.00% 100.00% 100.00% 100.00% 100.00% 100.00% 100.00% 100.00% 100.00% 100.00% 100.00% 100.00% 100.00% 100.00% 100.00% 100.00% 100.00% 100.00% 100.00% 100.00% 100.00% 100.00% 100.00% 100.00% 100.00% 100.00% 100.00% 100.00% 100.00% 100.00% 100.00% 100.00% 100.00% 100.00% 100.00% 100.00% 100.00% 100.00% 100.00% 100.00% 100.00% 100.00% 100.00% 100.00% 100.00% 100.00% 100.00% 100.00% 100.00% 100.00% 100.00% 100.00% 100.00% 100.00% 100.00% 100.00% 100.00% 100.00% 100.00% 100.00% 100.00% 100.00% 100.00% 100.00% 100.00% 100.00% 100.00% 100.00% 100.00% 100.00% 100.00% 100.00% 100.00% 100.00% 100.00% 100.00% 100.00% 100.00% 100.00% 100.00% 100.00% 100.00% 100.00% 100.00% 100.00% 100.00% 100.00% 100.00% 100.00% 100.00% 100.00% 100.00% 100.00% 100.00% 100.00% 100.00% 100.00% 100.00% 100.00% 100.00% 100.00% 100.00% 100.00% 100.00% 100.00% 100.00% 100.00% 100.00% 100.00% 100.00% 100.00% 100.00% 100.00% 100.00% 100.00% 100.00% 100.00% 100.00% 100.00% 100.00% 100.00% 100.00% 100.00% 100.00% 100.00% 100.00% 100.00% 100.00% 100.00% 100.00% 100.00% 100.00% 100.00% 100.00% 100.00% 100.00% 100.00% 100.00% 100.00% 100.00% 100.00% 100.00% 100.00% 100.00% 100.00% 100.00% 100.00% 100.00% 100.00% 100.00% 100.00% 100.00% 100.00% 100.00% 100.00% 100.00% 100.00% 100.00% 100.00% 100.00% 100.
Volumetric Rate Riders Total: Distribution With Deferrals Retail Transmission Sub-Total: Delivery (Distribution and Retail Transmission) Regulatory Energy Debt Retirement Charge (DRC) HST Total Bill Before Adjustments Ontario Rebate for Electricity Consumers Total Bill After Adjustments Ressidential Service Charge Distribution Volumetric Rate Total: Distribution Loss Adjustment - Energy Fixed Rate Riders Volumetric Rate Riders	Volume	CURRENT RATE \$ 16.42	0.80 -1.95 39.27 19.71 58.98 10.81 167.08 0.00 30.79 267.66 -18.95 248.71 267.66 -18.95 248.71 248.71 248.71 248.71 248.71 248.71 248.71 248.71 248.71 248.71 248.71 248.71 248.71 248.71 248.71 248.71 248.71 248.71 248.71 248.71 248.71 248.71 248.71 248.71 248.71 248.71 248.71 248.71 258.98 267.66 18.95 248.71 267.66 18.95 248.71 248.71 248.71 258.98 30.79 267.66 18.95 248.71 248.71 248.71 30.79 267.60 30.79 267.60 30.79 267.60 30.79 267.60 30.79 267.60 30.79 267.60 30.79 267.60 30.79 267.60 30.79 267.60 30.79 267.60 30.79 267.60 30.79 267.60 30.79 267.60 30.79 267.60 30.79 267.60 30.79 267.60 30.79 267.60 30.79 267.60 30.79 267.60 5 30.79 267.60 5 5 5 30.79 5 5 5 5 5 5 5 5 5 5	Volume 1	PROPOSED RATE \$ 16.51	1.17 -3.60 38.40 20.27 58.67 10.77 167.08 0.00 30.75 267.27 -18.92 248.35 267.27 -18.92 248.35 267.27 -18.92 248.35 267.27 -18.92 248.35 267.27 -18.92 248.35 267.27 -18.92 248.35 267.27 -18.92 248.35 267.27 -18.92 248.35 267.27 -18.92 248.35 267.27 -18.92 248.35 267.27 -18.92 248.35 267.27 -18.92 248.35 267.27 -18.92 248.35 267.27 -18.92 248.35 267.27 -18.92 248.35 267.27 -18.92 248.35 267.27 -18.92 248.35 267.27 -18.92 248.35 267.27 -18.92 248.35 267.27 -18.92 248.35 267.27 -18.92 248.35 267.27 -18.92 248.35 267.27 -18.92 248.35 267.27 -18.92 248.35 267.27 -18.92 248.35 267.27 -18.92 248.35 267.27 -18.92 248.35	0.37 -1.65 -0.87 0.56 -0.31 -0.04 0.00 0.00 -0.04 -0.39 0.03 -0.36 Change \$ 0.09 1.20 1.20 1.20 1.29 -0.77 0.37 -2.20	46.3% 84.6% (2.2)% 2.8% (0.5)% (0.4)% 0.0% 0.0% (0.1)% (0.1)% (0.2)% (0.1)% (0.2)% (0.1)% 5.0% 5.0% 5.0% 3.2% (9.9)% 46.3% 84.6%	0.47% -1.45% 15.46% 8.16% 23.62% 4.34% 67.28% 0.00% 12.38% 107.62% -7.62% 100.00% ************************************
Volumetric Rate Riders Total: Distribution With Deferrals Retail Transmission Sub-Total: Delivery (Distribution and Retail Transmission) Regulatory Energy Debt Retirement Charge (DRC) HST Total Bill Before Adjustments Ontario Rebate for Electricity Consumers Total Bill After Adjustments Ressidential Service Charge Distribution Volumetric Rate Total: Distribution Loss Adjustment - Energy Fixed Rate Riders Volumetric Rate Riders Total: Distribution With Deferrals	Volume	CURRENT RATE \$ 16.42	0.80 -1.95 39.27 19.71 58.98 10.81 167.08 0.00 30.79 267.66 -18.95 248.71 CHARGE \$ 16.42 24.20 40.62 7.80 0.80 -2.60 46.62	Volume 1	PROPOSED RATE \$ 16.51	1.17 -3.60 38.40 20.27 58.67 10.77 167.08 0.00 30.75 267.27 -18.92 248.35 CHARGE \$ 16.51 25.40 41.91 7.02 1.17 -4.80 45.30	0.37 -1.65 -0.87 0.56 -0.31 -0.04 0.00 0.00 -0.04 -0.39 0.03 -0.36 Change \$ 0.09 1.20 1.20 1.29 -0.77 0.37 -2.20 -1.31	46.3% 84.6% (2.2)% 2.8% (0.5)% (0.4)% 0.0% 0.0% (0.1)% (0.1)% (0.2)% (0.1)% Change % 0.5% 5.0% 3.2% (9.9)% 46.3% 84.6% (2.8)%	0.47% -1.45% 15.46% 8.16% 23.62% 4.34% 67.28% 0.00% 12.38% 107.62% 107.62% 100.00% % of Total Bill 5.08% 7.82% 12.90% 2.16% 0.36% -1.48% 13.95%
Volumetric Rate Riders Total: Distribution With Deferrals Retail Transmission Sub-Total: Delivery (Distribution and Retail Transmission) Regulatory Energy Debt Retirement Charge (DRC) HST Total Bill Before Adjustments Ontario Rebate for Electricity Consumers Total Bill After Adjustments Ressidential Service Charge Distribution Volumetric Rate Total: Distribution Loss Adjustment - Energy Fixed Rate Riders Volumetric Rate Riders Total: Distribution With Deferrals Retail Transmission	Volume	CURRENT RATE \$ 16.42	0.80 -1.95 39.27 19.71 58.98 10.81 167.08 0.00 30.79 267.66 -18.95 248.71 267.66 -18.95 248.71 267.66 -18.95 248.71 248.71 248.71 248.71 248.71 248.71 248.71 248.71 248.71 248.71 248.71 248.71 248.71 248.71 248.71 248.71 248.71 248.71 248.71 248.71 258.9 267.60 40.62 26.29	Volume 1	PROPOSED RATE \$ 16.51	1.17 -3.60 38.40 20.27 58.67 10.77 167.08 0.00 30.75 267.27 -18.92 248.35 248.35 CHARGE \$ 16.51 25.40 41.91 7.02 1.17 -4.80 45.30 27.03	0.37 -1.65 -0.87 0.56 -0.31 -0.04 0.00 0.00 -0.04 -0.39 0.03 -0.36 -0.36 -0.36 -0.36 -0.39 0.03 -0.36 -0.37 -0.77 0.37 -2.20 -1.31 0.74	46.3% 84.6% (2.2)% 2.8% (0.5)% (0.4)% 0.0% (0.1)% (0.1)% (0.2)% (0.1)% (0.2)% (0.1)% Change % 0.5% 5.0% 5.0% 3.2% (9.9)% 46.3% 84.6% (2.8)%	0.47% -1.45% 15.46% 8.16% 23.62% 4.34% 67.28% 0.00% 12.38% 107.62% -7.62% 100.00% * * * * * * * *
Volumetric Rate Riders Total: Distribution With Deferrals Retail Transmission Sub-Total: Delivery (Distribution and Retail Transmission) Regulatory Energy Debt Retirement Charge (DRC) HST Total Bill Before Adjustments Ontario Rebate for Electricity Consumers Total Bill After Adjustments Ontario Rebate for Electricity Consumers Total Bill After Adjustments Service Charge Distribution Volumetric Rate Total: Distribution Loss Adjustment - Energy Fixed Rate Riders Volumetric Rate Riders Total: Distribution With Deferrals Retail Transmission Sub-Total: Distribution With Deferrals Retail Transmission	Volume	CURRENT RATE \$ 16.42	0.80 -1.95 39.27 19.71 58.98 10.81 167.08 0.00 30.79 267.66 -18.95 248.71 CHARGE \$ 16.42 24.20 40.62 7.80 0.80 -2.60 46.62 26.29 72.91	Volume 1	PROPOSED RATE \$ 16.51	1.17 -3.60 38.40 20.27 58.67 10.77 167.08 0.00 30.75 267.27 -18.92 248.35 CHARGE \$ 16.51 25.40 41.91 7.02 1.17 -4.80 45.30 27.03 72.33	0.37 -1.65 -0.87 0.56 -0.31 -0.04 0.00 0.00 -0.04 -0.39 0.03 -0.36 Change \$ 0.09 1.20 1.20 1.20 1.29 -0.77 0.37 -2.20 -1.31 0.74 -0.57	46.3% 84.6% (2.2)% 2.8% (0.5)% (0.4)% 0.0% 0.0% (0.1)% (0.1)% (0.2)% (0.1)% (0.2)% (0.1)% Change % 0.5% 5.0% 3.2% (9.9)% 46.3% 84.6% (2.8)% 2.8% (0.8)%	0.47% -1.45% 15.46% 8.16% 23.62% 4.34% 67.28% 0.00% 12.38% 107.62% 107.62% 100.00% 300% 12.90% 2.16% 0.36% 12.90% 2.16% 0.36% 13.95% 8.32% 22.27%
Volumetric Rate Riders Total: Distribution With Deferrals Retail Transmission Sub-Total: Delivery (Distribution and Retail Transmission) Regulatory Energy Debt Retirement Charge (DRC) HST Total Bill Before Adjustments Ontario Rebate for Electricity Consumers Total Bill After Adjustments Ontario Rebate for Electricity Consumers Total Bill After Adjustments Service Charge Distribution Volumetric Rate Total: Distribution Loss Adjustment - Energy Fixed Rate Riders Volumetric Rate Riders Volumetric Rate Riders Retail Transmission Sub-Total: Delivery (Distribution and Retail Transmission) Regulatory	Volume	CURRENT RATE \$ 16.42	0.80 -1.95 39.27 19.71 58.98 10.81 167.08 0.00 30.79 267.66 -18.95 248.71 267.66 -18.95 248.71 267.66 -18.95 248.71 248.71 248.71 248.71 248.71 248.71 248.71 248.71 248.71 248.71 248.71 248.71 248.71 248.71 248.71 248.71 248.71 248.71 248.71 248.71 258.9 267.60 40.62 26.29	Volume 1	PROPOSED RATE \$ 16.51	1.17 -3.60 38.40 20.27 58.67 10.77 167.08 0.00 30.75 267.27 -18.92 248.35 248.35 CHARGE \$ 16.51 25.40 41.91 7.02 1.17 -4.80 45.30 27.03	0.37 -1.65 -0.87 0.56 -0.31 -0.04 0.00 0.00 -0.04 -0.39 0.03 -0.36 -0.36 -0.36 -0.36 -0.39 0.03 -0.36 -0.37 -0.77 0.37 -2.20 -1.31 0.74	46.3% 84.6% (2.2)% 2.8% (0.5)% (0.4)% 0.0% (0.1)% (0.1)% (0.1)% (0.2)% (0.1)% (0.2)% (0.1)% (0.5% 5.0% 5.0% 5.0% 3.2% (9.9)% 46.3% 84.6% (2.8)% (2.8)% (0.3)%	0.47% -1.45% 15.46% 8.16% 23.62% 4.34% 67.28% 0.00% 12.38% 107.62% -7.62% 100.00% * * * * * * * *
Volumetric Rate Riders Total: Distribution With Deferrals Retail Transmission Sub-Total: Delivery (Distribution and Retail Transmission) Regulatory Energy Debt Retirement Charge (DRC) HST Total Bill Before Adjustments Ontario Rebate for Electricity Consumers Total Bill After Adjustments Ontario Rebate for Electricity Consumers Total Bill After Adjustments Service Charge Distribution Volumetric Rate Total: Distribution Loss Adjustment - Energy Fixed Rate Riders Volumetric Rate Riders Retail Transmission Sub-Total: Delivery (Distribution and Retail Transmission) Regulatory Regulatory	Volume	CURRENT RATE \$ 16.42	0.80 -1.95 39.27 19.71 58.98 10.81 167.08 0.00 30.79 267.66 -18.95 248.71 267.66 -18.95 248.71 267.66 -18.95 248.71 267.66 -18.95 248.71 267.60 40.62 7.80 0.80 -2.60 46.62 26.29 72.91 14.33	Volume 1	PROPOSED RATE \$ 16.51	1.17 -3.60 38.40 20.27 58.67 10.77 167.08 0.00 30.75 267.27 -18.92 248.35 248.35 CHARGE \$ 16.51 25.40 41.91 7.02 1.17 -4.80 41.91 7.02 1.17 -4.80 45.30 27.03 72.33 14.28	0.37 -1.65 -0.87 0.56 -0.31 -0.04 0.00 0.00 -0.04 -0.04 -0.39 0.03 -0.36 -0.36 -0.36 -0.36 -0.36 -0.37 -0.77 0.37 -2.20 -0.77 0.37 -2.20 -1.31 0.74 -0.57 -0.05	46.3% 84.6% (2.2)% 2.8% (0.5)% (0.4)% 0.0% 0.0% (0.1)% (0.1)% (0.2)% (0.1)% (0.2)% (0.1)% Change % 0.5% 5.0% 3.2% (9.9)% 46.3% 84.6% (2.8)% 2.8% (0.8)%	0.47% -1.45% 15.46% 8.16% 23.62% 4.34% 67.28% 0.00% 12.38% 107.62% 107.62% 107.62% 100.00% 2.38% 2.16% 0.36% -1.48% 13.95% 8.32% 22.27% 4.40%
Volumetric Rate Riders Total: Distribution With Deferrals Retail Transmission Sub-Total: Delivery (Distribution and Retail Transmission) Regulatory Energy Debt Retirement Charge (DRC) HST Total Bill Before Adjustments Ontario Rebate for Electricity Consumers Total Bill After Adjustments Residential Service Charge Distribution Volumetric Rate Total: Distribution Loss Adjustment - Energy Fixed Rate Riders Volumetric Rate Riders Retail Transmission Sub-Total: Distribution With Deferrals Retail Transmission Regulatory Energy Debt Retirement Charge (DRC)	Volume	CURRENT RATE \$ 16.42	0.80 -1.95 39.27 19.71 58.98 10.81 167.08 0.00 30.79 267.66 -18.95 248.71 CHARGE \$ 16.42 24.20 40.62 7.80 0.80 -2.60 40.62 7.80 0.80 -2.60 46.62 26.29 72.91 14.33 222.78	Volume 1	PROPOSED RATE \$ 16.51	1.17 -3.60 38.40 20.27 58.67 10.77 167.08 0.00 30.75 267.27 -18.92 248.35 CHARGE \$ 16.51 25.40 41.91 7.02 1.17 -4.80 45.30 27.03 72.33 14.28 222.78	0.37 -1.65 -0.87 0.56 -0.31 -0.04 0.00 0.00 -0.04 -0.39 0.03 -0.36 Change \$ 0.09 1.20 1.20 1.20 1.29 -0.77 0.37 -2.20 -1.31 0.74 -0.57 -0.05 -0.01	46.3% 84.6% (2.2)% 2.8% (0.5)% (0.4)% 0.0% 0.0% (0.1)% (0.1)% (0.1)% (0.2)% (0.1)% (0.2)% (0.1)% Change % 0.5% 5.0% 3.2% (9.9)% 46.3% 84.6% (9.9)% 46.3% 84.6% (2.8)% (0.3)% (0.3)% (0.0)%	0.47% -1.45% 15.46% 8.16% 23.62% 4.34% 67.28% 0.00% 12.38% 107.62% 107.62% 100.00% 300% 12.90% 2.16% 0.36% 12.90% 2.16% 0.36% 13.95% 8.32% 22.27% 4.40% 68.58%
Volumetric Rate Riders Total: Distribution With Deferrals Retail Transmission Sub-Total: Delivery (Distribution and Retail Transmission) Regulatory Energy Debt Retirement Charge (DRC) HST Total Bill Before Adjustments Ontario Rebate for Electricity Consumers Total Bill After Adjustments Rescience Charge Distribution Volumetric Rate Total: Distribution Loss Adjustment - Energy Fixed Rate Riders Volumetric Rate Riders Total: Distribution With Deferrals Retail Transmission Sub-Total: Delivery (Distribution and Retail Transmission) Regulatory Energy Debt Retirement Charge (DRC) HST Total Bill Before Adjustments Total: Distribution With Deferrals Retail Transmission Sub-Total: Delivery (Distribution and Retail Transmission) Regulatory Energy Debt Retirement Charge (DRC) HST Total Bill Before Adjustments	Volume 1 2,000	CURRENT RATE \$ 16.42 0.0121	0.80 -1.95 39.27 19.71 58.98 10.81 167.08 0.00 30.79 267.66 -18.95 248.71 248.7	Volume 1 2,000	PROPOSED RATE \$ 16.51 0.0127	1.17 -3.60 38.40 20.27 58.67 10.77 167.08 0.00 30.75 267.27 -18.92 248.35 267.27 -18.92 248.35 267.27 -18.92 248.35 267.27 -18.92 248.35 248.35 248.35 248.35 248.35 248.35 27.03 72.33 14.28 222.78 0.00 40.22 349.61	0.37 -1.65 -0.87 0.56 -0.31 -0.04 0.00 0.00 -0.04 -0.04 -0.39 0.03 -0.36 -0.36 -0.36 -0.36 -0.37 -2.20 1.20 1.29 -0.77 0.37 -2.20 -1.31 0.74 -0.57 -0.05 -0.01 0.00 -0.08 -0.08 -0.08 -0.71	46.3% 84.6% (2.2)% 2.8% (0.5)% (0.4)% 0.0% 0.0% (0.1)% (0.1)% (0.2)% (0.1)% (0.2)% (0.1)% (0.2)% 46.3% 84.6% (9.9)% 46.3% 84.6% (9.9)% 46.3% 84.6% (0.3)% (0.3)% (0.0)% (0.0)% (0.2)%	0.47% -1.45% 15.46% 8.16% 23.62% 4.34% 67.28% 0.00% 12.38% 107.62% 107.62% 300% 7.82% 12.90% 2.16% 0.36% 7.82% 12.90% 2.16% 0.36% 7.82% 12.90% 2.16% 0.36% 7.82% 12.90% 2.16% 0.36% 7.82% 12.90% 12.38% 107.62%
Volumetric Rate Riders Total: Distribution With Deferrals Retail Transmission Sub-Total: Delivery (Distribution and Retail Transmission) Regulatory Energy Debt Retirement Charge (DRC) HST Total Bill Before Adjustments Ontario Rebate for Electricity Consumers Total Bill After Adjustments Rescidential Service Charge Distribution Volumetric Rate Total: Distribution Loss Adjustment - Energy Fixed Rate Riders Volumetric Rate Riders Total: Distribution With Deferrals Retail Transmission Sub-Total: Delivery (Distribution and Retail Transmission) Regulatory Energy Debt Retirement Charge (DRC) HST	Volume	CURRENT RATE \$ 16.42	0.80 -1.95 39.27 19.71 58.98 10.81 167.08 0.00 30.79 267.66 -18.95 248.71 267.66 -18.95 248.71 267.66 -18.95 248.71 26.29 7.80 0.80 -2.60 40.62 7.80 0.80 -2.60 46.62 26.29 72.91 14.33 222.78 0.00	Volume 1	PROPOSED RATE \$ 16.51	1.17 -3.60 38.40 20.27 58.67 10.77 167.08 0.00 30.75 267.27 -18.92 248.35 CHARGE \$ 16.51 25.40 41.91 7.02 1.17 -4.80 41.91 7.02 1.17 -4.80 41.91 7.02 1.17 -4.80 41.91 7.02 1.17	0.37 -1.65 -0.87 0.56 -0.31 -0.04 0.00 0.00 -0.04 -0.39 0.03 -0.36 Change \$ 0.09 1.20 1.20 1.20 1.20 1.20 1.20 1.20 1.20	46.3% 84.6% (2.2)% 2.8% (0.5)% (0.4)% 0.0% (0.1)% (0.1)% (0.1)% (0.1)% (0.1)% (0.1)% (0.1)% (0.1)% (0.1)% (0.1)% (0.1)% (0.2)% (0.3)% (0.3)% (0.0)% 0.0% (0.2)%	0.47% -1.45% 15.46% 8.16% 23.62% 4.34% 67.28% 0.00% 12.38% 107.62% 107.62% 107.62% 100.00% 2.16% 0.36% 7.82% 12.90% 2.16% 0.36% 12.90% 2.16% 0.36% 13.95% 8.32% 22.27% 4.40% 68.58% 0.00% 12.38%

Residential	Volume	CURRENT RATE \$	CHARGE \$	Volume	PROPOSED RATE \$	CHARGE \$	Change \$	Change %	% of Total Bill
Service Charge	1	16.42	16.42	1	16.51	16.51	0.09	0.5%	2.11%
Distribution Volumetric Rate	5,000	0.0121	60.50	5,000	0.0127	63.50	3.00	5.0%	8.10%
Total: Distribution			76.92			80.01	3.09	4.0%	10.21%
Loss Adjustment - Energy			19.49			17.56	-1.94	(9.9)%	2.24%
Fixed Rate Riders			0.80			1.17	0.37	46.3%	0.15%
Volumetric Rate Riders			-6.50			-12.00	-5.50	84.6%	-1.53%
Total: Distribution With Deferrals			90.71			86.74	-3.98	(4.4)%	11.06%
Retail Transmission			65.72			67.57	1.85	2.8%	8.62%
Sub-Total: Delivery (Distribution and Retail Transmission)			156.43			154.31	-2.13	(1.4)%	19.68%
Regulatory			35.44			35.32	-0.12	(0.3)%	4.51%
Energy		[556.96			556.95	-0.00	(0.0)%	71.05%
Debt Retirement Charge (DRC)			0.00			0.00	0.00	0.0%	0.00%
HST			97.35			97.06	-0.29	(0.3)%	12.38%
Total Bill Before Adjustments			846.18			843.64	-2.54	(0.3)%	107.62%
Ontario Rebate for Electricity Consumers	748.83	-8%	-59.91	746.58	-8%	-59.73	0.18	(0.3)%	-7.62%
Total Bill After Adjustments			786.27			783.91	-2.36	(0.3)%	100.00%

General Service Less Than 50 kW	Volume	CURRENT RATE	CHARGE	Volume	PROPOSED RATE	CHARGE	Change	Change	% of Total
Service Charge	1	\$ 32.25	\$ 32.25	1	\$ 32.25	\$ 32.25	\$ 0.00	% 0.0%	Bill 16.70%
Distribution Volumetric Rate	1,000	0.0104	10.40	1,000	0.0108	10.80	0.40	3.8%	5.59%
Total: Distribution	.,		42.65	.,		43.05	0.40	0.9%	22.29%
Loss Adjustment - Energy			3.90			3.51	-0.39	(9.9)%	1.82%
Fixed Rate Riders			0.79			1.09	0.30	38.0%	0.56%
Volumetric Rate Riders			-1.40			-1.70	-0.30	21.4%	-0.88%
Total: Distribution With Deferrals			45.94			45.95	0.01	0.0%	23.79%
Retail Transmission	-		12.01			12.37	0.36	3.0%	6.40%
Sub-Total: Delivery (Distribution and Retail Transmission)			57.95			58.32	0.37	0.6%	30.19%
Regulatory			7.29			7.26	-0.03	(0.4)%	3.76%
Energy			111.39	-	-	111.39	-0.00	(0.0)%	57.66%
Debt Retirement Charge (DRC) HST			7.00			7.00	0.00	0.0%	3.62%
Total Bill Before Adjustments			23.87 207.50			23.92 207.89	0.05 0.39	0.2%	12.38% 107.62%
Ontario Rebate for Electricity Consumers	183.63	-8%	-14.69	183.97	-8%	-14.72	-0.03	0.2%	-7.62%
Total Bill After Adjustments	100.00	070	192.81	100.01	070	193.17	0.36	0.2%	100.00%
					· · · · · ·				
General Service Less Than 50 kW	Volume	CURRENT RATE	CHARGE	Volume	PROPOSED RATE	CHARGE	Change	Change	% of Total
	Volume	\$	\$	Volume	\$	\$	\$	%	Bill
Service Charge Distribution Volumetric Rate	1 2,000	32.25 0.0104	32.25 20.80	1 2,000	32.25 0.0108	32.25 21.60	0.00 0.80	0.0% 3.8%	9.19% 6.15%
Total: Distribution	2,000	0.0104	53.05	2,000	0.0108	53.85	0.80	3.8%	15.34%
Loss Adjustment - Energy			7.80			7.02	-0.77	(9.9)%	2.00%
Fixed Rate Riders			0.79		ł	1.09	0.30	38.0%	0.31%
Volumetric Rate Riders			-2.80			-3.40	-0.60	21.4%	-0.97%
Total: Distribution With Deferrals			58.84			58.56	-0.27	(0.5)%	16.68%
Retail Transmission			24.01			24.76	0.75	3.1%	7.05%
Sub-Total: Delivery (Distribution and Retail Transmission)			82.85			83.32	0.48	0.6%	23.73%
Regulatory			14.33			14.28	-0.05	(0.3)%	4.07%
Energy			222.78			222.78	-0.01	(0.0)%	63.45%
Debt Retirement Charge (DRC)			14.00			14.00	0.00	0.0%	3.99%
HST	-		43.41			43.47	0.06	0.1%	12.38%
Total Bill Before Adjustments			377.37			377.85	0.48	0.1%	107.62%
Ontario Rebate for Electricity Consumers	333.96	-8%	-26.72	334.38	-8%	-26.75	-0.03	0.1%	-7.62%
Total Bill After Adjustments			350.65			351.10	0.45	0.1%	100.00%
General Service Less Than 50 kW	Volume	CURRENT RATE	CHARGE		PROPOSED RATE	CHARGE	Change	Change	% of Total
General Service Less man SU KW									
	Volume	\$	\$	Volume	\$	\$	\$	%	Bill
Service Charge	1	\$ 32.25	\$ 32.25	1	\$ 32.25	\$ 32.25	\$ 0.00	% 0.0%	4.84%
Service Charge Distribution Volumetric Rate	1 4,000	\$ 32.25 0.0104	\$ 32.25 41.60	Volume 1 4,000	\$ 32.25 0.0108	43.20	\$ 0.00 1.60	% 0.0% 3.8%	4.84% 6.48%
Service Charge Distribution Volumetric Rate Total: Distribution	1		\$ 32.25 41.60 73.85	1		43.20 75.45	\$ 0.00 1.60 1.60	% 0.0% 3.8% 2.2%	4.84% 6.48% 11.31%
Service Charge Distribution Volumetric Rate Total: Distribution Loss Adjustment - Energy	1		\$ 32.25 41.60 73.85 15.59	1		43.20 75.45 14.05	\$ 0.00 1.60 1.60 -1.55	% 0.0% 3.8% 2.2% (9.9)%	4.84% 6.48% 11.31% 2.11%
Service Charge Distribution Volumetric Rate Total: Distribution Loss Adjustment - Energy Fixed Rate Riders	1		\$ 32.25 41.60 73.85 15.59 0.79	1		43.20 75.45 14.05 1.09	\$ 0.00 1.60 1.55 0.30	% 0.0% 3.8% 2.2% (9.9)% 38.0%	4.84% 6.48% 11.31% 2.11% 0.16%
Service Charge Distribution Volumetric Rate Total: Distribution Loss Adjustment - Energy	1		\$ 32.25 41.60 73.85 15.59	1		43.20 75.45 14.05	\$ 0.00 1.60 1.60 -1.55	% 0.0% 3.8% 2.2% (9.9)% 38.0% 21.4%	4.84% 6.48% 11.31% 2.11%
Service Charge Distribution Volumetric Rate Total: Distribution Loss Adjustment - Energy Fixed Rate Riders Volumetric Rate Riders	1		\$ 32.25 41.60 73.85 15.59 0.79 -5.60	1		43.20 75.45 14.05 1.09 -6.80	\$ 0.00 1.60 1.60 -1.55 0.30 -1.20	% 0.0% 3.8% 2.2% (9.9)% 38.0%	4.84% 6.48% 11.31% 2.11% 0.16% -1.02%
Service Charge Distribution Volumetric Rate Total: Distribution Loss Adjustment - Energy Fixed Rate Riders Volumetric Rate Riders Total: Distribution With Deferrals	1		\$ 32.25 41.60 73.85 15.59 0.79 -5.60 84.63	1		43.20 75.45 14.05 1.09 -6.80 83.79	\$ 0.00 1.60 1.60 -1.55 0.30 -1.20 -0.85	% 0.0% 3.8% 2.2% (9.9)% 38.0% 21.4% (1.0)%	4.84% 6.48% 11.31% 2.11% 0.16% -1.02% 12.56%
Service Charge Distribution Volumetric Rate Total: Distribution Loss Adjustment - Energy Fixed Rate Riders Volumetric Rate Riders Total: Distribution With Deferrals Retail Transmission	1		\$ 32.25 41.60 73.85 15.59 0.79 -5.60 84.63 48.02	1		43.20 75.45 14.05 1.09 -6.80 83.79 49.51	\$ 0.00 1.60 1.60 -1.55 0.30 -1.20 -0.85 1.49	% 0.0% 3.8% 2.2% (9.9)% 38.0% 21.4% (1.0)% 3.1%	4.84% 6.48% 11.31% 2.11% 0.16% -1.02% 12.56% 7.42%
Service Charge Distribution Volumetric Rate Total: Distribution Loss Adjustment - Energy Fixed Rate Riders Volumetric Rate Riders Volumetric Rate Riders Total: Distribution With Deferrals Retail Transmission Sub-Total: Delivery (Distribution and Retail Transmission) Regulatory Energy	1		\$ 32.25 41.60 73.85 15.59 0.79 -5.60 84.63 48.02 132.65 28.39 445.57	1		43.20 75.45 14.05 1.09 -6.80 83.79 49.51 133.30 28.30 445.56	\$ 0.00 1.60 1.60 -1.55 0.30 -1.20 -0.85 1.49 0.64 -0.09 -0.00	% 0.0% 3.8% 2.2% (9.9)% 38.0% 21.4% (1.0)% 3.1% 0.5% (0.3)% (0.0)%	4.84% 6.48% 11.31% 2.11% 0.16% -1.02% 12.56% 7.42% 19.99% 4.24% 66.81%
Service Charge Distribution Volumetric Rate Total: Distribution Loss Adjustment - Energy Fixed Rate Riders Volumetric Rate Riders Total: Distribution With Deferrals Retail Transmission Sub-Total: Delivery (Distribution and Retail Transmission) Regulatory Energy Debt Retirement Charge (DRC)	1		\$ 32.25 41.60 73.85 15.59 0.79 -5.60 84.63 48.02 132.65 28.39 445.57 28.00	1		43.20 75.45 14.05 1.09 -6.80 83.79 49.51 133.30 28.30 445.56 28.00	\$ 0.00 1.60 1.60 -1.55 0.30 -1.20 -0.85 1.49 0.64 -0.09 -0.00 0.00	% 0.0% 3.8% 2.2% (9.9)% 38.0% 21.4% (1.0)% 3.1% 0.5% (0.3)% (0.0)% 0.0%	4.84% 6.48% 11.31% 2.11% 0.16% -1.02% 12.56% 7.42% 19.99% 4.24% 66.81% 4.20%
Service Charge Distribution Volumetric Rate Total: Distribution Loss Adjustment - Energy Fixed Rate Riders Volumetric Rate Riders Total: Distribution With Deferrals Retail Transmission Sub-Total: Delivery (Distribution and Retail Transmission) Regulatory Energy Debt Retirement Charge (DRC) HST	1		\$ 32.25 41.60 73.85 15.59 0.79 -5.60 84.63 48.02 132.65 28.39 445.57 28.00 82.50	1		43.20 75.45 14.05 1.09 -6.80 83.79 49.51 133.30 28.30 445.56 28.00 82.57	\$ 0.00 1.60 1.60 -1.55 0.30 -1.20 -0.85 1.49 0.64 -0.09 -0.00 0.00 0.00 0.07	% 0.0% 3.8% 2.2% (9.9)% 38.0% 21.4% (1.0)% 3.1% 0.5% (0.3)% (0.0)% 0.0% 0.1%	4.84% 6.48% 11.31% 2.11% 0.16% -1.02% 12.56% 7.42% 19.99% 4.24% 66.81% 4.20% 12.38%
Service Charge Distribution Volumetric Rate Total: Distribution Loss Adjustment - Energy Fixed Rate Riders Volumetric Rate Riders Volumetric Rate Riders Total: Distribution With Deferrals Retail Transmission Sub-Total: Delivery (Distribution and Retail Transmission) Regulatory Energy Debt Retirement Charge (DRC) HST Total Bill Before Adjustments	1 4,000	0.0104	\$ 32.25 41.60 73.85 15.59 0.79 -5.60 84.63 48.02 132.65 28.39 445.57 28.00 82.50 717.11	1 4,000	0.0108	43.20 75.45 14.05 1.09 -6.80 83.79 49.51 133.30 28.30 445.56 28.00 82.57 717.73	\$ 0.00 1.60 1.60 -1.55 0.30 -1.20 -0.85 1.49 0.64 -0.09 -0.00 0.00 0.07 0.62	% 0.0% 3.8% 2.2% (9.9)% 38.0% 21.4% (1.0)% 3.1% 0.5% (0.3)% (0.0)% 0.0% 0.1%	4.84% 6.48% 11.31% 2.11% 0.16% -1.02% 12.56% 7.42% 19.99% 4.24% 66.81% 4.20% 12.38%
Service Charge Distribution Volumetric Rate Total: Distribution Loss Adjustment - Energy Fixed Rate Riders Volumetric Rate Riders Total: Distribution With Deferrals Retail Transmission Sub-Total: Delivery (Distribution and Retail Transmission) Regulatory Energy Debt Retirement Charge (DRC) HST Total Bill Before Adjustments Ontario Rebate for Electricity Consumers	1		\$ 32.25 41.60 73.85 15.59 0.79 -5.60 84.63 48.02 132.65 28.39 445.57 28.00 82.50 717.11 -50.77	1		43.20 75.45 14.05 1.09 -6.80 83.79 49.51 133.30 28.30 445.56 28.00 82.57 717.73 -50.81	\$ 0.00 1.60 1.60 -1.55 0.30 -1.20 -0.85 1.49 0.64 -0.09 -0.00 0.00 0.00 0.07 0.62 -0.04	% 0.0% 3.8% 2.2% (9.9)% 38.0% 21.4% (1.0)% 3.1% 0.5% (0.3)% (0.0)% 0.1% 0.1%	4.84% 6.48% 11.31% 2.11% 0.16% -1.02% 12.56% 7.42% 19.99% 4.24% 66.81% 4.20% 12.38% 107.62% -7.62%
Service Charge Distribution Volumetric Rate Total: Distribution Loss Adjustment - Energy Fixed Rate Riders Volumetric Rate Riders Volumetric Rate Riders Total: Distribution With Deferrals Retail Transmission Sub-Total: Delivery (Distribution and Retail Transmission) Regulatory Energy Debt Retirement Charge (DRC) HST Total Bill Before Adjustments	1 4,000	0.0104	\$ 32.25 41.60 73.85 15.59 0.79 -5.60 84.63 48.02 132.65 28.39 445.57 28.00 82.50 717.11	1 4,000	0.0108	43.20 75.45 14.05 1.09 -6.80 83.79 49.51 133.30 28.30 445.56 28.00 82.57 717.73	\$ 0.00 1.60 1.60 -1.55 0.30 -1.20 -0.85 1.49 0.64 -0.09 -0.00 0.00 0.07 0.62	% 0.0% 3.8% 2.2% (9.9)% 38.0% 21.4% (1.0)% 3.1% 0.5% (0.3)% (0.0)% 0.0% 0.1%	4.84% 6.48% 11.31% 2.11% 0.16% -1.02% 12.56% 7.42% 19.99% 4.24% 66.81% 4.20% 12.38%
Service Charge Distribution Volumetric Rate Total: Distribution Loss Adjustment - Energy Fixed Rate Riders Volumetric Rate Riders Total: Distribution With Deferrals Retail Transmission Sub-Total: Delivery (Distribution and Retail Transmission) Regulatory Energy Debt Retirement Charge (DRC) HST Total Bill Before Adjustments Ontario Rebate for Electricity Consumers Total Bill After Adjustments	1 4,000	0.0104	\$ 32.25 41.60 73.85 15.59 0.79 -5.60 84.63 48.02 132.65 28.39 445.57 28.00 82.50 717.11 -50.77	1 4,000	0.0108	43.20 75.45 14.05 1.09 -6.80 83.79 49.51 133.30 28.30 445.56 28.00 82.57 717.73 -50.81	\$ 0.00 1.60 1.60 -1.55 0.30 -1.20 -0.85 1.49 0.64 -0.09 -0.00 0.00 0.00 0.07 0.62 -0.04	% 0.0% 3.8% 2.2% (9.9)% 38.0% 21.4% (1.0)% 3.1% 0.5% (0.3)% (0.0)% 0.1% 0.1% 0.1% Change	4.84% 6.48% 11.31% 2.11% 0.16% -1.02% 12.56% 7.42% 19.99% 4.24% 66.81% 4.20% 12.38% 107.62% -7.62% 100.00%
Service Charge Distribution Volumetric Rate Total: Distribution Loss Adjustment - Energy Fixed Rate Riders Volumetric Rate Riders Total: Distribution With Deferrals Retail Transmission Sub-Total: Delivery (Distribution and Retail Transmission) Regulatory Energy Debt Retirement Charge (DRC) HST Total Bill Before Adjustments Ontario Rebate for Electricity Consumers Total Bill After Adjustments General Service Less Than 50 kW	1 4,000	0.0104	\$ 32.25 41.60 73.85 15.59 0.79 -5.60 84.63 48.02 132.65 28.39 445.57 28.00 82.50 717.11 -50.77 6666.34 CHARGE \$	1 4,000	0.0108	43.20 75.45 14.05 1.09 -6.80 83.79 49.51 133.30 28.30 445.56 28.00 82.57 717.73 -50.81 666.92 CHARGE \$	\$ 0.00 1.60 -1.55 0.30 -1.20 -0.85 1.49 0.64 -0.09 -0.00 0.00 0.00 0.00 0.07 0.62 -0.04 0.58 Change \$	% 0.0% 3.8% 2.2% (9.9)% 38.0% 21.4% (1.0)% 3.1% 0.5% (0.3)% (0.0)% 0.1% 0.1% 0.1% Change %	4.84% 6.48% 11.31% 2.11% 0.16% -1.02% 12.56% 7.42% 19.99% 4.24% 66.81% 4.20% 12.38% 107.62% -7.62% 100.00%
Service Charge Distribution Volumetric Rate Total: Distribution Loss Adjustment - Energy Fixed Rate Riders Volumetric Rate Riders Total: Distribution With Deferrals Retail Transmission Sub-Total: Delivery (Distribution and Retail Transmission) Regulatory Energy Debt Retirement Charge (DRC) HST Total Bill Before Adjustments Ontario Rebate for Electricity Consumers Total Bill After Adjustments Service Charge	1 4,000	0.0104 -8% CURRENT RATE \$ 32.25	\$ 32.25 41.60 73.85 15.59 0.79 -5.60 84.63 48.02 132.65 28.39 445.57 28.00 82.50 717.11 -50.77 6666.34 CHARGE \$ 32.25	1 4,000 635.16 Volume 1	0.0108	43.20 75.45 14.05 1.09 -6.80 83.79 49.51 133.30 28.30 445.56 28.00 82.57 717.73 -50.81 666.92 CHARGE \$ 32.25	\$ 0.00 1.60 -1.55 0.30 -1.20 -0.85 1.49 0.64 -0.09 -0.00 0.00 0.00 0.07 0.62 -0.04 0.58 Change \$ 0.00	% 0.0% 3.8% 2.2% (9.9)% 38.0% 21.4% (1.0)% 3.1% 0.5% (0.3)% (0.0)% 0.1% 0.1% 0.1% 0.1% 0.1% 0.1% 0.1% 0.1% 0.1% 0.1%	4.84% 6.48% 11.31% 2.11% 0.16% -1.02% 12.56% 7.42% 19.99% 4.24% 66.81% 4.20% 12.38% 107.62% -7.62% 100.00% % of Total Bill 3.91%
Service Charge Distribution Volumetric Rate Total: Distribution Loss Adjustment - Energy Fixed Rate Riders Volumetric Rate Riders Total: Distribution With Deferrals Retail Transmission Sub-Total: Delivery (Distribution and Retail Transmission) Regulatory Energy Debt Retirement Charge (DRC) HST Total Bill Before Adjustments Ontario Rebate for Electricity Consumers Total Bill After Adjustments Service Charge Distribution Volumetric Rate	1 4,000	0.0104	\$ 32.25 41.60 73.85 15.59 0.79 -5.60 84.63 48.02 132.65 28.39 445.57 28.00 82.50 717.11 -50.77 666.34 CHARGE \$ 32.25 52.00	1 4,000	0.0108	43.20 75.45 14.05 1.09 -6.80 83.79 49.51 133.30 28.30 445.56 28.00 82.57 717.73 -50.81 666.92 CHARGE \$ 32.25 54.00	\$ 0.00 1.60 -1.55 0.30 -1.20 -0.85 1.49 0.64 -0.09 -0.00 0.00 0.00 0.07 0.62 -0.04 0.58 Change \$ 0.00 2.00	% 0.0% 3.8% 2.2% (9.9)% 38.0% 21.4% (1.0)% 3.1% 0.5% (0.3)% (0.0)% 0.1% 0.1% 0.1% 0.1% 0.1% 0.1% 0.1% 0.1% 0.1% 0.1% 0.1% 0.1% 0.1% 0.1% 0.1% 0.1% 0.1% 0.1% 0.1%	4.84% 6.48% 11.31% 2.11% 0.16% -1.02% 12.56% 7.42% 19.99% 4.24% 66.81% 4.20% 12.38% 107.62% -7.62% 100.00% % of Total Bill 3.91% 6.55%
Service Charge Distribution Volumetric Rate Total: Distribution Loss Adjustment - Energy Fixed Rate Riders Volumetric Rate Riders Total: Distribution With Deferrals Retail Transmission Sub-Total: Delivery (Distribution and Retail Transmission) Regulatory Energy Debt Retirement Charge (DRC) HST Total Bill Before Adjustments Ontario Rebate for Electricity Consumers Total Bill After Adjustments Service Charge Distribution Volumetric Rate Total: Distribution	1 4,000	0.0104 -8% CURRENT RATE \$ 32.25	\$ 32.25 41.60 73.85 15.59 0.79 -5.60 84.63 48.02 132.65 28.39 445.57 28.00 82.50 717.11 -50.77 6666.34 CHARGE \$ 32.25 52.00 84.25	1 4,000 635.16 Volume 1	0.0108	43.20 75.45 14.05 1.09 -6.80 83.79 49.51 133.30 28.30 445.56 28.00 82.57 717.73 -50.81 666.92 CHARGE \$ 32.25 54.00 86.25	\$ 0.00 1.60 1.60 -1.55 0.30 -1.20 -0.85 1.49 0.64 -0.09 -0.00 0.00 0.00 0.07 0.62 -0.04 0.58 Change \$ 0.00 2.00 2.00	% 0.0% 3.8% 2.2% (9.9)% 38.0% 21.4% (1.0)% 3.1% 0.5% (0.3)% (0.0)% 0.1% 0.1% 0.1% 0.1% 0.1% 0.1% 0.1% 0.1% 0.1% 0.1% 0.1% 0.1% 0.1% 0.1% 0.1%	4.84% 6.48% 11.31% 2.11% 0.16% -1.02% 12.56% 7.42% 19.99% 4.24% 66.81% 4.20% 12.38% 107.62% -7.62% 3.91% 6.55% 10.46%
Service Charge Distribution Volumetric Rate Total: Distribution Loss Adjustment - Energy Fixed Rate Riders Volumetric Rate Riders Total: Distribution With Deferrals Retail Transmission Sub-Total: Delivery (Distribution and Retail Transmission) Regulatory Energy Debt Retirement Charge (DRC) HST Total Bill Before Adjustments Ontario Rebate for Electricity Consumers Total Bill After Adjustments Service Charge Distribution Volumetric Rate	1 4,000	0.0104 -8% CURRENT RATE \$ 32.25	\$ 32.25 41.60 73.85 15.59 0.79 -5.60 84.63 48.02 132.65 28.39 445.57 28.00 82.50 717.11 -50.77 666.34 CHARGE \$ 32.25 52.00	1 4,000 635.16 Volume 1	0.0108	43.20 75.45 14.05 1.09 -6.80 83.79 49.51 133.30 28.30 445.56 28.00 82.57 717.73 -50.81 666.92 CHARGE \$ 32.25 54.00	\$ 0.00 1.60 -1.55 0.30 -1.20 -0.85 1.49 0.64 -0.09 -0.00 0.00 0.00 0.07 0.62 -0.04 0.58 Change \$ 0.00 2.00	% 0.0% 3.8% 2.2% (9.9)% 38.0% 21.4% (1.0)% 3.1% 0.5% (0.3)% (0.0)% 0.1% 0.1% 0.1% 0.1% 0.1% 0.1% 0.1% 0.1% 0.1% 0.1% 0.1% 0.1% 0.1% 0.1% 0.1% 0.1% 0.1% 0.1% 0.1%	4.84% 6.48% 11.31% 2.11% 0.16% -1.02% 12.56% 7.42% 19.99% 4.24% 66.81% 4.20% 12.38% 107.62% -7.62% 100.00% % of Total Bill 3.91% 6.55%
Service Charge Distribution Volumetric Rate Total: Distribution Loss Adjustment - Energy Fixed Rate Riders Volumetric Rate Riders Total: Distribution With Deferrals Retail Transmission Sub-Total: Delivery (Distribution and Retail Transmission) Regulatory Energy Debt Retirement Charge (DRC) HST Total Bill Before Adjustments Ontario Rebate for Electricity Consumers Total Bill After Adjustments Service Charge Distribution Volumetric Rate Total: Distribution Loss Adjustment - Energy	1 4,000	0.0104 -8% CURRENT RATE \$ 32.25	\$ 32.25 41.60 73.85 15.59 0.79 -5.60 84.63 48.02 132.65 28.39 445.57 28.00 82.50 717.11 -50.77 666.34 CHARGE \$ 32.25 52.00 84.25 19.49	1 4,000 635.16 Volume 1	0.0108	43.20 75.45 14.05 1.09 -6.80 83.79 49.51 133.30 28.30 445.56 28.00 82.57 717.73 -50.81 666.92 CHARGE \$ 32.25 54.00 86.25 17.56	\$ 0.00 1.60 1.60 -1.55 0.30 -1.20 0.30 -1.20 0.85 1.49 0.64 -0.09 -0.00 0.00 0.00 0.00 0.00 0.07 0.62 -0.04 0.58 Change \$ 0.00 2.00 2.00 2.00 -1.94	% 0.0% 3.8% 2.2% (9.9)% 38.0% 21.4% (1.0)% 3.1% 0.5% (0.3)% (0.0)% 0.1% 0.9)%	4.84% 6.48% 11.31% 2.11% 0.16% -1.02% 12.56% 7.42% 19.99% 4.24% 66.81% 4.20% 12.38% 107.62% -7.62% 100.00% % of Total Bill 3.91% 6.55% 10.46% 2.13%
Service Charge Distribution Volumetric Rate Total: Distribution Loss Adjustment - Energy Fixed Rate Riders Volumetric Rate Riders Total: Distribution With Deferrals Retail Transmission Sub-Total: Delivery (Distribution and Retail Transmission) Regulatory Energy Debt Retirement Charge (DRC) HST Total Bill Before Adjustments Ontario Rebate for Electricity Consumers Total Bill After Adjustments Service Charge Distribution Volumetric Rate Total: Distribution Loss Adjustment - Energy Fixed Rate Riders	1 4,000	0.0104 -8% CURRENT RATE \$ 32.25	\$ 32.25 41.60 73.85 15.59 0.79 -5.60 84.63 48.02 132.65 28.39 445.57 28.00 82.50 717.11 -50.77 6666.34 CHARGE \$ 32.25 52.00 84.25 19.49 0.79	1 4,000 635.16 Volume 1	0.0108	43.20 75.45 14.05 1.09 -6.80 83.79 49.51 133.30 28.30 445.56 28.00 82.57 717.73 -50.81 666.92 CHARGE \$ 32.25 54.00 86.25 17.56 1.09	\$ 0.00 1.60 1.60 -1.55 0.30 -1.20 -0.85 1.49 0.64 -0.09 -0.00 0.00 0.00 0.00 0.07 0.62 -0.04 0.58 Change \$ 0.00 2.00 2.00 -1.94 0.30	% 0.0% 3.8% 2.2% (9.9)% 38.0% 21.4% (1.0)% 3.1% 0.5% (0.3)% (0.0)% 0.1% 0.0% 3.8% 2.4% (9.9)% 38.0%	4.84% 6.48% 11.31% 2.11% 0.16% -1.02% 12.56% 7.42% 19.99% 4.24% 66.81% 4.20% 12.38% 107.62% -7.62% 100.00% % of Total Bill 3.91% 6.55% 10.46% 2.13% 0.13%
Service Charge Distribution Volumetric Rate Total: Distribution Loss Adjustment - Energy Fixed Rate Riders Volumetric Rate Riders Total: Distribution With Deferrals Retail Transmission Sub-Total: Delivery (Distribution and Retail Transmission) Regulatory Energy Debt Retirement Charge (DRC) HST Total Bill Before Adjustments Ontario Rebate for Electricity Consumers Total Bill After Adjustments Service Charge Distribution Volumetric Rate Total: Distribution Loss Adjustment - Energy Fixed Rate Riders Volumetric Rate Riders	1 4,000	0.0104 -8% CURRENT RATE \$ 32.25	\$ 32.25 41.60 73.85 15.59 0.79 -5.60 84.63 48.02 132.65 28.39 445.57 28.00 82.50 717.11 -50.77 666.34 CHARGE \$ 32.25 52.00 84.25 19.49 0.79 -7.00	1 4,000 635.16 Volume 1	0.0108	43.20 75.45 14.05 1.09 -6.80 83.79 49.51 133.30 28.30 445.56 28.00 82.57 717.73 -50.81 666.92 CHARGE \$ 32.25 54.00 86.25 17.56 1.09 -8.50	\$ 0.00 1.60 -1.55 0.30 -1.20 -0.85 1.49 0.64 -0.09 -0.00 0.00 0.00 0.00 0.00 0.00 0.	% 0.0% 3.8% 2.2% (9.9)% 38.0% 21.4% (1.0)% 3.1% 0.5% (0.3)% (0.0)% 0.1% 0.0% 3.8% 2.4% (9.9)% 38.0% 21.4%	4.84% 6.48% 11.31% 2.11% 0.16% -1.02% 12.56% 7.42% 19.99% 4.24% 66.81% 4.20% 12.38% 107.62% -7.62% 100.00% % of Total Bill 3.91% 6.55% 10.46% 2.13% 0.13% -1.03%
Service Charge Distribution Volumetric Rate Total: Distribution Loss Adjustment - Energy Fixed Rate Riders Volumetric Rate Riders Total: Distribution With Deferrals Retail Transmission Sub-Total: Delivery (Distribution and Retail Transmission) Regulatory Energy Debt Retirement Charge (DRC) HST Total Bill Before Adjustments Ontario Rebate for Electricity Consumers Total Bill After Adjustments Service Charge Distribution Volumetric Rate Total: Distribution Loss Adjustment - Energy Fixed Rate Riders Volumetric Rate Riders Total: Distribution With Deferrals	1 4,000	0.0104 -8% CURRENT RATE \$ 32.25	\$ 32.25 41.60 73.85 15.59 0.79 -5.60 84.63 48.02 132.65 28.39 445.57 28.00 82.50 717.11 -50.77 6666.34 CHARGE \$ 32.25 52.00 84.25 19.49 0.79 -7.00 97.53	1 4,000 635.16 Volume 1	0.0108	43.20 75.45 14.05 1.09 -6.80 83.79 49.51 133.30 28.30 445.56 28.00 82.57 717.73 -50.81 666.92 CHARGE \$ 32.25 54.00 86.25 17.56 1.09 -8.50 96.40	\$ 0.00 1.60 1.60 -1.55 0.30 -1.20 -0.85 1.49 0.64 -0.09 -0.00 0.00 0.00 0.00 0.07 0.62 -0.04 0.58 Change \$ 0.00 2.00 2.00 -1.94 0.30 -1.50 -1.50 -1.50 -1.14	% 0.0% 3.8% 2.2% (9.9)% 38.0% 21.4% (1.0)% 3.1% 0.5% (0.3)% (0.0)% 0.1%	4.84% 6.48% 11.31% 2.11% 0.16% -1.02% 12.56% 7.42% 19.99% 4.24% 66.81% 4.20% 12.38% 107.62% -7.62% 100.00% % of Total Bill 3.91% 6.55% 10.46% 2.13% 0.13% -1.03%
Service Charge Distribution Volumetric Rate Total: Distribution Loss Adjustment - Energy Fixed Rate Riders Volumetric Rate Riders Total: Distribution With Deferrals Retail Transmission Sub-Total: Delivery (Distribution and Retail Transmission) Regulatory Energy Debt Retirement Charge (DRC) HST Total Bill Before Adjustments Ontario Rebate for Electricity Consumers Total Bill After Adjustments Service Charge Distribution Volumetric Rate Total: Distribution Loss Adjustment - Energy Fixed Rate Riders Volumetric Rate Riders Total: Distribution Loss Adjustment - Energy Fixed Rate Riders Volumetric Rate Riders Total: Distribution Loss Adjustment - Energy Fixed Rate Riders Volumetric Rate Riders Volumetric Rate Riders Total: Distribution With Deferrals Retail Transmission	1 4,000	0.0104 -8% CURRENT RATE \$ 32.25	\$ 32.25 41.60 73.85 15.59 0.79 -5.60 84.63 48.02 132.65 28.39 445.57 28.00 82.50 717.11 -50.77 666.34 8 32.25 52.00 84.25 19.49 0.79 -7.00 97.53 60.03	1 4,000 635.16 Volume 1	0.0108	43.20 75.45 14.05 1.09 -6.80 83.79 49.51 133.30 28.30 445.56 28.00 82.57 717.73 -50.81 666.92 CHARGE \$ 32.25 54.00 86.25 17.56 1.09 -8.50 96.40 61.89	\$ 0.00 1.60 1.60 -1.55 0.30 -1.20 -0.85 1.49 0.64 -0.09 -0.00 0.00 0.00 0.00 0.00 0.07 0.62 -0.04 0.58 Change \$ 0.00 2.00 2.00 2.00 -1.94 0.30 -1.50 -1.50 -1.50 -1.50 -1.44 1.86	% 0.0% 3.8% 2.2% (9.9)% 38.0% 21.4% (1.0)% 3.1% 0.5% (0.3)% (0.0% 0.1% 3.8% 2.4% (9.9)% 38.0% 21.4% 3.1%	4.84% 6.48% 11.31% 2.11% 0.16% -1.02% 12.56% 7.42% 19.99% 4.24% 66.81% 4.20% 12.38% 107.62% 7.62% 100.00% 8 % of Total Bill 3.91% 6.55% 10.46% 2.13% 0.13% -1.03% 11.69% 7.50%
Service Charge Distribution Volumetric Rate Total: Distribution Loss Adjustment - Energy Fixed Rate Riders Volumetric Rate Riders Total: Distribution With Deferrals Retail Transmission Sub-Total: Delivery (Distribution and Retail Transmission) Regulatory Energy Debt Retirement Charge (DRC) HST Total Bill Before Adjustments Ontario Rebate for Electricity Consumers Total Bill After Adjustments General Service Less Than 50 kW Service Charge Distribution Loss Adjustment - Energy Fixed Rate Riders Volumetric Rate Riders Total: Distribution Regulatory Energy Energy Bistribution Coss Adjustment - Energy Fixed Rate Riders Volumetric Rate Riders Total: Distribution Ketal Transmission Sub-Total: Delivery (Distribution and Retail Transmission) Regulatory Fixed Rate Riders Volumetric Rate Riders Retail Transmission Sub-Total: Delivery (Distribution and Retail Transmission) Regulatory Energy	1 4,000	0.0104 -8% CURRENT RATE \$ 32.25	\$ 32.25 41.60 73.85 15.59 0.79 -5.60 84.63 48.02 132.65 28.39 445.57 28.00 82.50 717.11 -50.77 666.34 8 32.25 52.00 84.25 19.49 0.79 -7.00 97.53 60.03 157.56 35.44 556.96	1 4,000 635.16 Volume 1	0.0108	43.20 75.45 14.05 1.09 -6.80 83.79 49.51 133.30 28.30 445.56 28.00 82.57 717.73 -50.81 666.92 CHARGE \$ 32.25 54.00 86.25 17.56 1.09 -8.50 96.40 61.89 158.29	\$ 0.00 1.60 1.60 -1.55 0.30 -1.20 -0.85 1.49 0.64 -0.09 -0.00 0.00 0.00 0.00 0.07 0.62 -0.04 0.58 Change \$ 0.00 2.00 2.00 2.00 -1.94 0.30 -1.50 -1.50 -1.50 -1.50 -1.50 -1.14 1.86 0.72	% 0.0% 3.8% 2.2% (9.9)% 38.0% 21.4% (1.0)% 3.1% 0.5% (0.3)% (0.0)% 0.1%	4.84% 6.48% 11.31% 2.11% 0.16% -1.02% 12.56% 7.42% 19.99% 4.24% 66.81% 4.20% 12.38% 107.62% -7.62% 100.00% % of Total Bill 3.91% 6.55% 10.46% 2.13% 0.13% -1.03% 11.69% 7.50% 19.19% 4.28% 67.52%
Service Charge Distribution Volumetric Rate Total: Distribution Loss Adjustment - Energy Fixed Rate Riders Volumetric Rate Riders Total: Distribution With Deferrals Retail Transmission Sub-Total: Delivery (Distribution and Retail Transmission) Regulatory Energy Debt Retirement Charge (DRC) HST Total Bill Before Adjustments Ontario Rebate for Electricity Consumers Total Bill After Adjustments General Service Less Than 50 kW Service Charge Distribution Volumetric Rate Total: Distribution With Deferrals Retail Transmission Sub-Total: Distribution and Retail Transmission) Regulatory Energy Debt Retirement Charge (DRC) HST Total Bill After Adjustments Ontario Rebate for Electricity Consumers Total Bill After Adjustments Service Charge Distribution Volumetric Rate Total: Distribution Loss Adjustment - Energy Fixed Rate Riders Volumetric Rate Riders Total: Distribution With Deferrals Retail Transmission Sub-Total: Delivery (Distribution and Retail Transmission) Regulatory Energy Debt Retirement Charge (DRC)	1 4,000	0.0104 -8% CURRENT RATE \$ 32.25	\$ 32.25 41.60 73.85 15.59 0.79 -5.60 84.63 48.02 132.65 28.39 445.57 28.00 82.50 717.11 -50.77 666.34 8 32.25 52.00 84.25 19.49 0.79 -7.00 97.53 60.03 157.56 35.44 556.96 35.00	1 4,000 635.16 Volume 1	0.0108	43.20 75.45 14.05 1.09 -6.80 83.79 49.51 133.30 28.30 445.56 28.00 82.57 717.73 -50.81 666.92 CHARGE \$ 32.25 54.00 86.25 17.56 1.09 -8.50 96.40 61.89 158.29 35.32 556.95 35.00	\$ 0.00 1.60 1.60 1.60 .1.55 0.30 .1.20 0.30 .1.20 0.85 1.49 0.64 .0.09 .0.00 0.00	% 0.0% 3.8% 2.2% (9.9)% 38.0% 21.4% (1.0)% 3.1% 0.5% (0.3)% (0.0% 0.1% 0.0% 3.8% 2.4% (9.9)% 38.0% 21.4% (0.3)% (0.0)% 0.0% 0.0%	4.84% 6.48% 11.31% 2.11% 0.16% -1.02% 12.56% 7.42% 19.99% 4.24% 66.81% 4.20% 12.38% 107.62% 100.00% % of Total Bill 3.91% 6.55% 10.46% 2.13% 0.13% -1.03% 11.69% 7.50% 4.28% 67.52% 4.24%
Service Charge Distribution Volumetric Rate Total: Distribution Loss Adjustment - Energy Fixed Rate Riders Volumetric Rate Riders Total: Distribution With Deferrals Retail Transmission Sub-Total: Delivery (Distribution and Retail Transmission) Regulatory Energy Debt Retirement Charge (DRC) HST Total Bill After Adjustments Ontario Rebate for Electricity Consumers Total Bill After Adjustments Service Charge Distribution Volumetric Rate Total: Distribution Loss Adjustment - Energy Fixed Rate Riders Total: Distribution Regulatory Fixed Rate Riders Total: Distribution Regulatory Service Charge Distribution Volumetric Rate Total: Distribution Regulatory Fixed Rate Riders Yolumetric Rate Riders Total: Distribution Sub-Total: Distribution and Retail Transmission) Regulatory Fixed Rate Riders Yolumetric Rate Riders Total: Distribution With Deferrals Retail Transmission Sub-Total: Delivery (Distribution and Retail Transmission) Regulatory Energy Debt Retirement Charge (DRC) HST	1 4,000	0.0104 -8% CURRENT RATE \$ 32.25	\$ 32.25 41.60 73.85 15.59 0.79 -5.60 84.63 48.02 132.65 28.39 445.57 28.00 82.50 717.11 -50.77 666.34 8 32.25 52.00 84.25 19.49 0.79 -7.00 97.53 60.03 157.56 35.44 556.96 35.00 102.04	1 4,000 635.16 Volume 1	0.0108	43.20 75.45 14.05 1.09 -6.80 83.79 49.51 133.30 28.30 445.56 28.00 82.57 717.73 -50.81 666.92 CHARGE \$ 32.25 54.00 86.25 17.56 1.09 -8.50 96.40 61.89 158.29 35.32 556.95 35.00 102.12	\$ 0.00 1.60 1.60 -1.55 0.30 -1.20 -0.85 1.49 0.64 -0.09 -0.00 0.00 0.00 0.00 0.07 0.62 -0.04 0.58 Change \$ 0.00 2.00 2.00 2.00 2.00 2.00 2.00 2.00 -1.94 0.30 -1.50 -1.50 -1.14 1.86 0.72 -0.12 -0.00 0.00 0.00 0.00 0.00 0.30 -1.50 -1.50 -1.50 -1.50 -1.50 -1.50 -1.50 -1.50 -1.50 -1.50 -1.50 -1.50 -1.50 -1.50 -1.50 -1.50 -1.50 -1.50 -1.00 0.0	% 0.0% 3.8% 2.2% (9.9)% 38.0% 21.4% (1.0)% 3.1% 0.5% (0.3)% (0.0)% 0.1% 0.1% 0.1% 0.1% 0.1% 0.1% 0.1% 0.1% 0.1% 0.1% 0.1% 0.1% 0.1% 0.1% 0.1% 0.1% 0.1% 0.1% 0.0%	4.84% 6.48% 11.31% 2.11% 0.16% -1.02% 12.56% 7.42% 19.99% 4.24% 66.81% 4.20% 12.38% 107.62% -7.62% 100.00% % of Total Bill 3.91% 6.55% 10.46% 2.13% 0.13% -1.03% 11.69% 4.28% 67.52% 4.24% 12.38%
Service Charge Distribution Volumetric Rate Total: Distribution Loss Adjustment - Energy Fixed Rate Riders Volumetric Rate Riders Volumetric Rate Riders Total: Distribution With Deferrals Retail Transmission Sub-Total: Delivery (Distribution and Retail Transmission) Regulatory Energy Debt Retirement Charge (DRC) HST Total Bill Before Adjustments Ontario Rebate for Electricity Consumers Total Bill After Adjustments General Service Less Than 50 kW Service Charge Distribution Loss Adjustment - Energy Fixed Rate Riders Volumetric Rate Riders Total: Distribution and Retail Transmission) Regulatory Energy Debt Retirement Charge (DRC) HST Total Bill After Adjustments Dution Volumetric Rate Total: Distribution Loss Adjustment - Energy Fixed Rate Riders Volumetric Rate Riders Retail Transmission Sub-Total: Delivery (Distribution and Retail Transmission) Regulatory Energy Debt Retirement Charge (DRC) HST Total Bill Before Adjustments	1 4,000 634.61 634.61 1 5,000	0.0104	\$ 32.25 41.60 73.85 15.59 0.79 -5.60 84.63 48.02 132.65 28.39 445.57 28.00 82.50 717.11 -50.77 666.34 8 32.25 52.00 84.25 19.49 0.79 -7.00 97.53 60.03 157.56 35.44 556.96 35.00 102.04 887.00	1 4,000	0.0108	43.20 75.45 14.05 1.09 -6.80 83.79 49.51 133.30 28.30 445.56 28.00 82.57 717.73 -50.81 666.92 CHARGE \$ 32.25 54.00 86.25 17.56 1.09 -8.50 96.40 61.89 158.29 35.32 556.95 35.00 102.12 887.68	\$ 0.00 1.60 1.60 1.60 .1.55 0.30 .1.55 0.30 .1.20 0.85 1.49 0.64 .0.09 .0.00 2.00 2.00 2.00 2.00 2.00 2.00 2.00 2.00 2.00 2.00 2.00 2.00 2.00 2.00 2.00 2.00 2.00 0.12 .0.12 .0.00 0.00 0.00 0.02 0.158 0.30 .1.50 .1.94 0.30 .1.50 .1.94 0.30 .1.50 .1.94 0.30 .1.50 .1.50 .1.50 .1.50 .1.50 .1.50 .1.50 .1.50 .1.14 0.30 .1.50 .1.50 .1.50 .1.50 .1.50 .1.50 .1.50 .1.50 .1.50 .1.50 .1.50 .1.50 .1.50 .1.50 .1.50 .1.50 .1.50 .0.00 .0.	% 0.0% 3.8% 2.2% (9.9)% 38.0% 21.4% (1.0)% 3.1% 0.5% (0.3)% (0.0% 0.1% 0.1% 0.1% 0.1% 0.1% 0.1% 0.1% 0.1% 0.1% 0.1% 0.1% 0.1% 0.1% 0.0% 3.8% 2.4% (9.9)% 38.0% 21.4% (0.3)% (0.3)% (0.3)% (0.1% 0.1%	4.84% 6.48% 11.31% 2.11% 0.16% -1.02% 12.56% 7.42% 19.99% 4.24% 66.81% 4.20% 12.38% 107.62% 3.91% 6.55% 10.46% 2.13% 0.13% -1.03% 11.69% 7.50% 4.28% 67.52% 4.24% 12.38%
Service Charge Distribution Volumetric Rate Total: Distribution Loss Adjustment - Energy Fixed Rate Riders Volumetric Rate Riders Total: Distribution With Deferrals Retail Transmission Sub-Total: Delivery (Distribution and Retail Transmission) Regulatory Energy Debt Retirement Charge (DRC) HST Total Bill After Adjustments Ontario Rebate for Electricity Consumers Total Bill After Adjustments Service Charge Distribution Volumetric Rate Total: Distribution Loss Adjustment - Energy Fixed Rate Riders Total: Distribution Regulatory Fixed Rate Riders Total: Distribution Regulatory Service Charge Distribution Volumetric Rate Total: Distribution Regulatory Fixed Rate Riders Yolumetric Rate Riders Total: Distribution Sub-Total: Distribution and Retail Transmission) Regulatory Fixed Rate Riders Yolumetric Rate Riders Total: Distribution With Deferrals Retail Transmission Sub-Total: Delivery (Distribution and Retail Transmission) Regulatory Energy Debt Retirement Charge (DRC) HST	1 4,000	0.0104 -8% CURRENT RATE \$ 32.25	\$ 32.25 41.60 73.85 15.59 0.79 -5.60 84.63 48.02 132.65 28.39 445.57 28.00 82.50 717.11 -50.77 666.34 8 32.25 52.00 84.25 19.49 0.79 -7.00 97.53 60.03 157.56 35.44 556.96 35.00 102.04	1 4,000 635.16 Volume 1	0.0108	43.20 75.45 14.05 1.09 -6.80 83.79 49.51 133.30 28.30 445.56 28.00 82.57 717.73 -50.81 666.92 CHARGE \$ 32.25 54.00 86.25 17.56 1.09 -8.50 96.40 61.89 158.29 35.32 556.95 35.00 102.12	\$ 0.00 1.60 1.60 -1.55 0.30 -1.20 -0.85 1.49 0.64 -0.09 -0.00 0.00 0.00 0.00 0.07 0.62 -0.04 0.58 Change \$ 0.00 2.00 2.00 2.00 2.00 2.00 2.00 2.00 -1.94 0.30 -1.50 -1.50 -1.14 1.86 0.72 -0.12 -0.00 0.00 0.00 0.00 0.00 0.30 -1.50 -1.50 -1.50 -1.50 -1.50 -1.50 -1.50 -1.50 -1.50 -1.50 -1.50 -1.50 -1.50 -1.50 -1.50 -1.50 -1.50 -1.50 -1.00 0.0	% 0.0% 3.8% 2.2% (9.9)% 38.0% 21.4% (1.0)% 3.1% 0.5% (0.3)% (0.0)% 0.1% 0.1% 0.1% 0.1% 0.1% 0.1% 0.1% 0.1% 0.1% 0.1% 0.1% 0.1% 0.1% 0.1% 0.1% 0.1% 0.1% 0.1% 0.0%	4.84% 6.48% 11.31% 2.11% 0.16% -1.02% 12.56% 7.42% 19.99% 4.24% 66.81% 4.20% 12.38% 107.62% -7.62% 100.00% % of Total Bill 3.91% 6.55% 10.46% 2.13% 0.13% -1.03% 11.69% 4.28% 67.52% 4.24% 12.38%

	1		CUADOE	1		CUADOE	Ohanaa	Ohanas	0/ of Total
General Service Less Than 50 kW	Volume	CURRENT RATE	CHARGE \$	Volume	PROPOSED RATE \$	CHARGE \$	Change \$	Change %	% of Total Bill
Service Charge	1	32.25	32.25	1	32.25	32.25	0.00	0.0%	2.00%
Distribution Volumetric Rate	10,000	0.0104	104.00	10,000	0.0108	108.00	4.00	3.8%	6.69%
Total: Distribution			136.25			140.25	4.00	2.9%	8.69%
Loss Adjustment - Energy			38.99			35.11	-3.87	(9.9)%	2.18%
Fixed Rate Riders			0.79		ſ	1.09	0.30	38.0%	0.07%
Volumetric Rate Riders			-14.00		ſ	-17.00	-3.00	21.4%	-1.05%
Total: Distribution With Deferrals			162.03			159.45	-2.57	(1.6)%	9.88%
Retail Transmission			120.05			123.78	3.73	3.1%	7.67%
Sub-Total: Delivery (Distribution and Retail Transmission)			282.08			283.23	1.16	0.4%	17.54%
Regulatory			70.62			70.39	-0.23	(0.3)%	4.36%
Energy			1,113.89			1,113.90	0.00	0.0%	69.00%
Debt Retirement Charge (DRC)			70.00			70.00	0.00	0.0%	4.34%
HST			199.76			199.88	0.12	0.1%	12.38%
Total Bill Before Adjustments			1,736.35			1,737.40	1.05	0.1%	107.62%
Ontario Rebate for Electricity Consumers	1,536.59	-8%	-122.93	1,537.52	-8%	-123.00	-0.07	0.1%	-7.62%
Total Bill After Adjustments			1,613.42			1,614.40	0.98	0.1%	100.00%
	-								
General Service Less Than 50 kW	Volume	CURRENT RATE	CHARGE ¢	Volume	PROPOSED RATE	CHARGE ¢	Change د	Change %	% of Total Bill
Service Charge	1	Ψ	Ψ		Ψ	Ψ	Ψ	70	Dili
5		32.25	32.25	1	32.25	32.25	0.00	0.0%	1.34%
Distribution Volumetric Rate	15,000	32.25 0.0104	32.25 156.00	1 15,000	32.25 0.0108	32.25 162.00	0.00	0.0%	1.34% 6.74%
Distribution Volumetric Rate Total: Distribution	15,000			1 15,000					
	15,000		156.00	1 15,000		162.00	6.00	3.8%	6.74%
Total: Distribution	15,000		156.00 188.25	1 15,000		162.00 194.25	6.00 6.00	3.8% 3.2%	6.74% 8.08%
Total: Distribution Loss Adjustment - Energy	15,000		156.00 188.25 58.48	1 15,000		162.00 194.25 52.67	6.00 6.00 -5.81	3.8% 3.2% (9.9)%	6.74% 8.08% 2.19%
Total: Distribution Loss Adjustment - Energy Fixed Rate Riders	15,000		156.00 188.25 58.48 0.79	1 15,000		162.00 194.25 52.67 1.09	6.00 6.00 -5.81 0.30	3.8% 3.2% (9.9)% 38.0%	6.74% 8.08% 2.19% 0.05%
Total: Distribution Loss Adjustment - Energy Fixed Rate Riders Volumetric Rate Riders	15,000		156.00 188.25 58.48 0.79 -21.00	1 15,000		162.00 194.25 52.67 1.09 -25.50	6.00 6.00 -5.81 0.30 -4.50	3.8% 3.2% (9.9)% 38.0% 21.4%	6.74% 8.08% 2.19% 0.05% -1.06%
Total: DistributionLoss Adjustment - EnergyFixed Rate RidersVolumetric Rate RidersTotal: Distribution With Deferrals	15,000		156.00 188.25 58.48 0.79 -21.00 226.52	1 15,000		162.00 194.25 52.67 1.09 -25.50 222.51	6.00 6.00 -5.81 0.30 -4.50 -4.01	3.8% 3.2% (9.9)% 38.0% 21.4% (1.8)%	6.74% 8.08% 2.19% 0.05% -1.06% 9.26%
Total: DistributionLoss Adjustment - EnergyFixed Rate RidersVolumetric Rate RidersTotal: Distribution With DeferralsRetail Transmission	15,000		156.00 188.25 58.48 0.79 -21.00 226.52 180.09	1 15,000		162.00 194.25 52.67 1.09 -25.50 222.51 185.67	6.00 6.00 -5.81 0.30 -4.50 -4.01 5.58	3.8% 3.2% (9.9)% 38.0% 21.4% (1.8)% 3.1%	6.74% 8.08% 2.19% 0.05% -1.06% 9.26% 7.72%
Total: DistributionLoss Adjustment - EnergyFixed Rate RidersVolumetric Rate RidersTotal: Distribution With DeferralsRetail TransmissionSub-Total: Delivery (Distribution and Retail Transmission)	15,000		156.00 188.25 58.48 0.79 -21.00 226.52 180.09 406.61	1 15,000		162.00 194.25 52.67 1.09 -25.50 222.51 185.67 408.18	6.00 6.00 -5.81 0.30 -4.50 -4.01 5.58 1.57	3.8% 3.2% (9.9)% 38.0% 21.4% (1.8)% 3.1% 0.4%	6.74% 8.08% 2.19% 0.05% -1.06% 9.26% 7.72% 16.98%
Total: DistributionLoss Adjustment - EnergyFixed Rate RidersVolumetric Rate RidersTotal: Distribution With DeferralsRetail TransmissionSub-Total: Delivery (Distribution and Retail Transmission)Regulatory	15,000		156.00 188.25 58.48 0.79 -21.00 226.52 180.09 406.61 105.82	1 15,000		162.00 194.25 52.67 1.09 -25.50 222.51 185.67 408.18 105.46	6.00 6.00 -5.81 0.30 -4.50 -4.01 5.58 1.57 -0.36	3.8% 3.2% (9.9)% 38.0% 21.4% (1.8)% 3.1% 0.4% (0.3)%	6.74% 8.08% 2.19% 0.05% -1.06% 9.26% 7.72% 16.98% 4.39%
Total: DistributionLoss Adjustment - EnergyFixed Rate RidersVolumetric Rate RidersTotal: Distribution With DeferralsRetail TransmissionSub-Total: Delivery (Distribution and Retail Transmission)RegulatoryEnergy	15,000		156.00 188.25 58.48 0.79 -21.00 226.52 180.09 406.61 105.82 1,670.85	1 15,000		162.00 194.25 52.67 1.09 -25.50 222.51 185.67 408.18 105.46 1,670.85	6.00 6.00 -5.81 0.30 -4.50 -4.50 -4.01 5.58 1.57 -0.36 -0.00	3.8% 3.2% (9.9)% 38.0% 21.4% (1.8)% 3.1% 0.4% (0.3)% (0.0)%	6.74% 8.08% 2.19% 0.05% -1.06% 9.26% 7.72% 16.98% 4.39% 69.50%
Total: DistributionLoss Adjustment - EnergyFixed Rate RidersVolumetric Rate RidersTotal: Distribution With DeferralsRetail TransmissionSub-Total: Delivery (Distribution and Retail Transmission)RegulatoryEnergyDebt Retirement Charge (DRC)	15,000		156.00 188.25 58.48 0.79 -21.00 226.52 180.09 406.61 105.82 1,670.85 105.00	1 15,000		162.00 194.25 52.67 1.09 -25.50 222.51 185.67 408.18 105.46 1,670.85 105.00	6.00 6.00 -5.81 0.30 -4.50 -4.01 5.58 1.57 -0.36 -0.00 0.00	3.8% 3.2% (9.9)% 38.0% 21.4% (1.8)% 3.1% 0.4% (0.3)% (0.0)% 0.0%	6.74% 8.08% 2.19% 0.05% -1.06% 9.26% 7.72% 16.98% 4.39% 69.50% 4.37%
Total: DistributionLoss Adjustment - EnergyFixed Rate RidersVolumetric Rate RidersTotal: Distribution With DeferralsRetail TransmissionSub-Total: Delivery (Distribution and Retail Transmission)RegulatoryEnergyDebt Retirement Charge (DRC)HST	15,000 15,000		156.00 188.25 58.48 0.79 -21.00 226.52 180.09 406.61 105.82 1,670.85 105.00 297.48	1 15,000		162.00 194.25 52.67 1.09 -25.50 222.51 185.67 408.18 105.46 1,670.85 105.00 297.63	6.00 6.00 -5.81 0.30 -4.50 -4.50 -4.01 5.58 1.57 -0.36 -0.00 0.00 0.15	3.8% 3.2% (9.9)% 38.0% 21.4% (1.8)% 3.1% 0.4% (0.3)% (0.0)% 0.0% 0.1%	6.74% 8.08% 2.19% 0.05% -1.06% 9.26% 7.72% 16.98% 4.39% 69.50% 4.37% 12.38%

Unmetered Scattered Load	Volume	CURRENT RATE	CHARGE	Volume	PROPOSED RATE	CHARGE	Change	Change	% of Total
	4	\$	\$	4	\$	\$	\$	%	Bill
Service Charge	1	2.08	2.08	1	2.32	2.32	0.24	11.5%	8.39%
Distribution Volumetric Rate Total: Distribution	150	0.0180	2.70	150	0.0200	3.00	0.30	11.1%	10.85%
			4.78			5.32	0.54	11.3%	19.24%
Loss Adjustment - Energy			0.58	4	ŀ	0.53	-0.06	(9.9)%	1.90%
Fixed Rate Riders Volumetric Rate Riders			0.00	4	ŀ	0.03	0.03	0.0%	0.11%
			-0.21			-0.45	-0.24	114.3%	-1.63%
Total: Distribution With Deferrals Retail Transmission			5.15			5.43	0.27	5.3%	19.63%
			1.80			1.86	0.06	3.3%	6.73%
Sub-Total: Delivery (Distribution and Retail Transmission)			6.95			7.29	0.33	4.8%	26.35%
Regulatory			1.31	4		1.30	-0.01	(0.8)%	4.70%
			16.71	4		16.70	-0.00	(0.0)%	60.41%
Debt Retirement Charge (DRC)			1.05	4		1.05	0.00	0.0%	3.80%
HST	_		3.38			3.42	0.04	1.2%	12.37%
Total Bill Before Adjustments			29.40			29.76	0.36	1.2%	107.63%
Ontario Rebate for Electricity Consumers	26.02	-8%	-2.08	26.34	-8%	-2.11	-0.03	1.4%	-7.63%
Total Bill After Adjustments			27.32			27.65	0.33	1.2%	100.00%
	T	CURRENT RATE	CHARGE		PROPOSED RATE	CHARGE	Change	Change	% of Total
Unmetered Scattered Load	Volume	S	S S S S S S S S S S S S S S S S S S S	Volume	FROFOSED RATE	S S S S S S S S S S S S S S S S S S S	Change \$	Change %	Bill
Service Charge	1	2.08	2.08	1	2.32	2.32	0.24	11.5%	4.46%
Distribution Volumetric Rate	296	0.0180	5.33	296	0.0200	5.92	0.59	11.1%	11.39%
Total: Distribution			7.41			8.24	0.83	11.2%	15.86%
Loss Adjustment - Energy			1.15			1.04	-0.11	(9.9)%	2.00%
Fixed Rate Riders			0.00	1	ſ	0.03	0.03	0.0%	0.06%
			0.00						
Volumetric Rate Riders			-0.41			-0.89	-0.48	117.1%	-1.71%
					•	-0.89 8.42	-0.48 0.27	117.1% 3.3%	-1.71% 16.21%
Volumetric Rate Riders Total: Distribution With Deferrals			-0.41		•				
Volumetric Rate Riders Total: Distribution With Deferrals Retail Transmission			-0.41 8.15			8.42	0.27	3.3%	16.21%
Volumetric Rate Riders Total: Distribution With Deferrals Retail Transmission			-0.41 8.15 3.55			8.42 3.67	0.27 0.12	3.3% 3.4%	16.21% 7.06%
Volumetric Rate Riders Total: Distribution With Deferrals Retail Transmission Sub-Total: Delivery (Distribution and Retail Transmission)			-0.41 8.15 3.55 11.70			8.42 3.67 12.09	0.27 0.12 0.39	3.3% 3.4% 3.3%	16.21% 7.06% 23.27%
Volumetric Rate Riders Total: Distribution With Deferrals Retail Transmission Sub-Total: Delivery (Distribution and Retail Transmission) Regulatory			-0.41 8.15 3.55 11.70 2.33			8.42 3.67 12.09 2.33	0.27 0.12 0.39 0.00	3.3% 3.4% 3.3% 0.0%	16.21% 7.06% 23.27% 4.48%
Volumetric Rate Riders Total: Distribution With Deferrals Retail Transmission Sub-Total: Delivery (Distribution and Retail Transmission) Regulatory Energy			-0.41 8.15 3.55 11.70 2.33 33.00			8.42 3.67 12.09 2.33 33.00 33.00	0.27 0.12 0.39 0.00 0.00	3.3% 3.4% 3.3% 0.0%	16.21% 7.06% 23.27% 4.48% 63.51%
Volumetric Rate Riders Total: Distribution With Deferrals Retail Transmission Sub-Total: Delivery (Distribution and Retail Transmission) Regulatory Energy Debt Retirement Charge (DRC)			-0.41 8.15 3.55 11.70 2.33 33.00 2.07			8.42 3.67 12.09 2.33 33.00 2.07	0.27 0.12 0.39 0.00 0.00 0.00	3.3% 3.4% 3.3% 0.0% 0.0% 0.0%	16.21% 7.06% 23.27% 4.48% 63.51% 3.98%
Volumetric Rate Riders Total: Distribution With Deferrals Retail Transmission Sub-Total: Delivery (Distribution and Retail Transmission) Regulatory Energy Debt Retirement Charge (DRC) HST	49.10	-8%	-0.41 8.15 3.55 11.70 2.33 33.00 2.07 6.38	49.49	-8%	8.42 3.67 12.09 2.33 33.00 2.07 6.43	0.27 0.12 0.39 0.00 0.00 0.00 0.05	3.3% 3.4% 3.3% 0.0% 0.0% 0.0% 0.8%	16.21% 7.06% 23.27% 4.48% 63.51% 3.98% 12.37%

General Service 50 to 4,999 kW	Volume	RATE	CHARGE	Volume	RATE	CHARGE	\$	%	% of Total
Service Charge	1	\$ 157.55	\$ 157.55	1	\$ 157.55	\$ 157.55	0.00	0.0%	Bill 3.28%
Distribution Volumetric Rate	60	2.6298	157.79	60	2.7202	163.21	5.42	3.4%	3.39%
Total: Distribution			315.34			320.76	5.42	1.7%	6.67%
Loss Adjustment - Energy Fixed Rate Riders			<u> </u>	-		101.30 -3.12	-11.80 -3.12	(10.4)% 0.0%	2.11% -0.06%
Volumetric Rate Riders			121.36	-		-54.14	-175.50	(144.6)%	-1.13%
Total: Distribution With Deferrals			549.81			364.80	-185.00	(33.6)%	7.59%
Retail Transmission		1	249.21			256.94	7.73	3.1%	5.34%
Sub-Total: Delivery (Distribution and Retail Transmission)			799.02			621.74	-177.27	-22.2%	12.93% 4.38%
Regulatory Energy			211.38 3,231.59	-		210.68 3,213.60	-0.70 -18.00	(0.3)% (0.6)%	4.38%
Debt Retirement Charge (DRC)			210.00	-		210.00	0.00	0.0%	4.37%
HST			578.76			553.28	-25.48	(4.4)%	11.50%
Total Bill After Adjustments	<u> </u>		5,030.75			4,809.30	-221.45	-4.4%	100.00%
General Service 50 to 4,999 kW	Volume	RATE \$	CHARGE \$	Volume	RATE \$	CHARGE \$	\$	%	% of Total Bill
Service Charge	1	157.55	157.55	1	157.55	157.55	0.00	0.0%	1.99%
Distribution Volumetric Rate Total: Distribution	100	2.6298	262.98	100	2.7202	272.02	9.04 9.04	3.4% 2.1%	3.44% 5.44%
Loss Adjustment - Energy			420.53 188.51			429.57 168.84	-19.67	(10.4)%	5.44% 2.14%
Fixed Rate Riders			0.00	-		-3.12	-3.12	0.0%	-0.04%
Volumetric Rate Riders			202.27			-90.24	-292.51	(144.6)%	-1.14%
Total: Distribution With Deferrals			811.31			505.05	-306.26	(37.7)%	6.39%
Retail Transmission			415.36			428.23	12.87	3.1%	5.42%
Sub-Total: Delivery (Distribution and Retail Transmission) Regulatory			1,226.67 352.14			933.28 350.96	-293.39 -1.18	-23.9% (0.3)%	11.82% 4.44%
Energy			5,386.01	-		5,355.99	-30.02	(0.6)%	67.81%
Debt Retirement Charge (DRC)			350.00	1		350.00	0.00	0.0%	4.43%
HST			950.93			908.73	-42.20	(4.4)%	11.50%
Total Bill After Adjustments			8,265.75			7,898.96	-366.79	-4.4%	100.00%
		RATE	CHARGE	<u> </u>	RATE	CHARGE	1		% of Total
General Service 50 to 4,999 kW	Volume	\$	\$	Volume	\$	\$	\$	%	Bill
Service Charge	1	157.55	157.55	1	157.55	157.55	0.00	0.0%	1.25%
Distribution Volumetric Rate Total: Distribution	200	2.6298	525.96 683.51	200	2.7202	544.04 701.59	18.08 18.08	3.4% 2.6%	4.31% 5.56%
Loss Adjustment - Energy			296.44			265.51	-30.93	(10.4)%	2.10%
Fixed Rate Riders			0.00			-3.12	-3.12	0.0%	-0.02%
Volumetric Rate Riders			404.54			-180.48	-585.02	(144.6)%	-1.43%
Total: Distribution With Deferrals			1,384.49			783.50	-600.99	(43.4)%	6.21%
Retail Transmission			830.72			856.46	25.74	3.1%	6.79%
Sub-Total: Delivery (Distribution and Retail Transmission) Regulatory			2,215.21 553.62			1,639.96 551.77	-575.25 -1.85	-26.0% (0.3)%	13.00% 4.37%
Energy			8,469.59	-		8,422.41	-47.18	(0.6)%	66.76%
Debt Retirement Charge (DRC)			550.38			550.38	0.00	0.0%	4.36%
HST			1,532.54			1,451.39	-81.15	(5.3)%	11.50%
Total Bill After Adjustments			13,321.34			12,615.91	-705.43	-5.3%	100.00%
General Service 50 to 4,999 kW	Volume	RATE \$	CHARGE \$	Volume	RATE \$	CHARGE \$	\$	%	% of Total Bill
Service Charge	1	157.55	157.55	1	157.55	157.55	0.00	0.0%	0.41%
Distribution Volumetric Rate	500	2.6298	1,314.90	500	2.7202	1,360.10	45.20	3.4%	3.51%
Total: Distribution Loss Adjustment - Energy			1,472.45 942.55			1,517.65 844.21	45.20 -98.34	3.1% (10.4)%	3.91% 2.18%
Fixed Rate Riders			0.00	-		-3.12	-98.34	0.0%	-0.01%
Volumetric Rate Riders			1,011.35	1		-451.20	-1,462.55	(144.6)%	-1.16%
Total: Distribution With Deferrals			3,426.35			1,907.54	-1,518.81	(44.3)%	4.92%
Retail Transmission			2,076.80			2,141.15	64.35	3.1%	5.52%
Sub-Total: Delivery (Distribution and Retail Transmission)			5,503.15 1,759.74			4,048.69	-1,454.46	-26.4%	10.44% 4.52%
Regulatory Energy			1,759.74	-		1,753.84 26,779.99	-5.90 -150.02	(0.3)% (0.6)%	4.52% 69.03%
Debt Retirement Charge (DRC)			1,750.00	-		1,750.00	0.00	0.0%	4.51%
HST			4,672.58			4,463.23	-209.35	(4.5)%	11.50%
Total Bill After Adjustments			40,615.48			38,795.75	-1,819.73	-4.5%	100.00%
General Service 50 to 4,999 kW	Volume	RATE	CHARGE	Volume	RATE	CHARGE	\$	%	% of Total Bill
Service Charge	1	\$ 157.55	> 157.55	1	\$ 157.55	> 157.55	0.00	0.0%	0.28%
Distribution Volumetric Rate	666	2.6298	1,751.45	666	2.7202	1,811.65	60.20	3.4%	3.21%
Total: Distribution			1,909.00			1,969.20	60.20	3.2%	3.49%
Loss Adjustment - Energy Fixed Rate Riders			1,382.57 0.00	-		1,238.32	-144.26	(10.4)% 0.0%	2.20% -0.01%
Volumetric Rate Riders			1,347.12	-		-3.12 -601.00	-3.12 -1,948.12	0.0%	-0.01% -1.07%
Total: Distribution With Deferrals			4,638.69			2,603.40	-2,035.30	(43.9)%	4.62%
Retail Transmission			2,766.30			2,852.01	85.71	3.1%	5.06%
Sub-Total: Delivery (Distribution and Retail Transmission)			7,404.99			5,455.41	-1,949.59	-26.3%	9.68%
Regulatory			2,581.16	4		2,572.50	-8.66	(0.3)%	4.56%
Energy Debt Retirement Charge (DRC)			39,502.09	-		39,282.06	-220.02	(0.6)% 0.0%	69.70% 4.55%
Debt Retirement Charge (DRC) HST			2,566.98 6,767.18	-		2,566.98 6,484.00	0.00 -283.18	0.0%	4.55% 11.50%
Total Bill After Adjustments			58,822.40			56,360.95	-2,461.45	(4.2) /8 -4.2%	100.00%
						,	,		

			-	-			-		
General Service 50 to 4,999 kW	Volume	RATE \$	CHARGE \$	Volume	RATE \$	CHARGE \$	\$	%	% of Total Bill
Service Charge	1	157.55	157.55	1	157.55	157.55	0.00	0.0%	0.20%
Distribution Volumetric Rate	1,000	2.6298	2,629.80	1,000	2.7202	2,720.20	90.40	3.4%	3.51%
Total: Distribution			2,787.35			2,877.75	90.40	3.2%	3.72%
Loss Adjustment - Energy			1,885.10			1,688.41	-196.69	(10.4)%	2.18%
Fixed Rate Riders			0.00			-3.12	-3.12	0.0%	0.00%
Volumetric Rate Riders			2,022.70			-902.40	-2,925.10	(144.6)%	-1.17%
Total: Distribution With Deferrals			6,695.15			3,660.64	-3,034.51	(45.3)%	4.73%
Retail Transmission			4,153.60			4,282.30	128.70	3.1%	5.53%
Sub-Total: Delivery (Distribution and Retail Transmission)			10,848.75			7,942.94	-2,905.81	-26.8%	10.26%
Regulatory			3,519.25			3,507.43	-11.82	(0.3)%	4.53%
Energy			53,860.00			53,560.00	-300.00	(0.6)%	69.18%
Debt Retirement Charge (DRC)			3,500.00			3,500.00	0.00	0.0%	4.52%
HST			9,324.64			8,906.35	-418.29	(4.5)%	11.50%
Total Bill After Adjustments			81,052.64			77,416.72	-3,635.92	-4.5%	100.00%
General Service 50 to 4,999 kW	Volume	RATE \$	CHARGE \$	Volume	RATE \$	CHARGE \$	\$	%	% of Total Bill
Service Charge	1	157.55	157.55	1	157.55	157.55	0.00	0.0%	0.10%
Distribution Volumetric Rate	2,000	2.6298	5,259.60	2,000	2.7202	5,440.40	180.80	3.4%	3.52%
Total: Distribution			5,417.15			5,597.95	180.80	3.3%	3.62%
Loss Adjustment - Energy			3,770.20			3,376.82	-393.38	(10.4)%	2.18%
Fixed Rate Riders			0.00			-3.12	-3.12	0.0%	0.00%
Volumetric Rate Riders			4,045.40			-1,804.80	-5,850.20	(144.6)%	-1.17%
Total: Distribution With Deferrals			13,232.75			7,166.85	-6,065.90	(45.8)%	4.63%
Retail Transmission			8,307.20			8,564.60	257.40	3.1%	5.54%
Sub-Total: Delivery (Distribution and Retail Transmission)			21,539.95			15,731.45	-5,808.50	-27.0%	10.17%
Regulatory			7,038.25			7,014.62	-23.63	(0.3)%	4.54%
Energy			107,720.00			107,120.01	-599.99	(0.6)%	69.26%
Debt Retirement Charge (DRC)			7,000.00			7,000.00	0.00	0.0%	4.53%
HST			18,628.77			17,792.59	-836.18	(4.5)%	11.50%
Total Bill After Adjustments			161,926.97			154,658.67	-7,268.30	-4.5%	100.00%
		DATE	CHARCE			CHARGE		1	% of Total
General Service 50 to 4,999 kW	Volume	RATE \$	CHARGE \$	Volume	RATE \$	CHARGE \$	\$	%	% of Total Bill
Service Charge	1	157.55	157.55	1	¥ 157.55	157.55	0.00	0.0%	0.06%
Distribution Volumetric Rate	3,500	2.6298	9,204.30	3,500	2.7202	9,520.70	316.40	3.4%	3.52%
Total: Distribution			9,361.85			9,678.25	316.40	3.4%	3.58%
Loss Adjustment - Energy			6,597.85			5,909.44	-688.41	(10.4)%	2.18%
Fixed Rate Riders			0.00			-3.12	-3.12	0.0%	0.00%
Volumetric Rate Riders			7,079.45			-3,158.40	-10,237.85	(144.6)%	-1.17%
Total: Distribution With Deferrals			23,039.15			12,426.17	-10,612.98	(46.1)%	4.59%
Retail Transmission			14,537.60			14,988.05	450.45	3.1%	5.54%
Sub-Total: Delivery (Distribution and Retail Transmission)			37,576.75			27,414.22	-10,162.53	-27.0%	10.13%
Regulatory			12,316.74			12,275.38	-41.36	(0.3)%	4.54%
Energy			188,510.01	-		187,460.00	-1,050.01	(0.6)%	69.30%
Debt Retirement Charge (DRC)			12,250.00	-		12,250.00	0.00	0.0%	4.53%
HST			32,584.96	-		31,121.95	-1,463.01	(4.5)%	4.55%
Total Bill After Adjustments			283,238.46			270,521.55	-1,463.01 -12,716.91	(4.5)%	100.00%
Total Dill Alter Aujustillenis			203,230.40			210,521.55	-12,710.91	-4.3%	100.00%

General Service 50 to 4,999 kW (CoGene	Volume	RATE	CHARGE	Volume	RATE	CHARGE	\$	%	% of Total
	1	\$ 2523.99	\$ 2523.99	1	\$ 2150.92	\$ 2150.92	-373.07		Bill 4.56%
Service Charge Distribution Volumetric Rate	1,372	4.4090	6,049.15	1,372	3.7573	5,155.02	-373.07 -894.13	(14.8)% (14.8)%	4.56%
Total: Distribution	1,372	4.4090	8,573.14	1,372	3.7573	7,305.94	-1,267.20	(14.8)%	15.50%
Loss Adjustment - Energy			801.43			717.81	-83.62	(14.8)%	1.52%
Fixed Rate Riders			0.00	-		-9.56	-9.56	0.0%	-0.02%
Volumetric Rate Riders			-59.81			-9.58	-676.13	1130.5%	-0.02%
Total: Distribution With Deferrals			9,314.76			7,278.25	-2,036.51	(21.9)%	-1.36%
Retail Transmission			8,419.82			8,680.09	260.27	3.1%	18.42%
Sub-Total: Delivery (Distribution and Retail Transmission)			17,734.58			15,958.34	-1,776.24	-10.0%	33.86%
Regulatory			1,496.31			1,491.29	-5.02	(0.3)%	3.16%
Energy			22,898.01			22,770.47	-127.54	(0.6)%	48.31%
Debt Retirement Charge (DRC)			1,487.99	-		1,487.99	0.00	0.0%	40.31 <i>%</i> 3.16%
HST			5,670.20	-		5,422.05	-248.15	(4.4)%	11.50%
Total Bill After Adjustments			49,287.09			47,130.14	-248.15 -2,156.95	(4.4) / ₀	100.00%
			45,207.05			47,130.14	-2,150.95	-4.4 /0	100.00 /8
Conorol Service 50 to 4 000 kW (CoCond		RATE	CHARGE		RATE	CHARGE	<u>,</u>	<i></i>	% of Total
General Service 50 to 4,999 kW (CoGene	Volume	\$	\$	Volume	\$	\$	\$	%	Bill
Service Charge	1	2523.99	2523.99	1	2150.92	2150.92	-373.07	(14.8)%	0.75%
Distribution Volumetric Rate	3,500	4.4090	15,431.50	3,500	3.7573	13,150.55	-2,280.95	(14.8)%	4.59%
Total: Distribution			17,955.49			15,301.47	-2,654.02	(14.8)%	5.34%
Loss Adjustment - Energy			6,597.85			5,909.44	-688.41	(10.4)%	2.06%
Fixed Rate Riders			0.00			-9.56	-9.56	0.0%	0.00%
Volumetric Rate Riders			-152.60			-1,877.40	-1,724.80	1130.3%	-0.66%
Total: Distribution With Deferrals			24,400.74			19,323.95	-5,076.79	(20.8)%	6.75%
Retail Transmission			21,479.15			22,143.10	663.95	3.1%	7.73%
Sub-Total: Delivery (Distribution and Retail Transmission)			45,879.89			41,467.05	-4,412.84	-9.6%	14.48%
Regulatory			12,316.74			12,275.38	-41.36	(0.3)%	4.29%
Energy			188,510.01			187,460.00	-1,050.01	(0.6)%	65.45%
Debt Retirement Charge (DRC)			12,250.00			12,250.00	0.00	0.0%	4.28%
HST			33,664.36			32,948.82	-715.54	(2.1)%	11.50%

				T				-	
Large Use	Volume	RATE \$	CHARGE \$	Volume	RATE \$	CHARGE \$	\$	%	% of Total Bill
Service Charge	1	20286.64	20286.64	1	20286.64	20286.64	0.00	0.0%	1.87%
Distribution Volumetric Rate	13,302	2.2003	29,268.39	13,302	2.2638	30,113.07	844.68	2.9%	2.77%
Total: Distribution			49,555.03			50,399.71	844.68	1.7%	4.63%
Loss Adjustment - Energy			18,311.67			15,787.12	-2,524.54	(13.8)%	1.45%
Fixed Rate Riders			0.00			-345.50	-345.50	0.0%	-0.03%
Volumetric Rate Riders			-8,555.85			-21,139.54	-12,583.69	147.1%	-1.94%
Total: Distribution With Deferrals			59,310.85			44,701.79	-14,609.05	(24.6)%	4.11%
Retail Transmission			74,557.71			76,954.73	2,397.02	3.2%	7.08%
Sub-Total: Delivery (Distribution and Retail Transmission)			133,868.56			121,656.52	-12,212.03	-9.1%	11.19%
Regulatory			48,146.19			47,986.82	-159.37	(0.3)%	4.41%
Energy			744,376.66			744,376.67	0.00	0.0%	68.45%
Debt Retirement Charge (DRC)			48,372.04			48,372.04	0.00	0.0%	4.45%
HST			126,719.25			125,110.97	-1,608.28	(1.3)%	11.50%
Total Bill After Adjustments			1,101,482.70			1,087,503.02	-13,979.68	-1.3%	100.00%
Large Use	Volume	RATE \$	CHARGE \$	Volume	RATE \$	CHARGE \$	\$	%	% of Total Bill
Service Charge	1	20286.64	20286.64	1	20286.64	20286.64	0.00	0.0%	1.43%
Distribution Volumetric Rate	18,000	2.2003	39,605.40	18,000	2.2638	40,748.40	1,143.00	2.9%	2.88%
Total: Distribution			59,892.04			61,035.04	1,143.00	1.9%	4.31%
Loss Adjustment - Energy			23,849.21			20,561.23	-3,287.98	(13.8)%	1.45%
Fixed Rate Riders			0.00			-345.50	-345.50	0.0%	-0.02%
Volumetric Rate Riders			-11,577.60			-28,605.60	-17,028.00	147.1%	-2.02%
Total: Distribution With Deferrals			72,163.65			52,645.17	-19,518.48	(27.0)%	3.72%
Retail Transmission			100,890.00			104,133.60	3,243.60	3.2%	7.36%
Sub-Total: Delivery (Distribution and Retail Transmission)			173,053.65			156,778.77	-16,274.88	-9.4%	11.08%
Regulatory			62,705.77			62,498.21	-207.56	(0.3)%	4.42%
Energy			969,479.99			969,480.00	0.01	0.0%	68.54%
Debt Retirement Charge (DRC)			63,000.00			63,000.00	0.00	0.0%	4.45%
HST			164,871.12			162,728.41	-2,142.71	(1.3)%	11.50%
Total Bill After Adjustments			1,433,110.53			1,414,485.39	-18,625.14	-1.3%	100.00%

							1		
Street Lighting	Volume	RATE \$	CHARGE \$	Volume	RATE \$	CHARGE \$	\$	%	% of Total Bill
Service Charge	1	1.64	1.64	1	1.64	1.64	0.00	0.0%	16.25%
Distribution Volumetric Rate	0	8.5143	1.08	0	8.2073	1.04	-0.04	(3.7)%	10.31%
Total: Distribution			2.72			2.68	-0.04	(1.5)%	26.56%
Loss Adjustment - Energy			0.17			0.15	-0.02	(10.4)%	1.51%
Fixed Rate Riders			0.00			0.04	0.04	0.0%	0.40%
Volumetric Rate Riders			-0.06			-0.15	-0.09	150.0%	-1.49%
Total: Distribution With Deferrals			2.83			2.72	-0.11	(3.8)%	26.99%
Retail Transmission			0.47			0.47	0.00	0.0%	4.66%
Sub-Total: Delivery (Distribution and Retail Transmission)			3.30			3.19	-0.11	-3.3%	31.64%
Regulatory			0.57			0.57	0.00	0.0%	5.65%
Energy			4.88			4.85	-0.03	(0.7)%	48.04%
Debt Retirement Charge (DRC)			0.32			0.32	0.00	0.0%	3.17%
HST			1.18			1.16	-0.02	(1.7)%	11.50%
Total Bill After Adjustments			10.25			10.09	-0.16	-1.6%	100.00%
Street Lighting	Volume	RATE \$	CHARGE \$	Volume	RATE \$	CHARGE \$	\$	%	% of Total Bill
Service Charge	1	1.64	1.64	1	1.64	1.64	0.00	0.0%	4.63%
Distribution Volumetric Rate	1	8.5143	8.51	1	8.2073	8.21	-0.30	(3.5)%	23.16%
Total: Distribution			10.15			9.85	-0.30	(3.0)%	27.79%
Loss Adjustment - Energy			0.57			0.51	-0.06	(10.4)%	1.43%
Fixed Rate Riders			0.00			0.04	0.04	0.0%	0.11%
Volumetric Rate Riders			1.83			-1.22	-3.05	(166.7)%	-3.44%
Total: Distribution With Deferrals			12.55			9.18	-3.37	(26.9)%	25.89%
Retail Transmission			3.66			3.77	0.11	3.0%	10.63%
Sub-Total: Delivery (Distribution and Retail Transmission)			16.21			12.95	-3.26	-20.1%	36.52%
Regulatory			1.31			1.30	-0.01	(0.8)%	3.67%
Energy			16.16			16.07	-0.09	(0.6)%	45.34%
Data Datizament Charge (DDC)			1.05	1		1.05	0.00	0.0%	2.96%
Debt Retirement Charge (DRC)			1100						
HST			4.51			4.08	-0.43	(9.5)%	11.51%

Sentinel Lighting	Volume	RATE \$	CHARGE \$	Volume	RATE \$	CHARGE \$	\$	%	% of Total Bill
Service Charge	1	3.48	3.48	1	4.62	4.62	1.14	32.8%	18.76%
Distribution Volumetric Rate	0	11.4837	3.05	0	15.2176	4.04	0.99	32.5%	16.40%
Total: Distribution			6.53			8.66	2.13	32.6%	35.16%
Loss Adjustment - Energy			0.37			0.33	-0.04	(10.4)%	1.35%
Fixed Rate Riders			0.00			0.03	0.03	0.0%	0.12%
Volumetric Rate Riders			-0.13			-0.37	-0.24	184.6%	-1.50%
Total: Distribution With Deferrals			6.77			8.65	1.88	27.8%	35.13%
Retail Transmission			0.98			1.00	0.02	2.0%	4.06%
Sub-Total: Delivery (Distribution and Retail Transmission)			7.75			9.65	1.90	24.5%	39.19%
Regulatory			0.94			0.93	-0.01	(1.1)%	3.78%
Energy			10.58			10.53	-0.05	(0.5)%	42.75%
Debt Retirement Charge (DRC)			0.69			0.69	0.00	0.0%	2.80%
HST			2.59		Ī	2.83	0.24	9.3%	11.49%
Total Bill After Adjustments			22.55			24.63	2.08	9.2%	100.00%
Sentinel Lighting	Volume	RATE \$	CHARGE \$	Volume	RATE \$	CHARGE \$	\$	%	% of Total Bill
Service Charge	1	3.48	3.48	1	4.62	4.62	1.14	32.8%	9.93%
Distribution Volumetric Rate	1	11.4837	11.48	1	15.2176	15.22	3.74	32.6%	32.71%
Total: Distribution			14.96			19.84	4.88	32.6%	42.64%
Loss Adjustment - Energy			0.57			0.51	-0.06	(10.4)%	1.09%
Fixed Rate Riders			0.00			0.03	0.03	0.0%	0.06%
Values atria Data Didara			1.90			-1.40	-3.30	(173.7)%	-3.01%
Volumetric Rate Riders						18.98	1.55	8.9%	40.78%
			17.43			10.90			
Total: Distribution With Deferrals			17.43 3.66			3.78	0.12	3.3%	8.12%
Total: Distribution With Deferrals Retail Transmission								3.3% 7.9%	8.12% 48.91%
Total: Distribution With Deferrals Retail Transmission Sub-Total: Delivery (Distribution and Retail Transmission)			3.66			3.78	0.12		
Total: Distribution With Deferrals Retail Transmission Sub-Total: Delivery (Distribution and Retail Transmission) Regulatory Energy			3.66 21.09			3.78 22.76	0.12 1.67	7.9%	48.91%
Total: Distribution With Deferrals Retail Transmission Sub-Total: Delivery (Distribution and Retail Transmission) Regulatory Energy			3.66 21.09 1.31	-		3.78 22.76 1.30	0.12 1.67 -0.01	7.9% (0.8)%	48.91% 2.79%
Total: Distribution With Deferrals Retail Transmission Sub-Total: Delivery (Distribution and Retail Transmission) Regulatory			3.66 21.09 1.31 16.16			3.78 22.76 1.30 16.07	0.12 1.67 -0.01 -0.09	7.9% (0.8)% (0.6)%	48.91% 2.79% 34.54%



File Number:EB-2016-0091

Tab:1Schedule:1

Date Filed:February 9, 2017

Attachment 4 of 6

2016 and 2017 Fixed Asset Continuity Schedule

Accounting Standard MIFRS

								·					
	•	r			Cost	1				ccumulated Depre	eciation	•	
CCA	OEB		Opening	Transfers from					Transfers from Reg				
Class ²	Account ³	Description ³	Balance	Reg Deferrals	Additions ⁴	Disposals ⁶	Closing Balance	Opening Balance	Deferrals	Additions	Disposals ⁶	Closing Balance	Net Book Value
CEC	1610	Intangible Wholesale Meters	\$ 1,293,406	\$-	\$-	\$-	\$ 1,293,406	-\$ 294,105	\$\$	43,096	\$-	-\$ 337,201	\$ 956,206
10	1611	Computer Software (Formally known as											
12	1611	Account 1925)	\$ 25,875,825	\$-	\$ 4,818,255	-\$ 6,992,164	\$ 23,701,916	-\$ 12,763,442	\$\$	5,429,694	\$ 6,992,164	-\$ 11,200,972	\$ 12,500,943
050	4040	Land Rights (Formally known as Account											
CEC	1612	1906)	\$ 414,759	\$-	\$ 14,001	\$-	\$ 428,760	-\$ 215,730	\$\$	18,909	\$-	-\$ 234,639	\$ 194,121
n/a	1805	Land	\$ 385,690	\$-	\$-	\$-	\$ 385,690	\$-	\$ - \$; -	\$-	\$-	\$ 385,690
47	1808	Buildings	\$ 1,128,336	\$-	\$ 4,652	\$-	\$ 1,132,988	-\$ 735,645	\$\$	11,129	\$-	-\$ 746,774	\$ 386,213
n/a	1810	Leasehold Improvements	\$-	\$-	\$-	\$-	\$-	\$-	\$ - \$	-	\$-	\$-	\$-
n/a	1815	Transformer Station Equipment >50 kV	\$-	\$-	\$ -	\$-	\$-	\$-	\$ - \$	-	\$-	\$-	\$-
47	1820	Distribution Station Equipment <50 kV	\$ 16,270,145	\$-	\$ 190,753	-\$ 100,421	\$ 16,360,477	-\$ 7,098,142	\$\$	283,497	\$ 100,421	-\$ 7,281,218	\$ 9,079,259
n/a	1825	Storage Battery Equipment	\$-	\$-	\$ -	\$-	\$-	\$-	\$ - \$; -	\$-	\$-	\$-
47	1830	Poles, Towers & Fixtures	\$ 43,125,558	\$-	\$ 2,096,643	\$-	\$ 45,222,201	-\$ 20,372,416	\$\$	684,999	\$-	-\$ 21,057,414	\$ 24,164,787
47	1835	Overhead Conductors & Devices	\$ 61,194,389	\$-	\$ 3,112,474	\$-	\$ 64,306,862	-\$ 24,114,383	\$\$	963,366	\$-	-\$ 25,077,749	\$ 39,229,114
47	1840	Underground Conduit	\$ 43,296,851	\$ -	\$ 5,626,559		\$ 48,923,410	-\$ 10,597,956		,	\$ -	-\$ 11,295,364	\$ 37,628,046
47	1845	Underground Conductors & Devices	\$ 90,803,781		\$ 5,748,320			-\$ 42,149,108		,	\$ 3,505,306		
47	1850	Line Transformers	\$ 89,220,013		\$ 4,468,105		\$ 93,688,118	-\$ 34,862,679				-\$ 37,029,875	\$ 56,658,243
47	1855	Services (Overhead & Underground)	. , ,	\$ -	\$ 3,139,188		\$ 32,598,408	-\$ 9,181,004	\$\$			-\$ 9,846,285	\$ 22,752,122
8	1860	Meters	\$ 26,831,646	<u>+</u> \$ -	\$ 1,648,543		\$ 28,480,190	-\$ 10,377,857	\$\$,	\$-	-\$ 11,933,553	\$ 16,546,637
n/a	1905	Land	\$ -	<u>\$</u> -	\$ -	\$-	\$ -	\$ -	\$ - \$	-	\$-	\$ -	\$ -
1		Buildings & Fixtures	\$ 23,396,955	\$ -	\$ 1,445,649	Ψ	\$ 22,568,672	-\$ 11,679,716	\$\$	948,624	\$ 2,273,932	-\$ 10,354,408	\$ 12,214,264
n/a	1910	Leasehold Improvements	\$ -	\$ -	\$ -	\$ -	\$ -	\$ -	\$-\$		\$ -	\$ -	\$ -
8	1915	Office Furniture & Equipment (5 years)	¢ \$520,905	<u>\$</u> -	\$ 264,806	Ψ	\$ 651,484	-\$ 261,650	\$\$		\$ 134,227	Ψ	\$
50	1920	Computer Equipment - Hardware	\$ 2,523,106	Ψ	\$ 639,870			-\$ 1,399,030	\$\$,	\$ 1,427,608		\$ 961,919
10 & 38	1920	Transportation Equipment	\$ 12,813,264	<u>\$</u> -	\$ 1,002,003	. , ,		-\$ 7,254,516		,	\$ 1,033,123		\$ 5,697,589
8		Stores Equipment	\$ 267,598	Ψ	\$ 135,718			-\$ 259,681					
8	1935	Tools, Shop & Garage Equipment	\$ 941,130	•	\$ 114,266			-\$ 466,399	<u> </u>			-\$ 464,055	\$ 467,549
8	1945	Measurement & Testing Equipment	\$ 516,606	-	\$ 278,335		. ,	-\$ 73,712		,		. ,	\$ 646,733
38	1945	Power Operated Equipment	\$ 1,032,283	<u>ф</u>	-\$ 3,500		\$ 1,028,783	-\$ 530,978	<u> </u>		\$ 11,010	-\$ 652,265	\$ 376,519
<u> </u>	1950	Communications Equipment	\$ 4,064,185	φ - ¢	\$ 4,522	5 -	\$ 4,068,707	-\$ 1,353,714	<u> </u>		ዓ - ድ	-\$ 052,205	\$ 2,462,363
0			\$ 4,004,185	φ - Φ	φ 4,522 ¢	Ψ •	\$ 4,008,707	-\$ 1,353,714	<u> </u>	,	3 - \$ -		\$ 2,402,303 \$ 3,492
8	1960	Miscellaneous Equipment	ф 4,039	р -	- -	\$ -	<u></u> ቅ 4,039	- ə 42	<u> </u>	505	р -	-\$ 547	৯ <u>3,49</u> 2
n/a	1970	Load Management Controls Customer	¢	<u></u>	¢	¢	¢	¢	ф ф		<u>ሱ</u>	¢	<u></u>
		Premises	\$ -	\$ -	\$ -	\$ -	<u></u> р -	Ъ -	\$ - \$, -	Ъ -	\$ -	Ъ -
n/a	1975	Load Management Controls Utility Premises	۴	Φ.	¢	•		•	•		۴	•	A
	1000	, , , , , , , , , , , , , , , , , , ,		<u>\$</u> -	\$ -	\$ - \$ 10.015	\$ -	\$ -	<u>\$</u> -\$	-	\$ -	\$ -	5 - € 0.000 0.11
47	1980	System Supervisor Equipment	\$ 3,385,233		\$ 661,437	*	\$ 4,036,655	-\$ 963,629	<u>\$</u> \$	213,199	\$ 10,015	A	\$ 2,869,841
n/a		Miscellaneous Fixed Assets	> -	<u>\$</u> -	\$ -	<u>\$</u> -	ъ -	<u>\$</u> -	<u>></u> -\$	-	> -		⇒ -
n/a		Other Tangible Property	> -	<u>\$</u> -	<u>\$</u> -	<u>\$</u> -	> -	\$ -	<u>\$</u> -\$		> -	5 -	⇒ -
47	1995	Contributions & Grants	-\$ 39,262,043		<u>\$</u> -	<u>\$</u> -	-\$ 39,262,043	\$ 10,415,752		,		\$ 11,315,453	-\$ 27,946,590
43.2	2075	Renewable Generation	\$ 2,263,985		\$ 199,119		\$ 2,463,104	-\$ 427,853				-\$ 549,352	
47	2440	Deferred Revenue ⁵	-\$ 5,659,243	\$-	-\$ 3,313,477	\$-	-\$ 8,972,720	\$ 99,531	\$-\$	172,620	\$-	\$ 272,151	-\$ 8,700,569
	ļ												
		Sub-Total	\$ 436,107,621	<u>\$</u> -	\$ 32,296,242	-\$ 15,716,525	\$ 452,687,339	-\$ 186,918,104	<u>\$</u> \$	18,459,421	\$ 15,710,163	-\$ 189,667,362	\$ 263,019,976
		Less Socialized Renewable Energy											
		Generation Investments (input as negative)											
			\$-	\$ -	\$ -	\$-	\$-	\$-	\$-\$	-	\$-	\$-	\$-
43.2		Less Other Non Rate-Regulated Utility											
10.2	2075	Assets (input as negative)	-\$ 2,263,985		-\$ 199,119		-\$ 2,463,104	\$ 427,853		,		\$ 549,352	
		Total PP&E	\$ 433,843,637		\$ 32,097,123		\$ 450,224,234	-\$ 186,490,251	\$\$	18,337,922	\$ 15,710,163	-\$ 189,118,010	\$ 261,106,224
		Depreciation Expense adj. from gain or loss	on the retiremen	t of assets (pool of	like assets), if ap	plicable ⁶							
		Total							-\$	18,337,922			
B	•												

10	1930	Transportation
38	1950	Power Operated Equipment
47	2440	Deferred Revenue
	1576	IFRS-GAAP PP&E Transitional Amounts

Notes:

- of historical actuals, in addition to Bridge Year and Test Year forecasts.
- classes from those shown in the table, an explanation should be provided. (also see note 3).
- 3 The table may need to be customized for a utility's asset categories or for any new asset accounts announced or authorized by the Board.
- 4 The additions in column (E) must not include construction work in progress (CWIP).
- 5 Effective on the date of IFRS adoption, customer contributions will no longer be recorded in Account 1995 Contributions & Grants, but will be recorded in Account 2440, Deferred Revenues. 6
- in a pool of like assets as a charge or credit to income, for reporting and rate application filings, the distributor shall reclassify such gains and losses as depreciation expense, and disclose the amount separately.

File Number:	EB-2016-0091
Exhibit:	
Tab:	
Schedule:	
Page:	
Date:	1/19/2017

Appendix 2-BA Fixed Asset Continuity Schedule ¹

Year 2016

Less: Fully Allocated Depreciation		
Transportation	-\$	856,799
Power Operated Equipment	-\$	121,287
Deferred Revenue	\$	172,620
CGAAP - IFRS Amortization	\$	117,981
Net Depreciation	-\$	17,650,436

1 Tables in the format outlined above covering all fixed asset accounts should be submitted for the Test Year, Bridge Year and all relevant historical years. At a minimum, the applicant must provide data for the earlier of: 1) all historical years back to its last rebasing; or 2) at least three years

2 The "CCA Class" for fixed assets should agree with the CCA Class used for tax purposes in Tax Returns. Fixed Assets sub-components may be used where the underlying asset components are classified under multiple CCA Classes for tax purposes. If an applicant uses any different

The applicant must ensure that all asset disposals have been clearly identified in the Chapter 2 Appendices for all historic, bridge and test years. Where a distributor for general financial reporting purposes under IFRS has accounted for the amount of gain or loss on the retirement of assets

Accounting Standard MIFRS

						2011							_
					Cost				A	ccumulated Depre	eciation		
CCA	OEB		Opening	Transfers from					Transfers from Reg				
Class ²	Account ³	Description ³	Balance	Reg Deferrals	Additions ⁴	Disposals ⁶	Closing Balance	Opening Balance	Deferrals	Additions	Disposals ⁶	Closing Balance	Net Book Value
CEC	1610	Intangible Wholesale Meters	\$ 1,293,406	\$ -	\$-\$; -	\$ 1,293,406	-\$ 337,201	\$	\$ 43,096	\$-	-\$ 380,297	\$ 913,110
10	1011	Computer Software (Formally known as											
12	1611	Account 1925)	\$ 23,701,916	\$ 401,104	\$ 3,652,000 -\$	5,778,431	\$ 21,976,588	-\$ 11,200,972	-\$ 173,901 -\$	\$ 4,913,072	\$ 5,778,431	-\$ 10,509,514	\$ 11,467,074
CEC	1612	Land Rights (Formally known as Account											
CEC	1012	1906)	\$ 428,760	\$-	\$ - \$	-	\$ 428,760	-\$ 234,639	\$	\$ 19,275	\$-	-\$ 253,914	\$ 174,846
n/a	1805	Land	\$ 385,690	•	\$-\$		\$ 385,690	\$ -	\$-	•	\$-	\$-	\$ 385,690
47	1808	Buildings	\$ 1,132,988	\$-	\$ 42,000 \$	-	\$ 1,174,988	-\$ 746,774	\$;	\$ 11,435	\$-	-\$ 758,209	\$ 416,778
n/a	1810	Leasehold Improvements	\$ -	\$ -	\$ - \$	-	\$ -	\$ -	\$ -	F	\$ -	\$-	\$ -
n/a	1815	Transformer Station Equipment >50 kV	\$ -	\$ -	\$ - \$	-	\$ -	\$ -	\$ -	r	\$ -	\$ -	\$ -
47	1820	Distribution Station Equipment <50 kV	\$ 16,360,477	\$ -	\$ 114,200 \$	-	\$ 16,474,677	-\$ 7,281,218	\$,	\$ -	-\$ 7,569,496	\$ 8,905,181
n/a	1825	Storage Battery Equipment	\$-	<u>\$</u> -	\$ - \$	-	\$-	\$ -	\$ - 3		\$-	\$-	\$-
47	1830	Poles, Towers & Fixtures	\$ 45,222,201	<u>\$</u> -	\$ 2,186,200 \$		\$ 47,408,401	-\$ 21,057,414	\$	F,	<u>\$</u> -	-\$ 21,791,117	\$ 25,617,284
47	1835	Overhead Conductors & Devices	\$ 64,306,862	· · · · · · · · · · · · · · · · · · ·	\$ 3,499,600 \$		\$ 67,806,462	-\$ 25,077,749		, ,		-\$ 26,111,903	\$ 41,694,560
47	1840	Underground Conduit	\$ 48,923,410	•	\$ 4,309,500 -\$			-\$ 11,295,364		. ,	\$ 8,957		. , ,
47	1845	Underground Conductors & Devices	\$ 93,046,796		\$ 5,514,400 -\$			-\$ 42,025,916		, , ,	\$ 3,757,474		\$ 53,143,913
47	1850	Line Transformers	\$ 93,688,118	. ,				-\$ 37,029,875					\$ 58,626,429
47	1855	Services (Overhead & Underground)	\$ 32,598,408	<u>\$</u> -	\$ 1,591,100 \$		\$ 34,189,508	-\$ 9,846,285	\$, ,		-\$ 10,577,320	\$ 23,612,187
8	1860	Meters	\$ 28,480,190	<u>\$</u> -	\$ 1,108,500 -\$		\$ 29,135,486	-\$ 11,933,553	\$, ,	\$ 453,204 \$ -	-\$ 13,125,520	\$ 16,009,966
n/a	1905	Land Buildings & Fixtures	<u> </u>	<u> </u>	\$-\$ \$867,400-\$	<u> </u>	\$	<u></u>	\$ - 5	F	<u> </u>	<u> </u>	<u> </u>
n/o	1908 1910	Leasehold Improvements	\$ 22,308,072 \$ -	- -	\$ 007,400 -3 \$ - \$	308,990	\$ 23,077,076 ¢	-\$ 10,354,408 ¢	\$ \$-		\$	-\$ 10,762,609 \$ -	ቅ 1∠,314,400 ድ
n/a 8	1910		<u>→</u> - \$651,484	Ŧ	<u> </u>	,,,,,,,,	<u> </u>	-\$ 239,892	<u>→</u> \$:		Ŷ	Ψ	<u> </u>
50	1915	Computer Equipment - Hardware	\$ 1,735,368	•	\$ 295,100 -\$,		-\$ 239,892		· ,	. ,		\$ 678,762
10 & 38	1920	Transportation Equipment	\$ 12,775,781		\$ 920,900 -\$			-\$ 7,078,192					
8	1935		\$ 304,757	•	\$ 15,000 -\$			-\$ 165,495					\$ 135,050
8	1933		\$ 931,604	•	\$ 154,100 -\$,	· · · · · · · · · · · · · · · · · · ·	-\$ 464,055		. ,	. ,		\$ 501,312
8	1945		\$ 783,926	· · · · · · · · · · · · · · · · · · ·	\$ 150,000 \$,	\$ 933,926	-\$ 137,193	-	· ,		-\$ 244,566	\$ 689,360
38	1950	Power Operated Equipment	\$ 1,028,783		\$ 175,000 -\$		\$ 1,103,479	-\$ 652,265					\$ 421,082
8	1955	Communications Equipment	\$ 4,068,707		\$ 747,300 \$		\$ 4,816,007	-\$ 1,606,344		,		-\$ 1,879,697	\$ 2,936,310
8	1960	Miscellaneous Equipment	\$ 4,039	<u>\$</u> -	\$ - \$	-	\$ 4,039	-\$ 547				-\$ 1,052	\$ 2,987
		Load Management Controls Customer	ф 1,000	<u> </u>	ф (4	, 	ф <u>1,000</u>	φ 011	•			¢ 1,002	¢,001
n/a	1970	Premises	\$-	\$ -	\$ - \$	-	\$-	\$ -	\$ - 3	- 8	\$-	\$ -	\$-
,			· •	•			· ·	•		r	*	· ·	+
n/a	1975	Load Management Controls Utility Premises	\$-	\$-	\$ - \$	-	\$-	\$ -	\$ - 3	- B	\$-	\$-	\$-
47	1980	System Supervisor Equipment	\$ 4,036,655	\$ -	\$ 299,600 -\$	32,509	\$ 4,303,746	-\$ 1,166,813	\$	\$	\$ 32,509	-\$ 1,379,567	\$ 2,924,179
n/a	1985	Miscellaneous Fixed Assets	\$ -		\$ - \$		\$ -	\$ -	\$ - :		\$ -	\$ -	\$ -
n/a	1990	Other Tangible Property	\$-	•	\$-\$; -	\$-	\$ -	\$ - ;		\$ -	\$ -	\$-
47	1995	Contributions & Grants	-\$ 39,262,043	\$-	\$-\$; -	-\$ 39,262,043	\$ 11,315,453		\$ 899,701		\$ 12,215,154	-\$ 27,046,889
43.2	2075	Renewable Generation	\$ 2,463,104	\$ -	\$-\$; -	\$ 2,463,104	-\$ 549,352	\$	\$ 123,159	\$-	-\$ 672,511	\$ 1,790,593
47	2440	Deferred Revenue ⁵	-\$ 8,972,720	\$ -	-\$ 3,101,000 \$; -	-\$ 12,073,720	\$ 272,151	\$ -	\$ 263,081	\$-	\$ 535,232	-\$ 11,538,488
												· · · · ·	
		Sub-Total	\$ 452,687,339	\$ 423,643	\$ 26,999,300 -\$	5 12,170,015	\$ 467,940,267	-\$ 189,667,362	-\$ 178,785 -	18,185,886	\$ 12,164,791	-\$ 195,867,242	\$ 272,073,025
		Less Socialized Renewable Energy											
		Generation Investments (input as negative)											
			\$-	\$ -	\$	-	\$-	\$ -	\$-	\$	\$-	\$-	\$-
43.2		Less Other Non Rate-Regulated Utility											
10.2	2075		-\$ 2,463,104		\$ - \$		-\$ 2,463,104	\$ 549,352		§ 123,159	\$-	\$ 672,511	-\$ 1,790,593
			\$ 450,224,234				\$ 465,477,163	-\$ 189,118,010	-\$ 178,785 -	\$ 18,062,727	\$ 12,164,791	-\$ 195,194,731	\$ 270,282,432
		Depreciation Expense adj. from gain or loss	on the retiremen	t of assets (pool of	like assets), if appli	cable°							
		Total								\$ 18,062,727			

10	1930	Transportation
38	1950	Power Operated Equipment
47	2440	Deferred Revenue
	1576	IFRS-GAAP PP&E Transitional Amounts

Notes:

- of historical actuals, in addition to Bridge Year and Test Year forecasts.
- classes from those shown in the table, an explanation should be provided. (also see note 3).
- 3 The table may need to be customized for a utility's asset categories or for any new asset accounts announced or authorized by the Board.
- 4 The additions in column (E) must not include construction work in progress (CWIP).
- 5 Effective on the date of IFRS adoption, customer contributions will no longer be recorded in Account 1995 Contributions & Grants, but will be recorded in Account 2440, Deferred Revenues. 6
- in a pool of like assets as a charge or credit to income, for reporting and rate application filings, the distributor shall reclassify such gains and losses as depreciation expense, and disclose the amount separately.

File Number:	EB-2016-0091
Exhibit:	
Tab:	
Schedule:	
Page:	
Date:	1/19/2017

Appendix 2-BA Fixed Asset Continuity Schedule ¹

Year 2017

Less: Fully Allocated Depreciation		
Transportation	-\$	927,967
Power Operated Equipment	-\$	125,212
Deferred Revenue	\$	263,081
CGAAP -IFRS Amortization	\$	-
Net Depreciation	-\$	17,272,629

1 Tables in the format outlined above covering all fixed asset accounts should be submitted for the Test Year, Bridge Year and all relevant historical years. At a minimum, the applicant must provide data for the earlier of: 1) all historical years back to its last rebasing; or 2) at least three years

2 The "CCA Class" for fixed assets should agree with the CCA Class used for tax purposes in Tax Returns. Fixed Assets sub-components may be used where the underlying asset components are classified under multiple CCA Classes for tax purposes. If an applicant uses any different

The applicant must ensure that all asset disposals have been clearly identified in the Chapter 2 Appendices for all historic, bridge and test years. Where a distributor for general financial reporting purposes under IFRS has accounted for the amount of gain or loss on the retirement of assets



File Number:EB-2016-0091

Tab:1Schedule:1

Date Filed:February 9, 2017

Attachment 5 of 6

Accounting Order - OPEB's

Accounting Order – OPEB Forecast Cash versus Forecast Accrual Differential Deferral Account

London Hydro Inc. (London Hydro) shall establish the following deferral account effective May 1, 2017.

Account 1508 Other Regulatory Assets, Subaccount – OPEB Forecast Cash versus Forecast Accrual Differential Deferral Account

London Hydro shall establish the "OPEB Forecast Cash versus Forecast Accrual Differential Deferral Account" for the purpose of recording the difference in revenue requirement each year between both the capitalized and OM&A components of OPEBs accounted for using a forecasted cash basis (as to be reflected in rates if this settlement is accepted by the Ontario Energy Board) and the capitalized and OM&A components of or using a forecasted accrual basis.

If the Board determines that LDCs must only include in rates OPEBs accounted for using a forecasted cash basis, London Hydro will seek to discontinue this account without seeking disposition of the amounts recorded in this account. If the Board determines that LDCs may recover OPEBs in rates using a forecasted accrual accounting methodology, London Hydro will seek disposition of this account to recover the amounts so recorded in its next cost of service rate application.

London Hydro will propose a disposition period over which the account should be recovered depending on the quantum in the account and the potential rate impacts at the time.

Carrying charges, at the Ontario Energy Board's Prescribed Interest Rate for Deferral and Variance Accounts, would be applied until final disposition.



File Number:EB-2016-0091

Tab:1Schedule:1

Date Filed:February 9, 2017

Attachment 6 of 6

Fully Fixed Charge Implementation Proposal

Fully Fixed Charge Implementation Proposal

	2017		2018		2019		2020
Fixed Monthly Charge	\$ 16.51	\$	19.19	\$	21.88	\$	24.56
Distribution Volumetric Charge	\$ 0.0127	\$	0.0085	\$	0.0042	\$	-
2017 Test Year Billing Determinants for Residential Class							
Customers	141,991		141,991		141,991		141,991
kWh	1,080,124,093	1	,080,124,093	1	,080,124,093	1	,080,124,093
Residential Class Specific Revenue Requirement							
Fixed Monthly Charge	\$ 28,131,257	\$	32,703,782	\$	37,276,308	\$	41,848,833
Distribution Volumetric Charge	\$ 13,717,576	\$	9,145,051	\$	4,572,525	\$	-
	\$ 41,848,833	\$	41,848,833	\$	41,848,833	\$	41,848,833
Residential Class Specific Revenue Requirement %			Increment	al A	djustment to	Fixe	d Rates
Fixed Monthly Charge	67.2%		78.1%		89.1%		100.0%
Distribution Volumetric Charge	32.8%		21.9%		10.9%		0.0%

SCHEDULE B: ACCOUNTING ORDERS DECISION AND RATE ORDER LONDON HYDRO INC. EB-2016-0091 MARCH 23, 2017

London Hydro Inc.

Accounting Order - 1508 Other Regulatory Assets, Sub-account OPEB Actuarial Gains or Losses Deferral Account

For greater clarity, this accounting order is intended to reflect the OEB's Decision in EB-2016-0091. London Hydro Inc. ("London Hydro") shall establish the following deferral account effective January 1, 2017:

1508 Other Regulatory Assets, Sub-account OPEB Actuarial Gains or Losses Deferral Account

London Hydro shall establish the Other Post-Employment Benefits ("OPEB") Actuarial Gains or Losses Deferral Account to record the cumulative actuarial gains or losses in London Hydro's post-retirement benefits in Account 1508, Other Regulatory Assets, Sub-account OPEB Actuarial Gains or Losses Deferral Account. London Hydro will not record any actuarial gains or losses related to OPEB, incurred prior to 2017. The deferral account shall be adjusted to record changes in the actuarial gains or losses in London Hydro's post-retirement benefits as supported by the annual updated actuarial valuation prepared for London Hydro. This actuarial valuation is received by London Hydro at the end of each year.

The deferral account is established in the absence of OEB policy on the OPEB issue and will continue until the earlier of:

- A decision by the OEB to implement a policy in respect to the OPEB which differs from the approach approved here, and
- London Hydro's next rebasing application.

The balances in this account, supported by appropriate documentation, will be reviewed by the OEB for prudence and future disposition, subject to materiality at London Hydro's next cost of service application. Disposition of this account will also include consideration of the OEB's determination on whether OPEBs are to be included in rates on a forecasted cash or forecasted accrual basis.

No carrying charges shall be recorded on this account.

In the event that an actuarial gain is recorded at the end of the year the following general ledger entries will be recorded

Assuming a \$100 actuarial gain:

Debit	OPEB Liability	\$100	Balance Sheet	
Credit	Other Comprehensive Income –	(\$100)	Income Statement	
To record actuarial gain in OCI.				

Debit	Other Comprehensive Income –	\$100	Income Statement	
Credit	1508 Other Regulatory Assets, Sub-account OPEB Actuarial Gains or Losses		Balance Sheet	
To record refundable amount in proposed deferral account.				

In the event that an actuarial loss is recorded at the end of the year the following general ledger entries will be recorded

Assuming a \$100 actuarial loss:

Debit	Other Comprehensive Income – OPEB	\$100	Income Statement	
Credit	OPEB Liability	(\$100)	Balance Sheet	
To record actuarial loss in OCI.				

Debit	1508 Other Regulatory Assets, Subaccount OPEB Actuarial Gains or Losses Deferral Account	\$100	Income Statement	
Credit	Other Comprehensive Income –	(\$100)	Balance Sheet	
To record repayable amount in proposed deferral account.				

London Hydro Inc.

Accounting Order – 1508 Other Regulatory Assets, Sub-account OPEB Forecast Cash versus Forecast Accrual Differential Deferral Account

For greater clarity, this accounting order is intended to reflect the OEB's Decision in EB-2016-0091. London Hydro Inc. ("London Hydro") shall establish the following deferral account effective January 1, 2017:

Account 1508 Other Regulatory Assets, Subaccount – OPEB Forecast Cash versus Forecast Accrual Differential Deferral Account

London Hydro shall establish the "OPEB Forecast Cash versus Forecast Accrual Differential Deferral Account" for the purpose of recording the difference in revenue requirement each year between both the capitalized and OM&A components of OPEBs accounted for using a forecasted cash basis and the capitalized and OM&A components of OPEBs accounted for using a forecasted accrual basis.

If the OEB determines that LDCs must only include in rates OPEBs accounted for using a forecasted cash basis, London Hydro will seek to discontinue this account without seeking disposition of the amounts recorded in this account. If the OEB determines that LDCs may recover OPEBs in rates using a forecasted accrual accounting methodology, London Hydro will seek disposition of this account to recover the amounts so recorded in its next cost of service rate application.

London Hydro will propose a disposition period over which the account should be recovered depending on the quantum in the account and the potential rate impacts at the time.

No carrying charges shall be recorded on this account.

Illustration Assumptions:

OPEB cost on accrual basis is \$120,000

OPEB cost on cash basis is \$55,000

Difference in OPEB costs \$65,000 (\$120,000 - \$55,000)

OPEB costs are allocated to capital and OM&A.

OPEB costs are incurred evenly throughout the year.

Debit	1508 Other Regulatory Assets, Sub Account OPEBs Accounting Variance Account	\$65,000	Balance Sheet	
Credit	5000 OM&A- various	(\$50,000)	Income Statement	
Credit	1800/1900 Capital - Various	(\$15,000)	Balance Sheet	
To record the difference between OPEBs accounted for using a forecasted cash basis and a forecasted accrual basis.				

To reverse depreciation recorded on the capital portion of OPEB costs.

Debit	2105 Accumulated	\$2,500	Balance Sheet
	Depreciation		
Credit	5705 Depreciation	(\$2,500)	Income
	Expense		Statement

SCHEDULE C: TARIFF OF RATES AND CHARGES DECISION AND RATE ORDER LONDON HYDRO INC. EB-2016-0091 MARCH 23, 2017

Effective and Implementation Date May 1, 2017 This schedule supersedes and replaces all previously approved schedules of Rates, Charges and Loss Factors

EB-2016-0091

RESIDENTIAL SERVICE CLASSIFICATION

This classification applies to an account taking electricity at 750 volts or less where the electricity is used exclusively in a separate metered living accommodation. Separately metered dwellings within a town house complex or apartment building also qualify as residential customers. Multi-unit residential establishments such as apartment buildings supplied through one service (bulk meter) shall be classified as General Service. Where electricity service is provided to combined residential and business (including agricultural) usage and the wiring does not provide for separate metering, the classification shall be at the discretion of London Hydro and should be based on such considerations as the estimated predominant consumption. Non IESO generation accounts, primarily net-metered accounts taking electricity at 750 volts or less where the electricity is used exclusively in a separate metered living accommodation shall be classified as residential. Class B consumers are defined in accordance with O. Reg. 429/04. Further servicing details are available in London Hydro's Conditions of Service.

APPLICATION

The application of these rates and charges shall be in accordance with the Licence of the Distributor and any Code or Order of the Ontario Energy Board, and amendments thereto as approved by the Ontario Energy Board, which may be applicable to the administration of this schedule.

No rates and charges for the distribution of electricity and charges to meet the costs of any work or service done or furnished for the purpose of the distribution of electricity shall be made except as permitted by this schedule, unless required by the Distributor's Licence or a Code or Order of the Ontario Energy Board, and amendments thereto as approved by the Ontario Energy Board, or as specified herein.

Unless specifically noted, this schedule does not contain any charges for the electricity commodity, be it under the Regulated Price Plan, a contract with a retailer or the wholesale market price, as applicable. In addition, the charges in the MONTHLY RATES AND CHARGES - Regulatory Component of this schedule do not apply to a customer that is an embedded wholesale market participant.

It should be noted that this schedule does not list any charges, assessments, or credits that are required by law to be invoiced by a distributor and that are not subject to Ontario Energy Board approval, such as the Debt Retirement Charge, the Global Adjustment and the HST.

Service Charge	\$	19.34
Rate Rider for Smart Metering Entity Charge - effective until October 31, 2018	\$	0.79
Rate Rider for Disposition of Climate Change Projects (2017) – effective until April 30, 2018	\$	0.35
Rate Rider for Disposition of Group Two Deferral/Variance Accounts (2017) – effective until April 30, 2018	\$	0.03
Distribution Volumetric Rate	\$/kWh	0.0082
Rate Rider for Disposition of Deferral/Variance Accounts (2017) - effective until April 30, 2018	\$/kWh	(0.0003)
Rate Rider for Disposition of Deferral/Variance Accounts (2017) - effective until April 30, 2018 Applicable only for Non-Wholesale Market Participants	\$/kWh	(0.0024)
Rate Rider for Disposition of Global Adjustment Account (2017) - effective until April 30, 2018 Applicable only for Class B, Non-RPP Customers who are not Wholesale Market Participants Rate Rider for Disposition of Lost Revenue Adjustment Mechanism Variance Account (LRAMVA) (2017)	\$/kWh	(0.0006)
- effective until April 30, 2018	\$/kWh	0.0001
Rate Rider for Disposition of Capacity Based Recovery Account (2017) - effective until April 30, 2018		
Applicable only for Class B Customers	\$/kWh	0.0003
Retail Transmission Rate - Network Service Rate	\$/kWh	0.0069
Retail Transmission Rate - Line and Transformation Connection Service Rate	\$/kWh	0.0062

Effective and Implementation Date May 1, 2017 This schedule supersedes and replaces all previously approved schedules of Rates, Charges and Loss Factors

EB-2016-0091

MONTHLY RATES AND CHARGES - Regulatory Component

Wholesale Market Service Rate (WMS) - not including CBR	\$/kWh	0.0032
Capacity Based Recovery (CBR) - Applicable for Class B Customers	\$/kWh	0.0004
Rural or Remote Electricity Rate Protection Charge (RRRP)	\$/kWh	0.0021
Standard Supply Service - Administrative Charge (if applicable)	\$	0.25

Effective and Implementation Date May 1, 2017 This schedule supersedes and replaces all previously approved schedules of Rates, Charges and Loss Factors

EB-2016-0091

GENERAL SERVICE LESS THAN 50 KW SERVICE CLASSIFICATION

This classification applies to a non-residential account taking electricity at 750 volts or less whose average monthly maximum demand is less than, or is forecast to be less than, 50 kW. Multi-unit residential establishments such as apartment buildings supplied through one service (bulk meter) shall be classified as General Service. Where electricity service is provided to combined residential and business (including agricultural) usage and the wiring does not provide for separate metering, the classification shall be at the discretion of London Hydro and should be based on such considerations as the estimated predominant consumption. Class B consumers are defined in accordance with O. Reg. 429/04. Further servicing details are available in London Hydro's Conditions of Service.

APPLICATION

The application of these rates and charges shall be in accordance with the Licence of the Distributor and any Code or Order of the Ontario Energy Board, and amendments thereto as approved by the Ontario Energy Board, which may be applicable to the administration of this schedule.

No rates and charges for the distribution of electricity and charges to meet the costs of any work or service done or furnished for the purpose of the distribution of electricity shall be made except as permitted by this schedule, unless required by the Distributor's Licence or a Code or Order of the Ontario Energy Board, and amendments thereto as approved by the Ontario Energy Board, or as specified herein.

Unless specifically noted, this schedule does not contain any charges for the electricity commodity, be it under the Regulated Price Plan, a contract with a retailer or the wholesale market price, as applicable. In addition, the charges in the MONTHLY RATES AND CHARGES - Regulatory Component of this schedule do not apply to a customer that is an embedded wholesale market participant.

It should be noted that this schedule does not list any charges, assessments, or credits that are required by law to be invoiced by a distributor and that are not subject to Ontario Energy Board approval, such as the Debt Retirement Charge, the Global Adjustment and the HST.

Service Charge	\$	32.25
Rate Rider for Smart Metering Entity Charge - effective until October 31, 2018 Rate Rider for Disposition of Climate Change Projects (2017) – effective until April 30, 2018	\$ \$	0.79 0.35
Rate Rider for Disposition of Group Two Deferral/Variance Accounts (2017) – effective until April 30, 2018	φ \$	(0.05)
Distribution Volumetric Rate	\$/kWh	0.0108
Rate Rider for Disposition of Deferral/Variance Accounts (2017) - effective until April 30, 2018	\$/kWh	(0.0003)
Rate Rider for Disposition of Deferral/Variance Accounts (2017) - effective until April 30, 2018 Applicable only for Non-Wholesale Market Participants	\$/kWh	(0.0024)
Rate Rider for Disposition of Global Adjustment Account (2017) - effective until April 30, 2018 Applicable only for Class B, Non-RPP Customers who are not Wholesale Market Participants	\$/kWh	(0.0006)
Rate Rider for Disposition of Lost Revenue Adjustment Mechanism Variance Account (LRAMVA) (2017) - effective until April 30, 2018	\$/kWh	0.0007
Rate Rider for Disposition of Capacity Based Recovery Account (2017) - effective until April 30, 2018		
Applicable only for Class B Customers	\$/kWh	0.0003
Retail Transmission Rate - Network Service Rate	\$/kWh	0.0065
Retail Transmission Rate - Line and Transformation Connection Service Rate	\$/kWh	0.0055
MONTHLY RATES AND CHARGES - Regulatory Component		
Wholesale Market Service Rate (WMS) - not including CBR	\$/kWh	0.0032
Capacity Based Recovery (CBR) - Applicable for Class B Customers	\$/kWh	0.0004
Rural or Remote Electricity Rate Protection Charge (RRRP)	\$/kWh	0.0021
Standard Supply Service - Administrative Charge (if applicable)	\$	0.25

Effective and Implementation Date May 1, 2017 This schedule supersedes and replaces all previously approved schedules of Rates, Charges and Loss Factors

EB-2016-0091

GENERAL SERVICE 50 TO 4,999 KW SERVICE CLASSIFICATION

This classification applies to a non residential account whose average monthly maximum demand used for billing purposes is equal to or greater than, or is forecast to be equal to or greater than, 50 kW but less than 5,000 kW. Note that for the determination of the billing demand and the application of the Retail Transmission Rate - Network Service Rate and the Retail Transmission Rate - Line and Transformation Connection Service Rate the following sub-classifications apply:

General Service 50 to 199 kW non-interval metered

General Service 50 to 4,999 kW interval metered.

Class A and Class B consumers are defined in accordance with O. Reg. 429/04. Further servicing details are available in London Hydro's Conditions of Service.

APPLICATION

The application of these rates and charges shall be in accordance with the Licence of the Distributor and any Code or Order of the Ontario Energy Board, and amendments thereto as approved by the Ontario Energy Board, which may be applicable to the administration of this schedule.

No rates and charges for the distribution of electricity and charges to meet the costs of any work or service done or furnished for the purpose of the distribution of electricity shall be made except as permitted by this schedule, unless required by the Distributor's Licence or a Code or Order of the Ontario Energy Board, and amendments thereto as approved by the Ontario Energy Board, or as specified herein.

Unless specifically noted, this schedule does not contain any charges for the electricity commodity, be it under the Regulated Price Plan, a contract with a retailer or the wholesale market price, as applicable. In addition, the charges in the MONTHLY RATES AND CHARGES - Regulatory Component of this schedule do not apply to a customer that is an embedded wholesale market participant.

The rate rider for the disposition of Global Adjustment is only applicable to non-RPP Class B customers. It is not applicable to WMP customers that transitioned between Class A and Class B during the variance account accumulation period, or to customers that were in Class A for the entire period. Customers who transitioned are to be charged or refunded their share of the variance disposed through customer specific billing adjustments. This rate rider is to be consistently applied for the entire period to the sunset date of the rate rider. In addition, this rate rider is applicable to all new non-RPP Class B customers.

It should be noted that this schedule does not list any charges, assessments, or credits that are required by law to be invoiced by a distributor and that are not subject to Ontario Energy Board approval, such as the Debt Retirement Charge, the Global Adjustment and the HST.

Service Charge	\$	157.55
Rate Rider for Disposition of Climate Change Projects (2017) – effective until April 30, 2018	\$	0.35
Rate Rider for Disposition of Group Two Deferral/Variance Accounts (2017) - effective until April 30, 2018	\$	(3.47)
Distribution Volumetric Rate	\$/kW	2.7202
Rate Rider for Disposition of Deferral/Variance Accounts (2017) - effective until April 30, 2018	\$/kW	(0.1005)
Rate Rider for Disposition of Deferral/Variance Accounts (2017) - effective until April 30, 2018 Applicable only for Non-Wholesale Market Participants	\$/kW	(0.9588)
Rate Rider for Disposition of Global Adjustment Account (2017) - effective until April 30, 2018 Applicable only for Class B, Non-RPP Customers who are not Wholesale Market Participants	\$/kWh	(0.0006)
Rate Rider for Disposition of Lost Revenue Adjustment Mechanism Variance Account (LRAMVA) (2017) - effective until April 30, 2018	\$/kW	0.0445
Rate Rider for Disposition of Capacity Based Recovery Account (2017) - effective until April 30, 2018		
Applicable only for Class B Customers	\$/kW	0.1124
Retail Transmission Rate - Network Service Rate	\$/kW	2.2788
Retail Transmission Rate - Line and Transformation Connection Service Rate	\$/kW	2.0035
Retail Transmission Rate - Network Service Rate - Interval Metered	\$/kW	2.9222
Retail Transmission Rate - Line and Transformation Connection Service Rate - Interval Metered	\$/kW	2.7918

Effective and Implementation Date May 1, 2017 This schedule supersedes and replaces all previously approved schedules of Rates, Charges and Loss Factors

EB-2016-0091

MONTHLY RATES AND CHARGES - Regulatory Component

Wholesale Market Service Rate (WMS) - not including CBR	\$/kWh	0.0032
Capacity Based Recovery (CBR) - Applicable for Class B Customers	\$/kWh	0.0004
Rural or Remote Electricity Rate Protection Charge (RRRP)	\$/kWh	0.0021
Standard Supply Service - Administrative Charge (if applicable)	\$	0.25

Effective and Implementation Date May 1, 2017 This schedule supersedes and replaces all previously approved schedules of Rates, Charges and Loss Factors

EB-2016-0091

GENERAL SERVICE 1,000 TO 4,999 KW (CO-GENERATION) SERVICE

Embedded generation, co-generation or load displacement customers have the option to reserve demand capacity on the London Hydro distribution system for import load through mutual agreement/contract. For the embedded generation customers with a gross peak demand annual average of less than 1,000 kW and equal to or greater than 50 kW per month, the General Service 50 to 4,999 kW distribution rates will be applied, as long as there is no requirement for reserve capacity from the customer. For the embedded generation customers with a gross peak demand annual average of less than 50 kW per month, the General Service Less Than 50 kW distribution rates will be applied, as long as there is no requirement for reserve capacity from the customer. Class A and Class B consumers are defined in accordance with O. Reg. 429/04. Further servicing details are available in London Hydro's Conditions of Service.

APPLICATION

The application of these rates and charges shall be in accordance with the Licence of the Distributor and any Code or Order of the Ontario Energy Board, and amendments thereto as approved by the Ontario Energy Board, which may be applicable to the administration of this schedule.

No rates and charges for the distribution of electricity and charges to meet the costs of any work or service done or furnished for the purpose of the distribution of electricity shall be made except as permitted by this schedule, unless required by the Distributor's Licence or a Code or Order of the Ontario Energy Board, and amendments thereto as approved by the Ontario Energy Board, or as specified herein.

Unless specifically noted, this schedule does not contain any charges for the electricity commodity, be it under the Regulated Price Plan, a contract with a retailer or the wholesale market price, as applicable. In addition, the charges in the MONTHLY RATES AND CHARGES - Regulatory Component of this schedule do not apply to a customer that is an embedded wholesale market participant.

The rate rider for the disposition of Global Adjustment is only applicable to non-RPP Class B customers. It is not applicable to WMP customers that transitioned between Class A and Class B during the variance account accumulation period, or to customers that were in Class A for the entire period. Customers who transitioned are to be charged or refunded their share of the variance disposed through customer specific billing adjustments. This rate rider is to be consistently applied for the entire period to the sunset date of the rate rider. In addition, this rate rider is applicable to all new non-RPP Class B customers.

It should be noted that this schedule does not list any charges, assessments, or credits that are required by law to be invoiced by a distributor and that are not subject to Ontario Energy Board approval, such as the Debt Retirement Charge, the Global Adjustment and the HST.

Service Charge	\$	2,150.92
Rate Rider for Disposition of Climate Change Projects (2017) – effective until April 30, 2018	\$	0.35
Rate Rider for Disposition of Group Two Deferral/Variance Accounts (2017) – effective until April 30, 2018	\$	<mark>(9.91)</mark>
Distribution Volumetric Rate is applied to billed demand in excess of contracted amount (e.g. nameplate rating of the generation facility)	\$/kW	3.7573
Rate Rider for Disposition of Deferral/Variance Accounts (2017) - effective until April 30, 2018	\$/kW	(0.0388)
Rate Rider for Disposition of Deferral/Variance Accounts (2017) - effective until April 30, 2018 Applicable only for Non-Wholesale Market Participants	\$/kW	(0.3698)
Rate Rider for Disposition of Global Adjustment Account (2017) - effective until April 30, 2018 Applicable only for Class B, Non-RPP Customers who are not Wholesale Market Participants	\$/kWh	(0.0006)
Rate Rider for Disposition of Lost Revenue Adjustment Mechanism Variance Account (LRAMVA) (2017) - effective until April 30, 2018 Rate Rider for Disposition of Capacity Based Recovery Account (2017) - effective until April 30, 2018	\$/kW	(0.1557)
Applicable only for Class B Customers	\$/kW	0.0279
Retail Transmission Rate - Network Service Rate	\$/kW	3.3735
Retail Transmission Rate - Line and Transformation Connection Service Rate	\$/kW	2.9531

Effective and Implementation Date May 1, 2017 This schedule supersedes and replaces all previously approved schedules of Rates, Charges and Loss Factors

EB-2016-0091

MONTHLY RATES AND CHARGES - Regulatory Component

Wholesale Market Service Rate (WMS) - not including CBR	\$/kWh	0.0032
Capacity Based Recovery (CBR) - Applicable for Class B Customers	\$/kWh	0.0004
Rural or Remote Electricity Rate Protection Charge (RRRP)	\$/kWh	0.0021
Standard Supply Service - Administrative Charge (if applicable)	\$	0.25

Effective and Implementation Date May 1, 2017 This schedule supersedes and replaces all previously approved schedules of Rates, Charges and Loss Factors

EB-2016-0091

STANDBY POWER SERVICE CLASSIFICATION

This classification refers to an account that has Load Displacement Generation and requires London Hydro to provide backup service. The distribution Standby Power rate will be applied to all monthly kW's reserved. Further servicing details are available in London Hydro's Conditions of Service.

APPLICATION

The application of these rates and charges shall be in accordance with the Licence of the Distributor and any Code or Order of the Ontario Energy Board, and amendments thereto as approved by the Ontario Energy Board, which may be applicable to the administration of this schedule.

No rates and charges for the distribution of electricity and charges to meet the costs of any work or service done or furnished for the purpose of the distribution of electricity shall be made except as permitted by this schedule, unless required by the Distributor's Licence or a Code or Order of the Ontario Energy Board, and amendments thereto as approved by the Ontario Energy Board, or as specified herein.

Unless specifically noted, this schedule does not contain any charges for the electricity commodity, be it under the Regulated Price Plan, a contract with a retailer or the wholesale market price, as applicable.

The rate rider for the disposition of Global Adjustment is only applicable to non-RPP Class B customers. It is not applicable to WMP customers that transitioned between Class A and Class B during the variance account accumulation period, or to customers that were in Class A for the entire period. Customers who transitioned are to be charged or refunded their share of the variance disposed through customer specific billing adjustments. This rate rider is to be consistently applied for the entire period to the sunset date of the rate rider. In addition, this rate rider is applicable to all new non-RPP Class B customers.

It should be noted that this schedule does not list any charges, assessments, or credits that are required by law to be invoiced by a distributor and that are not subject to Ontario Energy Board approval, such as the Debt Retirement Charge, the Global Adjustment and the HST.

Rate Rider for Disposition of Group Two Deferral/Variance Accounts (2017) – effective until April 30, 2018	\$	(28.37)
Standby Charge is applied to the contracted amount (e.g. nameplate rating of the generation facility).	\$/kW	3.1034
Rate Rider for Disposition of Deferral/Variance Accounts (2017) - effective until April 30, 2018	\$/kW	(0.0388)
Rate Rider for Disposition of Deferral/Variance Accounts (2017) - effective until April 30, 2018 Applicable only for Non-Wholesale Market Participants	\$/kW	(0.3698)
Rate Rider for Disposition of Global Adjustment Account (2017) - effective until April 30, 2018 Applicable only for Class B, Non-RPP Customers who are not Wholesale Market Participants	\$/kWh	(0.0006)
Rate Rider for Disposition of Lost Revenue Adjustment Mechanism Variance Account (LRAMVA) (2017) - effective until April 30, 2018	\$/kW	(0.1557)

Effective and Implementation Date May 1, 2017 This schedule supersedes and replaces all previously approved schedules of Rates, Charges and Loss Factors

EB-2016-0091

LARGE USE SERVICE CLASSIFICATION

This classification applies to an account whose average monthly maximum demand used for billing purposes is equal to or greater than, or is forecast to be equal to or greater than, 5,000 kW. Class A and Class B consumers are defined in accordance with O. Reg. 429/04. Further servicing details are available in London Hydro's Conditions of Service.

APPLICATION

The application of these rates and charges shall be in accordance with the Licence of the Distributor and any Code or Order of the Ontario Energy Board, and amendments thereto as approved by the Ontario Energy Board, which may be applicable to the administration of this schedule.

No rates and charges for the distribution of electricity and charges to meet the costs of any work or service done or furnished for the purpose of the distribution of electricity shall be made except as permitted by this schedule, unless required by the Distributor's Licence or a Code or Order of the Ontario Energy Board, and amendments thereto as approved by the Ontario Energy Board, or as specified herein.

Unless specifically noted, this schedule does not contain any charges for the electricity commodity, be it under the Regulated Price Plan, a contract with a retailer or the wholesale market price, as applicable. In addition, the charges in the MONTHLY RATES AND CHARGES - Regulatory Component of this schedule do not apply to a customer that is an embedded wholesale market participant.

The rate rider for the disposition of Global Adjustment is only applicable to non-RPP Class B customers. It is not applicable to WMP customers that transitioned between Class A and Class B during the variance account accumulation period, or to customers that were in Class A for the entire period. Customers who transitioned are to be charged or refunded their share of the variance disposed through customer specific billing adjustments. This rate rider is to be consistently applied for the entire period to the sunset date of the rate rider. In addition, this rate rider is applicable to all new non-RPP Class B customers.

It should be noted that this schedule does not list any charges, assessments, or credits that are required by law to be invoiced by a distributor and that are not subject to Ontario Energy Board approval, such as the Debt Retirement Charge, the Global Adjustment and the HST.

Service Charge	\$	20,286.64
Rate Rider for Disposition of Climate Change Projects (2017) – effective until April 30, 2018	\$	0.35
Rate Rider for Disposition of Group Two Deferral/Variance Accounts (2017) - effective until April 30, 2018	\$	(345.86)
Distribution Volumetric Rate	\$/kW	2.2638
Rate Rider for Disposition of Deferral/Variance Accounts (2017) - effective until April 30, 2018	\$/kW	(0.1334)
Rate Rider for Disposition of Deferral/Variance Accounts (2017) - effective until April 30, 2018		
Applicable only for Non-Wholesale Market Participants	\$/kW	(1.2701)
Rate Rider for Disposition of Global Adjustment Account (2017) - effective until April 30, 2018		
Applicable only for Class B, Non-RPP Customers who are not Wholesale Market Participants	\$/kWh	(0.0006)
Rate Rider for Disposition of Lost Revenue Adjustment Mechanism Variance Account (LRAMVA) (2017)		
- effective until April 30, 2018	\$/kW	(0.1857)
Retail Transmission Rate - Network Service Rate - Interval Metered	\$/kW	2.9934
Retail Transmission Rate - Line and Transformation Connection Service Rate - Interval Metered	\$/kW	2.7918
MONTHLY RATES AND CHARGES - Regulatory Component		
Wholesale Market Service Rate (WMS) - not including CBR	\$/kWh	0.0032
Capacity Based Recovery (CBR) - Applicable for Class B Customers	\$/kWh	0.0004
Rural or Remote Electricity Rate Protection Charge (RRRP)	\$/kWh	0.0021
Standard Supply Service - Administrative Charge (if applicable)	\$	0.25

Effective and Implementation Date May 1, 2017 This schedule supersedes and replaces all previously approved schedules of Rates, Charges and Loss Factors

EB-2016-0091

STREET LIGHTING SERVICE CLASSIFICATION

This classification applies to an account for roadway lighting with a Municipality, Regional Municipality, Ministry of Transportation and private roadway lighting, controlled by photo cells. The consumption for these customers will be based on the calculated connected load times the required lighting times established in the approved Ontaro Energy Board street lighting load shape template. Further servicing details are available in London Hydro's Conditions of Service.

APPLICATION

The application of these rates and charges shall be in accordance with the Licence of the Distributor and any Code or Order of the Ontario Energy Board, and amendments thereto as approved by the Ontario Energy Board, which may be applicable to the administration of this schedule.

No rates and charges for the distribution of electricity and charges to meet the costs of any work or service done or furnished for the purpose of the distribution of electricity shall be made except as permitted by this schedule, unless required by the Distributor's Licence or a Code or Order of the Ontario Energy Board, and amendments thereto as approved by the Ontario Energy Board, or as specified herein.

Unless specifically noted, this schedule does not contain any charges for the electricity commodity, be it under the Regulated Price Plan, a contract with a retailer or the wholesale market price, as applicable. In addition, the charges in the MONTHLY RATES AND CHARGES - Regulatory Component of this schedule do not apply to a customer that is an embedded wholesale market participant.

It should be noted that this schedule does not list any charges, assessments, or credits that are required by law to be invoiced by a distributor and that are not subject to Ontario Energy Board approval, such as the Debt Retirement Charge, the Global Adjustment and the HST.

Service Charge (per connection)	\$	1.64
Rate Rider for Disposition of Group Two Deferral/Variance Accounts (2017) - effective until April 30, 2018	\$	0.04
Distribution Volumetric Rate	\$/kW	8.2073
Rate Rider for Disposition of Deferral/Variance Accounts (2017) - effective until April 30, 2018	\$/kW	(0.0917)
Rate Rider for Disposition of Deferral/Variance Accounts (2017) - effective until April 30, 2018		
Applicable only for Non-Wholesale Market Participants	\$/kW	(0.8732)
Rate Rider for Disposition of Global Adjustment Account (2017) - effective until April 30, 2018		
Applicable only for Class B, Non-RPP Customers who are not Wholesale Market Participants	\$/kWh	(0.0006)
Rate Rider for Disposition of Lost Revenue Adjustment Mechanism Variance Account (LRAMVA) (2017)		
- effective until April 30, 2018	\$/kW	(0.3531)
Rate Rider for Disposition of Capacity Based Recovery Account (2017) - effective until April 30, 2018		
Applicable only for Class B Customers	\$/kW	0.1016
Retail Transmission Rate - Network Service Rate	\$/kW	2.0064
Retail Transmission Rate - Line and Transformation Connection Service Rate	\$/kW	1.7641
MONTHLY RATES AND CHARGES - Regulatory Component		
Wholesale Market Service Rate (WMS) - not including CBR	\$/kWh	0.0032
Capacity Based Recovery (CBR) - Applicable for Class B Customers	\$/kWh	0.0004
Rural or Remote Electricity Rate Protection Charge (RRRP)	\$/kWh	0.0021
Standard Supply Service - Administrative Charge (if applicable)	\$	0.25
Standard Supply Service - Administrative Charge (if applicable)	\$	0.25

Effective and Implementation Date May 1, 2017

This schedule supersedes and replaces all previously

approved schedules of Rates, Charges and Loss Factors

EB-2016-0091

SENTINEL LIGHTING SERVICE CLASSIFICATION

This classification refers to accounts that are an unmetered lighting load supplied to a sentinel light. Further servicing details are available in London Hvdro's Conditions of Service.

APPLICATION

The application of these rates and charges shall be in accordance with the Licence of the Distributor and any Code or Order of the Ontario Energy Board, and amendments thereto as approved by the Ontario Energy Board, which may be applicable to the administration of this schedule.

No rates and charges for the distribution of electricity and charges to meet the costs of any work or service done or furnished for the purpose of the distribution of electricity shall be made except as permitted by this schedule, unless required by the Distributor's Licence or a Code or Order of the Ontario Energy Board, and amendments thereto as approved by the Ontario Energy Board, or as specified herein.

Unless specifically noted, this schedule does not contain any charges for the electricity commodity, be it under the Regulated Price Plan, a contract with a retailer or the wholesale market price, as applicable. In addition, the charges in the MONTHLY RATES AND CHARGES - Regulatory Component of this schedule do not apply to a customer that is an embedded wholesale market participant.

It should be noted that this schedule does not list any charges, assessments, or credits that are required by law to be invoiced by a distributor and that are not subject to Ontario Energy Board approval, such as the Debt Retirement Charge, the Global Adjustment and the HST.

MONTHLY RATES AND CHARGES - Delivery Component

Service Charge (per connection)	\$	4.62
Rate Rider for Disposition of Group Two Deferral/Variance Accounts (2017) - effective until April 30, 2018	\$	0.03
Distribution Volumetric Rate	\$/kW	15.2176
Rate Rider for Disposition of Deferral/Variance Accounts (2017) - effective until April 30, 2018	\$/kW	(0.0951)
Rate Rider for Disposition of Deferral/Variance Accounts (2017) - effective until April 30, 2018		
Applicable only for Non-Wholesale Market Participants	\$/kW	(0.9053)
Rate Rider for Disposition of Global Adjustment Account (2017) - effective until April 30, 2018		
Applicable only for Class B, Non-RPP Customers who are not Wholesale Market Participants	\$/kWh	(0.0006)
Rate Rider for Disposition of Lost Revenue Adjustment Mechanism Variance Account (LRAMVA) (2017)		
- effective until April 30, 2018	\$/kW	(0.5049)
Rate Rider for Disposition of Capacity Based Recovery Account (2017) - effective until April 30, 2018		
Applicable only for Class B Customers	\$/kW	0.1054
Retail Transmission Rate - Network Service Rate	\$/kW	2.0091
Retail Transmission Rate - Line and Transformation Connection Service Rate	\$/kW	1.7665
MONTHLY RATES AND CHARGES - Regulatory Component		
Wholesale Market Service Rate (WMS) - not including CBR	\$/kWh	0.0032
Capacity Based Recovery (CBR) - Applicable for Class B Customers	\$/kWh	0.0004
Rural or Remote Electricity Rate Protection Charge (RRRP)	\$/kWh	0.0021
Standard Supply Service - Administrative Charge (if applicable)	\$	0.25

Effective and Implementation Date May 1, 2017 This schedule supersedes and replaces all previously approved schedules of Rates, Charges and Loss Factors

EB-2016-0091

UNMETERED SCATTERED LOAD SERVICE CLASSIFICATION

This classification applies to an account taking electricity at 750 volts or less whose average monthly maximum demand is less than, or is forecast to be less than, 50 kW and the consumption is unmetered. Such connections include cable TV power packs, bus shelters, telephone booths, traffic lights, railway crossings, etc. The level of the consumption will be agreed to by the distributor and the customer, based on detailed manufacturer information/documentation with regard to electrical consumption of the unmetered load or periodic monitoring of actual consumption. Class B consumers are defined in accordance with O. Reg. 429/04. Further servicing details are available in London Hydro's Conditions of Service.

APPLICATION

The application of these rates and charges shall be in accordance with the Licence of the Distributor and any Code or Order of the Ontario Energy Board, and amendments thereto as approved by the Ontario Energy Board, which may be applicable to the administration of this schedule.

No rates and charges for the distribution of electricity and charges to meet the costs of any work or service done or furnished for the purpose of the distribution of electricity shall be made except as permitted by this schedule, unless required by the Distributor's Licence or a Code or Order of the Ontario Energy Board, and amendments thereto as approved by the Ontario Energy Board, or as specified herein.

Unless specifically noted, this schedule does not contain any charges for the electricity commodity, be it under the Regulated Price Plan, a contract with a retailer or the wholesale market price, as applicable. In addition, the charges in the MONTHLY RATES AND CHARGES - Regulatory Component of this schedule do not apply to a customer that is an embedded wholesale market participant.

It should be noted that this schedule does not list any charges, assessments, or credits that are required by law to be invoiced by a distributor and that are not subject to Ontario Energy Board approval, such as the Debt Retirement Charge, the Global Adjustment and the HST.

MONTHLY RATES AND CHARGES - Delivery Component

Service Charge (per connection)	\$	2.32
Rate Rider for Disposition of Group Two Deferral/Variance Accounts (2017) – effective until April 30, 2018	\$	0.03
Distribution Volumetric Rate	\$/kWh	0.0200
Rate Rider for Disposition of Deferral/Variance Accounts (2017) - effective until April 30, 2018	\$/kWh	(0.0003)
Rate Rider for Disposition of Deferral/Variance Accounts (2017) - effective until April 30, 2018 Applicable only for Non-Wholesale Market Participants	\$/kWh	(0.0024)
Rate Rider for Disposition of Global Adjustment Account (2017) - effective until April 30, 2018 Applicable only for Class B, Non-RPP Customers who are not Wholesale Market Participants	\$/kWh	(0.0006)
Rate Rider for Disposition of Lost Revenue Adjustment Mechanism Variance Account (LRAMVA) (2017) - effective until April 30, 2018	\$/kWh	(0.0006)
Rate Rider for Disposition of Capacity Based Recovery Account (2017) - effective until April 30, 2018		
Applicable only for Class B Customers	\$/kWh	0.0003
Retail Transmission Rate - Network Service Rate	\$/kWh	0.0065
Retail Transmission Rate - Line and Transformation Connection Service Rate	\$/kWh	0.0055
MONTHLY RATES AND CHARGES - Regulatory Component		
Wholesale Market Service Rate (WMS) - not including CBR	\$/kWh	0.0032
Capacity Based Recovery (CBR) - Applicable for Class B Customers	\$/kWh	0.0004

Capacity Based Recovery (CBR) - Applicable for Class B Customers\$/kWh0.0004Rural or Remote Electricity Rate Protection Charge (RRRP)\$/kWh0.0021Standard Supply Service - Administrative Charge (if applicable)\$0.25

Effective and Implementation Date May 1, 2017 This schedule supersedes and replaces all previously approved schedules of Rates, Charges and Loss Factors

EB-2016-0091

microFIT SERVICE CLASSIFICATION

This classification applies to an electricity generation facility contracted under the Independent Electricity System Operator's microFIT program and connected to the distributor's distribution system. Further servicing details are available in London Hydro's Conditions of Service.

APPLICATION

The application of these rates and charges shall be in accordance with the Licence of the Distributor and any Code or Order of the Ontario Energy Board, and amendments thereto as approved by theOntario Energy Board, which may be applicable to the administration of this schedule.

No rates and charges for the distribution of electricity and charges to meet the costs of any work or service done or furnished for the purpose of the distribution of electricity shall be made except as permitted by this schedule, unless required by the Distributor's Licence or a Code or Order of the Ontario Energy Board, and amendments thereto as approved by the Ontario Energy Board, or as specified herein.

Unless specifically noted, this schedule does not contain any charges for the electricity commodity, be it under the Regulated Price Plan, a contract with a retailer or the wholesale market price, as applicable.

It should be noted that this schedule does not list any charges, assessments, or credits that are required by law to be invoiced by a distributor and that are not subject to Ontario Energy Board approval, such as the Debt Retirement Charge, the Global Adjustment and the HST.

Service Charge	\$	5.40
ALLOWANCES		
Transformer Allowance for Ownership - per kW of billing demand/month	\$/kW	(0.60)
Primary Metering Allowance for transformer losses - applied to measured demand and energy	%	(1.00)

Effective and Implementation Date May 1, 2017 This schedule supersedes and replaces all previously approved schedules of Rates, Charges and Loss Factors

EB-2016-0091

SPECIFIC SERVICE CHARGES

The application of these rates and charges shall be in accordance with the Licence of the Distributor and any Code or Order of the Ontario Energy Board, and amendments thereto as approved by the Ontario Energy Board, which may be applicable to the administration of this schedule.

No charges to meet the costs of any work or service done or furnished for the purpose of the distribution of electricity shall be made except as permitted by this schedule, unless required by the Distributor's Licence or a Code or Order of the Ontario Energy Board, and amendments thereto as approved by the Ontario Energy Board, or as specified herein.

It should be noted that this schedule does not list any charges, assessments, or credits that are required by law to be invoiced by a distributor and that are not subject to Ontario Energy Board approval, such as the Debt Retirement Charge, the Global Adjustment and the HST.

CUSTOMER ADMINISTRATION

Easement letter	\$	15.00
Special meter reads	\$	30.00
Account set up charge/change of occupancy charge (plus credit agency costs if applicable)	\$	30.00
Returned cheque (plus bank charges)	\$	15.00
Cellular Meter Read Charge	\$	30.00
NON-PAYMENT OF ACCOUNT		
Late payment - per month	%	1.50
Late payment - per annum	%	19.56
Collection of account charge - no disconnection	\$	10.00
Disconnect/reconnect at meter - during regular hours	\$	35.00
Disconnect/reconnect at meter - after regular hours	\$	185.00
Disconnect/reconnect at pole - during regular hours	\$	185.00
Disconnect/reconnect at pole - after regular hours	\$	415.00
OTHER		
Meter interrogation charge	\$	5.50
Temporary service - install & remove - overhead - no transformer	\$	500.00
Temporary service - install & remove - underground - no transformer	\$	300.00
Service call - after regular hours	\$	165.00
Specific charge for access to the power poles - per pole/year		
(with the exception of wireless attachments)	\$	22.35
Install/remove load control device - during regular hours	\$	65.00
Install/remove load control device - after regular hours	\$	185.00

Effective and Implementation Date May 1, 2017 This schedule supersedes and replaces all previously approved schedules of Rates, Charges and Loss Factors

EB-2016-0091

RETAIL SERVICE CHARGES (if applicable)

The application of these rates and charges shall be in accordance with the Licence of the Distributor and any Code or Order of the Ontario Energy Board, and amendments thereto as approved by the Ontario Energy Board, which may be applicable to the administration of this schedule.

No rates and charges for the distribution of electricity and charges to meet the costs of any work or service done or furnished for the purpose of the distribution of electricity shall be made except as permitted by this schedule, unless required by the Distributor's Licence or a Code or Order of the Ontario Energy Board, and amendments thereto as approved by the Ontario Energy Board, or as specified herein.

Unless specifically noted, this schedule does not contain any charges for the electricity commodity, be it under the Regulated Price Plan, a contract with a retailer or the wholesale market price, as applicable.

It should be noted that this schedule does not list any charges, assessments, or credits that are required by law to be invoiced by a distributor and that are not subject to Ontario Energy Board approval, such as the Debt Retirement Charge, the Global Adjustment and the HST.

Retail Service Charges refer to services provided by a distributor to retailers or customers related to the supply of competitive electricity.

One-time charge, per retailer, to establish the service agreement between the distributor and the retailer	\$	100.00
Monthly fixed charge, per retailer	\$	20.00
Monthly variable charge, per customer, per retailer	\$/cust.	0.50
Distributor-consolidated billing monthly charge, per customer, per retailer	\$/cust.	0.30
Retailer-consolidated billing monthly credit, per customer, per retailer	\$/cust.	(0.30)
Service Transaction Requests (STR)		
Request fee, per request, applied to the requesting party	\$	0.25
Processing fee, per request, applied to the requesting party	\$	0.50
Request for customer information as outlined in Section 10.6.3 and Chapter 11 of the Retail		
Settlement Code directly to retailers and customers, if not delivered electronically through the		
Electronic Business Transaction (EBT) system, applied to the requesting party		
Up to twice a year	\$	no charge
More than twice a year, per request (plus incremental delivery costs)	\$	2.00

LOSS FACTORS

If the distributor is not capable of prorating changed loss factors jointly with distribution rates, the revised loss factors will be implemented upon the first subsequent billing for each billing cycle.

Total Loss Factor - Secondary Metered Customer < 5,000 kW	1.0315
Total Loss Factor - Secondary Metered Customer > 5,000 kW	1.0146
Total Loss Factor - Primary Metered Customer < 5,000 kW	1.0212
Total Loss Factor - Primary Metered Customer > 5,000 kW	1.0045