

DECISION ON SETTLEMENT PROPOSAL AND INTERIM RATE ORDER

EB-2020-0095

Application by Enbridge Gas Inc. for approval to charge gas distribution rates and other charges effective January 1, 2021

BEFORE: Cathy Spoel Presiding Commissioner

> Michael Janigan Commissioner

November 6, 2020

TABLE OF CONTENTS

| 1 | INTRODUCTION AND SUMMARY | 1 |
|---|-------------------------------------|----|
| 2 | THE PROCESS | 3 |
| 3 | DECISION ON THE SETTLEMENT PROPOSAL | 6 |
| 4 | ORDER | 7 |
| | SCHEDULE A | 11 |

1 INTRODUCTION AND SUMMARY

On August 30, 2018, the Ontario Energy Board (OEB) approved the amalgamation of Enbridge Gas Distribution Inc. (EGD) and Union Gas Limited (Union Gas) under the OEB's policy on mergers, acquisitions, amalgamations and divestitures (MAADs).¹ In its decision (the MAADs Decision), the OEB also approved a rate-setting framework and associated parameters for the deferred rebasing period of 2019 to 2023. The companies amalgamated to form Enbridge Gas Inc. (Enbridge Gas) effective January 1, 2019.

Enbridge Gas filed an incentive rate-setting mechanism (IRM) application with the OEB on June 30, 2020, under section 36 of the *Ontario Energy Board Act*, *1998* seeking approval for changes to its natural gas distribution rates to be effective January 1, 2021. This application is Enbridge Gas's third annual rate adjustment application under the rate-setting framework approved in the MAADs Decision.

Similar to the 2020 rates proceeding,² Enbridge Gas requested approval for the price cap and other pass through cost adjustments first; a request for incremental capital module (ICM) funding was expected to be filed later as Phase 2 of the application. Enbridge Gas sought interim approval of the rates in Phase 1 pending the outcome of the review and approval of Phase 2 of the application. The OEB in a letter dated July 14, 2020 informed Enbridge Gas that it would review Phase 1 and Phase 2 filings as separate applications. Enbridge Gas filed evidence for ICM funding as a separate application on October 15, 2020.³

A settlement conference was held between the applicant and the intervenors (collectively, the parties) on September 23, 2020. The parties reached a settlement on all issues in Phase 1 of the proceeding. Enbridge Gas filed a settlement proposal for the OEB's consideration on October 6, 2020.

OEB staff filed a submission on October 15, 2020, supporting the settlement proposal, noting that the settlement was in the public interest and the parties had provided sufficient rationale to support the settlement proposal.

¹ EB-2017-0306 / 0307 (the MAADs Decision), August 30, 2018.

² EB-2019-0194

³ EB-2020-0181

The OEB has reviewed the settlement proposal and approves it as filed. The OEB finds that the settlement proposal is in the public interest. The OEB will approve rates on an interim basis effective January 1, 2021.

2 THE PROCESS

A Notice of Hearing was issued on July 15, 2020. The following parties were approved as intervenors in the proceeding:

- Association of Power Producers of Ontario (APPrO)
- Building Owners and Managers Association (BOMA)
- Canadian Manufacturers & Exporters (CME)
- City of Kitchener (Kitchener)
- City of Toronto (Toronto)
- Consumers Council of Canada (CCC)
- Energy Probe Research Foundation (Energy Probe)
- Environmental Defence
- EPCOR Natural Gas Limited Partnership (EPCOR)
- Federation of Rental-housing Providers of Ontario (FRPO)
- Industrial Gas Users Association (IGUA)
- London Property Management Association (LPMA)
- Ontario Association of Physical Plant Administrators (OAPPA)
- Ontario Greenhouse Vegetable Growers (OGVG)
- Pollution Probe
- Quinte Manufacturers Association (QMA)
- School Energy Coalition (SEC)
- Six Nations Natural Gas Company Limited (SNNG)
- TransCanada PipeLines Limited (TCPL)
- Vulnerable Energy Consumers Coalition (VECC)

The OEB issued Procedural Order No. 1 on August 18, 2020, which set out a schedule for initial discovery (interrogatories) followed by a settlement conference between the parties (intervenors and applicant). Not all intervenors participated in the settlement conference and no objection to the settlement proposal was filed by any party.

Following the settlement conference on September 23, 2020, Enbridge Gas filed a settlement proposal for OEB approval on October 6, 2020. The settlement proposal represents a full settlement on the following issues:

- 1. The proposed price cap adjustment (PCI) for 2021 rates.
- 2. The proposed pass-through costs included in 2021 rates.
- 3. The proposed capital pass-through cost adjustments for 2021 rates.

- 4. The proposed Parkway Delivery Obligation (PDO) cost adjustment for 2021 in the Union Gas rate zones.
- 5. The timing for implementation of the proposed interim rates (January 1, 2021).

The settlement proposal essentially accepted the application as filed. The revenue requirement in the settlement was updated to reflect the relevant items included in Enbridge Gas's October 1, 2020 Quarterly Rate Adjustment Mechanism (QRAM) application.⁴ The higher gas costs resulting from Enbridge Gas's October 2020 QRAM application impacted the revenue requirement calculation for the Union Gas rate zones, specifically the costs related to managing the PDO.

Enbridge Gas updated the PDO⁵ and Parkway Delivery Commitment Incentive (PDCI)⁶ costs included in 2021 rates for the Union Gas rate zones to reflect the 2021 Rate M12 Dawn-Parkway toll and compressor fuel, based on the October 2020 QRAM. The increase in commodity costs in the October QRAM increased the cost of the compressor fuel required to move the gas from Dawn to Parkway. This has resulted in a higher bill impact for the Union Gas rate zones as compared to that filed in the original evidence. The resulting bill impact for a typical system sales residential customer in the EGD and Union Gas rate zones effective January 1, 2021 is provided below:

| Rate Zone | Annual Consumption | Annual Impact as Filed | Bill Impact as per Settlement |
|------------------|-----------------------|---------------------------|----------------------------------|
| Enbridge Gas | 2,400 m3 | \$ 1.99 | \$ 1.99 |
| Union South | 2,200 m3 | \$ 8.91 | \$ 9.06 |
| Union North West | 2,200 m3 | \$ 10.40 | \$ 10.44 |
| Union North East | 2,200 m3 | \$ 10.72 | \$ 10.76 |

| Table 1: Annual Bill Impac | Table | 1: | Annual | Bill | Impact |
|----------------------------|-------|----|--------|------|--------|
|----------------------------|-------|----|--------|------|--------|

⁴ October 1, 2020 Quarterly Rate Adjustment Application, EB-2020-0195.

⁵ PDO is the obligation of large volume direct purchase customers east of Dawn in the Union Gas rate zone, to deliver gas at Parkway (west of Mississauga) rather than the convenient location of Dawn (the liquid trading and storage hub).

⁶ PDCI is the incentive paid by the former Union Gas to direct purchase customers who still opt to deliver gas at Parkway but are no longer obligated to do so as part of the PDO agreement.

OEB staff filed a submission on the settlement proposal on October 15, 2020. OEB staff supported the settlement and was satisfied with the explanation and rationale provided by the parties to support the settlement proposal. OEB staff also reviewed the draft rate order and was satisfied with the calculation of interim rates.

3 DECISION ON THE SETTLEMENT PROPOSAL

The OEB accepts the settlement proposal. The OEB finds that the settlement is a reasonable outcome for ratepayers.

The OEB approves the rate schedules attached to the settlement proposal for the EGD and Union Gas rate zones on an interim basis effective January 1, 2021. Once the OEB makes a decision on Enbridge Gas's application for ICM funding (Phase 2), a final rate order for 2021 distribution rates will be issued.

As part of the settlement on the PDO, Enbridge Gas agreed that in its 2022 rate application, it will file evidence detailing infrastructure and market-based alternatives in order to determine whether it is cost-effective to eliminate or reduce the PDO and/or PDCI for 2022 and future years. The OEB accepts this commitment and understands that such information would allow parties to assess the continuation of the current PDO arrangement.

4 ORDER

THE ONTARIO ENERGY BOARD ORDERS THAT:

- 1. The settlement proposal attached as Schedule A is approved. The OEB approves the rate schedules and service charges attached to the settlement proposal on an interim basis effective January 1, 2021.
- 2. Cost eligible intervenors shall file their cost claims with the OEB and forward them to Enbridge Gas on or before **November 16, 2020**.
- 3. Enbridge Gas shall file with the OEB and forward to the intervenors any objections to the claimed costs by **November 23, 2020**.
- 4. Intervenors shall file with the OEB and forward to Enbridge Gas any responses to any objections for cost claims by **November 30, 2020**.
- 5. Enbridge Gas Inc. shall pay the OEB's costs of and incidental to this proceeding upon receipt of the OEB's invoice.

All materials filed with the OEB must quote the file number, **EB-2020-0095**, and be submitted in a searchable/unrestricted PDF format with a digital signature through the OEB's web portal at <u>https://pes.ontarioenergyboard.ca/eservice</u>. Filings must clearly state the sender's name, postal address, telephone number, fax number and e-mail address. Parties must use the document naming conventions and document submission standards outlined in the <u>Regulatory Electronic Submission System (RESS) Document</u> <u>Guidelines</u> found at <u>www.oeb.ca/industry</u>. We encourage the use of RESS; however, parties who have not yet <u>set up an account</u>, may email their documents to <u>registrar@oeb.ca</u>.

All communications should be directed to the attention of the Registrar and be received no later than 4:45 p.m. on the required date.

Email: <u>registrar@oeb.ca</u> Tel: 1-888-632-6273 (Toll free) Fax: 416-440-7656 **DATED** at Toronto, November 6, 2020

ONTARIO ENERGY BOARD

Original Signed By

Christine E. Long Registrar

SCHEDULE A

ENBRIDGE GAS INC. 2021 RATES

EB-2020-0095

DECISION ON SETTLEMENT PROPOSAL AND INTERIM RATE ORDER

DATED NOVEMBER 6, 2020

Settlement Proposal Dated October 6, 2020 Interim Rate Order Effective January 1, 2021

Filed: October 6, 2020 EB-2020-0095 Exhibit N1 Tab 1 Schedule 1 Page 1 of 13

SETTLEMENT PROPOSAL

Enbridge Gas Inc.

2021 Rates - Phase 1

October 6, 2020

TABLE OF CONTENTS

| <u>ISSUE</u> | DESCRIPTION | <u>Page</u> |
|--------------|--|-------------|
| | Preamble | 3 |
| | Overview | 6 |
| | The Issues | |
| 1. | Is the proposed price cap rate adjustment for 2021 calculated properly? | 7 |
| 2. | Are the proposed pass-through costs included in 2021 rates for each of the EGD and Union Rate Zones appropriate? | 9 |
| 3. | Are the capital pass-through cost adjustments proposed for the Union Rate Zones appropriate? | 9 |
| 4. | Is the Parkway Delivery Obligation cost adjustment for the Union Rate Zones calculated properly? | 10 |
| 5. | What is the timing for implementation of the proposed Phase 1 changes to 2021 rates? | 10 |
| | Appendix A – Draft Interim Rate Order – EGD Rate Zones | 12 |
| | Appendix B – Draft Interim Rate Order – Union Rate Zones | 13 |

PREAMBLE

This Settlement Proposal is filed with the Ontario Energy Board (the "OEB" or the "Board") in connection with the application of Enbridge Gas Inc. ("Enbridge Gas" or the "Company"), for an order or orders approving Enbridge Gas's 2021 rates for the Rate Zones of the former Enbridge Gas Distribution (EGD) and Union Gas Limited (Union) on an interim basis. This Settlement Proposal addresses "Phase 1" of this proceeding – which is limited to the annual rate escalation, pass-through costs, capital pass-through adjustments and Parkway Delivery Obligation cost adjustments.

On July 15, 2020, the OEB issued its Notice of Application in this proceeding. In Procedural Order No. 1, dated August 18, 2020, the Board established the process to address Phase 1 of the application, up to and including a Settlement Conference.

A Settlement Conference was held on September 23, 2020, and discussions continued after that time. Chris Haussmann acted as facilitator for the Settlement Conference. This Settlement Proposal arises from the Settlement Conference.

Enbridge Gas and the following intervenors, as well as Ontario Energy Board technical staff (OEB Staff), participated in the Settlement Conference:

Building Owners and Manufacturers Association (BOMA) Canadian Manufacturers & Exporters (CME) Consumers Council of Canada (CCC) Energy Probe Research Foundation (Energy Probe) Federation of Rental-Housing Providers of Ontario (FRPO) Industrial Gas User's Association (IGUA) London Property Management Association (LPMA) Ontario Association of Physical Plant Administrators (OAPPA) Ontario Greenhouse Vegetable Growers (OGVG) Pollution Probe (PP) Quinte Manufacturers Association (QMA) School Energy Coalition (SEC) Six Nations Natural Gas Company Limited (SNNG) The Corporation of the City of Kitchener – Utilities Division (Kitchener) Vulnerable Energy Consumers Coalition (VECC)

All intervenors listed above participated in the Settlement Conference and subsequent discussions. In this Settlement Proposal, the above-listed intervenors and Enbridge Gas are referred to as "the parties".

The following items from Enbridge Gas's Application and pre-filed evidence were addressed by the parties during the Settlement Conference and subsequent discussions:

- 1. The proposed price cap rate adjustment for 2021 rates in the EGD and Union Rate Zones
- 2. The proposed pass-through costs included in 2021 rates in the EGD and Union Rate Zones
- 3. The proposed capital pass-through cost adjustments for 2021 rates in the Union Rate Zones
- 4. The proposed Parkway Delivery Obligation cost adjustment for 2021 in the Union Rate Zones
- 5. The timing for implementation of the proposed Phase 1 changes to 2021 rates

The parties have reached complete agreement on all these items.

Collectively, the items discussed during the Settlement Conference are referred to as the "Settled Items" in this Settlement Proposal.

No other issues or proposals were addressed by the parties during the Settlement Conference nor are any other issues addressed in this Settlement Proposal.

All intervenors listed above participated in the Settlement Conference and subsequent discussions. OEB Staff are not a party to the Settlement Proposal. Although not a party to the Settlement Proposal, once the Settlement Proposal is filed, OEB Staff will file a submission commenting on two aspects of the settlement: whether the settlement represents an acceptable outcome from a public interest perspective, and whether the accompanying explanation and rationale is adequate to support the settlement. Also, as noted in the Practice Direction on Settlement Conferences, OEB Staff who participated in the Settlement Conference are bound by the same confidentiality and privilege rules that apply to the parties to the proceeding.

This document is called a "Settlement Proposal" because it is a proposal by the parties to the Board to settle the issues in this proceeding. It is termed a proposal as between the parties and the Board. However, as between the parties, and subject only to the Board's approval of this Settlement Proposal, this document is intended to be a legal agreement, creating mutual obligations, and is binding and enforceable in accordance with its terms. As set forth below, this Settlement Proposal is subject to a condition subsequent, that if it is not accepted by the Board in its entirety, then unless amended by the parties it is null and void and of no further effect. In entering into this agreement, the parties understand and agree that, pursuant to the *Ontario Energy Board Act*, *1998*, the Board has exclusive jurisdiction with respect to the interpretation or enforcement of the terms hereof.

Enbridge Gas and all intervenors listed above have agreed to the settlement of the Settled Items as described on the following pages. Any reference to "parties" in this Settlement Proposal is intended to refer to Enbridge Gas and the intervenors listed above. The description of each Settled Item assumes that all parties participated in the negotiation of the item, unless specifically noted otherwise.

Best efforts have been made to identify all of the evidence that relates to each Settled Item. The supporting evidence for each settled issue is identified individually by reference to its exhibit number in an abbreviated format; for example, Exhibit B, Tab 1, Schedule 1 is referred to as B-1-1. The identification and listing of the evidence that relates to each Settled Item is provided to assist the Board.

The Settlement Proposal describes the agreements reached on the Settled Items. The Settlement Proposal provides a direct link between each Settled Item and the supporting evidence in the record to date and/or the additional evidence attached to hereto. In this regard, the parties are of the view that the evidence provided is sufficient to support the Settlement Proposal in relation to the Settled Items and, moreover, that the quality and detail of the supporting evidence, together with the corresponding rationale, will allow the Board to make findings agreeing with the proposed resolution of the Settled Items.

None of the parties can withdraw from the Settlement Proposal except in accordance with Rule 30 of the *Ontario Energy Board Rules of Practice and Procedure*. Further, unless stated otherwise, a settlement of any particular issue in this proceeding is without prejudice to the positions parties might take with respect to the same issue in future proceedings, whether during the term of Enbridge Gas's current deferred rebasing term, or thereafter.

The parties acknowledge that this Settlement Conference is confidential in accordance with the Practice Direction on Settlement Agreements. The parties understand that confidentiality in that context does not have the same meaning as confidentiality in the OEB's Practice Direction on Confidential Filings, and the rules of that latter document do not apply. Instead, in this Settlement Conference, and in this Settlement Proposal, the parties have interpreted "confidential" to mean that the documents and other information provided during the course of the Settlement Conference, the discussion of each issue, the offers and counter-offers, and the negotiations leading to the settlement - or not - of each issue during the Settlement Conference are strictly privileged and without prejudice. None of the foregoing is admissible as evidence in this proceeding, or otherwise, with one exception: the need to resolve a subsequent dispute over the interpretation of any provision of this Settlement Proposal. Further, the parties shall not disclose those documents or other information to persons who were not attendees at the Settlement Conference. However, the parties agree that "attendees" is deemed to include, in this context, persons who were not physically in attendance at the Settlement Conference but were; a) any persons or entities that the parties engaged to assist them with the Settlement Conference; or b) any persons or entities from whom they seek instructions

with respect to the negotiations; in each case provided that any such persons or entities have agreed to be bound by the same confidentiality provisions.

It is fundamental to the agreement of the parties that none of the provisions of this Settlement Proposal are severable. If the Board does not accept the provisions of the Settlement Proposal in their entirety, there is no Settlement Proposal (unless the parties agree that any portion of the Settlement Proposal that the Board does accept may continue as a valid Settlement Proposal).

Where in this Agreement, the parties "accept" the evidence of Enbridge Gas, or the parties or any of them "agree" to a revised term or condition, including a revised budget or forecast, then unless the Settlement Proposal expressly states to the contrary, the words "for the purpose of settlement of the issues herein" shall be deemed to qualify that acceptance or agreement.

OVERVIEW

On August 30, 2018, in the MAADs Decision (EB-2017-0306/0307), the Board approved a rate setting mechanism (Price Cap IR) for Enbridge Gas, which sets out a multi-year incentive rate-setting mechanism ("IRM") for the calendar year term of 2019 to 2023 (the "deferred rebasing term"). The MAADs Decision confirmed that during the deferred rebasing term, distribution rates will be set separately for the EGD and Union Rate Zones.

This 2021 rate application is the third annual rate adjustment application under the IRM approved in the MAADs Decision. Enbridge Gas's Application is divided into two Phases. Phase 1 (which is the subject of this Settlement Proposal) addresses the IRM related elements of the application and Phase 2 will address Enbridge Gas's Incremental Capital Module (ICM) requests. Phase 2 will be adjudicated as a separate application, as directed by the Board in its July 15, 2020 letter.

The Phase 1 prefiled evidence sets out and explains the proposed changes to Enbridge Gas's base rates for regulated transportation, storage and distribution for each of its three Rate Zones (EGD, Union North and Union South) effective January 1, 2021. As explained, adjustments to the base rates for each Rate Zone are determined in accordance with the IRM as follows:

- i. Annual rate escalation, as determined by a price cap index ("PCI"), where PCI growth is driven by an inflation factor using GDP IPI FDD, less a productivity factor of zero and a stretch factor of 0.30% (the "X factor").
- ii. Demand side management cost changes, lost revenue adjustment mechanism changes for the contract market and average use/normalized average consumption adjustments.

A summary of the impact of the proposed IRM adjustments for each Rate Zone is set out in Table 1 of Exhibit B, Tab 1, Schedule 1 of the prefiled evidence, which is reproduced below.

In accordance with the MAADs Decision and the 2019 Rates Decision and Order (EB-2018-0305), Enbridge Gas has also included updates to capital pass-through and Parkway Delivery Obligation ("PDO") costs in the Union rate zones in Phase 1.

Through the Settlement Conference process, all parties have agreed, subject to one change, that it is appropriate for Enbridge Gas to proceed to implement its as-filed IRM rate adjustments, as well as the proposed updates to the capital pass-through charges and the PDO. The one change is that Enbridge Gas has updated appropriate items to reflect updated gas costs based on the October 1, 2020 QRAM.

The parties have also agreed that Enbridge Gas will file evidence in its 2022 Rate Adjustment Application addressing the alternatives that the Company has considered to determine whether it is cost-effective to eliminate or reduce the PDO for future years.

All parties agree that it is appropriate for Enbridge Gas to implement the 2021 IRM rate adjustments and other items in this Settlement Proposal on an interim basis, to be effective January 1, 2021. The implementation will be effected in conjunction with the January 1, 2021 QRAM Applications.

Details of the settlement on the Settled Items are set out in the Issues section that follows.

THE ISSUES

1. Is the proposed price cap rate adjustment for 2021 calculated properly?

As set out in the prefiled evidence, Enbridge Gas has applied the Price Cap incentive rate-setting ("IR") mechanism using a PCI to adjust rates for each of the EGD and Union Rate Zones for 2021.

All parties agree that the inflation factor of 2.0% is appropriate and will not be revised further for calculating 2021 IRM rates. All parties agree that it is appropriate to apply a PCI of 1.7%, based on an inflation factor of 2.0% and the X factor of 0.3%.

The impact of the agreed change can be seen in the table below, which is a reproduction of Exhibit B, Tab 1, Schedule 1, page 3 (Table 1), with an additional column to show the impact of updating items impacted by the updated gas costs using the October 1, 2020 QRAM:

| Table 1 |
|--|
| Proposed Changes in Revenue by Rate Zone |
| Effective January 1, 2021 |

| Line No. | Particulars | EGD Rate Zone (\$000's) | Union Rate Zones (\$000's) | Union Rate Zones (\$000's) |
|-------------|--|-------------------------------|----------------------------------|-------------------------------------|
| | | As filed ³ | As filed | Updated for October 2020 QRAM |
| | Summary Change in Revenue: | | | |
| 1 | 2021 Proposed in EB-2020-0095 | 1,272,320 | 1,311,693 | 1,315,241 |
| 2 | 2020 Approved in EB-2019-0194 (1) | 1,252,169 | 1,292,681 | 1,295,703 |
| 3 | Net Change (line 1 - line 2) | 20,151 | 19,012 | 19,538 |
| | Detail Change in Revenue: | | | |
| 4 | 2021 Price Cap Index (1.7%) | 20,151 | 16,257 | 16,302 |
| 5 | 2021 DSM Budget Change | , | - | - |
| 6 | 2021 Capital Pass-through Change | - | 2,250 | 2,250 |
| 7 | 2021 Parkway Delivery Obligation Change | | 505 | 985 |
| 8 | Total Excluding Incremental Capital Module ("ICM") Funding (lines 4 through 7) | 20,151 | 19,012 | 19,538 |
| 9 | 2021 ICM Funding | Note (2) | Note (2) | Note (2) |
| 10 | Total (line 8 + line 9) | 20,151 | 19,012 | 19,538 |

Notes:

EGD rate zone per Exhibit D, Tab 1, Rate Order, Working Papers, Schedule 7.
 Union rate zones per Exhibit D, Tab 2, Rate Order, Working Papers, Schedule 9.

(2) 2021 ICM funding request(s) and supporting evidence will be filed separately.

(3) EGD rate zone Revenue is not impacted by updating for the October 2020 QRAM.

Evidence: The evidence in relation to this issue includes the following:

| A-2-1 | Application |
|----------------|-------------------------------------|
| B-1-1 | Rate Setting Mechanism |
| D-1 | Draft Rate Order – EGD Rate Zone |
| D-2 | Draft Rate Order – Union Rate Zones |
| I.STAFF.1 | Staff Interrogatory #1 |
| I.BOMA.1 and 4 | BOMA Interrogatories #1 and 4 |
| I.LPMA.1 and 3 | LPMA Interrogatories #1 and 3 |
| I.PP.3 | PP Interrogatory #3 |

2. Are the proposed pass-through costs included in 2021 rates appropriate?

The MAADs Decision approved the following costs as Y factors:

- Demand Side Management ("DSM") costs as determined in EB-2015-0029/EB-2015-0049 and any subsequent proceeding;
- Lost Revenue Adjustment Mechanism ("LRAM") for the contract market; and
- Average Use and Normalized Average Consumption.

The prefiled evidence sets out Enbridge Gas's calculations of the pass-through amounts associated with these Y factors for each of the EGD and Union Rate Zones.

All parties accept the evidence of Enbridge Gas that it has properly calculated the passthrough amounts included in the application.

Evidence: The evidence in relation to this issue includes the following:

| A-2-1 | Application |
|----------------------|---------------------------------------|
| B-1-1 | Rate Setting Mechanism |
| I.STAFF.2 and 3 | Staff Interrogatories #2 and 3 |
| I.EP.1 and 2 | Energy Probe Interrogatories #1 and 2 |
| I.LPMA.2, 4, 5 and 7 | LPMA Interrogatories #2, 4, 5 and 7 |
| I.OGVG.2 | OGVG Interrogatory #2 |

3. Are the capital pass-through cost adjustments proposed for 2021 rates appropriate?

In the 2019 Rates Decision and Order (EB-2018-0305), the Board denied the proposed one-time adjustment to base rates for certain capital pass-through projects for the Union Rate Zones. In the prefiled evidence, Enbridge Gas has updated the capital pass-through projects to reflect the 2021 revenue requirement of each approved project consistent with the rate treatment in past years.

All parties accept the evidence of Enbridge Gas that it has properly calculated the capital pass-through adjustments for 2021 rates.

Evidence: The evidence in relation to this issue includes the following:

A-2-1ApplicationB-1-1Rate Setting MechanismI.EP.4Energy Probe Interrogatory #4I.LPMA.6LPMA Interrogatory #6Supplementary EP IRResponse to Supplementary EP IR(I.EP.5)Energy Probe Interrogatory #6

4. Is the Parkway Delivery Obligation cost adjustment for the Union Rate Zones calculated properly?

As set out in the prefiled evidence and the attached draft Interim Rate Order for the Union Rate Zones, Enbridge Gas has updated the PDO and Parkway Delivery Commitment Incentive ("PDCI") costs included in 2021 rates for the Union Rate Zones to reflect the 2021 Rate M12 Dawn-Parkway toll and compressor fuel, based on the October 2020 QRAM (EB-2020-0195).

All parties accept the evidence of Enbridge Gas that it has properly calculated the PDO rate adjustment.

As part of the settlement of this item, Enbridge Gas agrees that within its 2022 Rate Adjustment Application (Phase 1), the Company will file evidence detailing what pipeline, non-pipeline and market-based alternative approaches Enbridge Gas has considered in order to determine whether it is cost-effective to eliminate or reduce the PDO and/or PDCI for 2022 and future years.

Evidence: The evidence in relation to this issue includes the following:

| A-2-1 | Application |
|---------------|---------------------------------------|
| B-1-1 | Rate Setting Mechanism |
| В-1-1 Арр. А | Annual PDO Reporting |
| I.STAFF.4 | Staff Interrogatory #4 |
| I.EP.3 and 4 | Energy Probe Interrogatories #3 and 4 |
| I.FRPO.1 to 3 | FRPO Interrogatories #1 to 3 |
| I.OGVG.1 | OGVG Interrogatory #1 |

5. What is the timing for implementation of the proposed Phase 1 changes to 2020 rates?

Enbridge Gas has prepared draft Interim Rate Orders for the EGD and Union Rate Zones reflecting the implementation of the IRM adjustments and the proposed updates to the capital pass-through and PDO costs. The draft Interim Rate Orders are attached as

Appendices "A" and "B", and reflect the impact of updated gas costs based on the October 1, 2020 QRAM decision.

The draft Interim Rate Orders also include the adjustment of the Retail Service Charges to reflect an inflation factor (2.0%) as required by the Board's Report on Energy Retailer Service Charges (EB-2015-0304).

All parties agree that it is appropriate to implement the updated rates as of January 1, 2021, in conjunction with the January 1, 2021 QRAM Application for the EGD and Union Rate Zones. All parties agree that the updated rates should be implemented on an interim basis, so that the impacts resulting from Phase 2 of this Application, if any, can be determined and implemented at a later date if the Board so determines.

Evidence: The evidence in relation to this issue includes the following:

| A-2-1 | Application |
|-------|-------------------------------------|
| B-1-1 | Rate Setting Mechanism |
| D-1 | Draft Rate Örder – EGD Rate Zone |
| D-2 | Draft Rate Order – Union Rate Zones |

Filed: 2020-10-06 EB-2020-0095 Page 1 of 145

APPENDIX A

DRAFT INTERIM RATE ORDER – EGD RATE ZONE

File5dle20202061306 EB52020200995 Pagskible105

ENBRIDGE GAS INC. EGD Rate Zone SUMMARY OF PROPOSED RATE CHANGE BY RATE CLASS

Tab 1 Rate Order Appendix A Page 1 of 4

| | | | | | | Page 1 of 4 |
|-------------|-------------|---|--------------------|--|--|--|
| | | Col. 1 | Col. 2 | Col. 3 | Col. 4 | Col. 5 |
| Line No. | Rate No. | Particulars | Rate Block (m³) | Approved Rates EB-2019-0194 (1) (cents/m ³ *) | Rate Change (2) (cents/m ³ *) | Proposed EB-2020-0095 (cents/m ³ *) |
| INU. | NO. | Falliculais | (111*) | (a) | (b) | (c) = (a+b) |
| 1.01 | RATE 1 | Customer Charge | | \$20.48 | \$0.35 | \$20.83 |
| 1.02 | | Delivery Charge | First 30 | 9.6656 | (0.1096) | 9.5560 |
| 1.02 | | Delivery Charge | Next 55 | 9.0521 | (0.1030) | 8.9497 |
| 1.03 | | | Next 85 | 8.5717 | (0.0968) | 8.4749 |
| 1.05 | | | Over 170 | 8.2135 | (0.0926) | 8.1210 |
| 1.06 | | Gas Supply Load Balancing | | 1.2772 | 0.0053 | 1.2825 |
| 1.07 | | Gas Supply Transportation | | 4.5661 | 0.0004 | 4.5665 |
| 1.08 | | Gas Supply Transportation Dawn | | 0.8174 | 0.0001 | 0.8175 |
| 1.09 | | Gas Supply Commodity - System | | 7.7601 | 0.0013 | 7.7614 |
| | RATE 6 | | | | | |
| 2.01 | RATEO | Customer Charge | | \$71.68 | \$1.22 | \$72.89 |
| 2.02 | | Delivery Charge | First 500 | 9.0152 | 0.0442 | 9.0594 |
| 2.03 | | | Next 1,050 | 6.9033 | 0.0286 | 6.9319 |
| 2.04 | | | Next 4,500 | 5.4245 | 0.0176 | 5.4421 |
| 2.05 | | | Next 7,000 | 4.4743 | 0.0106 | 4.4849 |
| 2.06 | | | Next 15,250 | 4.0521 | 0.0074 | 4.0596 |
| 2.07 | | | Over 28,300 | 3.9461 | 0.0067 | 3.9528 |
| 2.08 | | Gas Supply Load Balancing | | 1.1873 | 0.0050 | 1.1923 |
| 2.09 | | Gas Supply Transportation | | 4.5661 | 0.0004 | 4.5665 |
| 2.10 | | Gas Supply Transportation Dawn | | 0.8174 | 0.0001 | 0.8175 |
| 2.11 | | Gas Supply Commodity - System | | 7.7819 | 0.0017 | 7.7836 |
| | RATE 9 | | | | | |
| 3.01 | | Customer Charge | | \$241.60 | \$4.11 | \$245.71 |
| 3.02 | | Delivery Charge | First 20,000 | 11.5195 | 0.1958 | 11.7153 |
| 3.03 | | | Over 20,000 | 10.7826 | 0.1833 | 10.9659 |
| 3.04 | | Gas Supply Load Balancing | | 0.0155 | 0.0003 | 0.0158 |
| 3.05 | | Gas Supply Transportation | | 4.5661 | 0.0004 | 4.5665 |
| 3.06 | | Gas Supply Transportation Dawn | | 0.8174 | 0.0001 | 0.8175 |
| 3.07 | | Gas Supply Commodity - System | | 7.7243 | 0.0008 | 7.7251 |
| | RATE 100 | | | | | |
| 4.01 | | Customer Charge | | \$124.93 | \$2.12 | \$127.05 |
| 4.02 | | Demand Charge (Cents/Month/m ³) | | 36.9620 | 0.6267 | 37.5887 |
| 4.03 | | Delivery Charge | First 14,000 | 0.1733 | 0.0000 | 0.1733 |
| 4.04 | | | Next 28,000 | 0.1733 | 0.0000 | 0.1733 |
| 4.05 | | | Over 42,000 | 0.1733 | 0.0000 | 0.1733 |
| 4.06 | | Gas Supply Load Balancing | | 1.1873 | 0.0056 | 1.1929 |
| 4.07 | | Gas Supply Transportation | | 4.5661 | 0.0004 | 4.5665 |
| 4.08 | | Gas Supply Transportation Dawn | | 0.8174 | 0.0001 | 0.8175 |
| 4.09 | | Gas Supply Commodity - System | | 7.7819 | 0.0017 | 7.7836 |
| | RATE 110 | | | | | |
| 5.01 | | Customer Charge | | \$601.43 | \$10.22 | \$611.66 |
| 5.02 | | Demand Charge (Cents/Month/m ³) | | 23.5878 | 0.3988 | 23.9866 |
| 5.03 | | Delivery Charge | First 1,000,000 | 0.8196 | (0.0133) | 0.8063 |
| 5.04 | | | Over 1,000,000 | 0.6643 | (0.0166) | 0.6477 |
| 5.05 | | Gas Supply Load Balancing | | 0.2438 | 0.0011 | 0.2449 |
| 5.06 | | Gas Supply Transportation | | 4.5661 | 0.0004 | 4.5665 |
| 5.07 | | Gas Supply Transportation Dawn | | 0.8174 | 0.0001 | 0.8175 |
| 5.08 | | Gas Supply Commodity - System | | 7.7244 | 0.0007 | 7.7252 |
| | | | | | | |

NOTE : * Cents unless otherwise noted.

(1) EB-2019-0194, Exhibit D, Tab 1, Rate Order, Appendix A, Pages 1 - 4, Col. (c) (2) Exhibit D, Tab 1, Rate Order, Working Papers, Schedule 6, Pages 1-3, Col. (f)

ENBRIDGE GAS INC. EGD Rate Zone SUMMARY OF PROPOSED RATE CHANGE BY RATE CLASS (con't)

| | | Col. 1 | Col. 2 | Col. 3 | Col. 4 | Col. 5 |
|--|-------------|--|--|--|--|--|
| Line No. | Rate No. | Particulars | Rate Block (m³) | Approved Rates EB-2019-0194 (1) (cents/m3 *) (a) | Rate Change (2) (cents/m3 *) (b) | Proposed EB-2020-0095 (cents/m3 *) (c) = (a+b) |
| | | | | | | |
| 1.01 1.02 1.03 1.04 1.05 1.06 1.07 1.08 | RATE 115 | Customer Charge Demand Charge (Cents/Month/m ³) Delivery Charge Gas Supply Load Balancing Gas Supply Transportation Gas Supply Transportation Dawn Gas Supply Commodity - System | First 1,000,000 Over 1,000,000 | \$637.53 25.1149 0.4446 0.3438 0.0926 4.5661 0.8174 7.7244 | \$10.84 0.4240 (0.0236) (0.0240) 0.0004 0.0004 0.0001 0.0007 | \$648.36 25.5390 0.4210 0.3198 0.0930 4.5665 0.8175 7.7252 |
| 2.01 2.02 | RATE 125 | Customer Charge Delivery Charge (Cents/Month/m³ of | Contract Dmnd) | \$511.97 10.4657 | \$ 8.70 0.1731 | 520.67 10.6389 |
| 3.00 3.01 | RATE 135 | DEC - MAR Customer Charge Delivery Charge | First 14,000 | \$117.84 7.4867 | \$2.00 0.2214 | \$119.84 7.7081 |
| 3.02 3.03 3.04 3.05 | | Gas Supply Load Balancing Gas Supply Transportation | Next 28,000 Over 42,000 | 6.2240 5.7922 0.0000 4.5661 | 0.1719 0.1375 0.0000 0.0004 | 6.3960 5.9298 0.0000 4.5665 |
| 3.06 3.07 | | Gas Supply Transportation Dawn Gas Supply Commodity - System | | 0.8174 7.7316 | 0.0001 0.0009 | 0.8175 7.7325 |
| 3.08 3.09 3.10 3.11 3.12 3.13 3.14 3.15 | RATE 135 | APR - NOV Customer Charge Delivery Charge Gas Supply Load Balancing Gas Supply Transportation Gas Supply Transportation Dawn Gas Supply Commodity - System | First 14,000 Next 28,000 Over 42,000 | \$117.84 2.4931 1.7671 1.5577 0.0000 4.5661 0.8174 7.7316 | \$2.00 0.0577 0.0322 0.0216 0.0000 0.0004 0.0001 0.0009 | \$119.84 2.5508 1.7993 1.5793 0.0000 4.5665 0.8175 7.7325 |
| | RATE 145 | | | | | |
| 4.00 4.01 4.02 4.03 4.04 4.05 4.06 4.07 4.08 | KATE 149 | Customer Charge Demand Charge (Cents/Month/m ³) Delivery Charge Gas Supply Load Balancing Gas Supply Transportation Gas Supply Transportation Dawn Gas Supply Commodity - System | First 14,000 Next 28,000 Over 42,000 | \$126.29 8.4535 3.5858 2.2121 1.6468 0.5485 4.5661 0.8174 7.7281 | \$2.15 0.1433 1.7453 1.7449 1.7447 0.0025 0.0004 0.0001 0.0008 | \$128.44 8.5968 5.3311 3.9570 3.3915 0.5510 4.5665 0.8175 7.7289 |
| 5.00 5.01 5.02 5.03 5.04 5.05 5.06 5.07 | RATE 170 | Customer Charge Demand Charge (Cents/Month/m ³) Delivery Charge Gas Supply Load Balancing Gas Supply Transportation Gas Supply Transportation Dawn Gas Supply Commodity - System | First 1,000,000 Over 1,000,000 | \$286.00 4.1961 0.5284 0.3253 0.2382 4.5661 0.8174 7.7244 | \$4.86 0.0712 (0.0145) (0.0148) 0.0011 0.0004 0.0001 0.0007 | \$290.86 4.2673 0.5139 0.3105 0.2393 4.5665 0.8175 7.7252 |

NOTE : * Cents unless otherwise noted.

(1) EB-2019-0194, Exhibit D, Tab 1, Rate Order, Appendix A, Pages 1 - 4, Col. (c)
(2) Exhibit D, Tab 1, Rate Order, Working Papers, Schedule 6, Pages 1-3, Col. (f)

ENBRIDGE GAS INC. EGD Rate Zone SUMMARY OF PROPOSED RATE CHANGE BY RATE CLASS (con't)

| | | Col. 1 | Col. 2 | Col. 3 | Col. 4 | Col. 5 |
|-------------|-------------|--|--------------------|--|------------------------------------|--|
| Line No. | Rate No. | Particulars | Rate Block (m³) | Approved Rates EB-2019-0194 (1) (cents/m3 *) | Rate Change (2) (cents/m3 *) | Proposed EB-2020-0095 (cents/m3 *) |
| | | | . , | (a) | (b) | (c) = (a+b) |
| | RATE 200 | | | | | |
| 1.00 | 10112 200 | Customer Charge | | \$0.00 | \$0.00 | \$0.00 |
| 1.01 | | Demand Charge (Cents/Month/m ³) | | 15.2302 | 0.2559 | 15.4861 |
| 1.02 | | Delivery Charge | | 1.1663 | 0.0014 | 1.1678 |
| 1.03 | | Gas Supply Load Balancing | | 1.1093 | 0.0048 | 1.1141 |
| 1.04 | | Gas Supply Transportation | | 4.5661 | 0.0004 | 4.5665 |
| 1.05 | | Gas Supply Transportation Dawn | | 0.8174 | 0.0001 | 0.8175 |
| 1.06 | | Gas Supply Commodity - System | | 7.7243 | 0.0007 | 7.7251 |
| 1.07 | | Gas Supply Commodity - Buy/Sell | | 7.7036 | 0.0004 | 7.7040 |
| | RATE 300 | FIRM SERVICE | | | | |
| 2.00 | | Monthly Customer Charge | | \$511.97 | \$8.70 | \$520.67 |
| 2.01 | | Demand Charge (Cents/Month/m ³) | | 28.3138 | 0.4116 | 28.7254 |
| | | INTERRUPTIBLE SERVICE | | | | |
| 2.02 | | Minimum Delivery Charge (Cents/Month/m | 1 ³) | 0.4057 | 0.0140 | 0.4197 |
| 2.03 | | Maximum Delivery Charge (Cents/Month/n | n³) | 1.1099 | 0.0234 | 1.1333 |
| | RATE 315 | | | | | |
| | | Monthly Customer Charge | | \$153.59 | \$2.61 | \$156.20 |
| 3.00 | | Space Demand Chg (Cents/Month/m ³) | | 0.0537 | 0.0000 | 0.0537 |
| 3.01 | | Deliverability/Injection Demand Chg (Cents | | 22.1344 | 0.0000 | 22.1344 |
| 3.02 | | Injection & Withdrawal Chg (Cents/Month/ | M ³) | 0.2604 | 0.0000 | 0.2604 |
| | RATE 316 | | | | | |
| | | Monthly Customer Charge | | \$153.59 | \$2.61 | \$156.20 |
| 4.00 | | Space Demand Chg (Cents/Month/m ³) | | 0.0537 | 0.0000 | 0.0537 |
| 4.01 | | Deliverability/Injection Demand Chg (Cents | | 5.5775 | 0.0000 | 5.5775 |
| 4.02 | | Injection & Withdrawal Chg (Cents/Month/ | M³) | 0.0913 | 0.0000 | 0.0913 |
| _ | RATE 320 | | | | | |
| 5.00 | | Backstop All | Gas Sold | 12.8540 | (0.0126) | 12.8414 |

NOTE : * Cents unless otherwise noted. (1) EB-2019-0194, Exhibit D, Tab 1, Rate Order, Appendix A, Pages 1 - 4, Col. (c) (2) Exhibit D, Tab 1, Rate Order, Working Papers, Schedule 6, Pages 1-3, Col. (f)

ENBRIDGE GAS INC. EGD Rate Zone SUMMARY OF PROPOSED RATE CHANGE BY RATE CLASS (con't)

| Line Rate <u>No. No.</u> RA1 1.00 1.01 | | Particulars | Rate Block | Approved Rates | Rate | Proposed |
|--|--------|--|---|---------------------|---------------------|-----------------------------|
| RA1 | | Particulars | | EB-2019-0194 (1) | Change (2) | EB-2020-0095 |
| 1.00 | | | (m³) | (cents/m3 *) (a) | (cents/m3 *) (b) | (cents/m3 *) (c) = (a+b) |
| 1.00 | | | | (4) | (6) | (0) = (410) |
| | TE 325 | | | | | |
| | | Transmission & Compression Demand Charge - ATV (\$/Month/10 ³ m ³ | | 0.2120 | 0.0036 | 0.2156 |
| 1.01 | | Demand Charge - Arv (\$/Month/10-11- Demand Charge - Daily Wdrl. (\$/Month/ | | 23.3334 | 0.3967 | 23.7301 |
| 1.02 | | Commodity Charge | 10-11-) | 0.7783 | 0.0050 | 0.7833 |
| .02 | | commonly charge | | 0.1100 | 0.0000 | 0.1000 |
| | | Storage | | | | |
| .03 | | Demand Charge - ATV (\$/Month/10*3 m | | 0.2002 | 0.0034 | 0.2036 |
| .04 | | Demand Charge - Daily Wdrl. (\$/Month/ | [/] 10 ³ m ³) | 22.2599 | 0.3785 | 22.6384 |
| .05 | | Commodity Charge | | 0.0817 | 0.0009 | 0.0826 |
| | | (2) Note: These are UNBUNDLED Rate | 2S | | | |
| RAT | TE 330 | Storage Service - Firm | | | | |
| | | Demand Charge (\$/Month/10 ³ m ³ of AT | V) | 0.4400 | 0.0070 | 0.440 |
| 2.00 | | Minimum | | 0.4122 | 0.0070 | 0.4192 |
| 2.01 | | Maximum | | 2.0612 | 0.0348 | 2.0960 |
| | | Demand Charge (\$/Month/10 ³ m ³ of Dai | ily Withdrawal) | | | |
| 2.02 | | Minimum | | 45.5933 | 0.7751 | 46.368 |
| 2.03 | | Maximum | | 227.9667 | 3.8755 | 231.8422 |
| | | Commodity Charge | | | | |
| 2.04 | | Minimum | | 0.8600 | 0.0059 | 0.8659 |
| 2.05 | | Maximum | | 4.3000 | 0.0296 | 4.329 |
| | | Storage Service - Interruptible | | | | |
| | | Demand Charge (\$/Month/10 ³ m ³ of AT | V) | | | |
| 2.06 | | Minimum | | 0.4122 | 0.0070 | 0.4192 |
| .07 | | Maximum | | 2.0612 | 0.0348 | 2.096 |
| | | Demand Charge (\$/Month/10 ³ m ³ of Dai | ilv Withdrawal) | | | |
| 2.08 | | Minimum | , | 36.4747 | 0.6201 | 37.094 |
| 2.09 | | Maximum | | 182.3736 | 3.1002 | 185.473 |
| | | Commodity Charge | | | | |
| 2.10 | | Commodity Charge Minimum | | 0.8600 | 0.0059 | 0.865 |
| | | Maximum | | 4.3000 | 0.0296 | 4.329 |
| | | | | | | |
| | | Storage Service - Off Peak | | | | |
| | | Commodity Charge | | _ | | |
| 2.12 | | Minimum | | 0.3360 | 0.0009 | 0.336 |
| 2.13 | | Maximum | | 40.8289 | 0.0296 | 40.858 |
| | TE 331 | Tecumseh Transmission Service | | | | |

RATE 331

Firm

Demand Charge (\$/Month/103 m3 of

| 3.00 | Maximum Contracted Daily Delivery) | 5.7781 | 0.0982 | 5.8763 |
|----------|---|---------|--------|---------|
| 3.01 | Interruptible Commodity Charge (\$/10³m³ of gas delivered) | 0.2280 | 0.0000 | 0.2280 |
| RATE 332 | Transportation Service | | | |
| 4.00 | Monthly Contract Demand Charge (\$/10 ³ m ³) | 47.6388 | 0.8099 | 48.4487 |
| 4.01 | Monthly Contract Demand Charge (\$/GJ) | 1.2364 | 0.0210 | 1.2574 |
| 4.02 | Authorized Overrun Charge (\$/10 ³ m ³) | 1.8794 | 0.0320 | 1.9114 |
| 4.03 | Authorized Overrun Charge (\$/GJ) | 0.0488 | 0.0008 | 0.0496 |

NOTE : * Cents unless otherwise noted.
(1) EB-2019-0194, Exhibit D, Tab 1, Rate Order, Appendix A, Pages 1 - 4, Col. (c)
(2) Exhibit D, Tab 1, Rate Order, Working Papers, Schedule 6, Pages 1-3, Col. (f)

| | | | | Filed: 2020-10-06 EB-2020-0095 |
|----------------------|--------------------------|---|--------------|---|
| | | RATE HANDBOOK | | Page 6 of 145 Filed 2020-06-30 EB-2020-0095 Exhibit D Tab 1 Rate Order Appendix B |
| | | ENBRIDGE GAS INC | ` | Page 1 of 69 |
| | <u>HANDB</u> | EGD RATE ZONE OOK OF RATES AND DISTRIBUT | ION SERVICES | 2 |
| | | INDEX | | |
| I | PART I: | GLOSSARY OF TERMS | Pa | age 1 |
| I | PART II: | RATES AND SERVICES AVAIL | ABLE Pa | age 4 |
| I | PART III: | TERMS AND CONDITIONS - APPLICABLE TO ALL SERVIC | ES Pa | age 5 |
| I | PART IV: | TERMS AND CONDITIONS - DIRECT PURCHASE ARRANG | EMENTS Pa | age 8 |
| I | PART V: | RATE SCHEDULES | Pa | ge 11 |
| | | | | |
| | | | | |
| Issued: Replaces: | 2021-01-01 2020-10-01 | | EEN | BRIDGE |

Part I

GLOSSARY OF TERMS

In this Handbook of Rates and Distribution Services, each term set out below shall have the meaning set out opposite it:

Annual Turnover Volume ("ATV"): The sum of the contracted volumes injected into and withdrawn from storage by an applicant within a contract year.

Annual Volume Deficiency: The difference between the Minimum Annual Volume and the volume actually taken in a contract year, if such volume is less than the Minimum Annual Volume.

Applicant: The party who makes application to the Company for one or more of the services of the Company and such term includes any party receiving one or more of the services of the Company.

Authorized Volume: In regards to Sales Service Agreements, the Contract Demand.

In regards to Bundled Transportation Service arrangements, the Contract Demand (CD) less the amount by which the Applicant's Mean Daily Volume (MDV) exceeds the Daily Delivered Volume (Delivery) and less the volume by which the Applicant has been ordered to curtail or discontinue the use of gas (Curtailment Volume) or otherwise represented as:

CD – (MDV – Delivery) – Curtailment Volume

Back-stopping: A service whereby alternative supplies of gas may be available in the event that an Applicant's supply of gas is not available for delivery to the Company.

Banked Gas Account: A record of the amount of gas delivered by the Applicant to the Company in respect of a Terminal Location (credits) and of volume of gas taken by the Applicant at the Terminal Location (debits)

Billing Contract Demand: Applicable only to new customers who take Dedicated Service under Rate 125. The Company and the Applicant shall determine a Billing Contract Demand which would result in annual revenues over the term of the contract that would enable the Company to recover the invested capital, return on capital, and O&M costs of the Dedicated Service in accordance with its system expansion policies.

Billing Month: A period of approximately thirty (30) days following which the Company renders a bill to an applicant. The billing month is determined by the Company's monthly Reading and Billing Schedule.

With respect to rate 135 LVDC's, there Page 7 eight45 summer months and four winter months.

Board: Ontario Energy Board. (OEB)

Bundled Service: A service in which the demand for natural gas at a Terminal Location is met by the Company utilizing Load balancing resources.

Buy/Sell Arrangement: An arrangement, the terms of which are provided for in one or more agreements to which one or more of an end user of gas (being a party that buys from the Company gas delivered to a Terminal Location), an affiliate of an end user and a marketer, broker or agent of an end user is a party and the Company is a party, and pursuant to which the Company agrees to buy from the end user or its affiliate a supply of gas and to sell to the end user gas delivered to a Terminal Location served from the gas distribution network. The Company will not enter into any new buy/sell agreement after April 1, 1999.

Buy/Sell Price: The Price per cubic meter which the Company would pay for gas purchased pursuant to a Buy/Sell Arrangement in which the purchase takes place in Ontario.

Commodity Charge: A charge per unit volume of gas actually taken by the Applicant, as distinguished from a demand charge which is based on the maximum daily volume an Applicant has the right to take.

Company: Enbridge Gas Inc.

Contract Demand: A contractually specified volume of gas applicable to service under a particular Rate Schedule for each Terminal Location which is the maximum volume of gas the Company is required to deliver on a daily basis under a Large Volume Distribution Contract.

Cubic Metre ("m³"): That volume of gas which at a temperature of 15 degrees Celsius and at an absolute pressure of 101.325 kilopascals ("kPa") occupies one cubic metre. "10³m³" means 1,000 cubic metres.

Curtailment: An interruption in an Applicant's gas supply at a Terminal Location resulting from compliance with a request or an order by the Company to discontinue or curtail the use of gas.

Curtailment Credit: A credit available to interruptible customers to recognize the benefits they provide to the system during the winter months.

Curtailment Delivered Supply (CDS): An additional volume of gas, in excess of the Applicant's Mean Daily Volume and determined by mutual agreement between the Applicant and the Company, which is Nominated and delivered by or on behalf of the Applicant to a point

| 021-01-01 2020-10-01 | Page 1 of 10 | ENBRIDGE |
|-----------------------------|--------------|----------|
| | | |

of interconnection with the Company's distribution system on a day of Curtailment.

Customer Charge: A monthly fixed charge that reflects being connected to the gas distribution system.

Daily Consumption vs Gas Quantity: The volume of natural gas taken on a day at a Terminal Location as measured by daily metering equipment or, where the Company does not own and maintain daily metering equipment at a Terminal Location, the volume of gas taken within a billing period divided by the number of days in the billing period.

Daily Delivered Volume: The volume of gas accepted by the Company as having been delivered by an Applicant to the Company on a day.

Dedicated Service: An Unbundled Service provided through a gas distribution pipeline that is initially constructed to serve a single customer, and for which the volume of gas is measured through a billing meter that is directly connected to a third party transporter or other third party facility, when service commences.

Delivery Charge: A component of the Rate Schedule through which the Company recovers its operating costs.

Demand Charge: A fixed monthly charge which is applied to the Contract Demand specified in a Service Contract.

Demand Overrun: The amount of gas taken at a Terminal Location exceeding the Contract Demand.

Direct Purchase: Natural gas supply purchase arrangements transacted directly between the Applicant and one or more parties, including the Company.

Disconnect and Reconnect Charges: The charges levied by the Company for disconnecting or reconnecting an Applicant from or to the Company's distribution system.

Diversion: Delivery of gas on a day to a delivery point different from the normal delivery point specified in a Service Contract.

EGD Rate Zone: The geographic areas within which the Company provides the services set out in this Rate Handbook formerly provided by Enbridge Gas Distribution Inc. prior to its amalgamation with Union Gas Limited on January 1, 2019, as such areas may be amended from time to time.

Firm Service: A service for a continuous delivery of gas without curtailment, except under extraordinary circumstances.

Firm Transportation ("FT"): Firm Transportation service offered by upstream pipelines to move gas from

a receipt point to a delivery point, as define age by other pipeline.

Force Majeure: Any cause not reasonably within the control of the Company and which the Company cannot prevent or overcome with reasonable due diligence, including:

(a) physical events such as an act of God, landslide, earthquake, storm or storm warning such as a hurricane which results in evacuation of an affected area, flood, washout, explosion, breakage or accident to machinery or equipment or lines of pipe used to transport gas, the necessity for making repairs to or alterations of such machinery or equipment or lines of pipe or inability to obtain materials, supplies (including a supply of services) or permits required by the Company to provide service;

(b) interruption and/or curtailment of firm transportation by a gas transporter for the Company;

(c) acts of others such as strike, lockout or other industrial disturbance, civil disturbance, blockade, act of a public enemy, terrorism, riot, sabotage, insurrections or war, as well as physical damage resulting from the negligence of others;

(d) in relation to Load Balancing, failure or malfunction of any storage equipment or facilities of the Company; and

(e) governmental actions, such as necessity for compliance with any applicable laws.

Gas: Natural Gas.

Gas Delivery Agreement: A written agreement pursuant to which the Company agrees to transport gas on the Applicant's behalf to a specified Terminal Location.

Gas Distribution Network: The physical facilities owned by the Company and utilized to contain, move and measure natural gas.

Gas Sale Contract: A written agreement pursuant to which the Company agrees to supply and deliver gas to a specified Terminal Location.

Gas Supply Charge: A charge for the gas commodity purchased by the applicant.

Gas Supply Load Balancing Charge: A charge in the Rate Schedules where the Company recovers the cost of ensuring gas supply matches consumption on a daily basis.

 Issued:
 2021-01-01

 Replaces:
 2020-10-01

Page 2 of 10

General Service Rates: The Rate Schedules applicable to those Bundled Services for which a specific contract between the Company and the Applicant is not generally required. The General Service Rates include Rates 1, 6, and 9 of the Company.

Gigajoule ("GJ"): See Joule.

Hourly Demand: A contractually specified volume of gas applicable to service under a particular Rate Schedule which is the maximum volume of gas the Company is required to deliver to an Applicant on a hourly basis under a Service Contract.

Imperial Conversion Factors:

| • | | |
|---------------------------|----|---|
| Volume: | | |
| 1,000 cubic feet (cf) | = | 1 Mcf |
| | = | 28.32784 cubic metres |
| (m ³) | | |
| 1 billion cubic feet (cf) | = | 28.32784 10 ⁶ m ³ |
| | | |
| Pressure: | | |
| 1 pound force per | | |
| | =6 | 6.894757 kilopascals (kPa) |
| 1 inch Water Column (in | | |
| | _ | 0.249 kPa (15.5°C) |
| 4 standard stress is been | = | · · · · · · · · · · · · · · · · · · · |
| 1 standard atmosphere | = | 101.325 kPa |
| Faarmu | | |
| Energy: | | |
| 1 million British thermal | | |
| | = | 1.055056 gigajoules (GJ) |
| 948,213.3 Btu | = | 1 GJ |
| | | |
| Monetary Value: | | |
| \$1 per Mcf | = | \$0.03530096 per m ³ |
| \$1 per MMBtu | = | \$0.9482133 per GJ |
| Ŧ Ţ - ··· - ··· | | •••••••••••••••••••••••••••••••••••••• |

Interruptible Service: Gas service which is subject to curtailment for either capacity and/or supply reasons, at the option of the Company.

Intra-Alberta Service: Firm transportation service on the Nova pipeline system under which volumes are delivered to an Intra-Alberta point of acceptance.

Joule ("J"): The amount of work done when the point of application of a force of one newton is displaced a distance of one metre in the direction of the force. One megajoule ("MJ") means 1,000,000 joules; one gigajoule ("GJ") means 1,000,000 joules.

Large Volume Distribution Contract: (LVDC): A written agreement pursuant to which the Company agrees to supply and deliver gas to a specified Terminal Location.

Large Volume Distribution Contract Rates: The Rate Schedules applicable for annual consumption exceeding 340,000 cubic metres of gas per Fage 60 of fdr45 which a specific contract between the Company and the Applicant is required.

Load-Balancing: The balancing of the gas supply to meet demand. Storage and other peak supply sources, curtailment of interruptible services, and diversions from one delivery point to another may be used by the Company.

Make-up Volume: A volume of gas nominated and delivered, pursuant to mutually agreed arrangements, by an Applicant to the Company for the purpose of reducing or eliminating a net debit balance in the Applicant's Banked Gas Account.

Mean Daily Volume (MDV): The volume of gas which an Applicant who delivers gas to the Company, under a T-Service arrangement, agrees to deliver to the Company each day in the term of the arrangement.

Metric Conversion Factors:

| Volume: 1 cubic metre (m ³) = 1,000 cubic metres 10 ³ m ³ | 35.30096 cubic feet (cf) = |
|--|--|
| = | 00,000,000 |
| = | |
| 28.32784 m ³ = | 1 Mcf |
| Pressure: 1 kilopascal (kPa) = | 1,000 pascals |
| = | 0.145 pounds per square inch |
| (p.s.i.) 101.325 kPa = | one standard atmosphere |
| Energy: 1 megajoule (MJ) = = | |
| (Btu) 1 gigajoule (GJ) = 1.055056 GJ = | |
| Monetary Value: \$1 per 10³m³ = \$1 per gigajoule = | \$0.02832784 per Mcf \$1.055056 per MMBtu |

Minimum Annual Volume: The minimum annual volume as stated in the customer's contract, also Section E.

Natural Gas: Natural and/or residue gas comprised primarily of methane.

Nominated Volume: The volume of gas which an Applicant has

advised the Company it will deliver to the Company in a day.

 Issued:
 2021-01-01

 Replaces:
 2020-10-01

Nominate, Nomination: The procedure of advising the Company of the volume which the Applicant expects to deliver to the Company in a day.

Ontario Energy Board or OEB: An agency of the Ontario Government which, amongst other things, approves the Company's Rate Schedules (Part V of this HANDBOOK) and the matters described in Parts III and IV of this HANDBOOK.

Point of Acceptance: The point at which the Company accepts delivery of a supply of natural gas for transportation to, or purchase from, the Applicant.

Rate Schedule: A numbered rate of the Company as fixed or approved by the OEB. that specifies rates, applicability, character of service, terms and conditions of service and the effective date.

Seasonal Credit: A credit applicable to Rate 135 customers to recognize the benefits they provide to the storage operations during the winter period.

Service Contract: An agreement between the Company and the Applicant which describes the responsibilities of each party in respect to the arrangements for the Company to provide Sales Service or Transportation Service to one or more Terminal Locations.

System Sales Service: A service of the Company in which the Company acquires and sells to the Applicant the Applicant's natural gas requirements.

T-Service: Transportation Service.

Terminal Location: The building or other facility of the Applicant at or in which natural gas will be used by the Applicant.

Transportation Service: A service in which the Company agrees to transport gas on the Applicant's behalf to a specified Terminal Location.

Unbundled Service: A service in which the demand for natural gas at a Terminal Location is met by the Applicant contracting for separate services (upstream transportation, load balancing/storage, transportation on the Company's distribution system) of which only Transportation Service is mandatory with the Company.

Western Canada Buy Price: The price per cubic metre which the Company would pay for gas pursuant to a Buy/Sell Agreement in which the purchase takes place in Western Canada.

PART II

RATES AND SERVICES AVAILABLE

Issued: 2021-01-01 Replaces: 2020-10-01 The provisions of this PART II are intended Pager 10 ide 145 general description of services offered by the Company in the EGD Rate Zone and certain matters relating thereto. Such provisions are not definitive or comprehensive as to their subject matter and may be changed by the Company at any time without notice.

SECTION A - INTRODUCTION 1. In Franchise Services

The Company provides in franchise services for the transportation of natural gas from the point of its delivery to the Company to the Terminal Location at which the gas will be used. The natural gas to be transported may be owned by the Applicant for service or by the Company. In the latter case, it will be sold to the customer at the outlet of the meter located at the Terminal Location.

Applicants may elect to have the Company provide allinclusively the services which are mutually agreed to be required or they may select (from the 300 series of rates, and Rate 125) only the amounts of those services which they consider they need.

The all-inclusive services are provided pursuant to Rates 1, 6 and 9, ("the General Service Rates") and Rates 100, 110, 115, 135, 145, and 170 ("the Large Volume Service Rates"). Individual services are available under Rates 125, 300, 315, and 316 ("the Unbundled Service Rates").

Service to residential locations is provided pursuant to Rate 1.

Service which may be interrupted at the option of the Company is available, at rates lower than would apply for equivalent service under a firm rate schedule, pursuant to Rates 145, 170. Under all other rate schedules, service is provided upon demand by the Applicant, i.e., on a firm service basis.

2. Ex-Franchise Services

The Company provides ex-franchise services for the transportation of natural gas through its distribution system to a point of interconnection with the distribution system of other distributors of natural gas. Such service is provided pursuant to Rate 200 and provides for the bundled transportation of gas owned by the Company, owned by customers of that distributor, or owned by that distributor.

For the purposes of interpreting the terms and conditions contained in this Handbook of Rates and Distribution Services the ex -franchise distributor shall be considered to be the applicant for the transportation

Page 4 of 10



of its customer owned gas and shall assume all the obligations of transportation as if it owned the gas.

Nominations for transportation service must specify whether the volume to be transported is to displace firm or interruptible demand or general service.

In addition, the Company provides Compression, Storage, and Transmission services on its Tecumseh system under Rates 325, 330 and 331.

SECTION B -DIRECT PURCHASE ARRANGEMENTS

Applicants who purchase their natural gas requirements directly from someone other than the Company or who are brokers or agents for an end user, may arrange to transport gas on the Company's distribution network using one of the following options: a) in conjunction with a Western Buy/Sell Arrangement, b) Ontario Delivery Transportation Service Arrangement, whether Bundled or Unbundled, c) Western Bundled Transportation Service Arrangement or d) Dawn Bundled Transportation Service.

A. Western Canada

Buy/Sell in a Western Canada Buy/Sell Arrangement the Applicant delivers gas to a point in Western Canada which connects with the transmission pipeline of TransCanada PipeLines Limited. At that point, the Company purchases the gas from the Applicant at a price specified in Rider 'B' of the rate schedules less the costs for transmission of the gas from the point of purchase to a point in Ontario at which the Company's gas distribution network connects with a transmission pipeline system. The Company will not be entering into any new Western Canada buy/sell arrangements after April 1, 1999.

B. Ontario Delivery T-Service Arrangement

In an Ontario Delivery T-Service Arrangement the Applicant delivers gas, to a contractually agreed-upon point of acceptance in Ontario.

Delivery from the point of direct interconnection with the Company's gas distribution network to a Terminal Location served from the Company's gas distribution network may be obtained by the Applicant either under the Bundled Service Rate Schedules or under the Unbundled Service Rate Schedules.

(i) Bundled T-Service

Bundled T-Service is so called because all of the services required by the Applicant (delivery and load balancing) are provided for the prices specified in the

applicable Rate Schedule. In a Bundletage \$\$ arrangement the Applicant contracts to deliver each day to the Company a Mean Daily Volume of gas. Fluctuations in the demand for gas at the Terminal Location are balanced by the Company.

(ii) Unbundled T-Service

The Unbundled Service Rates allow an Applicant to contract for only such kinds of service as the Applicant chooses. The potential advantage to an Applicant is that the chosen amounts of service may be less than the amounts required by an average customer represented in the applicable Rate Schedule, in which case the Applicant may be able to reduce the costs otherwise payable under Bundled T-Service.

C. Western Delivery T-Service Arrangement

In a Western Delivery T-Service Arrangement the Applicant contracts to deliver each day to a point on the TransCanada PipeLines Ltd. transmission system in Western Canada a Mean Daily Volume of gas plus fuel gas. Delivery from that point to the Terminal Location is carried out by the Company using its contracted capacity on the TransCanada PipeLines Limited system and its gas distribution network. Unbundled T-Service in Ontario is not available with the Western Delivery Option.

An Applicant desiring to receive Transportation Service or to establish a Buy/Sell Agreement must first enter into the applicable written agreements with the Company.

D. Dawn Delivery T-Service Arrangement

In a Dawn Delivery T-Service Arrangement the Applicant contracts to deliver each day to the Dawn natural gas hub as point of acceptance the Mean Daily Volume of gas. Delivery from that point to the Terminal Location is carried out by the Company using capacity of facilities upstream of the distribution system and its gas distribution network.

PART III

TERMS AND CONDITIONS APPLICABLE TO ALL SERVICES

The provisions of this PART III are applicable to, and only to, Sales Service and Transportation Service.

SECTION A - AVAILABILITY

Issued: 2021-01-01 Replaces: 2020-10-01 Unless otherwise stated in a Rate Schedule, the Company's rates and services are available throughout the EGD Rate Zone. Transportation Service and/or Sales Service will be provided subject to the Company having the capacity in its gas distribution network to provide the service requested. When the Company is requested to supply the natural gas to be delivered, service shall be available subject to the Company having available to it a supply of gas adequate to meet the requirement without jeopardizing the supply to its existing customers.

Service shall be made available after acceptance by the Company of an application for service to a Terminal Location at which the natural gas will be used.

SECTION B - ENERGY CONTENT

The price of natural gas sold at a Terminal Location is based on the assumption that each cubic metre of such natural gas contains a certain number of megajoules of energy which number is specified in the Rate Schedules. Variations in cost resulting from the energy content of the gas actually delivered to the Company by its supplier(s) differing from the assumed energy content will be recorded and used to adjust future bills. Such adjustments shall be made in accordance with practices approved from time to time by the Ontario Energy Board.

SECTION C - SUBSTITUTION PROVISION

The Company may deliver gas from any standby equipment provided that the gas so delivered shall be reasonably equivalent to the natural gas normally delivered.

SECTION D - BILLS

Bills will be mailed or delivered monthly or at such other time period as set out in the Service Contract. Gas consumption to which the Company's rates apply will be determined by the Company either by meter reading or by the Company's estimate of consumption where meter reading has not occurred. The rates and charges applicable to a billing month shall be those applicable to the calendar month which includes the last day of the billing month.

SECTION E - MINIMUM BILLS

The minimum bill per month applicable to service under any particular Rate Schedule shall be the Customer Charge plus any applicable Contract Demand Charges for Delivery, Gas Supply Load Balancing, and Gas Supply and any applicable Direct Purchase Administration Charge, all as provided Páge 12 othe45 applicable Rate Schedule.

In addition, for service under each of the Large Volume Distribution Contact Rates, if in a contract year a volume of gas equal to or greater than the product of the Contract Demand multiplied by a contractually specified multiple of the Contract Demand ("Minimum Annual Volume") is not taken at the Terminal Location the Applicant shall pay, in addition to the minimum monthly bills, the amount obtained when the difference between the Minimum Annual Volume and the volume taken in the contract year (such difference being the Annual Volume Deficiency) is multiplied by the applicable Minimum Bill Charge(s) as provided for in the applicable Rate Schedule. Notwithstanding the foregoing, the Minimum Annual Volume shall be the greater of the Minimum Annual Volume as determined above and 340,000 m³.

If gas deliveries to the Terminal Location have been ordered to be curtailed or discontinued in a contract year at the request of the Company and have been curtailed or discontinued as ordered, the Minimum Annual Volume shall be reduced for each day of curtailment or discontinuance by the excess of the Contract Demand over the volume delivered to the Terminal Location on such day.

SECTION F - PAYMENT CONDITIONS

Charges from the Company are due when the bill is received, which is considered to be three days after the date the bill is rendered, or within such other time period as set out in the Service Contract. A late payment charge of 1.5% per month (19.56% effectively per annum) of all of the unpaid Company charges, including all applicable federal and provincial taxes, is applied to the account on the seventeenth (17th) day following the date the bill is due.

SECTION G - TERM OF ARRANGEMENT

When gas service is provided and there is no written agreement in effect relating to the provision of such service, the term for which such service is to continue shall be one year. The term shall automatically be extended for a further year immediately following the expiry of any initial one year term or one year extension unless reasonable notice to terminate service is given to the Company, in a manner acceptable to the Company, prior to the expiry of the term. An Applicant receiving such service who temporarily discontinues service in the initial one year term or any one year extension and does not pay all the minimum bills for the period of such temporary discontinuance of service shall, upon the continuance of service, be liable to pay

 Issued:
 2021-01-01

 Replaces:
 2020-10-01

an amount equal to the unpaid minimum bills for such period. When a written agreement is in effect relating to the provision of gas service, the term for which such service is to continue shall be as provided for in the agreement.

SECTION H - RESALE PROHIBITION

Gas taken at a Terminal Location shall not be resold other than in accordance with all applicable laws and regulations and orders of any governmental authority, including the OEB, having jurisdiction.

SECTION I - MEASUREMENT

The Company will install, operate and maintain at a Terminal Location such measurement equipment of suitable capacity and design as is required to measure the volume of gas delivered. Any special conditions for measurement are contained in the General Terms and Conditions which form part of each Large Volume Distribution Contract.

SECTION J - RATES IN CONTRACTS

Notwithstanding any rates for service specified in any Service Contract, the rates and charges provided for in an applicable Rate Schedule shall apply for service rendered on and after the effective date stated in such Rate Schedule until such Rate Schedule ceases to be applicable.

SECTION K - ADVICE RE: CURTAILMENT

The Company, if requested, will advise Applicants taking interruptible service of its estimate of service curtailment for the forthcoming winter. Such estimate will be provided as guidance to the Applicant in arranging for alternate fuel supply requirements. Abnormal weather and/or other unforeseen events may cause greater or lesser curtailment of service than expected.

SECTION L - DAILY DELIVERED VOLUMES

For purposes including that of calculating daily overrun gas volumes, the Company will recognize as having been delivered to it on a given day the sum of:

a) the volume of gas delivered under Intra-Alberta transportation arrangements, if any, plus;

b) the volume of gas delivered under FT transportation arrangements, if any, plus;

SECTION M - AUTHORIZED OVERRUN GAS

2021-01-01

Replaces: 2020-10-01

Issued:

If an Applicant requests permission to Page edi other 5 Authorized Volume for a day, and such authorization is granted, such gas shall constitute Authorized Overrun Gas. Such gas shall either be sold by the Company to the Applicant pursuant to the provisions of Rate 320 applicable on such day, or, at the Company's sole discretion, under the Rate Schedule the customer is purchasing prior to such request. If the Applicant is supplying their own gas requirements and if the Applicant request and at the Company's sole discretion, such Overrun Gas will be debited to the Applicant's Banked Gas Account.

SECTION N - UNAUTHORIZED SUPPLY OVERRUN GAS

If an Applicant for Transportation Service pursuant to the General Service Rates on any day delivers to the Company a Daily Delivered Volume which is less than the Mean Daily Volume, the volume of gas by which the Mean Daily Volume applicable to such day exceeds the Daily Delivered Volume delivered by the Applicant to the Company on such day shall constitute Unauthorized Supply Overrun Gas and shall be deemed to have been taken and purchased on such day. The rate applicable to such volume shall be 150% of the highest price on each day on which an overrun occurred for the calendar month as published in the Gas Daily for the Niagara and Iroquois export points for the CDA and the EDA delivery areas respectively.

Unauthorized Supply Overrun Gas for a day applicable to a Service Contract with an Applicant for service under the Large Volume Distribution Contract Rates is:

- (a) the volume of gas by which the Daily Gas Quantity under the Service Contract on such day exceeds the Authorized Volume for such day, if any plus
- (b) if the day is in the months of December to March inclusive for an Applicant taking service on Rate 135 under Option a) or if the day is in the month of December under Option b), or if the day is a day on or in respect of which the Applicant has been requested in accordance with the Service Contract to curtail or discontinue the use of gas and the Service Contract is in whole or in part for interruptible Transportation Service, the volume of gas, if any, by which
- (i) the Mean Daily Volume set out in the Service Contract and is applicable to such day exceeds
- (ii) the Daily Delivered Volume delivered by the Applicant to the Company on such day, which excess

Page 7 of 10



volume of gas shall be deemed to have been taken and purchased by the Applicant on such day.

The Applicant shall pay the Company for Unauthorized Supply Overrun Gas at the rate applicable to Unauthorized Supply Overrun Gas as provided for in the Rate Schedule(s) applicable to the Service Contract.

An Applicant taking service pursuant to a Gas Delivery Agreement and a Large Volume Distribution Contract Rate must provide two business days notice to the Company of the Applicant's intention to deliver a Daily Delivered Volume which is less than the Mean Daily Volume for a specified time period. Failure to provide proper notice will result in Unauthorized Supply Overrun Gas calculated as the difference between Daily Delivered Volume and the Mean Daily Volume.

Unauthorized Supply Overrun Gas for a day applicable to a Service Contract with an Applicant for service under Rate 125 or Rate 300 shall be determined from the provisions of the applicable Rate Schedule. The Applicant shall pay the Company for Unauthorized Supply Overrun Gas at the rate applicable to Unauthorized Supply Overrun Gas as provided for in the Rate Schedule(s) applicable to the Service Contract.

<u>SECTION O – COMPANY RESPONSIBILTY AND</u> <u>LIABILITY</u>

This Section O applies only to gas distribution service under Rates 1, 6 and 9, and does not replace or supercede the terms in any applicable Service Contract.

The Company shall make reasonable efforts to maintain, but does not guarantee, continuity of gas service to its customers. The Company may, in its sole discretion, terminate or interrupt gas service to customers;

- (a)to maintain safety and reliability on, or to facilitate construction, installation, maintenance, repair, replacement or inspection of the Company's facilities; or
- (b)for any reason related to dangerous or hazardous circumstances, emergencies or Force Majeure.

The Company shall not be liable for any loss, injury, damage, expense, charge, cost or liability of any kind, whether direct, indirect, special or consequential in nature, (excepting only direct physical loss, injury or damage to a customer or a customer's property, resulting from the negligent acts or omis Bigges 14 for the 5 Company, its employees or agents) arising from or connected with any failure, defect, fluctuation or interruption in the provision of gas service by the Company to its customers.

SECTION P – OBLIGATION FOR LARGE CUSTOMERS TO PROVIDE CONSUMPTION AND EMERGENCY CONTACT INFORMATION

All customers whose annual consumption exceeds 1,000,000 m3 are obligated to provide their expected annual consumption, peak demand, and emergency contact information to the Company annually.

PART IV

TERMS AND CONDITIONS – DIRECT PURCHASE ARRANGEMENTS

Any Applicant, at the time of applying for service, may elect, in and for the term of any Service Contract, to deliver its own natural gas requirements to the Company and the Company shall deliver gas to a Terminal Location as required by the Applicant, subject to the terms and conditions contained in the applicable Rate Schedule and in the Service Contract. For Buy/Sell Arrangements and Bundled T-Service the deliveries by the Applicant to the Company shall be at the Applicant's estimated mean daily rate of consumption.

Backstopping of an Applicant's natural gas supply for Transportation Service arrangements will be available pursuant to Rate 320 subject to the Company's ability to do so using reasonable commercial efforts. Gas Purchase Agreements in respect to Buy/Sell Arrangements shall specify terms and conditions available to the Company to alleviate certain consequences of the Applicant's failure to deliver the required volume of gas.

The following Terms and Conditions shall apply to, and only to, Transportation Service and/or Gas Purchase Agreements.

SECTION A - NOMINATIONS

An Applicant delivering gas to the Company pursuant to a contract is responsible for advising the Company, by means of a contractually specified Nomination procedure, of the daily volume of gas to be delivered to the Company by or on behalf of the Applicant.

An initial daily volume must be Nominated by a contractually specified time before the first day on

| damage to a castemer of a castemer of property, | contractually sp | pecined time | belore the his | uay | 011 |
|---|------------------|--------------|----------------|-----|-----|
| Issued: 2021-01-01 P. Replaces: 2020-10-01 | Page 8 of 10 | E | NBRID | ĜE | |

which gas is to be delivered to the Company. Any Nomination, once accepted by the Company, shall be considered as a standing nomination applicable to each subsequent day in a contract term unless specifically varied by written notice to the Company.

A contract may specify certain contractual provisions that are applicable in the event that an Applicant either fails to advise of a revised daily nomination or fails to deliver the daily volume so nominated.

A Nominated Volume in excess of the Applicant's Maximum Daily Volume as specified in the Service Contract will not be accepted except as specifically provided for in any contract.

SECTION B - OBLIGATION TO DELIVER

During any period of curtailment or discontinuance of Bundled interruptible Transportation Service as ordered by the Company, any Applicant supplying its own gas requirements must, on such day, deliver to the Company the Mean Daily Volume of gas specified in any Service Contract.

Each Applicant taking service pursuant to a Gas Delivery Agreement and a Large Volume Distribution Contract Rate is obligated to deliver the Mean Daily Volume of gas as specified in any Service Contract, unless the Applicant provides two business days notice to the Company of the Applicant's intention to deliver a Daily Delivered Volume which is less than the Mean daily Volume for a specified time period.

An Applicant taking service on Rate 135 under Option a) must deliver to the Company the Mean Daily Volume of gas specified in the Service Contract in the months of December to March, inclusive.

An Applicant taking service on Rate 135 under Option b) must deliver to the Company the Modified Mean Daily Volume of gas specified in the Service Contract in the month of December.

Applicants taking service on General Service rates pursuant to a Direct Purchase Agreement must, on each day in the term of such agreement, deliver to the Company the Mean Daily Volume of gas specified in such agreement.

SECTION C - DIVERSION RIGHTS

Subject to compliance with the Terms and Conditions of all Required Orders, an Applicant who has entered into a Transportation Service Agreement or Agreements which provide(s) for deliveries to the Company for more than one Terminal Location shall have the right, on such terms and only on such terms as ar **Page (fbed)** in the applicable Transportation Service Agreement, to divert deliveries from one or more contractually specified Terminal Locations to other contractually specified Terminal Locations.

SECTION D - BANKED GAS ACCOUNT (BGA)

For T-Service Applicants, the Company shall keep a record ("Banked Gas Account") of the volume of gas delivered by the Applicant to the Company in respect of a Terminal Location (credits) and of the volume of gas taken by the Applicant at the Terminal Location (debits). (Any volume of gas sold by the Company to the Applicant in respect to the Terminal Location shall not be debited to the Banked Gas Account). The Company shall periodically report to the Applicant the net balance in the Applicant's Banked Gas Account.

SECTION E - DISPOSITION OF BANKED GAS ACCOUNT (BGA) BALANCES

A. The following Terms and Conditions shall apply to Bundled T-Service:

(a) At the end of each contract year, disposition of any net debit balance in the Banked Gas Account (BGA) shall be made as follows:

The Applicant may elect to return to the Company, in kind, during the one hundred and eighty (180) days following the end of the contract year, that portion of any debit balance in the Banked Gas Account as at the end of the contract year not exceeding a tolerance volume of 5.5% times MDV deliveries for the contract term, by the Applicant delivering to the Company on days agreed upon by the Company and the Applicant a volume of gas greater than the Mean Daily Volume, if any, applicable to such day under a Service Contract. Any volume of gas returned to the Company as aforesaid shall not be credited to the Banked Gas Account in the subsequent contract year. Any debit balance in the Banked Gas Account as at the end of the contract year which is not both elected to be returned, and actually returned, to the Company as aforesaid shall be deemed to have been sold to the Applicant and the Applicant shall pay for such gas within ten (10) days of the rendering of a bill therefor. The rate applicable to such gas shall be:

(1) For Bundled Western T-Service, 120% of the average price over the contracted year, based on the published index price for the Monthly AECO/NIT supply adjusted for Nova's AECO to Empress transportation tolls and compressor fuel costs.

Issued: 2021-01-01 Replaces: 2020-10-01

- (2) For Bundled Dawn T-Service, 120% of the average price over the contracted year, based on the published index price for the Monthly AECO/NIT supply adjusted for Nova's AECO to Empress transportation tolls including compressor fuel costs, plus the Company's average transportation cost to its franchise area over the contract year and less the Company's average Dawn T-Service transportation cost to the franchise area over the contract year.
- (3) For Bundled Ontario T-Service, 120% of the average price over the contracted year, based on the published index price for the Monthly AECO/NIT supply adjusted for Nova's AECO to Empress transportation tolls and compressor fuel costs, plus the Company's average transportation cost to its franchise area over the contract year.
- (b) A credit balance in the Banked Gas Account as at the end of the contract year must be eliminated in one or more of the following manners, namely:
- (i) Subject to clause (ii), if the Applicant continues to take service from the Company under a contract pursuant to which the Applicant delivers gas to the Company, that portion of such balance which does not exceed a tolerance volume of 5.5% times MDV deliveries for the contract year may be carried forward as a credit to the Banked Gas Account for the next succeeding contract year. Any volume within the tolerance shall be carried forward, and may only, be reduced within the period of one hundred and eighty (180) days ("Adjustment Period") immediately following the contract year, by the Applicant delivering to the Company, on days in the Adjustment Period agreed upon by the Company and the Applicant ("Adjustment Days"), a volume of gas less than the Mean Daily Volume applicable to such day under a Service Contract. Subject to the foregoing, the credit balance in the Banked Gas Account shall be deemed to be reduced on each Adjustment Day by the volume ("Daily Reduction Volume") by which the Mean Daily Volume applicable to such day exceeds the greater of the volume of gas delivered by the Applicant on such day and the Nominated Volume for such day which was accepted by the Company.
- (ii) Any portion of a credit balance in the Banked Gas Account which is not eligible to be eliminated in accordance with clause (i), or which the Applicant elects (by written notice to the Company within thirty (30) days of the end of the contract year) to sell under this clause, shall be deemed to have

been tendered for sale to the Companyearolothe45 Company shall purchase such portion at:

(1) For Bundled Western T-Service, a price per cubic metre of eighty percent (80%) of the average price over the contract year, based on the published index price for the Monthly AECO/NIT supply adjusted for Nova's AECO to Empress transportation tolls and compressor fuel costs, less the Company's average transportation cost to its franchise area over the contract year.

(2) For Bundled Dawn T-Service, a price per cubic metre of eighty percent (80%) of the average price over the contract year, based on the published index price for the Monthly AECO/NIT supply adjusted for Nova's AECO to Empress transportation tolls including compressor fuel costs, less the Company's average Dawn T-Service transportation cost to the franchise area over the contract year.

(3) For *Bundled Ontario T-Service*, a price per cubic metre of eighty percent (80%) of the average price over the contract year, based on the published index price for the Monthly AECO/NIT supply adjusted for Nova's AECO to Empress transportation tolls and compressor fuel costs.

Any volume of gas deemed to have been so tendered for sale shall be deemed to have been eliminated from the credit balance of the Banked Gas Account.

During the Adjustment Period the Company shall use reasonable efforts to accept the Applicant's reduced gas deliveries. Any credit balance in the Banked Gas Account not eliminated as aforesaid in the Adjustment Period shall be forfeited to, and be the property of, the Company, and such volume of gas shall be debited to the Banked Gas Account as at the end of the Adjustment Period.

Subject to its ability to do so, the Company will attempt to accommodate arrangements which would permit adjustments to Banked Gas Account balances at times and in a manner which are mutually agreed upon by the Applicant and the Company.

B. The following Terms and Conditions shall apply to Unbundled Service:

The Terms and Conditions for disposition of Cumulative Imbalance Account balances shall be as specified in the applicable Service Contracts.

| Issued: 2021-01-01 Replaces: 2020-10-01 | Page 10 of 10 | GENBRIDGE |
|--|---------------|-----------|

| | EB 2020 0005 |
|----------------|--------------|
| RATE NUMBER: 1 | |

To any Applicant needing to use the Company's natural gas distribution network to have transported a supply of natural gas to a residential building served through one meter and containing no more than six dwelling units ("Terminal Location").

RATE:

Rates per cubic metre assume an energy content of 38.53 MJ/m³.

| | Billing Month |
|--|---------------|
| | January |
| | to |
| | December |
| Monthly Customer Charge ⁽¹⁾ | \$21.83 |
| Delivery Charge per cubic metre | |
| For the first 30 m ³ per month | 10.8385 ¢/m³ |
| For the next 55 m ³ per month | 10.2322 ¢/m³ |
| For the next 85 m ³ per month | 9.7574 ¢/m³ |
| For all over 170 m ³ per month | 9.4035 ¢/m³ |
| Transportation Charge per cubic metre (If applicable) | 4.5665 ¢/m³ |
| Transportation Dawn Charge per cubic metre (If applicable) | 0.8175 ¢/m³ |
| System Sales Gas Supply Charge per cubic metre (If applicable) | 7.7614 ¢/m³ |

The rates quoted above shall be subject to the Gas Cost Adjustment contained in Rider "C", the Revenue Adjustment Rider contained in Rider "E" and the Federal Carbon Charge (if applicable) and the Facility Carbon Charge (in addition to delivery charge) contained in Rider "J". Also, meter readings will be adjusted by the Atmospheric Pressure Factor relevant to the customer's location as shown in Rider "F". The Gas Supply Charge is applicable if the Applicant is not providing its own supply of natural gas for transportation.

⁽¹⁾: Aggregated within Monthly Customer Charge is the amount of one dollar per month in accordance with Bill 32 and Ontario Regulation 24/19.

DIRECT PURCHASE ARRANGEMENTS:

Rider "A" or Rider "B" shall be applicable to Applicants who enter into Direct Purchase Arrangements under this Rate Schedule.

TERMS AND CONDITIONS OF SERVICE:

The provisions of PARTS III and IV of the Company's **HANDBOOK OF RATES AND DISTRIBUTION SERVICES** apply, as contemplated therein, to service under this Rate Schedule.

EFFECTIVE DATE:

To apply to bills rendered for gas consumed by customers on and after January 1, 2021 under Sales Service and Transportation Service. This rate schedule is effective January 1, 2021 and replaces the identically numbered rate schedule that specifies implementation date, October 1, 2020 and that indicates the Board Order, EB-2019-0194, effective October 1, 2020.

| EFFECTIVE DATE: | IMPLEMENTATION DATE: | BOARD ORDER: | REPLACING RATE EFFECTIVE: | Page 1 of 1 |
|-----------------|----------------------|--------------|---------------------------|-------------|
| January 1, 2021 | January 1, 2021 | EB-2020-0095 | October 1, 2020 | Handbook 11 |



Filed: 2020-10-06

| | - ED 2020 0000 |
|----|-----------------|
| Fi | led: 2020-10-06 |

To any Applicant needing to use the Company's natural gas distribution network to have transported a supply of natural gas to a single terminal location ("Terminal Location") for non-residential purposes.

RATE:

Rates per cubic metre assume an energy content of 38.53 MJ/m³.

| | Billing Month |
|--|---------------|
| | January |
| | to |
| | December |
| Monthly Customer Charge ⁽¹⁾ | \$73.89 |
| Delivery Charge per cubic metre | |
| For the first 500 m ³ per month | 10.2517 ¢/m³ |
| For the next 1050 m ³ per month | 8.1242 ¢/m³ |
| For the next 4500 m ³ per month | 6.6344 ¢/m³ |
| For the next 7000 m ³ per month | 5.6772 ¢/m³ |
| For the next 15250 m ³ per month | 5.2519 ¢/m³ |
| For all over 28300 m ³ per month | 5.1451 ¢/m³ |
| Transportation Charge per cubic metre (If applicable) | 4.5665 ¢/m³ |
| Transportation Dawn Charge per cubic metre(If applicable) | 0.8175 ¢/m³ |
| System Sales Gas Supply Charge per cubic metre (If applicable) | 7.7836 ¢/m³ |

The rates quoted above shall be subject to the Gas Cost Adjustment contained in Rider "C", the Revenue Adjustment Rider contained in Rider "E" and the Federal Carbon Charge (if applicable) and the Facility Carbon Charge (in addition to delivery charge) contained in Rider "J". Also, meter readings will be adjusted by the Atmospheric Pressure Factor relevant to the customer's location as shown in Rider "F". The Gas Supply Charge is applicable if the Applicant is not providing its own supply of natural gas for transportation.

⁽¹⁾: Aggregated within Monthly Customer Charge is the amount of one dollar per month in accordance with Bill 32 and Ontario Regulation 24/19.

DIRECT PURCHASE ARRANGEMENTS:

Rider "A" or Rider "B" shall be applicable to Applicants who enter into Direct Purchase Arrangements under this Rate Schedule.

TERMS AND CONDITIONS OF SERVICE:

The provisions of PARTS III and IV of the Company's **HANDBOOK OF RATES AND DISTRIBUTION SERVICES** apply, as contemplated therein, to service under this Rate Schedule.

EFFECTIVE DATE:

To apply to bills rendered for gas consumed by customers on and after January 1, 2021 under Sales Service and Transportation Service. This rate schedule is effective January 1, 2021 and replaces the identically numbered rate schedule that specifies implementation date, October 1, 2020 and that indicates the Board Order, EB-2019-0194, effective October 1, 2020.

| EFFECTIVE DATE: | IMPLEMENTATION DATE: | BOARD ORDER: | REPLACING RATE EFFECTIVE: | Page 1 of 1 |
|-----------------|----------------------|--------------|---------------------------|-------------|
| January 1, 2021 | January 1, 2021 | EB-2020-0095 | October 1, 2020 | Handbook 12 |



| RATE NUMBER: | 9 | CONTAINER SERVICE |
|--------------|---|-------------------|
| | | EB-2020-0095 |
| | | Filed: 2020-10-06 |

To any Applicant needing to use the Company's natural gas distribution network to have transported a supply of natural gas to a single terminal location ("Terminal Location") at which, such gas is authorized by the Company to be resold by filling pressurized containers.

RATE:

Rates per cubic metre assume an energy content of 38.53 MJ/m³.

| | Billing Month |
|--|---------------|
| | January |
| | to |
| | December |
| Monthly Customer Charge | \$245.71 |
| Delivery Charge per cubic metre | |
| For the first 20,000 m ³ per month | 11.7311 ¢/m³ |
| For all over 20,000 m ³ per month | 10.9817 ¢/m³ |
| Transportation Charge per cubic metre (If applicable) | 4.5665 ¢/m³ |
| Transportation Dawn Charge per cubic metre (If applicable) | 0.8175 ¢/m³ |
| System Sales Gas Supply Charge per cubic metre (If applicable) | 7.7251 ¢/m³ |

The rates quoted above shall be subject to the Gas Cost Adjustment contained in Rider "C", the Revenue Adjustment Rider contained in Rider "E" and the Federal Carbon Charge (if applicable) and the Facility Carbon Charge (in addition to delivery charge) contained in Rider "J". In addition, meter readings will be adjusted by the Atmospheric Pressure Factor relevant to the customer's location as shown in Rider "F". The Gas Supply Charge is applicable if the Applicant is not providing its own supply of natural gas for transportation.

DIRECT PURCHASE ARRANGEMENTS:

Rider "A" or Rider "B" shall be applicable to Applicants who enter into Direct Purchase Arrangements under this Rate Schedule.

TERMS AND CONDITIONS OF SERVICE:

The provisions of PARTS III and IV of the Company's **HANDBOOK OF RATES AND DISTRIBUTION SERVICES** apply, as contemplated therein, to service under this Rate Schedule.

EFFECTIVE DATE:

To apply to bills rendered for gas consumed by customers on and after January 1, 2021 under Sales Service and Transportation Service. This rate schedule is effective January 1, 2021 and replaces the identically numbered rate schedule that specifies implementation date, October 1, 2020 and that indicates the Board Order, EB-2019-0194, effective October 1, 2020.

| EFFECTIVE DATE: | IMPLEMENTATION DATE: | BOARD ORDER: | REPLACING RATE EFFECTIVE: | Page 1 of 1 |
|-----------------|----------------------|--------------|---------------------------|-------------|
| January 1, 2021 | January 1, 2021 | EB-2020-0095 | October 1, 2020 | Handbook 13 |

| | LD-2020-00 |
|-----|-----------------------|
| 100 | FIRM CONTRACT SERVICE |

RATE NUMBER:

To any Applicant who enters into a Service Contract with the Company to use the Company's natural gas distribution network for the transportation, to a single terminal location ("Terminal Location"), to be delivered at a specified maximum daily volume of not less than 10,000 cubic metres and not more than 150,000 cubic metres.

CHARACTER OF SERVICE:

Service shall be continuous (firm) except for events as specified in the Service Contract including force majeure.

RATE:

Rates per cubic metre assume an energy content of 38.53 MJ/m³.

| | Billing Month |
|--|----------------|
| | January |
| | to December |
| Monthly Customer Charge ⁽¹⁾ | \$128.05 |
| Delivery Charge | |
| Per cubic metre of Contract Demand | 37.5887 ¢/m³ |
| Per cubic metre of gas delivered | 0.1733 ¢/m³ |
| Gas Supply Load Balancing Charge | 1.1929 ¢/m³ |
| Transportation Charge per cubic metre (If applicable) | 4.5665 ¢/m³ |
| Transportation Dawn Charge per cubic metre(If applicable) | 0.8175 ¢/m³ |
| System Sales Gas Supply Charge per cubic metre (If applicable) | 7.7836 ¢/m³ |

Monthly Minimum Bill: The Monthly Customer Charge plus the Monthly Contract Demand Charge.

The rates quoted above shall be subject to the Gas Cost Adjustment contained in Rider "C", the Revenue Adjustment Rider contained in Rider "E" and the Federal Carbon Charge (if applicable) and the Facility Carbon Charge (in addition to delivery charge) contained in Rider "J". In addition, meter readings will be adjusted by the Atmospheric Pressure Factor relevant to the customer's location as shown in Rider "F". The Gas Supply Charge is applicable if the Applicant is not providing its own supply of natural gas for transportation.

⁽¹⁾: Aggregated within Monthly Customer Charge is the amount of one dollar per month in accordance with Bill 32 and Ontario Regulation 24/19.

DIRECT PURCHASE ARRANGEMENTS:

Rider "A" or Rider "B" shall be applicable to Applicants who enter into Direct Purchase Arrangements under this Rate Schedule.

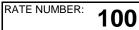
UNAUTHORIZED OVERRUN GAS RATE:

When the Applicant takes Unauthorized Supply Overrun Gas, the Applicant shall purchase such gas at a rate of 150% of the highest price on each day on which an overrun occurred for the calendar month as published in the Gas Daily for the Niagara and Iroquois export points for the CDA and EDA respectively.

On the second and subsequent occasion in a contract year when the Applicant takes Unauthorized Demand Overrun Gas, a new Contract Demand will be established and shall be charged equal to 120% of the applicable monthly charge for twelve months of the current contract term, including retroactively based on the terms of the Service Contract.

| EFFECTIVE DATE: | IMPLEMENTATION DATE: | BOARD ORDER: | REPLACING RATE EFFECTIVE: | Page 1 of 2 |
|-----------------|----------------------|--------------|---------------------------|-------------|
| January 1, 2021 | January 1, 2021 | EB-2020-0095 | October 1, 2020 | Handbook 14 |





TERMS AND CONDITIONS OF SERVICE:

The provisions of PARTS III and IV of the Company's **HANDBOOK OF RATES AND DISTRIBUTION SERVICES** apply, as contemplated therein, to service under this Rate Schedule.

EFFECTIVE DATE:

To apply to bills rendered for gas consumed by customers on and after January 1, 2021 under Sales Service and Transportation Service. This rate schedule is effective January 1, 2021 and replaces the identically numbered rate schedule that specifies implementation date, October 1, 2020 and that indicates the Board Order, EB-2019-0194, effective October 1, 2020.

| EFFECTIVE DATE: | IMPLEMENTATION DATE: | BOARD ORDER: | REPLACING RATE EFFECTIVE: | Page 2 of 2 |
|-----------------|----------------------|--------------|---------------------------|-------------|
| January 1, 2021 | January 1, 2021 | EB-2020-0095 | October 1, 2020 | Handbook 15 |

| ATE | NUMBER: | 1 | 1 | (|
|-----|---------|---|---|---|
| | | | _ | • |

LARGE VOLUME LOAD FACTOR SERVICE

APPLICABILITY:

To any Applicant who enters into a Service Contract with the Company to use the Company's natural gas distribution network for the transportation, to a single terminal location ("Terminal Location"), of an annual supply of natural gas of not less than 146 times a specified maximum daily volume of not less than 1,865 cubic metres.

CHARACTER OF SERVICE:

Service shall be continuous (firm) except for events as specified in the Service Contract including force majeure.

RATE:

Rates per cubic metre assume an energy content of 38.53 MJ/m³.

| | Billing Month |
|--|---------------|
| | January |
| | to |
| | December |
| Monthly Customer Charge ⁽¹⁾ | \$612.66 |
| Delivery Charge | |
| Per cubic metre of Contract Demand | 23.9866 ¢/m³ |
| Per cubic metre of gas delivered | |
| For the first 1,000,000 m ³ per month | 0.8063 ¢/m³ |
| For all over 1,000,000 m ³ per month | 0.6477 ¢/m³ |
| Gas Supply Load Balancing Charge | 0.2449 ¢/m³ |
| Transportation Charge per cubic metre (If applicable) | 4.5665 ¢/m³ |
| Transportation Dawn Charge per cubic metre(If applicable) | 0.8175 ¢/m³ |
| System Sales Gas Supply Charge per cubic metre (If applicable) | 7.7252 ¢/m³ |

The rates quoted above shall be subject to the Gas Cost Adjustment contained in Rider "C", the Revenue Adjustment Rider contained in Rider "E" and the Federal Carbon Charge (if applicable) and the Facility Carbon Charge (in addition to delivery charge) contained in Rider "J". In addition, meter readings will be adjusted by the Atmospheric Pressure Factor relevant to the customer's location as shown in Rider "F". The Gas Supply Charge is applicable if the Applicant is not providing its own supply of natural gas for transportation.

⁽¹⁾: Aggregated within Monthly Customer Charge is the amount of one dollar per month in accordance with Bill 32 and Ontario Regulation 24/19.

DIRECT PURCHASE ARRANGEMENTS:

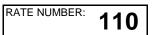
Rider "A" or Rider "B" shall be applicable to Applicants who enter into Direct Purchase Arrangements under this Rate Schedule.

UNAUTHORIZED OVERRUN GAS RATE:

When the Applicant takes Unauthorized Supply Overrun Gas, the Applicant shall purchase such gas at a rate of 150% of the highest price on each day on which an overrun occurred for the calendar month as published in the Gas Daily for the Niagara and Iroquois export points for the CDA and EDA respectively.

On the second and subsequent occasion in a contract year when the Applicant takes Unauthorized Demand Overrun Gas, a new Contract Demand will be established and shall be charged equal to 120% of the applicable monthly charge for twelve months of the current contract term, including retroactively based on the terms of the Service Contract.

| EFFECTIVE DATE: | IMPLEMENTATION DATE: | BOARD ORDER: | REPLACING RATE EFFECTIVE: | Page 1 of 2 |
|-----------------|----------------------|--------------|---------------------------|-------------|
| January 1, 2021 | January 1, 2021 | EB-2020-0095 | October 1, 2020 | Handbook 16 |



MINIMUM BILL:

Per cubic metre of Annual Volume Deficiency (See Terms and Conditions of Service):

5.5955 ¢/m³

In determining the Annual Volume Deficiency, the minimum bill multiplier shall not be less than 146.

TERMS AND CONDITIONS OF SERVICE:

The provisions of PARTS III and IV of the Company's **HANDBOOK OF RATES AND DISTRIBUTION SERVICES** apply, as contemplated therein, to service under this Rate Schedule.

EFFECTIVE DATE:

To apply to bills rendered for gas consumed by customers on and after January 1, 2021 under Sales Service and Transportation Service. This rate schedule is effective January 1, 2021 and replaces the identically numbered rate schedule that specifies implementation date, October 1, 2020 and that indicates the Board Order, EB-2019-0194, effective October 1, 2020.

| EFFECTIVE DATE: | IMPLEMENTATION DATE: | BOARD ORDER: | REPLACING RATE EFFECTIVE: | Page 2 of 2 |
|-----------------|----------------------|--------------|---------------------------|-------------|
| January 1, 2021 | January 1, 2021 | EB-2020-0095 | October 1, 2020 | Handbook 17 |



45

| ATE NUMBER: | 1 | 1 | 5 |
|-------------|---|---|---|

LARGE VOLUME LOAD FACTOR SERVICE

_

APPLICABILITY:

To any Applicant who enters into a Service Contract with the Company to use the Company's natural gas distribution network for the transportation, to a single terminal location ("Terminal Location"), of an annual supply of natural gas of not less than 292 times a specified maximum daily volume of not less than 1,165 cubic metres.

CHARACTER OF SERVICE:

Service shall be continuous (firm) except for events as specified in the Service Contract including force majeure.

RATE:

Rates per cubic metre assume an energy content of 38.53 MJ/m³.

| | Billing Month |
|--|---------------|
| | January |
| | to |
| | December |
| Monthly Customer Charge ⁽¹⁾ | \$649.36 |
| Delivery Charge | |
| Per cubic metre of Contract Demand | 25.5390 ¢/m³ |
| Per cubic metre of gas delivered | |
| For the first 1,000,000 m ³ per month | 0.4210 ¢/m³ |
| For all over 1,000,000 m ³ per month | 0.3198 ¢/m³ |
| Gas Supply Load Balancing Charge | 0.0930 ¢/m³ |
| Transportation Charge per cubic metre (If applicable) | 4.5665 ¢/m³ |
| Transportation Dawn Charge per cubic metre (If applicable) | 0.8175 ¢/m³ |
| System Sales Gas Supply Charge per cubic metre (If applicable) | 7.7252 ¢/m³ |

The rates quoted above shall be subject to the Gas Cost Adjustment contained in Rider "C", the Revenue Adjustment Rider contained in Rider "E" and the Federal Carbon Charge (if applicable) and the Facility Carbon Charge (in addition to delivery charge) contained in Rider "J". In addition, meter readings will be adjusted by the Atmospheric Pressure Factor relevant to the customer's location as shown in Rider "F". The Gas Supply Charge is applicable if the Applicant is not providing its own supply of natural gas for transportation.

⁽¹⁾: Aggregated within Monthly Customer Charge is the amount of one dollar per month in accordance with Bill 32 and Ontario Regulation 24/19.

DIRECT PURCHASE ARRANGEMENTS:

Rider "A" or Rider "B" shall be applicable to Applicants who enter into Direct Purchase Arrangements under this Rate Schedule.

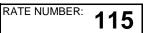
UNAUTHORIZED OVERRUN GAS RATE:

When the Applicant takes Unauthorized Supply Overrun Gas, the Applicant shall purchase such gas at a rate of 150% of the highest price on each day on which an overrun occurred for the calendar month as published in the Gas Daily for the Niagara and Iroquois export points for the CDA and EDA respectively.

On the second and subsequent occasion in a contract year when the Applicant takes Unauthorized Demand Overrun Gas, a new Contract Demand will be established and shall be charged equal to 120% of the applicable monthly charge for twelve months of the current contract term, including retroactively based on the terms of the Service Contract.

| EFFECTIVE DATE: | IMPLEMENTATION DATE: | BOARD ORDER: | REPLACING RATE EFFECTIVE: | Page 1 of 2 |
|-----------------|----------------------|--------------|---------------------------|-------------|
| January 1, 2021 | January 1, 2021 | EB-2020-0095 | October 1, 2020 | Handbook 18 |





MINIMUM BILL:

Per cubic metre of Annual Volume Deficiency (See Terms and Conditions of Service):

5.0583 ¢/m³

In determining the Annual Volume Deficiency the minimum bill multiplier shall not be less than 292.

TERMS AND CONDITIONS OF SERVICE:

The provisions of PARTS III and IV of the Company's **HANDBOOK OF RATES AND DISTRIBUTION SERVICES** apply, as contemplated therein, to service under this Rate Schedule.

EFFECTIVE DATE:

To apply to bills rendered for gas consumed by customers on and after January 1, 2021 under Sales Service and Transportation Service. This rate schedule is effective January 1, 2021 and replaces the identically numbered rate schedule that specifies implementation date, October 1, 2020 and that indicates the Board Order, EB-2019-0194, effective October 1, 2020.

| EFFECTIVE DATE: | IMPLEMENTATION DATE: | BOARD ORDER: | REPLACING RATE EFFECTIVE: | Page 2 of 2 |
|-----------------|----------------------|--------------|---------------------------|-------------|
| January 1, 2021 | January 1, 2021 | EB-2020-0095 | October 1, 2020 | Handbook 19 |



RATE NUMBER: 125

EXTRA LARGE FIRM DISTRIBUTION SERVICE

APPLICABILITY:

To any Applicant who enters into a Service Contract with the Company to use the Company's natural gas distribution network for the transportation, to a single terminal location ("Terminal Location"), of a specified maximum daily volume of natural gas. The maximum daily volume for billing purposes, Contract Demand or Billing Contract Demand, as applicable, shall not be less than 600,000 cubic metres. The Service under this rate requires Automatic Meter Reading (AMR) capability.

CHARACTER OF SERVICE:

Service shall be firm except for events specified in the Service Contract including force majeure.

For Non-Dedicated Service the monthly demand charges payable shall be based on the Contract Demand which shall be 24 times the Hourly Demand and the Applicant shall not exceed the Hourly Demand.

For Dedicated Service the monthly demand charges payable shall be based on the Billing Contract Demand or the Contract Demand specified in the Service Contract. The Applicant shall not exceed an hourly flow calculated as 1/24th of the Contract Demand specified in the Service Contract.

DISTRIBUTION RATES:

The following rates and charges, as applicable, shall apply for deliveries to the Terminal Location.

| Monthly Customer Charge ⁽¹⁾ | \$521.67 | |
|--|--------------|--|
| Demand Charge Per cubic metre of the Contract Demand or the Billing Contract Demand, as applicable, per month | 10.6389 ¢/m³ | |
| Direct Purchase Administration Charge | \$77.73 | |
| Forecast Unaccounted For Gas Percentage | 0.9% | |

Monthly Minimum Bill: The Monthly Customer Charge plus the Monthly Demand Charge.

The rates quoted above shall be subject to the Federal Carbon Charge (if applicable) and the Facility Carbon Charge (in addition to delivery charge) contained in Rider "J".

⁽¹⁾: Aggregated within Monthly Customer Charge is the amount of one dollar per month in accordance with Bill 32 and Ontario Regulation 24/19.

TERMS AND CONDITIONS OF SERVICE:

1. To the extent that this Rate Schedule does not specifically address matters set out in PARTS III and IV of the Company's **HANDBOOK OF RATES AND DISTRIBUTION SERVICES** then the provisions in those Parts shall apply, as contemplated therein, to service under this Rate Schedule.

2. Unaccounted for Gas (UFG) Adjustment Factor:

The Applicant is required to deliver to the Company on a daily basis the sum of: (a) the volume of gas to be delivered to the Applicant's Terminal Location; and (b) a volume of gas equal to the forecast unaccounted for gas percentage as stated above multiplied by (a). In the case of a Dedicated Service, the Unaccounted for Gas volume requirement is not applicable.

3. Nominations:

Customer shall nominate gas delivery daily based on the gross commodity delivery required to serve the customer's daily load plus the UFG. Customers may change daily nominations based on the nomination windows within a day as defined by the customer contract with TransCanada PipeLines (TCPL) or Union Gas Limited.

Schedule of nominations under Rate 125 has to match upstream nominations. This rate does not allow for any more flexibility than exists upstream of the EGD gas distribution system. Where the customer's nomination does not match the confirmed upstream nomination, the nomination will be confirmed at the upstream value.

Customer may nominate gas to a contractually specified Primary Delivery Area that may be EGD's Central Delivery Area (CDA) or EGD's Eastern Delivery Area (EDA) or other Delivery Area as specified in the applicable Service Contract. The Company may accept deliveries at a Secondary Delivery Area such as Dawn, at its sole discretion. Quantities of gas nominated to the system cannot exceed the Contract Demand, unless Make-up Gas or Authorized Overrun is permitted.

| EFFECTIVE DATE: | IMPLEMENTATION DATE: | BOARD ORDER: | REPLACING RATE EFFECTIVE: | Page 1 of 6 |
|-----------------|----------------------|--------------|---------------------------|-------------|
| January 1, 2021 | January 1, 2021 | EB-2020-0095 | October 1, 2020 | Handbook 20 |

ENBRIDGE



Customers with multiple Rate 125 contracts within a Primary Delivery Area may combine nominations subject to system operating requirements and subject to the Contract Demand for each Terminal Location. For combined nominations the customer shall specify the quantity of gas to each Terminal Location and the order in which gas is to be delivered to each Terminal Location. The specified order of deliveries shall be used to administer Load Balancing Provisions to each Terminal Location. When system conditions require delivery to a single Terminal Location only, nominations with different Terminal Locations may not be combined.

The Company permits pooling of Rate 125 contracts for legally related customers who meet the Business Corporations Act (Ontario) ("OBCA") definition of "affiliates" to allow for the management of those contracts by a single manager. The single manager is jointly liable with the individual customers for all of their obligations under the contracts, while the individual customers are severally liable for all of their obligations under their own contracts.

4. Authorized Demand Overrun:

The Company may, at its sole discretion, authorize consumption of gas in excess of the Contract Demand for limited periods within a month, provided local distribution facilities have sufficient capacity to accommodate higher demand. In such circumstances, customer shall nominate gas delivery based on the gross commodity delivery (the sum of the customer's Contract Demand and the authorized overrun amount) required to serve the customer's daily load, plus the UFG. In the event that gas usage exceeds the gas delivery on a day where demand overrun is authorized, the excess gas consumption shall be deemed Supply Overrun Gas.

Such service shall not exceed 5 days in any contract year. Based on the terms of the Service Contract, requests beyond 5 days will constitute a request for a new Contract Demand level with retroactive charges. The new Contract Demand level may be restricted by the capability of the local distribution facilities to accommodate higher demand.

Automatic authorization of transportation overrun over the Billing Contract Demand will be given in the case of Dedicated Service to the Terminal Location provided that pipeline capacity is available and subject to the Contract Demand as specified in the Service Contract.

Authorized Demand Overrun Rate

0.35 ¢/m³

The Authorized Demand Overrun Rate may be applied to commissioning volumes at the Company's sole discretion, for a contractual period of not more than one year, as specified in the Service Contract.

5. Unauthorized Demand Overrun:

Any gas consumed in excess of the Contract Demand and/or maximum hourly flow requirements, if not authorized, will be deemed to be Unauthorized Demand Overrun gas. Unauthorized Demand Overrun gas may establish a new Contract Demand effective immediately and shall be subject to a charge equal to 120 % of the applicable monthly charge for twelve months of the current contract term, including retroactively based on terms of Service Contract. Based on capability of the local distribution facilities to accommodate higher demand, different conditions may apply as specified in the applicable Service Contract. Unauthorized Demand Overrun gas shall also be subject to Unauthorized Supply Overrun provisions.

6. Unauthorized Supply Overrun:

Any volume of gas taken by the Applicant on a day at the Terminal Location which exceeds the sum of:

- i. any applicable provisions of Rate 315 and any applicable Load Balancing Provision pursuant to Rate 125, plus
- ii. the volume of gas delivered by the Applicant on that day shall constitute Unauthorized Supply Overrun Gas.

The Company may also deem volumes of gas to be Unauthorized Supply Overrun gas in other circumstances, as set out in the Load Balancing Provisions of Rate 125.

Any gas deemed to be Unauthorized Overrun gas shall be purchased by the customer at a price (Pe), which is equal to 150% of the highest price in effect for that day as defined below*.

| EFFECTIVE DATE: | IMPLEMENTATION DATE: | BOARD ORDER: | REPLACING RATE EFFECTIVE: | Page 2 of 6 |
|-----------------|----------------------|--------------|---------------------------|-------------|
| January 1, 2021 | January 1, 2021 | EB-2020-0095 | October 1, 2020 | Handbook 21 |

ENBRIDGE

7. Unauthorized Supply Underrun:

Any volume of gas delivered by the Applicant on any day in excess of the sum of:

- i. any applicable provisions of Rate 315 and any applicable Load Balancing Provision pursuant to Rate 125, plus
- ii. the volume of gas taken by the Applicant at the Terminal Location on that day shall be classified as Supply Underrun Gas.

The Company may also deem volumes of gas to be Unauthorized Supply Underrun gas in other circumstances, as set out in the Load Balancing Provisions of Rate 125.

Any gas deemed to be Unauthorized Supply Underrun Gas shall be purchased by the Company at a price (P_u) which is equal to fifty percent (50%) of the lowest price in effect for that day as defined below^{**}.

* where the price P_e expressed in cents / cubic metre is defined as follows: $P_e = (P_m * E_r * 100 * 0.03853 / 1.055056) * 1.5$

P_m = highest daily price in U.S. \$/mmBtu published in the Gas Daily, a Platts Publication, for that day under the column "Absolute", for the Niagara export point if the terminal location is in the CDA delivery area, and the Iroquois export point if the terminal location is in the EDA delivery area.

 $E_r =$ **Daily Average exchange rate** expressed in Canadian dollars per U.S. dollar for such day quoted by the Bank of Canada in the following day's Globe & Mail Publication.

1.055056 = Conversion factor from mmBtu to GJ.

0.03853 =Conversion factor from GJ to cubic metres.

** where the price P_u expressed in cents / cubic metre is defined as follows: $P_u = (P_1 * E_r * 100 * 0.03853 / 1.055056) * 0.5$

P_I = lowest daily price in U.S. \$/mmBtu published in the Gas Daily, a Platts Publication, for that day under the column "Absolute", for the Niagara export point if the terminal location is in the CDA delivery area, and the Iroquois export point if the terminal location is in the EDA delivery area.

Term of Contract:

A minimum of one year. A longer-term contract may be required if incremental contracts/assets/facilities have been procured/built for the customer. Migration from an unbundled rate to bundled rate may be restricted subject to availability of adequate transportation and storage assets.

Right to Terminate Service:

The Company reserves the right to terminate service to customers served hereunder where the customer's failure to comply with the parameters of this rate schedule, including the load balancing provisions, jeopardizes either the safety or reliability of the gas system. The Company shall provide notice to the customer of such termination; however, no notice is required to alleviate emergency conditions.

| EFFECTIVE DATE: | IMPLEMENTATION DATE: | BOARD ORDER: | REPLACING RATE EFFECTIVE: | Page 3 of 6 |
|-----------------|----------------------|--------------|---------------------------|-------------|
| January 1, 2021 | January 1, 2021 | EB-2020-0095 | October 1, 2020 | Handbook 22 |

*Q***ENBRIDGE**

LOAD BALANCING PROVISIONS:

Load Balancing Provisions shall apply at the customer's Terminal Location or at the location of the meter installation for a customer served from a dedicated facility. In the event of an imbalance any excess delivery above the customer's actual consumption or delivery less than the actual consumption shall be subject to the Load Balancing Provisions.

Definitions:

Aggregate Delivery:

The Aggregate Delivery for a customer's account shall equal the sum of the confirmed nominations of the customer for delivery of gas to the applicable delivery area from all pipeline sources including where applicable, the confirmed nominations of the customer for Storage Service under Rate 316 or Rate 315 and any available No-Notice Storage Service under Rate 315 for delivery of gas to the Applicable Delivery Area.

Applicable Delivery Area:

The Applicable Delivery Area for each customer shall be specified by contract as a Primary Delivery Area. Where system-operating conditions permit, the Company, in its sole discretion, may accept a Secondary Delivery Area as the Applicable Delivery Area by confirming the customer's nomination of such area. Confirmation of a Secondary Delivery Area for a period of a gas day shall cause such area to become the Applicable Delivery Area for such day. Where delivery occurs at both a Terminal Location and a Secondary Delivery Area on a given day, the sum of the confirmed deliveries may not exceed the Contract Demand, unless Demand Overrun and/or Make-up Gas is authorized.

Primary Delivery Area:

The Primary Delivery Area shall be delivery area such as EGD's Central Delivery Area (CDA) or EGD's Eastern Delivery Area (EDA), or other Delivery Area as specified in the applicable Service Contract.

Secondary Delivery Area:

A Secondary Delivery Area may be a delivery area such as Dawn where the Company, at its sole discretion, determines that operating conditions permit gas deliveries for a customer.

Actual Consumption:

The Actual Consumption of the customer shall be the metered quantity of gas consumed at the customer's Terminal Location or in the event of combined nominations at the Terminal Locations specified.

Net Available Delivery:

The Net Available Delivery shall equal the Aggregate Delivery times one minus the annually determined percentage of Unaccounted for Gas (UFG) as reported by the Company.

Daily Imbalance:

The Daily Imbalance shall be the absolute value of the difference between Actual Consumption and Net Available Delivery.

Cumulative Imbalance:

The Cumulative Imbalance shall be the sum of the difference between Actual Consumption and Net Available Delivery since the date the customer last balanced or was deemed to have balanced its Cumulative Imbalance account.

| EFFECTIVE DATE: | IMPLEMENTATION DATE: | BOARD ORDER: | REPLACING RATE EFFECTIVE: | Page 4 of 6 |
|-----------------|----------------------|--------------|---------------------------|-------------|
| January 1, 2021 | January 1, 2021 | EB-2020-0095 | October 1, 2020 | Handbook 23 |

Genbridge

Maximum Contractual Imbalance:

The Maximum Contractual Imbalance shall be equal to 60% of the customer's Contract Demand for non dedicated service and 60% of the Billing Contract Demand for dedicated service.

Winter and Summer Seasons:

The winter season shall commence on the date that the Company provides notice of the start of the winter period and conclude on the date that the Company provides notice of the end of the winter period. The summer season shall constitute all other days. The Company shall provide advance notice to the customer of the start and end of the winter season as soon as reasonably possible, but in no event not less than 2 days prior to the start or end.

Operational Flow Order:

An Operational Flow Order (OFO) shall constitute an issuance of instructions to protect the operational capacity and integrity of the Company's system, including distribution and/or storage assets, and/or connected transmission pipelines.

Enbridge Gas Distribution, acting reasonably, may call for an OFO in the following circumstances:

- Capacity constraint on the system, or portions of the system, or upstream systems, that are fully utilized;
- Conditions where the potential exists that forecasted system demand plus reserves for short notice services provided by the Company and allowances for power generation customers' balancing requirements would exceed facility capabilities and/or provisions of 3rd party contracts;
- Pressures on the system or specific portions of the system are too high or too low for safe operations;
- Storage system constraints on capacity or pressure or caused by equipment problems resulting in limited ability to inject or withdraw from storage;
- Pipeline equipment failures and/or damage that prohibits the flow of gas;
- Any and all other circumstances where the potential for system failure exists.

Daily Balancing Fee:

On any day where the customer has a Daily Imbalance the customer shall pay a Daily Balancing Fee equal to:

(Tier 1 Quantity X Tier 1 Fee) + (Tier 2 Quantity X Tier 2 Fee) + (Applicable Penalty Fee for Imbalance in excess of the Maximum Contractual Imbalance X the amount of Daily Imbalance in excess of the Maximum Contractual Imbalance)

Where Tier 1 and 2 Fees and Quantities are set forth as follows:

- Tier 1 = 0.8497 cents/m3 applied to Daily Imbalance of greater than 2% but less than 10% of the Maximum Contractual Imbalance
- Tier 2 = 1.0196 cents/m3 applied to Daily Imbalance of greater than 10% but less than the Maximum Contractual Imbalance

In addition for Tier 2, instances where the Daily Imbalance represents an under delivery of gas during the winter season shall constitute Unauthorized Supply Overrun Gas for all gas in excess of 10% of Maximum Contractual Imbalance. Where the Daily Imbalance represents an over delivery of gas during the summer season, the Company reserves the right to deem as Unauthorized Supply Underrun Gas for all gas in excess of 10% of Maximum Contractual Contractual Imbalance. The Company will issue a 24-hour advance notice to customers of its intent to impose cash out for over delivery of gas during the summer season.

| EFFECTIVE DATE: | IMPLEMENTATION DATE: | BOARD ORDER: | REPLACING RATE EFFECTIVE: | Page 5 of 6 |
|-----------------|----------------------|--------------|---------------------------|-------------|
| January 1, 2021 | January 1, 2021 | EB-2020-0095 | October 1, 2020 | Handbook 24 |

ENBRIDGE

RATE NUMBER: 125

For customers delivering to a Primary Delivery Area other than EGD's CDA or EGD's EDA, the Tier 1 Fee is applied to Daily Imbalance of greater than 0% but less than 10% of the Maximum Contractual Imbalance

The customers shall also pay any Limited Balancing Agreement (LBA) charges imposed by the pipeline on days when the customer has a Daily Imbalance provided such imbalance matches the direction of the pipeline imbalance. LBA charges shall first be allocated to customers served under Rates 125 and 300. The system bears a portion of these charges only to the extent that the system incurs such charges based on its operation excluding the operation of customers under Rates 125 and 300. In that event, LBA charges shall be prorated based on the relative imbalances. The Company will provide the customer with a derivation of any such charges.

Customer's Actual Consumption cannot exceed Net Available Delivery when the Company issues an Operational Flow Order in the winter. Net nominations must not be less than consumption at the Terminal Location. Any negative Daily Imbalance on a winter Operational Flow Order day shall be deemed to be Unauthorized Supply Overrun. Customer's Net Available Delivery cannot exceed Actual Consumption when the Company issues an Operational Flow Order in the summer. Actual Consumption must not be less than net nomination at the Terminal Location. Any positive Daily Imbalance on a summer Operational Flow Order day shall be deemed to be Unauthorized Supply Underrun.

The Company will waive Daily Balancing Fee and Cumulative Imbalance Charge on the day of an Operational Flow Order if the customer used less gas that the amount the customer delivered to the system during the winter season or the customer used more gas than the amount the customer delivered to the system during the summer season. The Company will issue a 24-hour advance notice to customers of Operational Flow Orders and suspension of Load Balancing Provisions.

Cumulative Imbalance Charges:

Customers may trade Cumulative Imbalances within a delivery area. Customers may also nominate to transfer gas from their Cumulative Imbalance Account into an unbundled (Rate 315 or Rate 316) storage account of the customer subject to their storage contract parameters.

Customers shall be permitted to nominate Make-up Gas, subject to operating constraints, provided that Make-up Gas plus Aggregate Delivery do not exceed the Contract Demand. The Company may, on days with no operating constraints, authorize Make-up Gas that, in conjunction with Aggregate Delivery, exceeds the Contract Demand.

The customer's Cumulative Imbalance cannot exceed its Maximum Contractual Imbalance. In the event that the customer's imbalance exceeds their Maximum Contractual Imbalance the Company shall deem the excess imbalance to be Unauthorized Supply Overrun or Underrun gas, as appropriate.

The Cumulative Imbalance Fee, applicable daily, is 1.0759 cents/m3 per unit of imbalance.

In addition, on any day that the Company declares an Operational Flow Order, negative Cumulative Imbalances greater than 10 % of Maximum Contractual Imbalance in the winter season shall be deemed to be Unauthorized Overrun Gas. The Company reserves the right to deem positive Cumulative Imbalances greater than 10% of Maximum Contractual Imbalance in the summer season as Unauthorized Supply Underun Gas. The Company will issue a 24-hour advance notice to customers of Operational Flow Orders including cash out instructions for Cumulative Imbalances greater than 10 % of Maximum Contractual Imbalances greater than 10 % of Maximum Contractual Imbalances.

EFFECTIVE DATE:

To apply to bills rendered for gas delivered on and after January 1, 2021. This rate schedule is effective January 1, 2021 and replaces the identically numbered rate schedule that specifies implementation date, October 1, 2020 and that indicates the Board Order, EB-2019-0194 effective October 1, 2020.

| EFFECTIVE DATE: | IMPLEMENTATION DATE: | BOARD ORDER: | REPLACING RATE EFFECTIVE: | Page 6 of 6 |
|-----------------|----------------------|--------------|---------------------------|-------------|
| January 1, 2021 | January 1, 2021 | EB-2020-0095 | October 1, 2020 | Handbook 25 |

GENBRIDGE

145

....

APPLICABILITY:

RATE NUMBER:

To any Applicant who enters into a Service Contract with the Company to use the Company's natural gas distribution network for the transportation, to a single terminal location ("Terminal Location"), of an annual supply of natural gas of not less than 340,000 cubic metres.

CHARACTER OF SERVICE:

135

Service shall be continuous (firm) except for events as specified in the Service Contract including force majeure. A maximum of five percent of the contracted annual volume may be taken by the Applicant in a single month during the months of December to March inclusively.

RATE:

Rates per cubic metre assume an energy content of 38.53 MJ/m³.

| | Billing Month | | g Month |
|---|-----------------|-------------|-------------|
| | — | December | April |
| | | to | to |
| | | March | November |
| Monthly Customer Charge ⁽¹⁾ | - | \$120.84 | \$120.84 |
| Delivery Charge | | | |
| For the first 14,000 m ³ per month | | 7.7081 ¢/m³ | 2.5508 ¢/m³ |
| For the next 28,000 m ³ per month | | 6.3960 ¢/m³ | 1.7993 ¢/m³ |
| For all over 42,000 m ³ per month | | 5.9298 ¢/m³ | 1.5793 ¢/m³ |
| Gas Supply Load Balancing Charge | | 0.0000 ¢/m³ | 0.0000 ¢/m³ |
| Transportation Charge per cubic metre (If applica | able) | 4.5665 ¢/m³ | 4.5665 ¢/m³ |
| Transportation Dawn Charge per cubic metre | (If applicable) | 0.8175 ¢/m³ | 0.8175 ¢/m³ |
| System Sales Gas Supply Charge per cubic metre | (If applicable) | 7.7325 ¢/m³ | 7.7325 ¢/m³ |

The rates quoted above shall be subject to the Gas Cost Adjustment contained in Rider "C", the Revenue Adjustment Rider contained in Rider "E" and the Federal Carbon Charge (if applicable) and the Facility Carbon Charge (in addition to delivery charge) contained in Rider "J". In addition, meter readings will be adjusted by the Atmospheric Pressure Factor relevant to the customer's location as shown in Rider "F". The Gas Supply Charge is applicable if the Applicant is not providing its own supply of natural gas for transportation.

⁽¹⁾: Aggregated within Monthly Customer Charge is the amount of one dollar per month in accordance with Bill 32 and Ontario Regulation 24/19.

DIRECT PURCHASE ARRANGEMENTS:

Rider "A" or Rider "B" shall be applicable to Applicants who enter into Direct Purchase Arrangements under this Rate Schedule.

The applicant has the option of delivering either Option a) a Mean Daily Volume ("MDV") based on 12 months, or Option b) a Modified Mean Daily Volume ("MMDV") based on nine months of deliveries. Authorized Volumes for the months of January, February and March would be zero under option b).

UNAUTHORIZED OVERRUN GAS RATE:

When the Applicant takes Unauthorized Supply Overrun Gas, the Applicant shall purchase such gas at a rate of 150% of the highest price on each day on which an overrun occurred for the calendar month as published in the Gas Daily for the Niagara and Iroquois export points for the CDA and EDA respectively.

Failure to deliver a volume of gas equal to the Mean Daily Volume under Option a) set out in the Service Contract during the months of December to March inclusive may result in the Applicant not being eligible for service under this rate in a subsequent contract period, at the Company's sole discretion.

Failure to deliver a volume of gas equal to the Modified Mean Daily Volume under Option b) set out in the Service Contract during the month of December may result in the Applicant not being eligible for service under this rate in a subsequent contract period, at the Company's sole discretion.

| EFFECTIVE DATE: | IMPLEMENTATION DATE: | BOARD ORDER: | REPLACING RATE EFFECTIVE: | Page 1 of 2 |
|-----------------|----------------------|--------------|---------------------------|-------------|
| January 1, 2021 | January 1, 2021 | EB-2020-0095 | October 1, 2020 | Handbook 26 |

| RATE NUMBER: 135 | | | Filed: 2020-10-06 EB-2020-0095 Page 33 of 145 |
|---|--|---|---|
| SEASONAL CREDIT: | | | |
| Rate per cubic metre of Mean Daily Volume from December to March Rate per cubic metre of Modified Mean Daily Volume for December | \$ \$ | 0.77 0.77 | |
| SEASONAL OVERRUN CHARGE: | | | |
| During the months of December through March inclusively, any volume of gas percent of the annual contract volume (Seasonal Overrun Monthly Volume) wi in place of both the Delivery and Gas Supply Load Balancing Charges. The S months of December and March shall be calculated as 2.0 times the sum of the Transportation Charge and the maximum Delivery Charge. The Seasonal Ove January and February shall be calculated as 5.0 times the sum of the Load Ba the maximum Delivery Charge. | Il be subject to Seasonal Ov easonal Overrun Charge ap he Gas Supply Load Balanc rrun Charge applicable for t | verrun C oplicable ing Cha he mont | harges o for the rge, ths of |
| Seasonal Overrun Charges: | | | |
| December and March | 24.5492 ¢/m³ | | |
| January and February | 61.3731 ¢/m³ | | |
| MINIMUM BILL: | | | |
| Per cubic metre of Annual Volume Deficiency (See Terms and Conditions of Service): | | 8.8142 | ¢/m³ |
| | | | |

TERMS AND CONDITIONS OF SERVICE:

The provisions of PARTS III and IV of the Company's **HANDBOOK OF RATES AND DISTRIBUTION SERVICES** apply, as contemplated therein, to service under this Rate Schedule.

EFFECTIVE DATE:

To apply to bills rendered for gas consumed by customers on and after January 1, 2021 under Sales Service and Transportation Service. This rate schedule is effective January 1, 2021 and replaces the identically numbered rate schedule that specifies implementation date, October 1, 2020 and that indicates the Board Order, EB-2019-0194, effective October 1, 2020.

| EFFECTIVE DATE: | IMPLEMENTATION DATE: | BOARD ORDER: | REPLACING RATE EFFECTIVE: | Page 2 of 2 |
|-----------------|----------------------|--------------|---------------------------|-------------|
| January 1, 2021 | January 1, 2021 | EB-2020-0095 | October 1, 2020 | Handbook 27 |

Cenbridge

145

RATE NUMBER: 145

APPLICABILITY:

To any Applicant who enters into a Service Contract with the Company to use the Company's natural gas distribution network for the transportation of a specified maximum daily volume of natural gas to a single terminal location ("Terminal Location") which can accommodate the total interruption of gas service as ordered by the Company exercising its sole discretion. The Company reserves the right to satisfy itself that the customer can accommodate the interruption of gas through either a shutdown of operations or a demonstrated ability and readiness to switch to an alternative fuel source. Any Applicant for service under this rate schedule must agree to transport a minimum annual volume of 340,000 cubic metres.

CHARACTER OF SERVICE:

In addition to events as specified in the Service Contract including force majeure, service shall be subject to curtailment or discontinuance upon the Company issuing a notice not less than 16 hours prior to the time at which such curtailment or discontinuance is to commence. An Applicant may, by contract, agree to accept a shorter notice period.

RATE:

Rates per cubic metre assume an energy content of 38.53 MJ/m³.

| | Billing Month |
|--|---------------|
| | January |
| | to |
| | December |
| Monthly Customer Charge ⁽¹⁾ | \$129.44 |
| Delivery Charge | |
| Per cubic metre of Contract Demand | 8.5968 ¢/m³ |
| For the first 14,000 m ³ per month | 5.3311 ¢/m³ |
| For the next 28,000 m ³ per month | 3.9570 ¢/m³ |
| For all over 42,000 m ³ per month | 3.3915 ¢/m³ |
| Gas Supply Load Balancing Charge | 0.5510 ¢/m³ |
| Transportation Charge per cubic metre (If applicable) | 4.5665 ¢/m³ |
| Transportation Dawn Charge per cubic metre (If applicable) | 0.8175 ¢/m³ |
| System Sales Gas Supply Charge per cubic metre (If applicable) | 7.7289 ¢/m³ |

The rates quoted above shall be subject to the Gas Cost Adjustment contained in Rider "C", the Revenue Adjustment Rider contained in Rider "E" and the Federal Carbon Charge (if applicable) and the Facility Carbon Charge (in addition to delivery charge) contained in Rider "J". In addition, meter readings will be adjusted by the Atmospheric Pressure Factor relevant to the customer's location as shown in Rider "F". The Gas Supply Charge is applicable if the Applicant is not providing its own supply of natural gas for transportation.

⁽¹⁾: Aggregated within Monthly Customer Charge is the amount of one dollar per month in accordance with Bill 32 and Ontario Regulation 24/19.

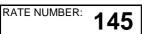
DIRECT PURCHASE ARRANGEMENTS:

Rider "A" or Rider "B" shall be applicable to Applicants who enter into Direct Purchase Arrangements under this Rate Schedule.

CURTAILMENT CREDIT:

Rate for 16 hours of notice per cubic metre of Mean Daily Volume from December to March \$ 0.50 /m³

| EFFECTIVE DATE: | IMPLEMENTATION DATE: | BOARD ORDER: | REPLACING RATE EFFECTIVE: | Page 1 of 2 |
|-----------------|----------------------|--------------|---------------------------|-------------|
| January 1, 2021 | January 1, 2021 | EB-2020-0095 | October 1, 2020 | Handbook 28 |



In addition, if the Applicant is supplying its own gas requirements, the gas delivered by the Applicant during the period of curtailment shall be purchased by the Company for the Company's use. The purchase price for such gas will be equal to the price that is reported for the month, in the first issue of the Natural Gas *Market Report* published by Canadian Enerdata Ltd. during the month, as the "current" "Avg." (i.e., average) "Alberta One-Month Firm Spot Price" for "AECO 'C' and Nova Inventory Transfer" in the table entitled "Domestic spot gas prices", adjusted for AECO to Empress transportation tolls and compressor fuel costs.

For the areas specified in Appendix A to this Rate Schedule, the Company's gas distribution network does not have sufficient physical capacity under current operating conditions to accommodate the provision of firm service to existing interruptible locations.

UNAUTHORIZED OVERRUN GAS RATE:

When the Applicant takes Unauthorized Supply Overrun Gas, the Applicant shall purchase such gas at a rate of 150% of the highest price on each day on which an overrun occurred for the calendar month as published in the Gas Daily for the Niagara and Iroquois export points for the CDA and EDA respectively.

Any material instance of failure to curtail in any contract year may result in the Applicant forfeiting the right to be served under this rate schedule.

In such case, service hereunder would cease, notwithstanding any Service Contract between the Company and the Applicant. Gas supply and/or transportation service would continue to be available to the Applicant pursuant to the provisions of the Company's Rate 6 until a Service Contract pursuant to another applicable Rate Schedule was executed.

Any Applicant taking a material volume of Unauthorized Supply Overrun Gas, during a period of ordered curtailment, may forfeit its curtailment credits for the respective winter season, December through March inclusive.

On the second and subsequent occasion in a contract year when the Applicant takes Unauthorized Demand Overrun Gas, a new Contract Demand will be established and shall be charged equal to 120% of the applicable monthly charge for twelve months of the current contract term, including retroactively based on the terms of the Service Contract.

MINIMUM BILL:

Per cubic metre of Annual Volume Deficiency (See Terms and Conditions of Service):

10.4264 ¢/m³

TERMS AND CONDITIONS OF SERVICE:

The provisions of PARTS III and IV of the Company's **HANDBOOK OF RATES AND DISTRIBUTION SERVICES** apply, as contemplated therein, to service under this Rate Schedule.

EFFECTIVE DATE:

To apply to bills rendered for gas consumed by customers on and after January 1, 2021 under Sales Service and Transportation Service. This rate schedule is effective January 1, 2021 and replaces the identically numbered rate schedule that specifies implementation date, October 1, 2020 and that indicates the Board Order, EB-2019-0194, effective October 1, 2020.

| EFFECTIVE DATE: | IMPLEMENTATION DATE: | BOARD ORDER: | REPLACING RATE EFFECTIVE: | Page 2 of 2 |
|-----------------|----------------------|--------------|---------------------------|-------------|
| January 1, 2021 | January 1, 2021 | EB-2020-0095 | October 1, 2020 | Handbook 29 |

145

| ATE NUMBER: | 170 | |
|-------------|-----|--|
|-------------|-----|--|

LARGE INTERRUPTIBLE SERVICE

APPLICABILITY:

To any Applicant who enters into a Service Contract with the Company to use the Company's natural gas distribution network for the transportation of a specified maximum daily volume of natural gas of not less than 30,000 cubic metres and a minimum annual volume of 5,000,000 cubic metres to a single terminal location ("Terminal Location") which can accommodate the total interruption of gas service when required by the Company. The Company reserves the right to satisfy itself that the customer can accommodate the interruption of gas through either a shutdown of operations or a demonstrated ability and readiness to switch to an alternative fuel source. The Company, exercising its sole discretion, may order interruption of gas service upon not less than four (4) hours notice.

CHARACTER OF SERVICE:

In addition to events as specified in the Service Contract including force majeure, service shall be subject to curtailment or discontinuance upon the Company issuing a notice not less than 4 hours prior to the time at which such curtailment or discontinuance is to commence.

RATE:

Rates per cubic metre assume an energy content of 38.53 MJ/m³.

| | Billing Month |
|--|---------------|
| | January |
| | to |
| | December |
| Monthly Customer Charge ⁽¹⁾ | \$291.86 |
| Delivery Charge | |
| Per cubic metre of Contract Demand | 4.2673 ¢/m³ |
| Per cubic metre of gas delivered | |
| For the first 1,000,000 m ³ per month | 0.5139 ¢/m³ |
| For all over 1,000,000 m ³ per month | 0.3105 ¢/m³ |
| Gas Supply Load Balancing Charge | 0.2393 ¢/m³ |
| Transportation Charge per cubic metre (If applicable) | 4.5665 ¢/m³ |
| Transportation Dawn Charge per cubic metre (If applicable) | 0.8175 ¢/m³ |
| System Sales Gas Supply Charge per cubic metre (If applicable) | 7.7252 ¢/m³ |

The rates quoted above shall be subject to the Gas Cost Adjustment contained in Rider "C", the Revenue Adjustment Rider contained in Rider "E" and the Federal Carbon Charge (if applicable) and the Facility Carbon Charge (in addition to delivery charge) contained in Rider "J". In addition, meter readings will be adjusted by the Atmospheric Pressure Factor relevant to the customer's location as shown in Rider "F". The Gas Supply Charge is applicable if the Applicant is not providing its own supply of natural gas for transportation.

⁽¹⁾: Aggregated within Monthly Customer Charge is the amount of one dollar per month in accordance with Bill 32 and Ontario Regulation 24/19.

DIRECT PURCHASE ARRANGEMENTS:

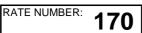
Rider "A" or Rider "B" shall be applicable to Applicants who enter into Direct Purchase Arrangements under this Rate Schedule.

CURTAILMENT CREDIT:

Rate for 4 hours of notice per cubic metre of Mean Daily Volume from December to March \$ 1.10 /m³

| EFFECTIVE DATE: | IMPLEMENTATION DATE: | BOARD ORDER: | REPLACING RATE EFFECTIVE: | Page 1 of 2 |
|-----------------|----------------------|--------------|---------------------------|-------------|
| January 1, 2021 | January 1, 2021 | EB-2020-0095 | October 1, 2020 | Handbook 30 |

ENBRIDGE



In addition, if the Applicant is supplying its own gas requirements, the gas delivered by the Applicant during the period of curtailment shall be purchased by the Company for the Company's use. The purchase price for such gas will be equal to the price that is reported for the month, in the first issue of the Natural Gas *Market Report* published by Canadian Enerdata Ltd. during the month, as the "current" "Avg." (i.e., average) "Alberta One-Month Firm Spot Price" for "AECO 'C' and Nova Inventory Transfer" in the table entitled "Domestic spot gas prices", adjusted for AECO to Empress transportation tolls and compressor fuel costs.

For the areas specified in Appendix A to this Rate Schedule, the Company's gas distribution network does not have sufficient physical capacity under current operating conditions to accommodate the provision of firm service to existing interruptible locations.

UNAUTHORIZED OVERRUN GAS RATE:

When the Applicant takes Unauthorized Supply Overrun Gas, the Applicant shall purchase such gas at a rate of 150% of the highest price on each day on which an overrun occurred for the calendar month as published in the Gas Daily for the Niagara and Iroquois export points for the CDA and EDA respectively.

Any material instance of failure to curtail in any contract year may result in the Applicant forfeiting the right to be served under this rate schedule.

In such case, service hereunder would cease, notwithstanding any Service Contract between the Company and the Applicant. Gas supply and/or transportation service would continue to be available to the Applicant pursuant to the provisions of the Company's Rate 6 until a Service Contract pursuant to another applicable Rate Schedule was executed.

Any Applicant taking a material volume of Unauthorized Supply Overrun Gas, during a period of ordered curtailment, may forfeit its curtailment credits for the respective winter season, December through March inclusive.

On the second and subsequent occasion in a contract year when the Applicant takes Unauthorized Demand Overrun Gas, a new Contract Demand will be established and shall be charged equal to 120% of the applicable monthly charge for twelve months of the current contract term, including retroactively based on the terms of the Service Contract.

MINIMUM BILL:

Per cubic metre of Annual Volume Deficiency (See Terms and Conditions of Service):

5.2975 ¢/m³

TERMS AND CONDITIONS OF SERVICE:

The provisions of PARTS III and IV of the Company's **HANDBOOK OF RATES AND DISTRIBUTION SERVICES** apply, as contemplated therein, to service under this Rate Schedule.

EFFECTIVE DATE:

To apply to bills rendered for gas consumed by customers on and after January 1, 2021 under Sales Service and Transportation Service. This rate schedule is effective January 1, 2021 and replaces the identically numbered rate schedule that specifies implementation date, October 1, 2020 and that indicates the Board Order, EB-2019-0194, effective October 1, 2020.

| EFFECTIVE DATE: | IMPLEMENTATION DATE: | BOARD ORDER: | REPLACING RATE EFFECTIVE: | Page 2 of 2 |
|-----------------|----------------------|--------------|---------------------------|-------------|
| January 1, 2021 | January 1, 2021 | EB-2020-0095 | October 1, 2020 | Handbook 31 |

ENBRIDGE

RATE NUMBER: **200**

APPLICABILITY:

To any Distributor who enters into a Service Contract with the Company to use the Company's natural gas distribution network for the transportation of an annual supply of natural gas to customers outside of the Company's franchise area.

CHARACTER OF SERVICE:

Service shall be continuous (firm), except for events as specified in the Service Contract including force majeure, up to the contracted firm daily demand and subject to curtailment or discontinuance, of demand in excess of the firm contract demand, upon the Company issuing a notice not less than 4 hours prior to the time at which such curtailment or discontinuance is to commence.

RATE:

Rates per cubic metre assume an energy content of 38.53 MJ/m³.

| | Billing Month |
|--|----------------|
| | January |
| | to December |
| | December |
| Monthly Customer Charge | |
| The monthly customer charge shall be | |
| negotiated with the applicant and shall not exceed: | \$2,000.00 |
| Delivery Charge | |
| Per cubic metre of Firm Contract Demand | 15.4861 ¢/m³ |
| Per cubic metre of gas delivered | 1.1678 ¢/m³ |
| Gas Supply Load Balancing Charge | 1.1141 ¢/m³ |
| Transportation Charge per cubic metre (If applicable) | 4.5665 ¢/m³ |
| Transportation Dawn Charge per cubic metre (If applicable) | 0.8175 ¢/m³ |
| System Sales Gas Supply Charge per cubic metre (If applicable) | 7.7251 ¢/m³ |
| Buy/Sell Sales Gas Supply Charge per cubic metre (If applicable) | 7.7040 ¢/m³ |

The rates quoted above shall be subject to the Gas Inventory Adjustment contained in Rider "C", the Revenue Adjustment Rider contained in Rider "E" and the Federal Carbon Charge (if applicable) and the Facility Carbon Charge (in addition to delivery charge) contained in Rider "J". Also, meter readings will be adjusted by the Atmospheric Pressure Factor relevant to the customer's location as shown in Rider "F". The Gas Supply Charge is applicable to volumes of natural gas purchased from the Company. The volumes purchased shall be the volumes delivered at the Point of Delivery less any volumes, which the Company does not own and are received at the Point of Acceptance for delivery to the Applicant at the Point of Delivery.

DIRECT PURCHASE ARRANGEMENTS:

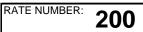
Rider "A" or Rider "B" shall be applicable to Applicants who enter into Direct Purchase Arrangements under this Rate Schedule.

CURTAILMENT CREDIT:

Rate for 4 hours of notice per cubic metre of Mean Daily Volume from December to March \$ 1.10 /m³

| EFFECTIVE DATE: | IMPLEMENTATION DATE: | BOARD ORDER: | REPLACING RATE EFFECTIVE: | Page 1 of 2 |
|-----------------|----------------------|--------------|---------------------------|-------------|
| January 1, 2021 | January 1, 2021 | EB-2020-0095 | October 1, 2020 | Handbook 32 |





In addition, if the Applicant is supplying its own gas requirements, the gas delivered by the Applicant during the period of curtailment shall be purchased by the Company for the Company's use. The purchase price for such gas will be equal to the price that is reported for the month, in the first issue of the Natural Gas *Market Report* published by Canadian Enerdata Ltd. during the month, as the "current" "Avg." (i.e., average) "Alberta One-Month Firm Spot Price" for "AECO 'C' and Nova Inventory Transfer" in the table entitled "Domestic spot gas prices", adjusted for AECO to Empress transportation tolls and compressor fuel costs.

For the areas specified in Appendix A to this Rate Schedule, the Company's gas distribution network does not have sufficient physical capacity under current operating conditions to accommodate the provision of firm service to existing interruptible locations.

UNAUTHORIZED OVERRUN GAS RATE:

When the Applicant takes Unauthorized Supply Overrun Gas, the Applicant shall purchase such gas at a rate of 150% of the highest price on each day on which an overrun occurred for the calendar month as published in the Gas Daily for the Niagara and Iroquois export points for the CDA and EDA respectively.

Any material instance of failure to curtail in any contract year may result in the Applicant forfeiting the right to receive interruptible service under this rate schedule.

Any Applicant taking a material volume of Unauthorized Supply Overrun Gas, during a period of ordered curtailment, may forfeit its curtailment credits for the respective winter season, December through March inclusive.

On the second and subsequent occasion in a contract year when the Applicant takes Unauthorized Demand Overrun Gas, a new Contract Demand will be established and shall be charged equal to 120% of the applicable monthly charge for twelve months of the current contract term, including retroactively based on the terms of the Service Contract.

MINIMUM BILL:

Per cubic metre of Annual Volume Deficiency (See Terms and Conditions of Service):

6.8262 ¢/m³

TERMS AND CONDITIONS OF SERVICE:

The provisions of PARTS III and IV of the Company's **HANDBOOK OF RATES AND DISTRIBUTION SERVICES** apply, as contemplated therein, to service under this Rate Schedule.

EFFECTIVE DATE:

To apply to bills rendered for gas consumed by customers on and after January 1, 2021 under Sales Service including Buy/Sell Arrangements and Transportation Service. This rate schedule is effective January 1, 2021 and replaces the identically numbered rate schedule that specifies implementation date, October 1, 2020 and that indicates as the Board Order, EB-2019-0194, effective October 1, 2020.

| EFFECTIVE DATE: | IMPLEMENTATION DATE: | BOARD ORDER: | REPLACING RATE EFFECTIVE: | Page 2 of 2 |
|-----------------|----------------------|--------------|---------------------------|-------------|
| January 1, 2021 | January 1, 2021 | EB-2020-0095 | October 1, 2020 | Handbook 33 |

Genbridge

FIRM OR INTERRUPTIBLE DISTRIBUTION SERVICE

APPLICABILITY:

To any Applicant who enters into a Service Contract with the Company to use the Company's natural gas distribution network for the transportation to a single Terminal Location of a specified maximum daily volume of natural gas. The Company reserves the right to limit service under this schedule to customers whose maximum contract demand does not exceed 600,000 m3. The Service under this rate requires Automatic Meter Reading (AMR) capability. Service under this schedule is firm unless a customer is currently served under interruptible distribution service or the Company, in its sole judgment, determines that existing delivery facilities cannot adequately serve the load on a firm basis.

The unitized Monthly Contract Demand Charge is also applicable to volumes delivered to any Applicant taking service under a Curtailment Delivered Supply contract with the Company. The unitized rate equals the applicable Monthly Contract Demand Charge times 12/365.

CHARACTER OF SERVICE:

The Service shall be continuous (firm) except for events specified in the Service Contract including force majeure. The Applicant is neither allowed to take a daily quantity of gas greater than the Contract Demand nor an hourly amount in excess of the Contract Demand divided by 24, without the Company's prior consent. Interruptible Distribution Service is provided on a best efforts basis subject to the events identified in the service contract including force majeure and, in addition, shall be subject to curtailment or discontinuance of service when the Company notifies the customer under normal circumstances 4 hours prior to the time that service is subject to curtailment or discontinuance. Under emergency conditions, the Company may curtail or discontinue service on one-hour notice. The Interruptible Service Customer is not allowed to exceed maximum hourly flow requirements as specified in Service Contract.

DISTRIBUTION RATES:

| Monthly Customer Charge ⁽¹⁾ | \$521.67 |
|---|--------------|
| Monthly Contract Demand Charge Firm | 28.7254 ¢/m³ |
| Interruptible Service: | |
| Minimum Delivery Charge | 0.4197 ¢/m³ |
| Maximum Delivery Charge | 1.1333 ¢/m³ |
| Direct Purchase Administration Charge | \$77.73 |
| Forecast Unaccounted For Gas Percentage | 0.9% |

Monthly Minimum Bill: The Monthly Customer Charge plus the Monthly Contract Demand Charge.

The rates quoted above shall be subject to the Federal Carbon Charge (if applicable) and the Facility Carbon Charge (in addition to delivery charge) contained in Rider "J".

⁽¹⁾: Aggregated within Monthly Customer Charge is the amount of one dollar per month in accordance with Bill 32 and Ontario Regulation 24/19.

TERMS AND CONDITIONS OF SERVICE:

1. To the extent that this Rate Schedule does not specifically address matters set out in PARTS III and IV of the Company's **HANDBOOK OF RATES AND DISTRIBUTION SERVICES** then the provisions in those Parts shall apply, as contemplated therein, to service under this Rate Schedule.

2. Unaccounted for Gas (UFG) Adjustment Factor:

The Applicant is required to deliver to the Company on a daily basis the sum of: (a) the volume of gas to be delivered to the Applicant's Terminal Location; and (b) a volume of gas equal to the forecast unaccounted for gas percentage as stated above multiplied by (a).

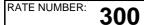
3. Nominations:

Customer shall nominate gas delivery daily based on the gross commodity delivery required to serve the customer's daily load plus the UFG, net of No-Notice Storage Service provisions under Rate 315, if applicable. The amount of gas delivered under No-Notice Storage Service will also be reduced by the UFG adjustment factor for delivery to the customer's meter.

Customers may change daily nominations based on the nomination windows within a day as defined by the customer contract with TransCanada PipeLines (TCPL) or Union Gas Limited.

Schedule of nominations under Rate 300 has to match upstream nominations. This rate does not allow for any more flexibility than exists upstream of the EGD gas distribution system. Where the customer's nomination does not match the confirmed upstream nomination, the nomination will be confirmed at the upstream value.

| EFFECTIVE DATE: | IMPLEMENTATION DATE: | BOARD ORDER: | REPLACING RATE EFFECTIVE: | Page 1 of 6 |
|-----------------|----------------------|--------------|---------------------------|-------------|
| January 1, 2021 | January 1, 2021 | EB-2020-0095 | October 1, 2020 | Handbook 34 |



Customer may nominate gas to a contractually specified Primary Delivery Area that may be EGD's Central Delivery Area (CDA) or EGD's Eastern Delivery Area (EDA) *or* other Delivery Area as specified in the applicable Service Contract. The Company may accept deliveries at a Secondary Delivery Area such as Dawn, at its sole discretion. Quantities of gas nominated to the system cannot exceed Contract Demand, unless Make-up Gas or Authorized Overrun is permitted.

Customers with multiple Rate 300 contracts within a Primary Delivery Area may combine nominations subject to system operating requirements and subject to the Contract Demand for each Terminal Location. For combined nominations the customer shall specify the quantity of gas to each Terminal Location and the order in which gas is to be delivered to each Terminal Location. The specified order of deliveries shall be used to administer Load Balancing Provisions to each Terminal Location. When system conditions require delivery to a single Terminal Location only, nominations with different Terminal Locations may not be combined.

4. Authorized Demand Overrun:

The Company may, at its sole discretion, authorize consumption of gas in excess of the Contract Demand for limited periods within a month, provided local distribution facilities have sufficient capacity to accommodate higher demand. In such circumstances, customer shall nominate gas delivery based on the gross commodity delivery required to serve the customer's daily load, including quantities of gas in excess of the Contract Demand, plus the UFG. The Load Balancing Provisions and/or No-Notice Storage Service provisions under Rate 315 cannot be used for Authorized Demand Overrun. Failure to nominate gas deliveries to match Authorized Demand Overrun shall constitute Unauthorized Supply Overrun.

The rate applicable to Authorized Demand Overrun shall equal the applicable Monthly Demand Charge times 12/365 provided, however, that such service shall not exceed 5 days in any contract year. Requests beyond 5 days will constitute a request for a new Contract Demand level, with retroactive charges based on terms of Service Contract.

5. Unauthorized Demand Overrun:

Any gas consumed in excess of the Contract Demand and/or maximum hourly flow requirements, if not authorized, will be deemed to be Unauthorized Demand Overrun gas. Unauthorized Demand Overrun gas will establish a new Contract Demand and shall be subject to a charge equal to 120 % of the applicable monthly charge for twelve months of the current contract term, including retroactively based on terms of Service Contract. Unauthorized Demand Overrun gas shall also be subject to Unauthorized Supply Overrun provisions. Where a customer receives interruptible service hereunder and consumes gas during a period of interruption, such gas shall be deemed Unauthorized Supply Overrun. In addition to charges for Unauthorized Supply Overrun, interruptible customers consuming gas during a scheduled interruption shall pay a penalty charge of \$18.00 per m3.

6. Unauthorized Supply Overrun:

Any volume of gas taken by the Applicant on a day at the Terminal Location which exceeds the sum of:

- i. any applicable Load Balancing Provision pursuant to Rate 300 and/or provisions of Rate 315, plus
- ii. the volume of gas delivered by the Applicant on that day shall constitute Unauthorized Supply Overrun Gas.

The Company may also deem volumes of gas to be Unauthorized Supply Overrun gas in other circumstances, as set out in the Load Balancing Provisions of Rate 300.

Any gas deemed to be Unauthorized Overrun gas shall be purchased by the customer at a price (Pe), which is equal to 150% of the highest price in effect for that day as defined below*.

| EFFECTIVE DATE: | IMPLEMENTATION DATE: | BOARD ORDER: | REPLACING RATE EFFECTIVE: | Page 2 of 6 |
|-----------------|----------------------|--------------|---------------------------|-------------|
| January 1, 2021 | January 1, 2021 | EB-2020-0095 | October 1, 2020 | Handbook 35 |

Enbridge

7. Unauthorized Supply Underrun:

300

RATE NUMBER:

Any volume of gas delivered by the Applicant on any day in excess of the sum of:

- i. any applicable Rate 300 Load Balancing Provision pursuant to Rate 300 and/or provisions of Rate 315, plus
- ii. the volume of gas taken by the Applicant at the Terminal Location on that day shall be classified as Supply Underrun Gas.

The Company may also deem volumes of gas to be Unauthorized Supply Underrun gas in other circumstances, as set out in the Load Balancing Provisions of Rate 300.

Any gas deemed to be Unauthorized Supply Underrun Gas shall be purchased by the Company at a price (P_u) which is equal to fifty percent (50%) of the lowest price in effect for that day as defined below^{**}.

* where the price P_e expressed in cents / cubic metre is defined as follows: $P_e = (P_m * E_r * 100 * 0.03853 / 1.055056) * 1.5$

 P_m = highest daily price in U.S. \$/mmBtu published in the Gas Daily, a Platts Publication, for that day under the column "Absolute", for the Niagara export point if the terminal location is in the CDA delivery area, and the Iroquois export point if the terminal location is in the EDA delivery area.

 $E_r =$ **Daily Average exchange rate** expressed in Canadian dollars per U.S. dollar for such day quoted by the Bank of Canada in the following days Globe & Mail Publication.

1.055056 = Conversion factor from mmBtu to GJ.

0.03853 = Conversion factor from GJ to cubic metres.

** where the price P_u expressed in cents / cubic metre is defined as follows: $P_u = (P_1 * E_r * 100 * 0.03853 / 1.055056) * 0.5$

P_I = lowest daily price in U.S. \$/mmBtu published in the Gas Daily, a Platts Publication, for that day under the column "Absolute", for the Niagara export point if the terminal location is in the CDA delivery area, and the Iroquois export point if the terminal location is in the EDA delivery area.

Term of Contract:

A minimum of one year. A longer-term contract may be required if incremental assets/facilities have been procured/built for the customer. Migration from an unbundled rate to bundled rate may be restricted subject to availability of adequate transportation and storage assets.

Right to Terminate Service:

The Company reserves the right to terminate service to customers served hereunder where the customer's failure to comply with the parameters of this rate schedule, including interruptible service and load balancing provisions, jeopardizes either the safety or reliability of the gas system. The Company shall provide notice to the customer of such termination; however, no notice is required to alleviate emergency conditions.

Load Balancing:

Any difference between actual daily-metered consumption and the actual daily volume of gas delivered to the system less the UFG shall first be provided under the provisions of Rate 315 - Gas Storage Service, if applicable. Any remaining difference will be subject to the Load Balancing Provisions.

| EFFECTIVE DATE: | IMPLEMENTATION DATE: | BOARD ORDER: | REPLACING RATE EFFECTIVE: | Page 3 of 6 |
|-----------------|----------------------|--------------|---------------------------|-------------|
| January 1, 2021 | January 1, 2021 | EB-2020-0095 | October 1, 2020 | Handbook 36 |

Genbridge



LOAD BALANCING PROVISIONS:

Load Balancing Provisions shall apply at the customer's Terminal Location.

In the event of an imbalance any excess delivery above the customer's actual consumption or delivery less than the actual consumption shall be subject to the Load Balancing Provisions.

Definitions:

Aggregate Delivery:

The Aggregate Delivery for a customer's account shall equal the sum of the confirmed nominations of the customer for delivery of gas to the applicable delivery area from all pipeline sources plus, where applicable, the confirmed nominations of the customer for Storage Service under Rate 316 or Rate 315 and any available No-Notice Storage Service under Rate 315 for delivery of gas to the Applicable Delivery Area.

Applicable Delivery Area:

The Applicable Delivery Area for each customer shall be specified by contract as a Primary Delivery Area. Where system-operating conditions permit, the Company, in its sole discretion, may accept a Secondary Delivery Area as the Applicable Delivery Area by confirming the customer's nomination of such area. Confirmation of a Secondary Delivery Area for a period of a gas day shall cause such area to become the Applicable Delivery Area for such day. Where delivery occurs at both a Terminal Location and a Secondary Delivery Area on a given day, the sum of the confirmed deliveries may not exceed Contract Demand, unless Demand Overrun and/or Make-up Gas is authorized.

Primary Delivery Area:

The Primary Delivery Area shall be delivery area such as EGD's Central Delivery Area (CDA) or EGD's Eastern Delivery Area (EDA), or other Delivery Area as specified in the applicable Service Contract.

Secondary Delivery Area:

A Secondary Delivery Area may be a delivery area such as Dawn where the Company, at its sole discretion, determines that operating conditions permit gas deliveries for a customer.

Actual Consumption:

The Actual Consumption of the customer shall be the metered quantity of gas consumed at the customer's premise.

Net Available Delivery:

The Net Available Delivery shall equal the Aggregate Delivery times one minus the annually determined percentage of Unaccounted for Gas (UFG) as reported by the Company.

Daily Imbalance:

The Daily Imbalance shall be the absolute value of the difference between Actual Consumption and Net Available Delivery.

Cumulative Imbalance:

The Cumulative Imbalance shall be the sum of the difference between Actual Consumption and Net Available Delivery.

| EFFECTIVE DATE: | IMPLEMENTATION DATE: | BOARD ORDER: | REPLACING RATE EFFECTIVE: | Page 4 of 6 |
|-----------------|----------------------|--------------|---------------------------|-------------|
| January 1, 2021 | January 1, 2021 | EB-2020-0095 | October 1, 2020 | Handbook 37 |

Genbridge

Maximum Contractual Imbalance:

300

RATE NUMBER:

The Maximum Contractual Imbalance shall be equal to 60% of the customer's Contract Demand.

Winter and Summer Seasons:

The winter season shall commence on the date that the Company provides notice of the start of the winter period and conclude on the date that the Company provides notice of the end of the winter period. The summer season shall constitute all other days. The Company shall provide advance notice to the customer of the start and end of the winter season as soon as reasonably possible, but in no event not less than 2 days prior to the start or end.

Operational Flow Order:

An Operational Flow Order (OFO) shall constitute an issuance of instructions to protect the operational capacity and integrity of the Company's system, including distribution and/or storage assets, and/or connected transmission pipelines.

Enbridge Gas Distribution, acting reasonably, may call for an OFO in the following circumstances:

- Capacity constraint on the system, or portions of the system, or upstream systems, that are fully utilized;
- Conditions where the potential exists that forecasted system demand plus reserves for short notice services provided by the Company and allowances for power generation customers' balancing requirements would exceed facility capabilities and/or provisions of 3rd party contracts;
- Pressures on the system or specific portions of the system are too high or too low for safe operations;
- Storage system constraints on capacity or pressure or caused by equipment problems resulting in limited ability to inject or withdraw from storage;
- Pipeline equipment failures and/or damage that prohibits the flow of gas;
- Any and all other circumstances where the potential for system failure exists.

Daily Balancing Fee:

On any day where the customer has a Daily Imbalance the customer shall pay a Daily Balancing Fee equal to:

(Tier 1 Quantity X Tier 1 Fee) + (Tier 2 Quantity X Tier 2 Fee) + (Applicable Penalty Fee for Imbalance in excess of the Maximum Contractual Imbalance X the amount of Daily Imbalance in excess of the Maximum Contractual Imbalance)

Where Tier 1 and 2 Fees and Quantities are set forth as follows:

Tier 1 = Daily Imbalance of greater than 2% but less than 10% of the Maximum Contractual Imbalance and shall be subject to a charge of 0.8497 cents/M3

Tier 2 = Daily Imbalance of greater than 10% but less than Maximum Contractual Imbalance shall be subject to a charge of 1.0196 cents/m3

The customers shall also pay any Limited Balancing Agreement (LBA) charges imposed by the pipeline on days when the customer has a Daily Imbalance provided such imbalance matches the direction of the pipeline imbalance. LBA charges shall first be allocated to customers served under Rate 125 and 300. The system bears a portion of these charges only to the extent that the system incurs such charges based on its operation excluding the operation of customers under Rates 125 and 300. In that event, LBA charges shall be prorated based on the relative imbalances.

| EFFECTIVE DATE: | IMPLEMENTATION DATE: | BOARD ORDER: | REPLACING RATE EFFECTIVE: | Page 5 of 6 |
|-----------------|----------------------|--------------|---------------------------|-------------|
| January 1, 2021 | January 1, 2021 | EB-2020-0095 | October 1, 2020 | Handbook 38 |

ENBRIDGE

RATE NUMBER: **300**

A Daily Imbalance in excess of the Maximum Contractual Imbalance shall be deemed to be Unauthorized Supply Overrun or Underrun gas, as appropriate.

Customer's Actual Consumption cannot exceed Net Available Delivery when the Company issues an Operational Flow Order in the winter. Net nominations must not be less than consumption at the Terminal Location. Any negative Daily Imbalance on a winter Operational Flow Order day shall be deemed to be Unauthorized Supply Overrun. Customer's Net Available Delivery cannot exceed Actual Consumption when the Company issues an Operational Flow Order in the summer. Actual Consumption must not be less than net nomination at the Terminal Location. Any positive Daily Imbalance on a summer Operational Flow Order day shall be deemed to be Unauthorized Supply Underrun.

The Company will waive Daily Balancing Fee and Cumulative Imbalance Charge on the day of an Operational Flow Order if the customer used less gas that the amount the customer delivered to the system during the winter season or the customer used more gas than the amount the customer delivered to the system during the summer season. The Company will issue a 24-hour advance notice to customers of Operational Flow Orders and suspension of Load Balancing Provisions.

Cumulative Imbalance Charges:

Customers may trade Cumulative Imbalances within a delivery area.

Customers shall be permitted to nominate Make-up Gas, subject to operating constraints, provided that Make-up Gas plus Aggregate Delivery do not exceed Contract Demand. The Company may, on days with no operating constraints, authorize Make-up Gas that, in conjunction with Aggregate Delivery, exceeds Contract Demand.

The customer's Cumulative Imbalance cannot exceed its Maximum Contractual Imbalance. The excess imbalance shall be deemed to be Unauthorized Supply Overrun or Underrun gas, as appropriate.

The Cumulative Imbalance Fee, applicable daily, is 0.7406 cents/m3 per unit of imbalance.

The customer's Cumulative Imbalance shall be equal to zero within five (5) days from the last day of the Service Contract.

EFFECTIVE DATE:

To apply to bills rendered for gas delivered on and after January 1, 2021. This rate schedule is effective January 1, 2021 and replaces the identically numbered rate schedule that specifies implementation date, October 1, 2020 and that indicates the Board Order, EB-2019-0194 effective October 1, 2020.

| EFFECTIVE DATE: | IMPLEMENTATION DATE: | BOARD ORDER: | REPLACING RATE EFFECTIVE: | Page 6 of 6 |
|-----------------|----------------------|--------------|---------------------------|-------------|
| January 1, 2021 | January 1, 2021 | EB-2020-0095 | October 1, 2020 | Handbook 39 |

Genbridge

315

RATE NUMBER:

This rate is available to any customer taking service under Distribution Rates 125 and 300. It requires a Service Contract that identifies the required storage space and deliverability. In addition, the customer shall maintain a positive balance of gas in storage at all times or forfeit the use of Storage Services for Load Balancing and No-Notice Storage Service.

A daily nomination for storage injection and withdrawal except for No-Notice Storage Service, hereunder, which is used automatically for daily Load Balancing, shall also be required.

The maximum hourly injections / withdrawals shall equal 1/24th of the daily Storage Demand. No-Notice Storage Service is available up to the maximum daily withdrawal rights less the nominated withdrawal or the maximum daily injection rights less the nominated injections.

Storage space shall be based on either of two storage allocation methodologies: (customer's average winter demand - customer's average annual demand) x 151, or [($17 \times customers's maximum hourly demand$) / 0.1] x 0.57. Customers have the option to select from these two storage space allocation methods the one that best suits their requirements.

Maximum deliverability shall be 1.2% of contracted storage space. The customer may inject and withdraw gas based on the quantity of gas in storage and the limitations specified in the Service Contract. Both injection and withdrawal shall be subject to applicable storage ratchets as determined by the Company and posted from time to time.

CHARACTER OF SERVICE:

Service shall be firm when used in conjunction with firm distribution service. Service is interruptible when used in conjunction with interruptible distribution service. All service is subject to contract terms and force majeure.

The service is available on two bases:

(1) Service nominated daily based on the available capacity and gas in storage up to the maximum contracted daily deliverability; and

(2) No-Notice Storage Service for daily Load Balancing consistent with the maximum hourly deliverability.

RATE:

The following rates and charges shall apply in respect to all gas received by the Company from and delivered by the Company to storage on behalf of the Applicant.

| Monthly Customer Charge: | \$156.20 |
|--|--------------|
| Storage Reservation Charge: | |
| Monthly Storage Space Demand Charge | 0.0537 ¢/m³ |
| Monthly Storage Deliverability Demand Charge | 22.1344 ¢/m³ |
| Injection & Withdrawal Unit Charge: | 0.2604 ¢/m³ |

Monthly Minimum Bill: The sum of the Monthly Customer Charge plus Monthly Demand Charges.

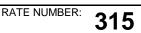
The rates quoted above shall be subject to the Federal Carbon Charge (if applicable) and the Facility Carbon Charge (in addition to delivery charge) contained in Rider "J".

FUEL RATIO REQUIREMENT:

The Fuel Ratio per unit of gas injected and withdrawn is 0.35%.

All Storage Space and Deliverability/Injection Demand Charges are applicable monthly. Injection and withdrawal charges are applicable to each unit of gas injected or withdrawn based on daily nominations and No-Notice Storage Service quantities.

| EFFECTIVE DATE: | IMPLEMENTATION DATE: | BOARD ORDER: | REPLACING RATE EFFECTIVE: | Page 1 of 3 |
|-----------------|----------------------|--------------|---------------------------|-------------|
| January 1, 2021 | January 1, 2021 | EB-2020-0095 | October 1, 2020 | Handbook 40 |



All deemed withdrawal quantities under the No-Notice Storage Service provisions of this rate will be adjusted for the UFG provisions applicable to the distribution service rates.

In addition, for each unit of injection or withdrawal there will be an applicable fuel charge adjustment expressed as a percent of gas.

TERMS AND CONDITIONS OF SERVICE:

1. Nominated Storage Service:

Nominations under this rate shall only be accepted at the standard North American Energy Standards Board ("NAESB") nomination windows. The customer may elect to nominate all or a portion of the available withdrawal capacity for delivery to the applicable Primary Delivery Area, which may be EGD's Central Delivery Area (CDA) or EGD's Eastern Delivery Area (EDA). All volumes nominated from storage are delivered first for purposes of daily Load Balancing of available supply assets. When system conditions permit, the customer may nominate all or a portion of the available withdrawal capacity for delivery to Dawn or to the customer's Primary Delivery Area for purposes other than consumption at the customer's own meter.

Storage not nominated for delivery will be available for No-Notice Storage Service. The sum of gas nominated for storage injection and for the Terminal Location shall not exceed the customer's Contract Demand (CD).

The customer may also nominate gas for delivery into storage by nominating the storage delivery area as the Primary Delivery Area. Gas nominated for storage delivery will not be available for No-Notice Storage Service. The sum of gas nominated for storage injection and for the Terminal Location shall not exceed the customer's CD. Any gas in excess of the contract demand will be subject to cash out as injection overrun gas.

The Company reserves the right to limit injection and withdrawal rights to all storage customers in certain situations, such as major maintenance or construction projects, and may reduce nominations for injections and withdrawals over and above applicable storage ratchets. The Company will provide customers with one week's notice of its intent to limit injection and withdrawal rights, and at the same time, shall provide its best estimate of the duration and extent of the limitations.

In situations where the Company limits injection and withdrawal rights, the Company shall proportionately reduce the Storage Deliverability/Injection Demand Charge for affected customers based on the number of days the limitation is in effect and the difference between Deliverability/Injection Demand, subject to applicable storage ratchets, and the quantity of gas actually delivered or injected.

2. No-Notice Storage Service:

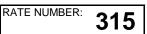
The Company, at its sole discretion based on operating conditions, may provide a No-Notice Storage Service that allows customers taking gas under distribution service rates to balance daily deliveries using this Storage Service. No-Notice Storage Service requires that the customer grant the Company the exclusive right to use unscheduled service available from storage to reduce the daily imbalance associated with the actual consumption of the customer.

No-Notice Storage Service is limited to the available, unscheduled withdrawal or injection capacity under contract to serve a customer. Where the customer serves multiple delivery locations from a single storage Service Contract, the customer shall specify the order in which gas is to be delivered to each Terminal Location served under a distribution Service Contract. The specified order of deliveries shall be used to administer Load Balancing Provisions to each Terminal Location.

The availability of No-Notice Storage Service is subject to and reduced by any service schedule from or to storage. To the extent that the quantity of gas available in storage is insufficient to meet the requirements of the customer under a No-Notice Storage Service, the customer will be unable to use the service on a no-notice basis for Load Balancing service. To the extent that the scheduled injections into storage plus No-Notice Storage Service exceed the maximum limit for injection, No-Notice Storage Service will be reduced and the remainder of the gas will constitute a daily imbalance. Gas delivered in excess of the maximum injection quantity shall be deemed injection overrun gas and cashed out at 50% of the lowest index price of gas.

| EFFECTIVE DATE: | IMPLEMENTATION DATE: | BOARD ORDER: | REPLACING RATE EFFECTIVE: | Page 2 of 3 |
|-----------------|----------------------|--------------|---------------------------|-------------|
| January 1, 2021 | January 1, 2021 | EB-2020-0095 | October 1, 2020 | Handbook 41 |

ENBRIDGE



Other provisions:

If the customer elects to use the contracted storage capacity at less than the full volumetric capacity of the storage, the Company may inject its own gas provided that such injection does not reduce the right of the customer to withdraw the full amount of gas injected on any day during the withdrawal season or to schedule its full injection right during the injection season.

Term of Contract:

A minimum of one year.

A longer-term contract may be required if incremental contracts/assets/facilities have been procured/built for the customer.

EFFECTIVE DATE:

To apply to bills rendered for gas delivered on and after January 1, 2021. This rate schedule is effective January 1, 2021 and replaces the identically numbered rate schedule that specifies implementation date, October 1, 2020 and that indicates the Board Order, EB-2019-0194 effective October 1, 2020.

| EFFECTIVE DATE: | IMPLEMENTATION DATE: | BOARD ORDER: | REPLACING RATE EFFECTIVE: | Page 3 of 3 |
|-----------------|----------------------|--------------|---------------------------|-------------|
| January 1, 2021 | January 1, 2021 | EB-2020-0095 | October 1, 2020 | Handbook 42 |

Enbridge

RATE NUMBER: 316

GAS STORAGE SERVICE: AFT DAWN

APPLICABILITY:

This rate is available to any customer taking service under Distribution Rates 125 and 300. It requires a Service Contract that identifies the required storage space and deliverability. The customer shall maintain a positive balance of gas in storage at all times. In addition, the customer must arrange for pipeline delivery service from Dawn to the applicable Primary Delivery Area.

This service is not a delivered service and is only available when the relevant pipeline confirms the delivery.

The maximum hourly injections / withdrawals shall equal 1/24th of the daily Storage Demand.

Storage space shall be based on either of two storage allocation methodologies: (customer's average winter demand - customer's average annual demand) x 151, or [(17 x customers's maximum hourly demand) / 0.1] x 0.57. Customers have the option to select from these two storage space allocation methods the one that best suits their requirements.

Maximum deliverability shall be 1.2% of contracted storage space. The customer may inject and withdraw gas based on the quantity of gas in storage and the limitations specified in the Service Contract. Both injection and withdrawal shall be subject to applicable storage ratchets as determined by the Company and posted from time to time.

CHARACTER OF SERVICE:

Service shall be firm when used in conjunction with firm distribution service. Service is interruptible when used in conjunction with interruptible distribution service. All service is subject to contract terms and force majeure.

The service is nominated based on the available capacity and gas in storage up to the maximum contracted daily deliverability.

RATE:

The following rates and charges shall apply in respect to all gas received by the Company from and delivered by the Company to storage on behalf of the Applicant.

| Monthly Customer Charge: | \$156.20 |
|--|-------------|
| Storage Reservation Charge: | |
| Monthly Storage Space Demand Charge | 0.0537 ¢/m³ |
| Monthly Storage Deliverability Demand Charge | 5.5775 ¢/m³ |
| Injection & Withdrawal Unit Charge: | 0.0913 ¢/m³ |

Monthly Minimum Bill: The sum of the Monthly Customer Charge plus Monthly Demand Charges.

The rates quoted above shall be subject to the Federal Carbon Charge (if applicable) and the Facility Carbon Charge (in addition to delivery charge) contained in Rider "J".

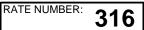
FUEL RATIO REQUIREMENT:

The Fuel Ratio per unit of gas injected and withdrawn is 0.35%.

All Storage Space and Deliverability/Injection Demand Charges are applicable monthly. Injection and withdrawal charges are applicable to each unit of gas injected or withdrawn based on daily nominations.

In addition, for each unit of injection or withdrawal there will be an applicable fuel charge adjustment expressed as a percent of gas.

| EFFECTIVE DATE: | IMPLEMENTATION DATE: | BOARD ORDER: | REPLACING RATE EFFECTIVE: | Page 1 of 2 |
|-----------------|----------------------|--------------|---------------------------|-------------|
| January 1, 2021 | January 1, 2021 | EB-2020-0095 | October 1, 2020 | Handbook 43 |



TERMS AND CONDITIONS OF SERVICE:

Nominated Storage Service:

The customer shall nominate storage injections and withdrawals daily. The customer may change daily nominations based on the nomination windows within a day as defined by the customer contract with Union Gas Limited and TransCanada PipeLines (TCPL).

The customer may elect to nominate all or a portion of the available withdrawal capacity for delivery to the applicable Primary Delivery Area.

The Company reserves the right to limit injection and withdrawal rights to all storage customers in certain situations, such as major maintenance or construction projects, and may reduce nominations for injections and withdrawals over and above applicable storage ratchets. The Company will provide customers with one week's notice of its intent to limit injection and withdrawal rights, and at the same time, shall provide its best estimate of the duration and extent of the limitations.

In situations where the Company limits injection and withdrawal rights, the Company shall proportionately reduce the Storage Deliverability/Injection Demand Charge for affected customers based on the number of days the limitation is in effect and the difference between Deliverability/Injection Demand, subject to applicable storage ratchets, and the quantity of gas actually delivered or injected.

The customer may transfer the title of gas in storage.

Other provisions:

If the customer elects to use the contracted storage capacity at less than the full volumetric capacity of the storage, the Company may inject its own gas provided that such injection does not reduce the right of the customer to withdraw the full amount of gas injected on any day during the withdrawal season or to schedule its full injection right during the injection season.

Term of Contract:

A minimum of one year.

A longer-term contract may be required if incremental contracts/assets/facilities have been procured/built for the customer.

EFFECTIVE DATE:

To apply to bills rendered for gas delivered on and after January 1, 2021. This rate schedule is effective January 1, 2021 and replaces the identically numbered rate schedule that specifies implementation date, October 1, 2020 and that indicates the Board Order, EB-2019-0194 effective October 1, 2020.

| EFFECTIVE DATE: | IMPLEMENTATION DATE: | BOARD ORDER: | REPLACING RATE EFFECTIVE: | Page 2 of 2 |
|-----------------|----------------------|--------------|---------------------------|-------------|
| January 1, 2021 | January 1, 2021 | EB-2020-0095 | October 1, 2020 | Handbook 44 |

Genbridge

RATE NUMBER: 320

APPLICABILITY:

To any Applicant whose delivery of natural gas to the Company for transportation to a Terminal Location has been interrupted prior to the delivery of such gas to the Company.

CHARACTER OF SERVICE:

The volume of gas available for backstopping in any day shall be determined by the Company exercising its sole discretion. If the aggregate daily demand for service under this Rate Schedule exceeds the supply available for such day, the available supply shall be allocated to firm service customers on a first requested basis and any balance shall be available to interruptible customers on a first requested basis.

RATE:

The rates applicable in the circumstances contemplated by this Rate Schedule, in lieu of the Gas Supply Charges specified in any of the Company's other Rate Schedules pursuant to which the Applicant is taking service, shall be as follows:

| | Billing Month |
|-----------------------------|---------------|
| | January |
| | to |
| | December |
| Gas Supply Charge | |
| Per cubic metre of gas sold | 12.8414 ¢/m³ |

provided that if upon the request of an Applicant, the Company quotes a rate to apply to gas which is delivered to the Applicant at a particular Terminal Location on a particular day or days and to which this Rate Schedule is applicable (which rate shall not be less than the Company's avoided cost in the circumstances at the time nor greater than the otherwise applicable rate specified above), then the Gas Supply Charge applicable to such gas shall be the rate quoted by the Company.

The rates quoted above shall be subject to the Federal Carbon Charge (if applicable) and the Facility Carbon Charge (in addition to delivery charge) contained in Rider "J".

EFFECTIVE DATE:

To apply to bills rendered for gas consumed by customers on and after January 1, 2021 under Sales Service and Transportation Service. This rate schedule is effective January 1, 2021 and replaces the identically numbered rate schedule that specifies implementation date, October 1, 2020 and that indicates the Board Order, EB-2019-0194, effective October 1, 2020.

| EFFECTIVE DATE: | IMPLEMENTATION DATE: | BOARD ORDER: | REPLACING RATE EFFECTIVE: | Page 1 of 1 |
|-----------------|----------------------|--------------|---------------------------|-------------|
| January 1, 2021 | January 1, 2021 | EB-2020-0095 | October 1, 2020 | Handbook 45 |

| RATE NUMBER: | 325 |
|--------------|-----|
| | |

APPLICABILITY AND CHARACTER OF SERVICE:

Service under this rate schedule shall apply to the transmission, compression and storage services provided to the Company's Union rate zones ("Customer"). Prior to January 1, 2019, these services were provided pursuant to the Transmission and Compression Services Agreement with Union Gas Limited dated April 1, 1989, and the Transmission, Compression and Pool Storage Service Agreement with Centra Gas Ontario Inc. dated May 30, 1994 ("Prior Agreements"). Service shall be provided in accordance with operating parameters and cost allocation as specified in the Prior Agreements.

RATE:

The Customer shall pay for service rendered in each month in a contract year, the sum of the following applicable charges:

| | Transmission & Compression \$/10³m³ | Pool Storage \$/10³m³ |
|---------------------------------|---|-----------------------------|
| Demand Charge for: | | |
| Annual Turnover Volume | 0.2156 | 0.2036 |
| Maximum Daily Withdrawal Volume | 23.7301 | 22.6384 |
| Commodity Charge | 0.7833 | 0.0826 |

The rates quoted above shall be subject to the Federal Carbon Charge (if applicable) and the Facility Carbon Charge (in addition to delivery charge) contained in Rider "J".

FUEL RATIO REQUIREMENT:

Fuel Ratio applicable to per unit of gas injected and withdrawn is 0.35%.

MINIMUM BILL:

The minimum monthly bill shall be the sum of the applicable Demand Charges as stated in Rate Section above.

EXCESS VOLUME AND OVERRUN RATES:


In addition to the charges provided for in the Rate Section above, the Customer shall pay, for services rendered, the sum of the following applicable charges as they are incurred:

TERMS AND CONDITIONS OF SERVICE:

- 1. Excess Volumes will be billed at the total of the Excess Volume Charges as stated above.
- Transmission and Compression, and Pool Storage Overrun Service will be billed according to the following:
 (a) At the end of each month, in a contract year, the Company will make a determination, for each day in the month, of
 - the difference between the volume of gas actually delivered, exclusive of the fuel volume, for Customer's account into the Company System, at the Point of Delivery and the Customer's Maximum Daily Injection Volume, and
 - (ii) the difference between the volume of gas actually delivered, exclusive of the fuel volume, for Customer's account from the Company System, at the Point of Delivery, and the Customer's Maximum Daily Withdrawal Volume.

| EFFECTIVE DATE: | IMPLEMENTATION DATE: | BOARD ORDER: | REPLACING RATE EFFECTIVE: | Page 1 of 2 |
|-----------------|----------------------|--------------|---------------------------|-------------|
| January 1, 2021 | January 1, 2021 | EB-2020-0095 | October 1, 2020 | Handbook 46 |





| | Excess Volume Charge \$/10³m³ / Year | Overrun Charge \$/10³m³ / Day |
|----------------------------|--|-------------------------------------|
| Transmission & Compression | | |
| Authorized | 2.8460 | 0.7802 |
| Unauthorized | - | 313.2371 |
| Pool Storage | | |
| Authorized | 2.6876 | 0.7443 |
| Unauthorized | - | 298.8263 |

(b) For each day of the month, where any such differences exceed 2.0 percent of the Customer's relevant Maximum Daily Injection Volume and/or Maximum Daily Withdrawal Volume, the Customer shall pay a charge equal to the relevant Overrun rates, as stated above, for such differences.

BILLING ADJUSTMENT:

- 1. Injection deficiency If at the beginning of any Withdrawal Period the Customer's Storage Balance is less than the Customer's Annual Turnover Volume, due solely to the Company's inability to inject gas for any reason other than the fault of the Customer, then the applicable Demand Charge for Annual Turnover Volume for the contract year beginning the prior April 1 as stated in Rate Section as applicable, shall be adjusted by multiplying each by a fraction, the numerator of which shall be the Customer's Storage Gas Balance as of the beginning of such Withdrawal Period and the denominator shall be the Customer's Annual Turnover Volume as it may have been established for the then current year.
- 2. Withdrawal deficiency If in any month in a contract year for any reason other than the fault of the Customer, the Company fails or is unable to deliver during any one or more days, the amount of gas which the Customer has nominated, up to the maximum volumes which the Company is obligated by the Agreement to deliver to the Customer, then the Demand Charge for maximum Contract Daily Withdrawal Volume in the contract year otherwise payable for the month in which such failure occurs, as stated in Rate Section above, as applicable, shall be reduced by an amount for each day of deficiency to be calculated as follows: The Demand Charge for maximum Contract Daily Withdrawal Volume for the contract year for the month will be divided by 30.4 and the result obtained will then be multiplied by a fraction, the numerator being the difference between the nominated volume for such day and the delivered volume for such day and the denominator being the Customer's maximum Contract Daily Withdrawal Volume for such contract year.

TERMS AND EXPRESSIONS:

In the application of this Rate Schedule to each of the Agreements, terms and expressions used in this Rate Schedule have the meanings ascribed thereto in such Agreement.

EFFECTIVE DATE:

To apply to bills rendered for gas delivered on and after January 1, 2021. This rate schedule is effective January 1, 2021 and replaces the identically numbered rate schedule that specifies implementation date, October 1, 2020 and that indicates the Board Order, EB-2019-0194 effective October 1, 2020.

| EFFECTIVE DATE: | IMPLEMENTATION DATE: | BOARD ORDER: | REPLACING RATE EFFECTIVE: | Page 2 of 2 |
|-----------------|----------------------|--------------|---------------------------|-------------|
| January 1, 2021 | January 1, 2021 | EB-2020-0095 | October 1, 2020 | Handbook 47 |

ENBRIDGE

RATE NUMBER: 330

APPLICABILITY:

To any Applicant who enters into a Storage Contract with the Company for delivery by the Applicant to the Company and re-delivery by the Company to the Applicant of a volume of natural gas owned by the Applicant.

CHARACTER OF SERVICE:

Service under this rate is for Full Cycle or Short Cycle storage service; with firm or interruptible injection and withdrawal service, all as may be available from time to time.

RATE:

The following rates and charges shall apply in respect of all gas received by the Company from and re-delivered by the Company to the Applicant.

| | Full Cycle | | Short Cycle | |
|---|------------------|--|-----------------------------------|--|
| | Firm \$/10³m³ | Interruptible \$/10 ³ m ³ | \$/10 ³ m ³ | |
| Monthly Demand Charge per unit of Annual Turnover Volume: | | | | |
| Minimum | 0.4192 | 0.4192 | - | |
| Maximum | 2.0960 | 2.0960 | - | |
| Monthly Demand Charge per unit of Contracted Daily Withdrawal: | | | | |
| Minimum | 46.3684 | 37.0947 | - | |
| Maximum | 231.8422 | 185.4737 | - | |
| Commodity Charge per unit of gas delivered to / received from storage: | | | | |
| Minimum | 0.8659 | 0.8659 | 0.3369 | |
| Maximum | 4.3296 | 4.3296 | 40.8585 | |

The rates quoted above shall be subject to the Federal Carbon Charge (if applicable) and the Facility Carbon Charge (in addition to delivery charge) contained in Rider "J".

FUEL RATIO REQUIREMENT:

The Fuel Ratio per unit of gas injected and withdrawn is 0.35%.

TRANSACTING IN ENERGY:

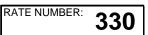
The conversion factor is 37.74MJ/m3, which corresponds to Union Gas' System Wide Average Heating Value, as per the Board's RP-1999-0017 Decision with Reasons.

MINIMUM BILL:

The minimum monthly bill shall be the sum of the applicable Demand Charges.

| EFFECTIVE DATE: | IMPLEMENTATION DATE: | BOARD ORDER: | REPLACING RATE EFFECTIVE: | Page 1 of 2 |
|-----------------|----------------------|--------------|---------------------------|-------------|
| January 1, 2021 | January 1, 2021 | EB-2020-0095 | October 1, 2020 | Handbook 48 |





OVERRUN RATES:

The units rates stated below will apply to overrun volumes. The provision of Authorized Overrun service will be at the Company's sole discretion.

| | Fu | II Cycle | Short Cycle |
|----------------------------|-----------------------------------|---------------|-----------------------------------|
| | Firm | Interruptible | - |
| | \$/10 ³ m ³ | \$/10³m³ | \$/10 ³ m ³ |
| Authorized Overrun | | | |
| Annual Turnover Volume | | | |
| Negotiable, not to exceed: | 40.8585 | 40.8585 | 40.8585 |
| Authorized Overrun | | | |
| Daily Injection/Withdrawal | | | |
| Negotiable, not to exceed: | 40.8585 | 40.8585 | 40.8585 |
| Negotiable, not to exceed. | 40.0303 | 40.0303 | 40.0000 |
| Unauthorized Overrun | | | |
| Annual Turnover Volume | | | |
| Excess Storage Balance | | | |
| Excess Storage Balance | 408.5850 | 408.5850 | 408.5850 |
| December 1 - October 31 | 40.8585 | 40.8585 | 40.8585 |
| Unauthorized Overrun | | | |
| Annual Turnover Volume | | | |
| Negative Storage Balance | | | |
| Hoganite Otorage Balance | | | |

TERMS AND CONDITIONS OF SERVICE:

- 1. All Services are available at the Company's sole discretion.
- 2. Delivery and Re-delivery of the volume of natural gas shall be from/to the facilities of Union Gas Limited and / or TransCanada PipeLines Limited in Dawn Township and/or Niagara Gas Transmission Limited in Moore Township.
- 3. The Customers daily injections or withdrawals will be adjusted to provide for the fuel ratio stated in the Fuel Ratio Section. In the event that a Short Cycle service does not require fuel for injection and/or withdrawal, the fuel ratio commodity charge may be waived.

EFFECTIVE DATE:

To apply to bills rendered for gas delivered on and after January 1, 2021. This rate schedule is effective January 1, 2021 and replaces the identically numbered rate schedule that specifies implementation date, October 1, 2020 and that indicates the Board Order, EB-2019-0194 effective October 1, 2020.

| EFFECTIVE DATE: | IMPLEMENTATION DATE: | BOARD ORDER: | REPLACING RATE EFFECTIVE: | Page 2 of 2 |
|-----------------|----------------------|--------------|---------------------------|-------------|
| January 1, 2021 | January 1, 2021 | EB-2020-0095 | October 1, 2020 | Handbook 49 |

| ATE | NUMBER: | 331 |
|-----|---------|-----|
| | | |

TECUMSEH TRANSPORTATION SERVICE

APPLICABILITY:

To any Applicant who enters into an agreement with the Company pursuant to the Rate 331 Tariff ("Tariff") for transportation service on the Company's pipelines extending from Tecumseh to Dawn ("Tecumseh Pipeline"). The Company will receive gas at Tecumseh and deliver the gas at Dawn. Capitalized terms used in this Rate Schedule shall have the meanings ascribed to those terms in the Tariff.

CHARACTER OF SERVICE:

Transportation service under this Rate Schedule may be available on a firm basis ("FT Service") or an interruptible basis ("IT Service"), subject to the terms and conditions of service set out in the Tariff and the applicable rates set out below.

RATE:

The following rates, effective January 1, 2021, shall apply in respect of FT and IT Service under this Rate Schedule:

| | Demand Rate \$/10 ³ m ³ | Commodity Rate \$/10 ³ m ³ |
|------------|--|---|
| FT Service | 5.8763 | - |
| IT Service | - | 0.2280 |

FT Service: The monthly demand charge shall be the products obtained by multiplying the applicable Maximum Daily Volume by the above demand rate.

IT Service: The monthly commodity charge shall be the product obtained by multiplying the applicable Delivery Volume for the Month by the above commodity rate.

The rates quoted above shall be subject to the Federal Carbon Charge (if applicable) and the Facility Carbon Charge (in addition to delivery charge) contained in Rider "J".

TERMS AND CONDITIONS OF SERVICE:

The terms and conditions of FT and IT Service are set out in the Tariff. The provisions of PARTS I to IV of the Company's HANDBOOK OF RATES AND DISTRIBUTION SERVICES do not apply to Rate 331 service.

EFFECTIVE DATE:

The Tariff was approved by the Board in Board Order EB-2010-0177, dated July 12, 2010, and is posted and available on the Company's website. In accordance with Section 1.6.2 of the Board's Storage and Transportation Access Rule, the Tariff does not apply to any Rate 331 service agreements executed prior to June 16, 2010.

| EFFECTIVE DATE: | IMPLEMENTATION DATE: | BOARD ORDER: | REPLACING RATE EFFECTIVE: | Page 1 of 1 |
|-----------------|----------------------|--------------|---------------------------|-------------|
| January 1, 2021 | January 1, 2021 | EB-2020-0095 | October 1, 2020 | Handbook 50 |

Genbridge

APPLICABILITY:

To any Applicant who enters into an agreement with the Company pursuant to the Rate 332 Tariff ("Tariff") for transportation service on the Company's Albion Pipeline, as defined in the Tariff. Capitalized terms used in this Rate Schedule shall have the meanings ascribed to those terms in the Tariff.

CHARACTER OF SERVICE:

Transportation service under this Rate Schedule shall be provided on a firm basis, subject to the terms and conditions set out in the Tariff and this Rate Schedule.

RATE:

The following charges, effective January 1, 2021, shall apply for transportation service under this Rate Schedule:

| Monthly Contract Demand Charge | <u>\$/GJ</u> \$1.2574 | <u>\$/103m3</u> 48.4487 |
|--------------------------------|--------------------------|----------------------------|
| Authorized Overrun Charge | <u>\$/GJ</u> \$0.0496 | <u>\$/103m3</u> 1.9114 |

The Monthly Contract Demand charge is equal to the Daily Contract Demand of \$0.0413 per GJ or \$1.5928 per 10³m³.

Monthly Minimum Bill: The minimum monthly bill shall equal the applicable Monthly Contract Demand Charge times the Maximum Daily Quantity.

Authorized Overrun Service: The Company may, in its sole discretion, authorize transportation of gas in excess of the Maximum Daily Quantity provided excess capacity is available. The excess volumes will be subject to the Authorized Overrun Charge.

The rates quoted above shall be subject to the Federal Carbon Charge (if applicable) and the Facility Carbon Charge (in addition to delivery charge) contained in Rider "J".

In addition to the rates quoted above, Applicants taking Rate 332 transportation service will be required to pay any charges resulting from Board approved dispositions of Deferral and Variance account balances pertaining to Rate 332.

TERMS AND CONDITIONS OF SERVICE:

The terms and conditions of transportation service are set out in the Tariff. The provisions of Parts I to IV of the Company's HANDBOOK OF RATES AND DISTRIBUTION SERVICES do not apply to Rate 332 transportation service.

EFFECTIVE DATE:

The Tariff was approved by the Board in Board Order EB-2016-0028 available on the Company's website.

| EFFECTIVE DATE: | IMPLEMENTATION DATE: | BOARD ORDER: | REPLACING RATE EFFECTIVE: | Page 1 of 1 |
|-----------------|----------------------|--------------|---------------------------|-------------|
| January 1, 2021 | January 1, 2021 | EB-2020-0095 | October 1, 2020 | Handbook 51 |



Filed: 2020-10-06

45

RENEWABLE NATURAL GAS INJECTION SERVICE

APPLICABILITY:

To any Renewable Natural Gas producer ("Applicant") who enters into a Service Agreement ("Agreement") with the Company for Renewable Natural Gas injection services located on or adjacent to the property employed by the Applicant for producing Renewable Natural Gas in an area served by the Company's Gas Distribution Network. Renewable Natural Gas Injection Service under this Schedule is conditioned upon arrangements mutually satisfactory to the Applicant and the Company for design, location, construction, and operation of required facilities.

RATE:

The Company will set a rate based on the Applicant's unique circumstances ("Service Fee"). The Service Fee shall be based on a cost-of-service calculation of the Company's fully-allocated direct and indirect costs using the Company's weighted average cost of capital ("WACC") of providing the services under the Agreement for a period of time agreed to between the Company and the Applicant. The Service Fee for Renewable Natural Gas Injection Services will be derived from a Discounted Cash Flow ("DCF") analysis. The DCF analysis will be based on the principles and parameters set out in the Ontario Energy Board's EBO 188 feasibility guideline (the "Guideline"). The Service Fee for Renewable Natural Gas Injection Services is a site specific levelized (constant) service fee applicable to each month of the term of the Agreement. The Service Fee is set so as to recover all costs associated with the provision of service such as, but not limited to; operating and maintenance costs, depreciation, cost of debt the Company's return on investment and related taxes. The Service Fee will be calculated such that the application of the application of the Guideline is forecast to result in a Profitability Index of equal to or greater than 1.02 over the service life of the plant and facilities required to provide this service.

TERMS AND CONDITIONS OF SERVICE:

To be set out in the Service Agreement.

EFFECTIVE DATE:

This rate schedule is in effect as of January 1, 2020.

| EFFECTIVE DATE: | IMPLEMENTATION DATE: | BOARD ORDER: | REPLACING RATE EFFECTIVE: | Page 1 of 1 |
|-----------------|----------------------|--------------|---------------------------|-------------|
| January 1, 2021 | January 1, 2021 | EB-2020-0095 | October 1, 2020 | Handbook 52 |

ENBRIDGE

| | | | Filed: 2020-10-06 EB-2020-0095 | | |
|--|---|-----------------------------------|---------------------------------------|--------------|--|
| | | | AREAS OF CAPACI | TY CONSTRAIN | |
| pplicants located outputs and the second sec | off the piping networks r distribution system inte | noted below or off pip egrity. | ing systems supplied from these netwo | rks may be | |
| he Town of Colling he Town of Midlan | gwood d | | | | |
| | | | | | |
| | | | | | |
| | | | | | |
| | | | | | |
| | | | | | |
| | | | | | |
| | | | | | |
| | | | | | |
| | | | | | |
| | | | | | |
| | | | | | |
| | | | | | |
| | | | | | |
| | | | | | |
| | | | | | |
| | | | | | |
| | | | | | |
| | | | | | |
| | | | | | |
| | | | | | |
| | | | | | |
| FFECTIVE DATE: | IMPLEMENTATION DATE | BOARD ORDER: | REPLACING RATE EFFECTIVE: | Page 1 of | |

| | | | | \bigcirc |
|-----------------|-----------------|--------------|-----------------|-------------|
| January 1, 2021 | January 1, 2021 | EB-2020-0095 | October 1, 2020 | Handbook 53 |
| | | BOARD ORDER. | | Page 1 01 1 |

| | | | | Filed: 2020 EB-202 |
|-------------------------------------|--------------|--|-----------------------------------|--------------------------|
| RIDER: | Α | | TRANSPORTAT | |
| APPLICABILI | ΓΥ: | | | |
| This rider is ap rate other than | | any Applicant who enters into Gas Tra 5 and 300. | ansportation Agreement with the | Company under any |
| MONTHLY DIF | RECT PUP | CHASE ADMINISTRATION CHARGE | Ξ: | |
| | | Fixed Charge | \$77.73 per mont | h |
| | | Account Charge | \$0.22 per mont | h per account |
| NOTICE OF S | WITCH LE | TTER SERVICE CHARGE: | \$2.07 | |
| AVERAGE CC | ST OF TR | RANSPORTATION: | | |
| The average co | ost of trans | sportation effective January 1, 2021: | | |
| Service Type: | | Point of Acceptance | Firm Transportation (FT) | |
| T-Service: | | CDA, EDA | 4.5665 ¢/m³ | |
| Dawn T-Servic | e: | CDA, EDA | 0.8175 ¢/m³ | |
| 1. The Co | mpany wil | NS OF SERVICE: accommodate TCPL FT capacity turr | | |
| | | o so in accordance with the following c | | ated firm transportation |
| i. | | capacity to be turned back must be r capacity or assignment) of equivalent | | |
| ii. | address | ount of turnback capacity that Enbrid the impact of stranded costs, other tra of STS capacity arising from any turns | ansitional costs or incremental g | • |
| iii. | - | e must act in a manner that mainta and that respects the sanctity of contra | | of the gas distribution |
| 2. Reques | ts for TCP | L FT turnback must be made in writing | g to the attention of Enbridge's | Direct Purchase group. |
| 3. All TCP | L FT capa | city turnback requests will be treated o | on an equitable basis. | |
| 4. The per | centage tu | Irnback of TCPL FT capacity will be ap | oplied at the Direct Purchase Ag | reement level. |
| | | | | |
| | | | | |
| EFFECTIVE DATE: | | IMPLEMENTATION BOARD ORDER: | REPLACING RATE EFFECTIVE: | Page 1 of |
| January 1, 202 | 1 | January 1, 2EB-2020-0095 | October 1, 2020 | Handbook 5 |





RIDER:

5. Written notice to turnback capacity must be received by the Company the earlier of:

(a) Sixty days prior to the expiry date of the current contract.

or

(b) A minimum of one week prior to the deadline specified in TransCanada tariff for FT contract extension.

EFFECTIVE DATE:

To apply to bills rendered for gas delivered on and after January 1, 2021. This rate schedule is effective January 1, 2021 and replaces the identically numbered rate schedule that specifies implementation date, October 1, 2020 and that indicates the Board Order, EB-2019-0194 effective October 1, 2020.

| EFFECTIVE DATE: | IMPLEMENTATI BOARD ORDER: | REPLACING RATE EFFECTIVE: | Page 2 of 2 |
|-----------------|---------------------------|---------------------------|-------------|
| January 1, 2021 | January 1, 2EB-2020-0095 | October 1, 2020 | Handbook 55 |

ENBRIDGE

| | | Filed: 2020-10-06 |
|--------|---|---------------------------|
| | | EP 2020 0005 |
| RIDER: | | LD-2020-0033 |
| NIDEN. | B | BUY / SELL SERVIQE & IDER |

APPLICABILITY:

This rider is applicable to any Applicant who entered into a Gas Purchase Agreement with the Company, prior to April 1, 1999, to sell to the Company a supply of natural gas.

MONTHLY DIRECT PURCHASE ADMINISTRATION CHARGE:

| Fixed Charge | \$77.73 per month |
|--|------------------------------|
| Account Charge | \$0.22 per month per account |
| DTICE OF SWITCH LETTER SERVICE CHARGE: | \$2.07 |

BUY/SELL PRICE:

NO

In Buy/Sell Arrangements between the Company and an Applicant, the Company shall buy the Applicants gas at the Company's actual FT-WACOG price determined on a monthly basis in the manner approved by the Ontario Energy Board. For Western Buy/Sell arrangements the FT-WACOG price shall be reduced by pipeline transmission costs.

FT FUEL PRICE:

The FT fuel price used to establish the Buy price in Western Buy/Sell arrangements without fuel will be determined monthly based upon the actual FT-WACOG.

EFFECTIVE DATE:

To apply to bills rendered for gas delivered on and after January 1, 2021. This rate schedule is effective January 1, 2021 and replaces the identically numbered rate schedule that specifies implementation date, October 1, 2020 and that indicates the Board Order, EB-2019-0194 effective October 1, 2020.

| EFFECTIVE DATE: | IMPLEMENTATION DATE: | BOARD ORDER: | REPLACING RATE EFFECTIVE: | Page 1 of 1 |
|-----------------|----------------------|--------------|---------------------------|-------------|
| January 1, 2021 | January 1, 2021 | EB-2020-0095 | October 1, 2020 | Handbook 56 |

ENBRIDGE

| | | | | | | Filed: 2020-10 EB-2020-0 |
|----------------|----------------------|-------------|--------------------------|----------|------------|-----------------------------|
| RIDER: C | | | G | GAS COST | ADJUSTMENT | RIDER ^{3 df} |
| | | | | | | |
| | | | | | | |
| | | | | | | |
| | | | | | | |
| | | | | | | |
| | | | | | | |
| | | | | | | |
| | | | | | | |
| | | | | | | |
| | | | | | | |
| | | | | | | |
| | | | | | | |
| | | | | | | |
| | | | | | | |
| | | | | | | |
| | | | | | | |
| | | | | | | |
| | | | | | | |
| | | | | | | |
| | | | | | | |
| | | | | | | |
| | | | | | | |
| | | | | | | |
| | | | | | | |
| | | | | | | |
| | | | | | | |
| | | | | | | |
| | | | | | | |
| | | | | | | |
| | | | | | | |
| | | | | | | |
| | | | | | | |
| | | | | | | |
| | | | | | | |
| FECTIVE DATE: | IMPLEMENTATION D.BO/ | | REPLACING RATE EFFECTIVE | E: | F | Page 1 of 3 |
| anuary 1, 2021 | January 1, 2021EE | 3-2020-0095 | October 1, 2020 | | | 57 |

Genbridge

| RIDER: | С |
|--------|---|
| | V |
| | |
| | |
| | |
| | |
| | |
| | |
| | |
| | |
| | |
| | |
| | |
| | |
| | |
| | |
| | |
| | |
| | |
| | |
| | |
| | |
| | |
| | |
| | |
| | |

| EFFECTIVE DATE: | IMPLEMENTATION D | BOARD ORDER: | REPLACING RATE EFFECTIVE: | Page 2 of 3 |
|-----------------|------------------|--------------|---------------------------|-------------|
| January 1, 2021 | January 1, 2021 | EB-2020-0095 | October 1, 2020 | 58 |

| RIDER: | С | |
|--------|---|--|
| | | |
| | | |
| | | |
| | | |
| | | |
| | | |
| | | |
| | | |
| | | |
| | | |
| | | |
| | | |
| | | |
| | | |
| | | |
| | | |
| | | |
| | | |
| | | |
| | | |
| | | |
| | | |
| | | |
| | | |
| | | |
| | | |
| | | |
| | | |
| | | |

| EFFECTIVE DATE: | IMPLEMENTATION D BOARD ORDER: | REPLACING RATE EFFECTIVE: | Page 3 of 3 |
|-----------------|-------------------------------|---------------------------|-------------|
| Januarv 1. 2021 | January 1, 2021EB-2020-0095 | October 1, 2020 | 59 |
| January 1, 2021 | January 1, 202 ED-2020-0095 | | 09 |

Enbridge

D

RIDER:

SITE RESTORATION COST CHERARANCE

| Bundled Services | (\$\mathcal{m}3) |
|------------------|--------------------|
| Rate Class | (¢/m³) |
| | |
| Rate 1 | 0.0000 |
| Rate 6 | 0.0000 |
| Rate 9 | 0.0000 |
| Rate 100 | 0.0000 |
| Rate 110 | 0.0000 |
| Rate 115 | 0.0000 |
| Rate 135 | 0.0000 |
| Rate 145 | 0.0000 |
| Rate 170 | 0.0000 |
| Rate 200 | 0.0000 |
| | |

| <u>Unbundled Services</u> Rate Class | (¢/m³) |
|--|--------|
| Rate 125 - per m ³ of contract demand | 0.0000 |
| Rate 300 - per m ³ of contract demand | 0.0000 |
| Rate 300 (Interruptible) | 0.0000 |

| EFFECTIVE DATE: | IMPLEMENTATION DATE: | BOARD ORDER: | REPLACING RATE EFFECTIVE: | Page 1 of 1 |
|-----------------|----------------------|--------------|---------------------------|-------------|
| January 1, 2021 | January 1, 2021 | EB-2020-0095 | October 1, 2020 | Handbook 60 |
| | | | | |



RIDER

| E | REVENUE ADJUSTMENT |
|---|--------------------|
| | |

RIDER:

| EFFECTIVE DATE: | IMPLEMENTATION DATE: | BOARD ORDER: | REPLACING RATE EFFECTIVE | : | Page 1 of 1 |
|-----------------|----------------------|--------------|--------------------------|----------|-------------|
| January 1, 2021 | January 1, 2021 | EB-2020-0095 | October 1, 2020 | Handbook | 61 |

| RIDER: | |
|--------|----------------------|
| F | ATMOSPHERIC PRESSURE |

The following elevation factors shall be applicable to metered volumes measured by a meter that does not correct for atmospheric pressure.

| Zone | Elevation Factor |
|----------|------------------|
| 1 | 0.9644 |
| 2 | 0.9652 |
| 3 | 0.9669 |
| 4 | 0.9678 |
| 5 | 0.9686 |
| 6 | 0.9703 |
| 7 | 0.9728 |
| 8 | 0.9745 |
| 9 | 0.9762 |
| 10 | 0.9771 |
| 11 | 0.9839 |
| 12 | 0.9847 |
| 13 | 0.9856 |
| 14 | 0.9864 |
| 15 | 0.9873 |
| 16 | 0.9881 |
| 17 | 0.9890 |
| 18 | 0.9898 |
| 19 20 | 0.9907 0.9915 |
| 20 21 | 0.9915 |
| 22 | 0.9932 |
| 23 | 0.9949 |
| 24 | 0.9958 |
| 25 | 0.9960 |
| 26 | 0.9966 |
| 27 | 0.9975 |
| 28 | 0.9981 |
| 29 | 0.9983 |
| 30 | 0.9992 |
| 31 | 0.9997 |
| 32 | 1.0000 |
| 33 | 1.0017 |
| 34 | 1.0025 |
| 35 | 1.0034 |
| 36 | 1.0051 |
| 37 | 1.0059 |
| 38 | 1.0170 |

| EFFECTIVE DATE: | IMPLEMENTATION DATE: | BOARD ORDER: | REPLACING RATE EFFECTIVE: | Page 1 of 1 |
|-----------------|----------------------|--------------|---------------------------|-------------|
| January 1, 2021 | January 1, 2021 | EB-2020-0095 | October 1, 2020 | Handbook 62 |

ENBRIDGE

| RIDER: G | SERVI |
|---|--|
| | <u>Rate</u> (excluding HST) |
| New Account Or Activation New Account Charge Turning on of gas, activating appliances, obtaining billing data and establishing an opening meter reading for new customers in premises where gas has been previously supplied | \$25.00 |
| Appliance Activation Charge - Commercial Customers Only Commercial customers are charged an appliance activation charge on unlock and red unlock orders, except on the very first unlock and service unlock at a premise. | \$70.00 minimum 1/2 hour work. Total Amount depends on time required |
| Meter Unlock Charge - Seasonal or Pool Heater Seasonal for all other revenue classes, or Pool Heater for residential only | \$70.00 |
| <u>Statement of Account</u> Lawyer Letter Handling Charge Provide the customer's lawyer with gas bill information. | \$15.00 |
| Statement of Account Charge (for one year history) | \$10.00 |
| Cheques Returned Non-Negotiable Charge | \$20.00 |
| Gas Termination Red Lock Charge Locking meter or shutting off service by closing the street shut-off valve (when work can be performed by Field Collector) | \$70.00 |
| Removal of Meter Removing meter by Construction & Maintenance crew | \$280.00 |
| Cut Off At Main Charge Cutting service off at main by Construction & Maintenance Crew | \$1,300.00 |
| Valve Lock Charge Shutting off service by closing the street shut-off valve - work performed by Field Investigator - work performed by Construction & Maintenance | \$135.00 \$280.00 |

| Safety Inspection Inspection Charge For inspection of gas appliances; the Company provides only | \$70.00 |
|--|---------|
| one inspection free of charge, upon first time introduction of gas to a premise. | |
| Inspection Reject Charge (safety inspection) Energy Board Inspection rejects are billed to the meter installer or homeowner. | \$70.00 |

| EFFECTIVE DATE: | IMPLEMENTATION DATE: | BOARD ORDER: | REPLACING RATE EFFECTIVE: | Page 1 of 2 |
|-----------------|----------------------|--------------|---------------------------|-------------|
| January 1, 2021 | January 1, 2021 | EB-2020-0095 | October 1, 2020 | Handbook 63 |

Genbridge

| R | ID | E | R | : |
|---|----|---|---|---|
| | | | | |

| Meter Test Meter Test Charge When a customer disputes the reading on his/her meter, he/she may request to have the meter tested. This charge will apply if the test result confirms the meter is recording consumption correctly. | |
|--|-----------------------------------|
| Residential meters | \$105.00 |
| Non-Residential meters | Time & Material per Contractor |
| <u>Street Service Alteration</u> Street Service Alteration Charge For installation of service line beyond allowable guidelines (for new residential services only) | \$32.00 |
| NGV Rental_ NGV Rental Cylinder (weighted average) | \$12.00 |
| Other Customer Services (ad-hoc request) and Third Party Services (damages investigation and repair) Labour Hourly Charge-Out Rate Other Services (including ad-hoc customer requests and charges to customers and third parties for responding, investigating and repairing damages to Company facilities) | \$140.00 |
| Cut Off At Main Charge - Commercial & Special Requests Cut Off At Main charges for commercial services and other residential services that involve significantly more work than the average will be custom quoted. | custom quoted |
| Cut Off At Main Charge - Other Customer Requests Other residential Cut Off At Main requests due to demolitions, fires, inactive services, etc. will be charged at the standard COAM rate. | \$1,300.00 |
| Meter In-Out (Residential Only)) Relocate the meter from inside to outside per customer request | \$280.00 |
| Request For Service Call Information Provide written information of the result of a service call as requested by home owners. | \$30.00 |
| Temporary Meter Removal As requested by customers. | \$280.00 |
| Damage Meter Charge | \$380.00 |

| EFFECTIVE DATE: | IMPLEMENTATION DATE: | BOARD ORDER: | REPLACING RATE EFFECTIVE: | Page 2 of 2 |
|-----------------|----------------------|--------------|---------------------------|-------------|
| January 1, 2021 | January 1, 2021 | EB-2020-0095 | October 1, 2020 | Handbook 64 |

Enbridge

| RIDER: | Н | BALANCING SERVICE RIDER |
|--------|---|-------------------------|
|--------|---|-------------------------|

APPLICABILITY:

This rider is applicable to any Applicant who enters into Gas Delivery Agreement with the Company under any rate.

IN FRANCHISE TITLE TRANSFER SERVICE:

In any Gas Delivery Agreement between the Company and the Applicant, an Applicant may elect to initiate a transfer of natural gas from one of its pools to the pool of another Applicant for the purposes of reducing an imbalance between the Applicant's deliveries and consumption as recorded in its Banked Gas Account or Cumulative Imbalance Account. Elections must be made in accordance with the Company's policies and procedures related to transaction requests under the Gas Delivery Agreement.

The Company will not apply an Administration charge for transfers between pools that have similar Points of Acceptance (i.e. both Ontario, both Western, or both Dawn Points of Acceptance). For transfers between pools that have dissimilar Points of Acceptance (i.e. one Ontario and one Western Point of Acceptance or, one Western and one Dawn point of Acceptance), the Company will apply the following Administration Charge per transaction to the pool transferring the natural gas (i.e. the seller or transferor).

Administration Charge:

\$169.00 per transaction

Also, the applicable average cost of transportation as per Rider A for the transferred volume is charged to the pool with a Western or Dawn Point of Acceptance for transfers to a pool with an Ontario Point of Acceptance. The average cost of transportation as per Rider A for the transferred volume is remitted to the pool with a Western or Dawn Point of Acceptance for transfers from a pool with an Ontario Point of Acceptance. The applicable average cost of transportation as per Rider A is adjusted for transfers between Western and Dawn Points of Acceptance, so that the seller pool (transferor) is charged the applicable cost per volume transferred and the buyer pool or (recipient) is remitted at the applicable cost per volume transferred.

ENHANCED TITLE TRANSFER SERVICE:

In any Gas Delivery Agreement between the Company and the Applicant, the Applicant may elect to initiate a transfer of natural gas between the Company and another utility, regulated by the Ontario Energy Board, at Dawn for the purposes of reducing an imbalance between the customer's deliveries and consumption within the Enbridge Gas Distribution franchise areas. The ability of the Company to accept such an election may be constrained at various points in time for customers obtaining services under any rate other than Rate 125 or 300 due to operational considerations of the Company.

The cost for this service is separated between an Adminstration Charge that is applicable to all Applicants and a Bundled Service Charge that is only applicable to Applicants obtaining services under any rate other than Rate 125 or 300.

Administration Charge: Base Charge Commodity Charge

\$50.00 per transaction \$0.4330 per 10³m³

Bundled Service Charge:

The Bundled Service Charge shall be equal to the absolute difference between the Eastern Zone and Southwest Zone Firm Transportation tolls approved by the National Energy Board for TCPL at a 100% Load Factor.

Also, the average cost of transportation as per Rider A for the transferred volume is charged to the Applicant with a Western Point of Acceptance for transfers to another party. The average cost of transportation as per Rider A for the transferred volume is remitted to the Applicant with a Western Point of Acceptance for transfers from another party.

| EFFECTIVE DATE: | IMPLEMENTATION DATE: | BOARD ORDER: | REPLACING RATE EFFECTIVE: | Page 1 of 2 |
|-----------------|----------------------|--------------|---------------------------|-------------|
| January 1, 2021 | January 1, 2021 | EB-2020-0095 | October 1, 2020 | Handbook 65 |

ENBRIDGE

RIDER:

GAS IN STORAGE TITLE TRANSFER:

An Applicant that holds a contract for storage services under Rate 315 or 316 may elect to initiate a transfer of title to the natural gas currently held in storage between the storage service and another storage service held by the Applicant, or any other Applicant that has contracted with the Company for storage services under Rate 315 or 316. The service will be provided on a firm basis up to the volume of gas that is equivalent to the more restrictive firm withdrawal and injection parameters of the two parties involved in the transfer. Transfer of title at rates above this level may be done on at the Company's discretion.

For Applicants requesting service between two storage service contracts that have like services, each party to the request shall pay an Administration Charge applicable to the request. Services shall be considered to be alike if the injection and deliverability rate at the ratchet levels in effect at the time of the request are the same and both services are firm or both services are interruptible. In addition to like services, the Company, at its sole discretion based on operational conditions, will also allow for the transfer of gas from a storage service contract that has a level of deliverability that is higher than the level of deliverability of the storage service contract the gas is being transfered to with only the Administration Charge being applicable to each party.

In addition to the Administration Charge, Applicants requesting service between two storage service contracts not addressed in the preceding paragraph would be subject to the injection and withdrawal charges specified in their contracts.

Administration Charge:

\$25.00 per transaction

| EFFECTIVE DATE: | IMPLEMENTATION DATE: | BOARD ORDER: | REPLACING RATE EFFECTIVE: | Page 2 of 2 |
|-----------------|----------------------|--------------|---------------------------|-------------|
| January 1, 2021 | January 1, 2021 | EB-2020-0095 | October 1, 2020 | Handbook 66 |

ENBRIDGE

| Filed: 2020-10-06 |
|-------------------|
| EB-2020-0095 |
| |
| |

. . . .

APPLICABILITY:

L

RIDER:

This Rider is applicable to the Terminal Location of any Applicant who, pursuant to any Rate Schedule, receives gas distribution services from the Company as part of a Community Expansion Project listed below. The System Expansion Surcharge is in addition to the rate charged pursuant to the applicable Rate Schedule.

SYSTEM EXPANSION SURCHARGE: \$0.23/m3

COMMUNITY EXPANSION PROJECTS AND EFFECTIVE DATES:

| Community Expansion Project Description | In-service Date | SES initial Term | Board Order Number |
|--|-----------------|------------------|--------------------|
| Town of Fenelon Falls | TBD | 40 years | EB-2017-0147 |
| Scugog Island⊡ | TBD | 40 years | EB-2017-0261 |
| | | | |

GLOSSARY OF TERMS:

Community Expansion Project:

- Community Expansion: A natural gas system expansion project which will provide first time natural gas system access where a minimum of 50 potential customers already exist, for which economic feasibility guidelines derive a Profitability Index (PI) of less than 1.0; or
- Small Main Extension: All other forms of distribution system expansion which provide first time natural gas system access to customers where fewer than 50 potential customers in homes and business already exist and where the PI for the project is less than 1.0; and
- A natural gas system expansion project meeting either of the two definitions above that requires the SES and potentially other financing mechanisms in order for project economics to attain a PI of 1.0.

Profitability Index ("PI"):

• The Company's calculation of the profitability of a System Expansion in accordance with the OEB's EBO-188 decision and order.

System Expansion:

• Any project conducted by the Company to expand or extend the Gas Distribution Network.

System Expansion Surcharge:

• The surcharge set out in Rider I applied to gas distribution rates for Applicants with Terminal Locations within a Community Expansion Project.

| EFFECTIVE DATE: | IMPLEMENTATION DATE: | BOARD ORDER: | REPLACING RATE EFFECTIVE: | Page 1 of 1 |
|-----------------|----------------------|--------------|---------------------------|-------------|
| January 1, 2021 | January 1, 2021 | EB-2020-0095 | October 1, 2020 | Handbook 67 |
| | | | | |

CENBRIDGE

CARBON CHARGES

| Rate Class | Federal Carbon Charge | Facility Carbon Charge |
|--------------------------|---------------------------|---------------------------|
| | (If Applicable) (¢/m³) | (¢/m³) |
| Rate 1 | 5.8700 | 0.0049 |
| Rate 6 | 5.8700 | 0.0049 |
| Rate 9 | 5.8700 | 0.0049 |
| Rate 100 | 5.8700 | 0.0049 |
| Rate 110 | 5.8700 | 0.0049 |
| Rate 115 | 5.8700 | 0.0049 |
| Rate 125 | 5.8700 | 0.0049 |
| Rate 135 | 5.8700 | 0.0049 |
| Rate 145 | 5.8700 | 0.0049 |
| Rate 170 | 5.8700 | 0.0049 |
| Rate 200 | 0.0000 | 0.0049 |
| Rate 300 | 5.8700 | 0.0049 |
| Rate 300 (Interruptible) | 5.8700 | 0.0049 |
| Rate 315 | 0.0000 | 0.0049 |
| Rate 316 | 0.0000 | 0.0049 |
| Rate 320 | 0.0000 | 0.0000 |
| Rate 325 | 0.0000 | 0.0049 |
| Rate 330 | 0.0000 | 0.0049 |
| Rate 331 | 0.0000 | 0.0049 |
| Rate 332 | 0.0000 | 0.0049 |

| EFFECTIVE DATE: | IMPLEMENTATION DATE: | BOARD ORDER: | REPLACING RATE EFFECTIVE: | Page 1 of 1 |
|-----------------|----------------------|--------------|---------------------------|-------------|
| January 1, 2021 | January 1, 2021 | EB-2020-0095 | October 1, 2020 | Handbook 68 |

Enbridge

| RIDER: |
|--------|
|--------|

J

| IDER: | K | | Bill 32 | and Ontario Regul | ation 24/1 |
|-------------|----------------|-------------------------------|---------------------------------|--------------------------------|------------|
| he followin | ng charge of c | ne dollar per month is applic | able to customers taking servic | e within rate classes listed b | elow. |
| | Rate Class | <u>1</u> | Monthly Charge per Custom | <u>er</u> | |
| | Rate 1 | | \$1.00 | | |
| | Rate 6 | | \$1.00 | | |
| | Rate 100 | | \$1.00 | | |
| | Rate 110 | | \$1.00 | | |
| | Rate 115 | | \$1.00 | | |
| | Rate 125 | | \$1.00 | | |
| | Rate 135 | | \$1.00 | | |
| | Rate 145 | | \$1.00 | | |
| | Rate 170 | | \$1.00 | | |
| | Rate 300 | | \$1.00 | | |
| | | | | | |
| | | | | | |
| | | | | | |
| | | | | | |
| | | | | | |
| | | | | | |
| | | | | | |
| | | | | | |
| | | | | | |
| | | | | | |
| | | | | | |
| | | | | | |
| | | | | | |
| FECTIVE DAT | | IMPLEMENTATION DATE: | BOARD ORDER: | REPLACING RATE EFFECTIVE | Fage 10 |
| anuary 1, 2 | 2021 | January 1, 2021 | EB-2020-0095 | October 1, 2(| Handbook (|

ENBRIDGE

Filed: 2020-10-06 Filed: 2020-06-59-2020-0095 EB-2020-0095 Exhibit D Tab 1 Rate Order Working Papers Page 1 of 2

EGD Rate Zone 2021 Rates Overview of Enbridge Working Papers

- Schedule 1 Summary of 2021 Proposed Delivery Revenue Change This schedule summarizes the changes in total revenue from approved 2020 to proposed 2021.
- Schedule 2 Delivery Revenue Continuity This schedule provides the rate class-specific 2021 revenue adjustments to arrive at the final 2021 delivery revenue.
- Schedule 3 Typical Customer Bill Impacts This schedule provides illustrative customer bill impacts.
- Schedule 4 N/A.

Intentionally Left Blank

- Schedule 5 Derivation of 2021 Base Delivery Rates– This schedule provides detailed support for the proposed base 2021 delivery rate adjustments inclusive of price cap index (PCI) and average use (AU) and LRAM volume adjustments.
- Schedule 6 2021 Proposed Rates– This schedule provides support for the derivation of 2021 proposed rates which include 2021 base delivery rates from Schedule 5 plus proposed 2021 Y-factor rates (2020 Demand Side Management DSM) unit rates.

Summary of Proposed Unit Rate Changes by Rate Class- This schedule provides the detailed summary of the proposed distribution unit rate changes by rate class.

Schedule 7 Summary of Approved Delivery Revenue Changes – This schedule summarizes the approved revenue changes that occurred in 2020 (Inclusive of Final Rate Order and 2020 QRAMs).

Filed: 2020-10-06 Filed: 2020-06-56-2020-0095 EB-2020-0095 Exhibit D Tab 1 Rate Order Working Papers Page 2 of 2

- Schedule 8 2020 and 2021 DSM Budget Allocation by Rate Class This schedule provides the 2020 and 2021 DSM Budget and calculation of 2021 DSM unit rates.
- Schedule 9 N/A

Intentionally Left Blank

- Schedule 10 Calculation of 2021 Average Use (AU) Percentage Change This schedule provides the calculation of the AU percentage change used to adjust billing units for general service customers (Rate 1 and 6).
- Schedule 11 LRAM Volume Adjustment This schedule provides the LRAMrelated volume adjustments by contract rate class included in the 2021 rate calculations.

EGD Rate Zone Proposed Changes in Revenue Effective January 1, 2021

| Line | | |
|--------|---|----------------------------|
| No. | Particulars | (\$000s) |
| | Summary Change in Revenue: | |
| 1 | 2020 Approved Revenue (EB-2019-0194) | 1,252,169 (1) |
| 2 | 2021 Proposed Revenue | 1,272,320 (2) |
| 3 | Net change (Line 2 - Line 1) | 20,151 |
| | Detailed Change in Revenue: | |
| 4 5 | 2020 DSM Revenue Escalation | (67,757) (3) 20,151 (4) |
| 6 | 2021 DSM | 67,757 (5) |
| 7 | Total Excluding Incremental Capital Module ("ICM") Net Change (Sum of Line 4 to Line 6) | 20,151 |
| 8 | 2021 ICM Funding Request | (Note 6) |
| 9 | Total (Line 7 + Line 8) | 20,151 |
| | Note: | |

(1) Exhibit D, Tab 1, Rate Order, Working Papers, Schedule 7, Page 1, Col. (e), Line 19.

(2) Exhibit D, Tab 1, Rate Order, Working Papers, Schedule 2, Col. (e), Line 15.

(3) Exhibit D, Tab 1, Rate Order, Working Papers Schedule 7, Page 2, Col. (g), Line 19.

(4) Exhibit D, Tab 1, Rate Order, Working Papers, Schedule 2, Col. (c), Line 15.

(5) Exhibit D, Tab 1, Rate Order, Working Papers, Schedule 8, Page 2, Col. (b), Line 16.

(6) 2021 ICM funding request will be filed on a subsequent date as part of this application

EGD Rate Zone Summary of Revenue Change by Rate Class Effective January 1, 2021

| Line No. | Particulars (\$000s) | Current Approved Revenue (1) | 2020 DSM Revenue (2) | Price Cap Index (3) | 2021 DSM Revenue (4) | Total Proposed Revenue |
|-------------|----------------------|------------------------------------|----------------------------|------------------------|----------------------------|------------------------------|
| | | (a) | (b) | (c) | (d) | (e) = (a+b+c+d) |
| 1 | Rate 1 | 843,990 | (39,406) | 13,658 | 39,406 | 857,649 |
| 2 | Rate 6 | 344,953 | (21,074) | 5,488 | 21,074 | 350,442 |
| 3 | Rate 9 | 3 | (3) | - | 3 | 3 |
| 4 | Rate 100 | 2.08 | - | - | - | 2 |
| 5 | Rate 110 | 18,149 | (1,752) | 278 | 1,752 | 18,427 |
| 6 | Rate 115 | 6,198 | (1,319) | 92 | 1,319 | 6,290 |
| 7 | Rate 125 | 11,655 | (110) | 193 | 110 | 11,847 |
| 8 | Rate 135 | 1,209 | (255) | 16 | 255 | 1,225 |
| 9 | Rate 145 | 1,336 | (1,597) | 16 | 1,597 | 1,352 |
| 10 | Rate 170 | 2,195 | (2,195) | 29 | 2,195 | 2,224 |
| 11 | Rate 200 | 2,793 | (38) | 48 | 38 | 2,841 |
| 12 | Rate 300 | 59 | (7) | 1 | 7 | 60 |
| 13 | Rate 332 | 17,813 | - | 303 | - | 18,116 |
| 14 | Storage | 1,812 | | 31 | | 1,843 |
| 15 | Total | 1,252,169 | (67,757) | 20,151 | 67,757 | 1,272,320 |

Notes:

(1) Exhibit D, Tab 1, Rate Order, Working Papers, Schedule 7, Page 2. Col. (f).

(2) Exhibit D, Tab 1, Rate Order, Working Papers, Schedule 7, Page 2. Col. (g).

(3) Exhibit D, Tab 1, Rate Order, Working Papers, Schedule 5, Col. (d) total line for all rate classes.

(4) Exhibit D, Tab 1, Rate Order, Working Papers, Schedule 8, Page 1. Column (a)

ANNUAL BILL COMPARISON - RESIDENTIAL CUSTOMERS

(A) EB-2020-0095 vs (B) EB-2020-0077 + ICM

| Item | | |
|---|----------------------|--------|
| <u>No.</u> Col. 1 Col. 2 Col. 3 Col. 4 Col. 5 | Col. 6 Col. 7 | Col. 8 |
| Heating & Water Htg. Heating, Water | er Htg. & Other Uses | 5 |
| (A) (B) CHANGE (A) | (B) CHANG | E |
| (A) - (B) % | (A) - (B) | % |
| 1.1 VOLUME m ³ 3,064 3,064 0 0.0% 4,691 | 4,691 0 | 0.0% |
| 1.2 CUSTOMER CHG. \$ 249.96 245.76 4.20 1.7% 249.96 2 | 245.76 4.20 | 1.7% |
| | 398.99 (4.56) | -1.1% |
| | 274.10 0.27 | 0.1% |
| 1.5 SALES COMMDTY \$ 237.81 237.75 0.06 0.0% 364.09 3 | 364.02 0.07 | 0.0% |
| 1.6 TOTAL SALES \$ 928.57 927.16 1.41 0.2% 1,282.85 1,2 | 282.87 (0.02) | 0.0% |
| | 918.85 (0.09) | 0.0% |
| 1.8 SALES UNIT RATE \$/m³ 0.3031 0.3026 0.0005 0.2% 0.2735 (| 0.2735 (0.0000) | 0.0% |
| | 0.1959 (0.0000) | 0.0% |
| 1.10 SALES UNIT RATE \$/GJ 7.8655 7.8536 0.0119 0.2% 7.0976 | 7.0977 (0.0001) | 0.0% |
| | 5.0837 (0.0005) | 0.0% |

| I |
|---|
| |

Heating & Water Htg.

| | | | (A) | (B) | CHANG | E | (A) | (B) | CHANG | Ε |
|------|---------------------|-------|--------|--------|-----------|-------|--------|--------|-----------|-------|
| | | | | | (A) - (B) | % | | | (A) - (B) | % |
| 2.1 | VOLUME | m³ | 1,955 | 1,955 | 0 | 0.0% | 2,005 | 2,005 | 0 | 0.0% |
| 2.2 | CUSTOMER CHG. | \$ | 249.96 | 245.76 | 4.20 | 1.7% | 249.96 | 245.76 | 4.20 | 1.7% |
| 2.3 | DISTRIBUTION CHG. | \$ | 167.77 | 169.70 | (1.93) | -1.1% | 174.55 | 176.59 | (2.04) | -1.2% |
| 2.4 | LOAD BALANCING | §\$ | 114.35 | 114.24 | 0.11 | 0.1% | 117.27 | 117.16 | 0.11 | 0.1% |
| 2.5 | SALES COMMDTY | \$ | 151.74 | 151.70 | 0.04 | 0.0% | 155.62 | 155.58 | 0.04 | 0.0% |
| 2.6 | TOTAL SALES | \$ | 683.81 | 681.40 | 2.41 | 0.4% | 697.40 | 695.09 | 2.30 | 0.3% |
| 2.7 | TOTAL T-SERVICE | \$ | 532.07 | 529.70 | 2.37 | 0.4% | 541.78 | 539.51 | 2.27 | 0.4% |
| 2.8 | SALES UNIT RATE | \$/m³ | 0.3498 | 0.3485 | 0.0012 | 0.4% | 0.3478 | 0.3467 | 0.0011 | 0.3% |
| 2.9 | T-SERVICE UNIT RATE | \$/m³ | 0.2722 | 0.2709 | 0.0012 | 0.4% | 0.2702 | 0.2691 | 0.0011 | 0.4% |
| 2.10 | SALES UNIT RATE | \$/GJ | 9.0780 | 9.0460 | 0.0320 | 0.4% | 9.0275 | 8.9976 | 0.0298 | 0.3% |
| 2.11 | T-SERVICE UNIT RATE | \$/GJ | 7.0636 | 7.0321 | 0.0315 | 0.4% | 7.0131 | 6.9837 | 0.0294 | 0.4% |

ANNUAL BILL COMPARISON - RESIDENTIAL CUSTOMERS

(A) EB-2020-0095 vs (B) EB-2020-0077 + ICM

| 3.1 VOLUME m³ 5,048 5,048 0 0.0% 1,081 1,081 0 0 3.2 CUSTOMER CHG. \$ 249.96 245.76 4.20 1.7% 249.96 245.76 4.20 1.7% | Col. 8 | Col. 7 | | Col. 6 | Col. 5 | Col. 4 | Col. 3 | Col. 2 | Col. 1 | | _ | ltem <u>No.</u> |
|---|--------|---------|-----|---------------|---------|--------|------------|-------------|----------|-------|---------------------|--------------------|
| (A) - (B) % (A) - (B) % 3.1 VOLUME m³ 5,048 5,048 0 0.0% 1,081 1,081 0 0.0 3.2 CUSTOMER CHG. \$ 249.96 245.76 4.20 1.7% 249.96 245.76 4.20 1.7% | | g. | ter | eneral & Wate | Ge | | Other Uses | Pool Htg. & | Heating, | | | |
| 3.1 VOLUME m³ 5,048 5,048 0 0.0% 1,081 1,081 0 0 3.2 CUSTOMER CHG. \$ 249.96 245.76 4.20 1.7% 249.96 245.76 4.20 1.7% | | CHANGE | | (B) | (A) | | CHANG | (B) | (A) | | | |
| 3.2 CUSTOMER CHG. \$ 249.96 245.76 4.20 1.7% 249.96 245.76 4.20 1. | % |) - (B) | (| | | | (A) - (B) | | | | | |
| | 0.0% | 0 | | 1,081 | 1,081 | 0.0% | 0 | 5,048 | 5,048 | m³ | VOLUME | 3.1 |
| 3.3 DISTRIBUTION CHG. \$ 424.19 429.12 (4.92) -1.1% 98.48 99.58 (1.11) -1. | 1.7% | 4.20 | | 245.76 | 249.96 | 1.7% | 4.20 | 245.76 | 249.96 | \$ | CUSTOMER CHG. | 3.2 |
| | -1.1% | (1.11) | | 99.58 | 98.48 | -1.1% | (4.92) | 429.12 | 424.19 | \$ | DISTRIBUTION CHG. | 3.3 |
| 3.4 LOAD BALANCING §\$ 295.26 294.99 0.27 0.1% 63.23 63.17 0.06 0. | 0.1% | 0.06 | | 63.17 | 63.23 | 0.1% | 0.27 | 294.99 | 295.26 | §\$ | LOAD BALANCING | 3.4 |
| 3.5 SALES COMMDTY \$ 391.80 391.74 0.06 0.0% 83.90 83.88 0.02 0.00 | 0.0% | 0.02 | | 83.88 | 83.90 | 0.0% | 0.06 | 391.74 | 391.80 | \$ | SALES COMMDTY | 3.5 |
| 3.6 TOTAL SALES \$ 1,361.20 1,361.61 (0.40) 0.0% 495.57 492.39 3.17 0. | 0.6% | 3.17 | | 492.39 | 495.57 | 0.0% | (0.40) | 1,361.61 | 1,361.20 | \$ | TOTAL SALES | 3.6 |
| 3.7 TOTAL T-SERVICE \$ 969.41 969.87 (0.46) 0.0% 411.66 408.51 3.15 0.46 | 0.8% | 3.15 | | 408.51 | 411.66 | 0.0% | (0.46) | 969.87 | 969.41 | \$ | TOTAL T-SERVICE | 3.7 |
| 3.8 SALES UNIT RATE \$/m³ 0.2697 0.2697 (0.0001) 0.0% 0.4584 0.4555 0.0029 0. | 0.6% | 0029 | | 0.4555 | 0.4584 | 0.0% | (0.0001) | 0.2697 | 0.2697 | \$/m³ | SALES UNIT RATE | 3.8 |
| 3.9 T-SERVICE UNIT RATE \$/m³ 0.1920 0.1921 (0.0001) 0.0% 0.3808 0.3779 0.0029 0.1921 | 0.8% | 0029 | | 0.3779 | 0.3808 | 0.0% | (0.0001) | 0.1921 | 0.1920 | \$/m³ | T-SERVICE UNIT RATE | 3.9 |
| 3.10 SALES UNIT RATE \$/GJ 6.9985 7.0006 (0.0021) 0.0% 11.8981 11.8219 0.0761 0. | 0.6% | 0761 | | 11.8219 | 11.8981 | 0.0% | (0.0021) | 7.0006 | 6.9985 | \$/GJ | SALES UNIT RATE | 3.10 |
| 3.11 T-SERVICE UNIT RATE \$/GJ 4.9841 4.9865 (0.0024) 0.0% 9.8837 9.8080 0.0756 0. | 0.8% | 0756 | | 9.8080 | 9.8837 | 0.0% | (0.0024) | 4.9865 | 4.9841 | \$/GJ | T-SERVICE UNIT RATE | 3.11 |

Heating & Water Htg.

Heating & Water Htg.

| | | | (A) | (B) | CHANG | E | (A) | (B) | CHANG | E |
|------|---------------------|-------|--------|--------|-----------|-------|--------|--------|-----------|-------|
| | | | | | (A) - (B) | % | | | (A) - (B) | % |
| 2.1 | VOLUME | m³ | 2,480 | 2,480 | 0 | 0.0% | 2,400 | 2,400 | 0 | 0.0% |
| 2.2 | CUSTOMER CHG. | \$ | 249.96 | 245.76 | 4.20 | 1.7% | 249.96 | 245.76 | 4.20 | 1.7% |
| 2.3 | DISTRIBUTION CHG. | \$ | 213.57 | 216.04 | (2.48) | -1.1% | 206.73 | 209.12 | (2.40) | -1.1% |
| 2.4 | LOAD BALANCING | §\$ | 145.05 | 144.91 | 0.14 | 0.1% | 140.37 | 140.23 | 0.14 | 0.1% |
| 2.5 | SALES COMMDTY | \$ | 192.48 | 192.45 | 0.03 | 0.0% | 186.27 | 186.23 | 0.04 | 0.0% |
| 2.6 | TOTAL SALES | \$ | 801.06 | 799.16 | 1.90 | 0.2% | 783.34 | 781.34 | 1.99 | 0.3% |
| 2.7 | TOTAL T-SERVICE | \$ | 608.58 | 606.71 | 1.87 | 0.3% | 597.06 | 595.11 | 1.95 | 0.3% |
| 2.8 | SALES UNIT RATE | \$/m³ | 0.3230 | 0.3222 | 0.0008 | 0.2% | 0.3264 | 0.3256 | 0.0008 | 0.3% |
| 2.9 | T-SERVICE UNIT RATE | \$/m³ | 0.2454 | 0.2446 | 0.0008 | 0.3% | 0.2488 | 0.2480 | 0.0008 | 0.3% |
| 2.10 | SALES UNIT RATE | \$/GJ | 8.3833 | 8.3634 | 0.0199 | 0.2% | 8.4711 | 8.4495 | 0.0216 | 0.3% |
| 2.11 | T-SERVICE UNIT RATE | \$/GJ | 6.3689 | 6.3494 | 0.0195 | 0.3% | 6.4567 | 6.4356 | 0.0211 | 0.3% |

0.1%

0.0%

0.4%

0.5%

0.4%

0.5%

0.4%

0.5%

1.61

0.48

24.71

24.23

0.0008

0.0008

0.0219

0.0215

ANNUAL BILL COMPARISON - COMMERCIAL & INDUSTRIAL CUSTOMERS

(A) EB-2020-0095 vs (B) EB-2020-0077 + ICM

| ltem <u>No.</u> | | | Col. 1 | Col. 2 | Col. 3 | Col. 4 | Col. 5 | Col. 6 | Col. 7 | Col. 8 | | |
|--------------------|-------------------|----|--|----------|-----------|--------|----------|-------------------------------------|-----------|--------|--|--|
| | | | Commercial Heating & Other Uses | | | | | Com. Htg., Air Cond'ng & Other Uses | | | | |
| | | | (A) | (A) (B) | | E | (A) | (B) | CHANG | ε | | |
| | | | | | (A) - (B) | % | | | (A) - (B) | % | | |
| 1.1 | VOLUME | M3 | 22,606 | 22,606 | 0 | 0.0% | 29,278 | 29,278 | 0 | 0.0% | | |
| 1.2 | CUSTOMER CHG. | \$ | 874.68 | 860.16 | 14.52 | 1.7% | 874.68 | 860.16 | 14.52 | 1.7% | | |
| 1.3 | DISTRIBUTION CHG. | \$ | 1,551.34 | 1,545.00 | 6.34 | 0.4% | 1,990.53 | 1,982.44 | 8.10 | 0.4% | | |

1.22

0.37

22.45

22.08

0.0010

0.0010

0.0258

0.0253

0.1%

0.0%

0.4%

0.6%

0.4%

0.6%

0.4%

0.6%

| Medium Commercial Customer | |
|----------------------------|--|

1,300.61

1,759.19

5,464.96

3,705.77

0.2417

0.1639

6.2743

4.2546

§\$

\$

\$

\$

\$/m³

\$/m³

\$/GJ

\$/GJ

1,301.83

1,759.56

5,487.41

3,727.85

0.2427

0.1649

6.3001

4.2799

LOAD BALANCING

SALES COMMDTY

TOTAL T-SERVICE

SALES UNIT RATE

SALES UNIT RATE

T-SERVICE UNIT RATE

T-SERVICE UNIT RATE

TOTAL SALES

1.4

1.5

1.6

1.7

1.8

1.9

1.10

1.11

Large Commercial Customer

1,684.44

2,278.40

6,805.44

4,527.04

0.2324

0.1546

6.0328

4.0130

1,686.05

2,278.88

6,830.14

4,551.26

0.2333

0.1554

6.0547

4.0345

| | | | (A) | (B) | CHANGE | | (A) | (B) | CHANG | E |
|------|---------------------|-------|-----------|-----------|-----------|------|-----------|-----------|-----------|------|
| | | | | | (A) - (B) | % | | | (A) - (B) | % |
| 2.1 | VOLUME | m³ | 169,563 | 169,563 | 0 | 0.0% | 339,125 | 339,125 | 0 | 0.0% |
| 2.2 | CUSTOMER CHG. | \$ | 874.68 | 860.16 | 14.52 | 1.7% | 874.68 | 860.16 | 14.52 | 1.7% |
| 2.3 | DISTRIBUTION CHG. | \$ | 8,367.13 | 8,343.58 | 23.56 | 0.3% | 15,327.29 | 15,290.58 | 36.71 | 0.2% |
| 2.4 | LOAD BALANCING | §\$ | 9,764.73 | 9,755.56 | 9.17 | 0.1% | 19,529.40 | 19,511.02 | 18.38 | 0.1% |
| 2.5 | SALES COMMDTY | \$ | 13,198.09 | 13,195.16 | 2.93 | 0.0% | 26,396.11 | 26,390.28 | 5.83 | 0.0% |
| 2.6 | TOTAL SALES | \$ | 32,204.64 | 32,154.46 | 50.18 | 0.2% | 62,127.48 | 62,052.04 | 75.44 | 0.1% |
| 2.7 | TOTAL T-SERVICE | \$ | 19,006.54 | 18,959.30 | 47.25 | 0.2% | 35,731.37 | 35,661.76 | 69.61 | 0.2% |
| 2.8 | SALES UNIT RATE | \$/m³ | 0.1899 | 0.1896 | 0.0003 | 0.2% | 0.1832 | 0.1830 | 0.0002 | 0.1% |
| 2.9 | T-SERVICE UNIT RATE | \$/m³ | 0.1121 | 0.1118 | 0.0003 | 0.2% | 0.1054 | 0.1052 | 0.0002 | 0.2% |
| 2.10 | SALES UNIT RATE | \$/GJ | 4.9293 | 4.9217 | 0.0077 | 0.2% | 4.7547 | 4.7489 | 0.0058 | 0.1% |
| 2.11 | T-SERVICE UNIT RATE | \$/GJ | 2.9092 | 2.9020 | 0.0072 | 0.2% | 2.7346 | 2.7293 | 0.0053 | 0.2% |

ANNUAL BILL COMPARISON - COMMERCIAL & INDUSTRIAL CUSTOMERS

(A) EB-2020-0095 vs (B) EB-2020-0077 + ICM

| ltem <u>No.</u> | - | | Col. 1 | Col. 2 | Col. 3 | Col. 4 | Col. 5 | Col. 6 | Col. 7 | Col. 8 |
|--------------------|---------------------|-------|----------|--------------|-----------|--------|-----------|---------------|------------|--------|
| | | | Ind | ustrial Gene | ral Use | | Industr | ial Heating & | Other Uses | |
| | | | (A) | | | | (A) | (B) | CHANG | E |
| | | | | | (A) - (B) | % | | | (A) - (B) | % |
| 3.1 | VOLUME | m³ | 43,285 | 43,285 | 0 | 0.0% | 63,903 | 63,903 | 0 | 0.0% |
| 3.2 | CUSTOMER CHG. | \$ | 874.68 | 860.16 | 14.52 | 1.7% | 874.68 | 860.16 | 14.52 | 1.7% |
| 3.3 | DISTRIBUTION CHG. | \$ | 2,751.16 | 2,740.62 | 10.55 | 0.4% | 3,691.42 | 3,678.59 | 12.84 | 0.3% |
| 3.4 | LOAD BALANCING | §\$ | 2,492.68 | 2,490.33 | 2.35 | 0.1% | 3,680.02 | 3,676.57 | 3.45 | 0.1% |
| 3.5 | SALES COMMDTY | \$ | 3,369.13 | 3,368.39 | 0.74 | 0.0% | 4,973.95 | 4,972.85 | 1.10 | 0.0% |
| 3.6 | TOTAL SALES | \$ | 9,487.65 | 9,459.50 | 28.16 | 0.3% | 13,220.07 | 13,188.17 | 31.91 | 0.2% |
| 3.7 | TOTAL T-SERVICE | \$ | 6,118.52 | 6,091.11 | 27.42 | 0.5% | 8,246.12 | 8,215.32 | 30.81 | 0.4% |
| 3.8 | SALES UNIT RATE | \$/m³ | 0.2192 | 0.2185 | 0.0007 | 0.3% | 0.2069 | 0.2064 | 0.0005 | 0.2% |
| 3.9 | T-SERVICE UNIT RATE | \$/m³ | 0.1414 | 0.1407 | 0.0006 | 0.5% | 0.1290 | 0.1286 | 0.0005 | 0.4% |
| 3.10 | SALES UNIT RATE | \$/GJ | 5.6888 | 5.6719 | 0.0169 | 0.3% | 5.3693 | 5.3563 | 0.0130 | 0.2% |
| 3.11 | T-SERVICE UNIT RATE | \$/GJ | 3.6687 | 3.6522 | 0.0164 | 0.5% | 3.3491 | 3.3366 | 0.0125 | 0.4% |

Medium Industrial Customer

Large Industrial Customer

| | | | (A) | (B) | CHANGE | | (A) | (B) | CHANG | E |
|------|---------------------|-------|-----------|-----------|----------------|-----------|-----------|-----------|----------------|-----------|
| 4.1 | VOLUME | m³ | 169,563 | 169,563 | (A) - (B) 0 | % 0.0% | 339,124 | 339,124 | (A) - (B) 0 | % 0.0% |
| 4.2 | CUSTOMER CHG. | \$ | 874.68 | 860.16 | 14.52 | 1.7% | 874.68 | 860.16 | 14.52 | 1.7% |
| 4.3 | DISTRIBUTION CHG. | \$ | 8,567.27 | 8,542.25 | 25.02 | 0.3% | 15,476.20 | 15,438.40 | 37.79 | 0.2% |
| 4.4 | LOAD BALANCING | \$ | 9,764.73 | 9,755.54 | 9.19 | 0.1% | 19,529.34 | 19,510.99 | 18.35 | 0.1% |
| 4.5 | SALES COMMDTY | \$ | 13,198.09 | 13,195.18 | 2.91 | 0.0% | 26,396.03 | 26,390.23 | 5.80 | 0.0% |
| 4.6 | TOTAL SALES | \$ | 32,404.77 | 32,353.13 | 51.64 | 0.2% | 62,276.25 | 62,199.78 | 76.47 | 0.1% |
| 4.7 | TOTAL T-SERVICE | \$ | 19,206.67 | 19,157.95 | 48.73 | 0.3% | 35,880.22 | 35,809.55 | 70.66 | 0.2% |
| 4.8 | SALES UNIT RATE | \$/m³ | 0.1911 | 0.1908 | 0.0003 | 0.2% | 0.1836 | 0.1834 | 0.0002 | 0.1% |
| 4.9 | T-SERVICE UNIT RATE | \$/m³ | 0.1133 | 0.1130 | 0.0003 | 0.3% | 0.1058 | 0.1056 | 0.0002 | 0.2% |
| 4.10 | SALES UNIT RATE | \$/GJ | 4.9600 | 4.9521 | 0.0079 | 0.2% | 4.7661 | 4.7603 | 0.0059 | 0.1% |
| 4.11 | T-SERVICE UNIT RATE | \$/GJ | 2.9398 | 2.9324 | 0.0075 | 0.3% | 2.7460 | 2.7406 | 0.0054 | 0.2% |

ANNUAL BILL COMPARISON - LARGE VOLUME CUSTOMERS

(A) EB-2020-0095 vs (B) EB-2020-0077 + ICM

| ltem <u>No.</u> | - | | Col. 1 | Col. 2 | Col. 3 | Col. 4 | Col. 5 | Col. 6 | Col. 7 | Col. 8 | | |
|--------------------|---------------------|-------|-----------|----------------------------------|-----------|----------|------------------------------------|------------|-----------|--------|--|--|
| | | | Rate 10 | Rate 100 - Small Commercial Firm | | | Rate 100 - Average Commercial Firm | | | | | |
| | | | (A) | (B) | CHANGE | <u> </u> | (A) | (B) | CHANGE | | | |
| | | | | | (A) - (B) | % | | | (A) - (B) | % | | |
| 1.1 | VOLUME | m³ | 339,188 | 339,188 | 0 | 0.0% | 598,567 | 598,567 | 0 | 0.0% | | |
| 1.2 | CUSTOMER CHG. | \$ | 1,524.60 | 1,499.16 | 25.44 | 1.7% | 1,524.60 | 1,499.16 | 25.44 | 1.7% | | |
| 1.3 | DISTRIBUTION CHG. | \$ | 14,088.06 | 13,863.08 | 224.99 | 1.6% | 68,696.75 | 67,568.91 | 1,127.84 | 1.7% | | |
| 1.4 | LOAD BALANCING | \$ | 19,534.94 | 19,514.65 | 20.30 | 0.1% | 34,473.43 | 34,437.62 | 35.81 | 0.1% | | |
| 1.5 | SALES COMMDTY | \$ | 26,401.07 | 26,395.19 | 5.88 | 0.0% | 46,590.11 | 46,579.75 | 10.36 | 0.0% | | |
| 1.6 | TOTAL SALES | \$ | 61,548.67 | 61,272.08 | 276.60 | 0.5% | 151,284.89 | 150,085.44 | 1,199.45 | 0.8% | | |
| 1.7 | TOTAL T-SERVICE | \$ | 35,147.61 | 34,876.89 | 270.72 | 0.8% | 104,694.78 | 103,505.69 | 1,189.09 | 1.1% | | |
| 1.8 | SALES UNIT RATE | \$/m³ | 0.1815 | 0.1806 | 0.0008 | 0.5% | 0.2527 | 0.2507 | 0.0020 | 0.8% | | |
| 1.9 | T-SERVICE UNIT RATE | \$/m³ | 0.1036 | 0.1028 | 0.0008 | 0.8% | 0.1749 | 0.1729 | 0.0020 | 1.1% | | |
| 1.10 | SALES UNIT RATE | \$/GJ | 4.7095 | 4.6884 | 0.0212 | 0.5% | 6.5597 | 6.5077 | 0.0520 | 0.8% | | |
| 1.11 | T-SERVICE UNIT RATE | \$/GJ | 2.6894 | 2.6687 | 0.0207 | 0.8% | 4.5396 | 4.4880 | 0.0516 | 1.1% | | |

Rate 100 - Large Industrial Firm

| | | | (A) | (B) | CHANGE | |
|------|---------------------|-------|------------|------------|-----------|------|
| | | | | | (A) - (B) | % |
| 2.1 | VOLUME | m³ | 1,500,000 | 1,500,000 | 0 | 0.0% |
| 2.2 | CUSTOMER CHG. | \$ | 1,524.60 | 1,499.16 | 25.44 | 1.7% |
| 2.3 | DISTRIBUTION CHG. | \$ | 137,918.29 | 135,662.46 | 2,255.83 | 1.7% |
| 2.4 | LOAD BALANCING | \$ | 86,389.90 | 86,300.14 | 89.76 | 0.1% |
| 2.5 | SALES COMMDTY | \$ | 116,754.13 | 116,728.20 | 25.93 | 0.0% |
| 2.6 | TOTAL SALES | \$ | 342,586.91 | 340,189.96 | 2,396.96 | 0.7% |
| 2.7 | TOTAL T-SERVICE | \$ | 225,832.79 | 223,461.76 | 2,371.03 | 1.1% |
| 2.8 | SALES UNIT RATE | \$/m³ | 0.2284 | 0.2268 | 0.0016 | 0.7% |
| 2.9 | T-SERVICE UNIT RATE | \$/m³ | 0.1506 | 0.1490 | 0.0016 | 1.1% |
| 2.10 | SALES UNIT RATE | \$/GJ | 5.9276 | 5.8861 | 0.0415 | 0.7% |
| 2.11 | T-SERVICE UNIT RATE | \$/GJ | 3.9075 | 3.8665 | 0.0410 | 1.1% |

ANNUAL BILL COMPARISON - LARGE VOLUME CUSTOMERS

(A) EB-2020-0095 vs (B) EB-2020-0077 + ICM

| Item | | | | | | | | |
|------|--------|--------|--------|--------|--------|--------|--------|--------|
| No | Col. 1 | Col. 2 | Col. 3 | Col. 4 | Col. 5 | Col. 6 | Col. 7 | Col. 8 |
| | | | | | | | | |

Rate 145 - Small Commercial Interr.

Rate 145 - Average Commercial Interr.

| | | | (A) | (B) | CHANGE | E | (A) | (B) | CHANGE | E |
|------|---------------------|-------|-----------|-----------|-----------|-------|------------|-----------|-----------|-------|
| | | | | | (A) - (B) | % | | | (A) - (B) | % |
| 3.1 | VOLUME | m³ | 339,188 | 339,188 | 0 | 0.0% | 598,568 | 598,568 | 0 | 0.0% |
| 3.2 | CUSTOMER CHG. | \$ | 1,541.28 | 1,515.48 | 25.80 | 1.7% | 1,541.28 | 1,515.48 | 25.80 | 1.7% |
| 3.3 | DISTRIBUTION CHG. | \$ | 18,450.73 | 12,480.20 | 5,970.53 | 47.8% | 29,438.39 | 18,916.50 | 10,521.89 | 55.6% |
| 3.4 | LOAD BALANCING | \$ | 15,498.03 | 15,487.58 | 10.46 | 0.1% | 27,349.86 | 27,331.45 | 18.41 | 0.1% |
| 3.5 | SALES COMMDTY | \$ | 26,215.59 | 26,212.85 | 2.74 | 0.0% | 46,262.87 | 46,258.07 | 4.80 | 0.0% |
| 3.6 | TOTAL SALES | \$ | 61,705.63 | 55,696.10 | 6,009.53 | 10.8% | 104,592.40 | 94,021.49 | 10,570.91 | 11.2% |
| 3.7 | TOTAL T-SERVICE | \$ | 35,490.04 | 29,483.25 | 6,006.79 | 20.4% | 58,329.53 | 47,763.42 | 10,566.11 | 22.1% |
| 3.8 | SALES UNIT RATE | \$/m³ | 0.1819 | 0.1642 | 0.0177 | 10.8% | 0.1747 | 0.1571 | 0.0177 | 11.2% |
| 3.9 | T-SERVICE UNIT RATE | \$/m³ | 0.1046 | 0.0869 | 0.0177 | 20.4% | 0.0974 | 0.0798 | 0.0177 | 22.1% |
| 3.10 | SALES UNIT RATE | \$/GJ | 4.7216 | 4.2617 | 0.4598 | 10.8% | 4.5351 | 4.0768 | 0.4584 | 11.2% |
| 3.11 | T-SERVICE UNIT RATE | \$/GJ | 2.7156 | 2.2560 | 0.4596 | 20.4% | 2.5292 | 2.0710 | 0.4581 | 22.1% |

Rate 145 - Small Industrial Interr.

Rate 145 - Average Industrial Interr.

| | | | (A) | (B) | CHANGE | 1 | (A) | (B) | CHANGE | |
|------|---------------------|-------|-----------|-----------|-----------|-------|------------|-----------|-----------|-------|
| | | | | | (A) - (B) | % | | | (A) - (B) | % |
| 4.1 | VOLUME | m³ | 339,188 | 339,188 | 0 | 0.0% | 598,567 | 598,567 | 0 | 0.0% |
| 4.2 | CUSTOMER CHG. | \$ | 1,541.28 | 1,515.48 | 25.80 | 1.7% | 1,541.28 | 1,515.48 | 25.80 | 1.7% |
| 4.3 | DISTRIBUTION CHG. | \$ | 18,726.61 | 12,755.99 | 5,970.62 | 46.8% | 29,682.60 | 19,160.66 | 10,521.94 | 54.9% |
| 4.4 | LOAD BALANCING | \$ | 15,498.03 | 15,487.59 | 10.45 | 0.1% | 27,349.81 | 27,331.40 | 18.41 | 0.1% |
| 4.5 | SALES COMMDTY | \$ | 26,215.59 | 26,212.88 | 2.71 | 0.0% | 46,262.79 | 46,258.00 | 4.79 | 0.0% |
| 4.6 | TOTAL SALES | \$ | 61,981.51 | 55,971.93 | 6,009.58 | 10.7% | 104,836.48 | 94,265.53 | 10,570.95 | 11.2% |
| 4.7 | TOTAL T-SERVICE | \$ | 35,765.92 | 29,759.05 | 6,006.87 | 20.2% | 58,573.68 | 48,007.53 | 10,566.15 | 22.0% |
| 4.8 | SALES UNIT RATE | \$/m³ | 0.1827 | 0.1650 | 0.0177 | 10.7% | 0.1751 | 0.1575 | 0.0177 | 11.2% |
| 4.9 | T-SERVICE UNIT RATE | \$/m³ | 0.1054 | 0.0877 | 0.0177 | 20.2% | 0.0979 | 0.0802 | 0.0177 | 22.0% |
| 4.10 | SALES UNIT RATE | \$/GJ | 4.7427 | 4.2828 | 0.4598 | 10.7% | 4.5457 | 4.0873 | 0.4584 | 11.2% |
| 4.11 | T-SERVICE UNIT RATE | \$/GJ | 2.7367 | 2.2771 | 0.4596 | 20.2% | 2.5397 | 2.0816 | 0.4581 | 22.0% |

ANNUAL BILL COMPARISON - LARGE VOLUME CUSTOMERS

(A) EB-2020-0095 vs (B) EB-2020-0077 + ICM

| Item | | | | | | | | |
|------------|--------|--------|--------|--------|--------|--------|--------|--------|
| <u>No.</u> | Col. 1 | Col. 2 | Col. 3 | Col. 4 | Col. 5 | Col. 6 | Col. 7 | Col. 8 |
| | | | | | | | | |

Rate 110 - Small Ind. Firm - 50% LF

Rate 110 - Average Ind. Firm - 50% LF

| | | | (A) | (B) | CHANGE | | (A) | (B) | CHANGE | |
|------|---------------------|-------|-----------|-----------|-----------|------|--------------|--------------|-----------|------|
| | | | | | (A) - (B) | % | | | (A) - (B) | % |
| 5.1 | VOLUME | m³ | 598,568 | 598,568 | 0 | 0.0% | 9,976,121 | 9,976,121 | 0 | 0.0% |
| 5.2 | CUSTOMER CHG. | \$ | 7,339.92 | 7,217.16 | 122.76 | 1.7% | 7,339.92 | 7,217.16 | 122.76 | 1.7% |
| 5.3 | DISTRIBUTION CHG. | \$ | 14,301.74 | 14,223.92 | 77.82 | 0.5% | 234,399.33 | 233,173.19 | 1,226.13 | 0.5% |
| 5.4 | LOAD BALANCING | \$ | 28,799.32 | 28,790.26 | 9.06 | 0.0% | 479,988.15 | 479,837.02 | 151.13 | 0.0% |
| 5.5 | SALES COMMDTY | \$ | 46,240.42 | 46,236.00 | 4.42 | 0.0% | 770,672.79 | 770,599.25 | 73.54 | 0.0% |
| 5.6 | TOTAL SALES | \$ | 96,681.41 | 96,467.34 | 214.07 | 0.2% | 1,492,400.19 | 1,490,826.62 | 1,573.57 | 0.1% |
| 5.7 | TOTAL T-SERVICE | \$ | 50,440.99 | 50,231.34 | 209.65 | 0.4% | 721,727.40 | 720,227.37 | 1,500.03 | 0.2% |
| 5.8 | SALES UNIT RATE | \$/m³ | 0.1615 | 0.1612 | 0.0004 | 0.2% | 0.1496 | 0.1494 | 0.0002 | 0.1% |
| 5.9 | T-SERVICE UNIT RATE | \$/m³ | 0.0843 | 0.0839 | 0.0004 | 0.4% | 0.0723 | 0.0722 | 0.0002 | 0.2% |
| 5.10 | SALES UNIT RATE | \$/GJ | 4.1921 | 4.1828 | 0.0093 | 0.2% | 3.8826 | 3.8785 | 0.0041 | 0.1% |
| 5.11 | T-SERVICE UNIT RATE | \$/GJ | 2.1871 | 2.1780 | 0.0091 | 0.4% | 1.8776 | 1.8737 | 0.0039 | 0.2% |

Rate 110 - Average Ind. Firm - 75% LF

Rate 115 - Large Ind. Firm - 80% LF

| | | | (A) | (B) | CHANGE | | (A) | (B) | CHANGE | |
|------|---------------------|-------|--------------|--------------|-----------|------|--------------|--------------|-------------|-------|
| | | - | | | (A) - (B) | % | | | (A) - (B) | % |
| 6.1 | VOLUME | m³ | 9,976,120 | 9,976,120 | 0 | 0.0% | 69,832,850 | 69,832,850 | 0 | 0.0% |
| 6.2 | CUSTOMER CHG. | \$ | 7,339.92 | 7,217.16 | 122.76 | 1.7% | 7,780.32 | 7,650.36 | 129.96 | 1.7% |
| 6.3 | DISTRIBUTION CHG. | \$ | 185,245.43 | 184,832.20 | 413.23 | 0.2% | 967,704.49 | 972,276.63 | (4,572.14) | -0.5% |
| 6.4 | LOAD BALANCING | \$ | 479,988.11 | 479,837.00 | 151.11 | 0.0% | 3,253,855.73 | 3,253,288.31 | 567.42 | 0.0% |
| 6.5 | SALES COMMDTY | \$ | 770,672.71 | 770,599.17 | 73.54 | 0.0% | 5,363,914.16 | 5,394,195.00 | (30,280.84) | -0.6% |
| 6.6 | TOTAL SALES | \$ | 1,443,246.17 | 1,442,485.53 | 760.63 | 0.1% | 9,593,254.71 | 9,627,410.30 | (34,155.59) | -0.4% |
| 6.7 | TOTAL T-SERVICE | \$ | 672,573.46 | 671,886.36 | 687.09 | 0.1% | 4,229,340.54 | 4,233,215.30 | (3,874.76) | -0.1% |
| 6.8 | SALES UNIT RATE | \$/m³ | 0.1447 | 0.1446 | 0.0001 | 0.1% | 0.1374 | 0.1379 | (0.0005) | -0.4% |
| 6.9 | T-SERVICE UNIT RATE | \$/m³ | 0.0674 | 0.0673 | 0.0001 | 0.1% | 0.0606 | 0.0606 | (0.0001) | -0.1% |
| 6.10 | SALES UNIT RATE | \$/GJ | 3.7547 | 3.7528 | 0.0020 | 0.1% | 3.5654 | 3.5781 | (0.0127) | -0.4% |
| 6.11 | T-SERVICE UNIT RATE | \$/GJ | 1.7498 | 1.7480 | 0.0018 | 0.1% | 1.5719 | 1.5733 | (0.0014) | -0.1% |

ANNUAL BILL COMPARISON - LARGE VOLUME CUSTOMERS

(A) EB-2020-0095 vs (B) EB-2020-0077 + ICM

| Item | | | | | | | | |
|------------|--------|--------|--------|--------|--------|--------|--------|--------|
| <u>No.</u> | Col. 1 | Col. 2 | Col. 3 | Col. 4 | Col. 5 | Col. 6 | Col. 7 | Col. 8 |

Rate 135 - Seasonal Firm

Rate 170 - Average Ind. Interr. - 50% LF

| | | | (A) | (B) | CHANGE | | (A) | (B) | CHANGE | |
|------|---------------------|-------|-----------|-----------|-----------|------|--------------|--------------|-----------|-------|
| | | | | | (A) - (B) | % | | | (A) - (B) | % |
| 7.1 | VOLUME | m³ | 598,567 | 598,567 | 0 | 0.0% | 9,976,121 | 9,976,121 | 0 | 0.0% |
| 7.2 | CUSTOMER CHG. | \$ | 1,438.08 | 1,414.08 | 24.00 | 1.7% | 3,490.32 | 3,432.00 | 58.32 | 1.7% |
| 7.3 | DISTRIBUTION CHG. | \$ | 11,000.94 | 10,809.94 | 191.00 | 1.8% | 77,446.08 | 78,438.51 | (992.43) | -1.3% |
| 7.4 | LOAD BALANCING | \$ | 22,290.67 | 22,288.21 | 2.46 | 0.0% | 359,166.56 | 359,017.29 | 149.27 | 0.0% |
| 7.5 | SALES COMMDTY | \$ | 46,283.99 | 46,278.84 | 5.15 | 0.0% | 770,672.78 | 770,599.25 | 73.53 | 0.0% |
| 7.6 | TOTAL SALES | \$ | 81,013.68 | 80,791.07 | 222.62 | 0.3% | 1,210,775.74 | 1,211,487.05 | (711.31) | -0.1% |
| 7.7 | TOTAL T-SERVICE | \$ | 34,729.69 | 34,512.23 | 217.46 | 0.6% | 440,102.96 | 440,887.80 | (784.84) | -0.2% |
| 7.8 | SALES UNIT RATE | \$/m³ | 0.1353 | 0.1350 | 0.0004 | 0.3% | 0.1214 | 0.1214 | (0.0001) | -0.1% |
| 7.9 | T-SERVICE UNIT RATE | \$/m³ | 0.0580 | 0.0577 | 0.0004 | 0.6% | 0.0441 | 0.0442 | (0.0001) | -0.2% |
| 7.10 | SALES UNIT RATE | \$/GJ | 3.5127 | 3.5031 | 0.0097 | 0.3% | 3.1499 | 3.1518 | (0.0019) | -0.1% |
| 7.11 | T-SERVICE UNIT RATE | \$/GJ | 1.5059 | 1.4964 | 0.0094 | 0.6% | 1.1450 | 1.1470 | (0.0020) | -0.2% |

Rate 170 - Average Ind. Interr. - 75% LF

Rate 170 - Large Ind. Interr. - 75% LF

| | | | (A) | (B) | CHANGE | | (A) | (B) | CHANGE | |
|------|---------------------|-------|--------------|--------------|------------|-------|--------------|--------------|------------|-------|
| | | - | | | (A) - (B) | % | | | (A) - (B) | % |
| 8.1 | VOLUME | m³ | 9,976,120 | 9,976,120 | 0 | 0.0% | 69,832,850 | 69,832,850 | 0 | 0.0% |
| 8.2 | CUSTOMER CHG. | \$ | 3,490.32 | 3,432.00 | 58.32 | 1.7% | 3,490.32 | 3,432.00 | 58.32 | 1.7% |
| 8.3 | DISTRIBUTION CHG. | \$ | 69,913.40 | 71,052.93 | (1,139.53) | -1.6% | 371,855.25 | 380,005.22 | (8,149.96) | -2.1% |
| 8.4 | LOAD BALANCING | \$ | 359,166.53 | 359,017.26 | 149.26 | 0.0% | 2,514,166.06 | 2,513,121.20 | 1,044.85 | 0.0% |
| 8.5 | SALES COMMDTY | \$ | 770,672.70 | 770,599.17 | 73.53 | 0.0% | 5,394,709.68 | 5,394,194.93 | 514.75 | 0.0% |
| 8.6 | TOTAL SALES | \$ | 1,203,242.95 | 1,204,101.36 | (858.41) | -0.1% | 8,284,221.31 | 8,290,753.35 | (6,532.04) | -0.1% |
| 8.7 | TOTAL T-SERVICE | \$ | 432,570.25 | 433,502.19 | (931.94) | -0.2% | 2,889,511.63 | 2,896,558.42 | (7,046.79) | -0.2% |
| 8.8 | SALES UNIT RATE | \$/m³ | 0.1206 | 0.1207 | (0.0001) | -0.1% | 0.1186 | 0.1187 | (0.0001) | -0.1% |
| 8.9 | T-SERVICE UNIT RATE | \$/m³ | 0.0434 | 0.0435 | (0.0001) | -0.2% | 0.0414 | 0.0415 | (0.0001) | -0.2% |
| 8.10 | SALES UNIT RATE | \$/GJ | 3.1303 | 3.1326 | (0.0022) | -0.1% | 3.0789 | 3.0813 | (0.0024) | -0.1% |
| 8.11 | T-SERVICE UNIT RATE | \$/GJ | 1.1254 | 1.1278 | (0.0024) | -0.2% | 1.0739 | 1.0765 | (0.0026) | -0.2% |

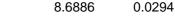
(A) EB-2020-0095 vs (B) EB-2020-0077 + ICM

| ltem <u>No.</u> | | | Col. 1 | Col. 2 | Col. 3 | Col. 4 | Col. 5 | Col. 6 | Col. 7 | Col. 8 |
|--------------------|-----------------------|-------|----------|---------------|-----------|--------|----------|--------------|-------------|--------|
| | | | He | eating & Wate | er Htg. | | Heating, | Water Htg. & | & Other Use | S |
| | | | (A) | (B) | CHANG | E | (A) | (B) | CHANG | θE |
| | | | | | (A) - (B) | % | | | (A) - (B) | % |
| 1.1 | VOLUME | m³ | 3,064 | 3,064 | 0 | 0.0% | 4,691 | 4,691 | 0 | 0.0% |
| 1.2 | CUSTOMER CHG. | \$ | 261.96 | 257.76 | 4.20 | 1.6% | 261.96 | 257.76 | 4.20 | 1.6% |
| 1.3 | DISTRIBUTION CHG. | \$ | 261.73 | 264.75 | (3.02) | -1.1% | 394.66 | 399.22 | (4.56) | -1.1% |
| 1.4 | LOAD BALANCING | §\$ | 179.21 | 179.05 | 0.16 | 0.1% | 274.37 | 274.10 | 0.27 | 0.1% |
| 1.5 | SALES COMMDTY | \$ | 237.81 | 237.75 | 0.06 | 0.0% | 364.09 | 364.02 | 0.07 | 0.0% |
| 1.6 | FEDERAL CARBON CHARGE | \$ | 179.86 | 179.86 | 0.00 | 0.0% | 275.36 | 275.36 | 0.00 | 0.0% |
| 1.7 | TOTAL SALES | \$ | 1,120.57 | 1,119.17 | 1.41 | 0.1% | 1,570.45 | 1,570.46 | (0.02) | 0.0% |
| 1.8 | TOTAL T-SERVICE | \$ | 882.76 | 881.42 | 1.35 | 0.2% | 1,206.36 | 1,206.44 | (0.09) | 0.0% |
| 1.9 | SALES UNIT RATE | \$/m³ | 0.3657 | 0.3653 | 0.0005 | 0.1% | 0.3348 | 0.3348 | (0.0000) | 0.0% |
| 1.10 | T-SERVICE UNIT RATE | \$/m³ | 0.2881 | 0.2877 | 0.0004 | 0.2% | 0.2572 | 0.2572 | (0.0000) | 0.0% |
| 1.11 | SALES UNIT RATE | \$/GJ | 9.5191 | 9.5071 | 0.0119 | 0.1% | 8.7137 | 8.7138 | (0.0001) | 0.0% |
| 1.12 | T-SERVICE UNIT RATE | \$/GJ | 7.4989 | 7.4875 | 0.0114 | 0.2% | 6.6935 | 6.6940 | (0.0005) | 0.0% |

| | Heating Only | |
|-----|--------------|--------|
| (A) | (B) | CHANGE |

Heating & Water Htg.

| | | | (A) | (B) | CHANG | E | (A) | (B) | CHANG | Ε |
|------|-----------------------|-------|---------|---------|-----------|-------|---------|---------|-----------|-------|
| | | | | | (A) - (B) | % | | | (A) - (B) | % |
| 2.1 | VOLUME | m³ | 1,955 | 1,955 | 0 | 0.0% | 2,005 | 2,005 | 0 | 0.0% |
| 2.2 | CUSTOMER CHG. | \$ | 261.96 | 257.76 | 4.20 | 1.6% | 261.96 | 257.76 | 4.20 | 1.6% |
| 2.3 | DISTRIBUTION CHG. | \$ | 167.86 | 169.80 | (1.93) | -1.1% | 174.65 | 176.69 | (2.04) | -1.2% |
| 2.4 | LOAD BALANCING | §\$ | 114.35 | 114.24 | 0.11 | 0.1% | 117.27 | 117.16 | 0.11 | 0.1% |
| 2.5 | SALES COMMDTY | \$ | 151.74 | 151.70 | 0.04 | 0.0% | 155.62 | 155.58 | 0.04 | 0.0% |
| 2.6 | FEDERAL CARBON CHARGE | \$ | 114.76 | 114.76 | 0.00 | 0.0% | 117.69 | 117.69 | 0.00 | 0.0% |
| 2.7 | TOTAL SALES | \$ | 810.66 | 808.25 | 2.41 | 0.3% | 827.19 | 824.88 | 2.30 | 0.3% |
| 2.8 | TOTAL T-SERVICE | \$ | 658.93 | 656.55 | 2.37 | 0.4% | 671.57 | 669.30 | 2.27 | 0.3% |
| 2.9 | SALES UNIT RATE | \$/m³ | 0.4147 | 0.4134 | 0.0012 | 0.3% | 0.4126 | 0.4114 | 0.0011 | 0.3% |
| 2.10 | T-SERVICE UNIT RATE | \$/m³ | 0.3370 | 0.3358 | 0.0012 | 0.4% | 0.3349 | 0.3338 | 0.0011 | 0.3% |
| 2.11 | SALES UNIT RATE | \$/GJ | 10.7928 | 10.7608 | 0.0321 | 0.3% | 10.7382 | 10.7083 | 0.0299 | 0.3% |
| 2.12 | T-SERVICE UNIT RATE | \$/GJ | 8.7727 | 8.7411 | 0.0316 | 0.4% | 8.7181 | 8.6886 | 0.0294 | 0.3% |



| ltem <u>No.</u> | | | Col. 1 | Col. 2 | Col. 3 | Col. 4 | Col. 5 | Col. 6 | Col. 7 | Col. 8 |
|--------------------|-----------------------|-----------|----------|---------------|------------|--------|---------|-------------|-----------|--------|
| | | | Heating | , Pool Htg. & | Other Uses | 5 | Ge | neral & Wat | er Htg. | |
| | | | (A) | (B) | CHANG | E | (A) | (B) | CHANG | E |
| | | | | | (A) - (B) | % | | | (A) - (B) | % |
| 3.1 | VOLUME | m³ | 5,048 | 5,048 | 0 | 0.0% | 1,081 | 1,081 | 0 | 0.0% |
| 3.2 | CUSTOMER CHG. | \$ | 261.96 | 257.76 | 4.20 | 1.6% | 261.96 | 257.76 | 4.20 | 1.6% |
| 3.3 | DISTRIBUTION CHG. | \$ | 424.44 | 429.36 | (4.92) | -1.1% | 98.53 | 99.64 | (1.11) | -1.1% |
| 3.4 | LOAD BALANCING | §\$ | 295.26 | 294.99 | 0.27 | 0.1% | 63.23 | 63.17 | 0.06 | 0.1% |
| 3.5 | SALES COMMDTY | 3 ¢ \$ | 391.80 | 391.74 | 0.06 | 0.0% | 83.90 | 83.88 | 0.02 | 0.0% |
| | FEDERAL CARBON CHARGE | \$ | 296.32 | 296.32 | 0.00 | 0.0% | 63.45 | 63.45 | 0.00 | 0.0% |
| 3.6 | TOTAL SALES | \$ | 1,669.77 | 1,670.17 | (0.40) | 0.0% | 571.07 | 567.90 | 3.17 | 0.6% |
| 3.7 | TOTAL T-SERVICE | \$ | 1,277.97 | 1,278.43 | (0.46) | 0.0% | 487.17 | 484.02 | 3.15 | 0.7% |
| 3.8 | SALES UNIT RATE | \$/m³ | 0.3308 | 0.3309 | (0.0001) | 0.0% | 0.5283 | 0.5253 | 0.0029 | 0.6% |
| 3.9 | T-SERVICE UNIT RATE | \$/m³ | 0.2532 | 0.2533 | (0.0001) | 0.0% | 0.4507 | 0.4478 | 0.0029 | 0.7% |
| 3.10 | SALES UNIT RATE | \$/GJ | 8.6095 | 8.6116 | (0.0021) | 0.0% | 13.7502 | 13.6738 | 0.0764 | 0.6% |
| 3.11 | T-SERVICE UNIT RATE | \$/GJ | 6.5894 | 6.5917 | (0.0024) | 0.0% | 11.7300 | 11.6542 | 0.0759 | 0.7% |

(A) EB-2020-0095 vs (B) EB-2020-0077 + ICM

| | | | Hea | ating & Wat | er Htg. | | Heating & Water Htg. | | | | |
|-----|-----------------------|-------|--------|-------------|-----------|-------|----------------------|--------|-----------|-------|--|
| | | | (A) | (B) | CHANG | E | (A) | (B) | CHANG | E | |
| | | | | | (A) - (B) | % | | | (A) - (B) | % | |
| 4.1 | VOLUME | m³ | 2,480 | 2,480 | 0 | 0.0% | 2,400 | 2,400 | 0 | 0.0% | |
| 4.2 | CUSTOMER CHG. | \$ | 261.96 | 257.76 | 4.20 | 1.6% | 261.96 | 257.76 | 4.20 | 1.6% | |
| 4.3 | DISTRIBUTION CHG. | \$ | 213.69 | 216.16 | (2.48) | -1.1% | 206.85 | 209.24 | (2.40) | -1.1% | |
| 4.4 | LOAD BALANCING | § \$ | 145.05 | 144.91 | 0.14 | 0.1% | 140.37 | 140.23 | 0.14 | 0.1% | |
| 4.5 | SALES COMMDTY | \$ | 192.48 | 192.45 | 0.03 | 0.0% | 186.27 | 186.23 | 0.04 | 0.0% | |
| 4.6 | FEDERAL CARBON CHARGE | \$ | 145.58 | 145.58 | 0.00 | 0.0% | 140.88 | 140.88 | 0.00 | 0.0% | |
| 4.7 | TOTAL SALES | \$ | 958.76 | 956.86 | 1.90 | 0.2% | 936.33 | 934.34 | 1.99 | 0.2% | |
| 4.8 | TOTAL T-SERVICE | \$ | 766.28 | 764.41 | 1.87 | 0.2% | 750.06 | 748.11 | 1.95 | 0.3% | |
| 4.9 | SALES UNIT RATE | \$/m³ | 0.3866 | 0.3858 | 0.0008 | 0.2% | 0.3901 | 0.3893 | 0.0008 | 0.2% | |

| 4.3 | | ΨΠ | 0.0000 | 0.0000 | 0.0000 | 0.270 | 0.5301 | 0.0000 | 0.0000 | 0.270 |
|------|---------------------|-------|---------|---------|--------|-------|---------|---------|--------|-------|
| 4.10 | T-SERVICE UNIT RATE | \$/m³ | 0.3090 | 0.3082 | 0.0008 | 0.2% | 0.3125 | 0.3117 | 0.0008 | 0.3% |
| 4.11 | SALES UNIT RATE | \$/GJ | 10.0624 | 10.0424 | 0.0199 | 0.2% | 10.1546 | 10.1330 | 0.0216 | 0.2% |
| 4.12 | T-SERVICE UNIT RATE | \$/GJ | 8.0422 | 8.0226 | 0.0196 | 0.2% | 8.1344 | 8.1133 | 0.0211 | 0.3% |

ANNUAL BILL COMPARISON - COMMERCIAL & INDUSTRIAL CUSTOMERS INCLUDING FEDERAL CARBON PRICING IMPACTS FOR NON-OBPS PARTICIPANTS AND RIDER K BILL 32

(A) EB-2020-0095 vs (B) EB-2020-0077 + ICM

| Item | | | | | | | | |
|------------|--------|--------|--------|--------|--------|--------|--------|--------|
| <u>No.</u> | Col. 1 | Col. 2 | Col. 3 | Col. 4 | Col. 5 | Col. 6 | Col. 7 | Col. 8 |

Commercial Heating & Other Uses

Com. Htg., Air Cond'ng & Other Uses

| | | | (A) | (B) | CHANG | E | (A) | (B) | CHANG | E |
|------|-----------------------|-------|----------|----------|-----------|------|----------|----------|-----------|------|
| | | | | | (A) - (B) | % | | | (A) - (B) | % |
| 1.1 | VOLUME | m³ | 22,606 | 22,606 | 0 | 0.0% | 29,278 | 29,278 | 0 | 0.0% |
| 1.2 | CUSTOMER CHG. | \$ | 886.68 | 872.16 | 14.52 | 1.7% | 886.68 | 872.16 | 14.52 | 1.7% |
| 1.3 | DISTRIBUTION CHG. | \$ | 1,552.45 | 1,546.11 | 6.34 | 0.4% | 1,991.97 | 1,983.87 | 8.10 | 0.4% |
| 1.4 | LOAD BALANCING | §\$ | 1,301.83 | 1,300.61 | 1.22 | 0.1% | 1,686.05 | 1,684.44 | 1.61 | 0.1% |
| 1.5 | SALES COMMDTY | \$ | 1,759.56 | 1,759.19 | 0.37 | 0.0% | 2,278.88 | 2,278.40 | 0.48 | 0.0% |
| 1.6 | FEDERAL CARBON CHARGE | \$ | 1,326.97 | 1,326.97 | 0.00 | 0.0% | 1,718.62 | 1,718.62 | 0.00 | 0.0% |
| 1.7 | TOTAL SALES | \$ | 6,827.49 | 6,805.04 | 22.45 | 0.3% | 8,562.20 | 8,537.49 | 24.71 | 0.3% |
| 1.8 | TOTAL T-SERVICE | \$ | 5,067.93 | 5,045.85 | 22.08 | 0.4% | 6,283.32 | 6,259.09 | 24.23 | 0.4% |
| 1.9 | SALES UNIT RATE | \$/m³ | 0.3020 | 0.3010 | 0.0010 | 0.3% | 0.2924 | 0.2916 | 0.0008 | 0.3% |
| 1.10 | T-SERVICE UNIT RATE | \$/m³ | 0.2242 | 0.2232 | 0.0010 | 0.4% | 0.2146 | 0.2138 | 0.0008 | 0.4% |
| 1.11 | SALES UNIT RATE | \$/GJ | 7.8610 | 7.8352 | 0.0258 | 0.3% | 7.6118 | 7.5898 | 0.0220 | 0.3% |
| 1.12 | T-SERVICE UNIT RATE | \$/GJ | 5.8351 | 5.8097 | 0.0254 | 0.4% | 5.5859 | 5.5643 | 0.0215 | 0.4% |

Medium Commercial Customer

Large Commercial Customer

| | | | (A) | (B) | CHANG | E | (A) | (B) | CHANG | E |
|------|-----------------------|-------|-----------|-----------|-----------|------|-----------|-----------|-----------|------|
| | | | | | (A) - (B) | % | | | (A) - (B) | % |
| 2.1 | VOLUME | m³ | 169,563 | 169,563 | 0 | 0.0% | 339,125 | 339,125 | 0 | 0.0% |
| 2.2 | CUSTOMER CHG. | \$ | 886.68 | 872.16 | 14.52 | 1.7% | 886.68 | 872.16 | 14.52 | 1.7% |
| 2.3 | DISTRIBUTION CHG. | \$ | 8,375.44 | 8,351.89 | 23.56 | 0.3% | 15,343.91 | 15,307.20 | 36.71 | 0.2% |
| 2.4 | LOAD BALANCING | §\$ | 9,764.73 | 9,755.56 | 9.17 | 0.1% | 19,529.40 | 19,511.02 | 18.38 | 0.1% |
| 2.5 | SALES COMMDTY | \$ | 13,198.09 | 13,195.16 | 2.93 | 0.0% | 26,396.11 | 26,390.28 | 5.83 | 0.0% |
| 2.6 | FEDERAL CARBON CHARGE | \$ | 9,953.35 | 9,953.35 | 0.00 | 0.0% | 19,906.64 | 19,906.64 | 0.00 | 0.0% |
| 2.7 | TOTAL SALES | \$ | 42,178.29 | 42,128.11 | 50.18 | 0.1% | 82,062.74 | 81,987.30 | 75.44 | 0.1% |
| 2.8 | TOTAL T-SERVICE | \$ | 28,980.20 | 28,932.95 | 47.25 | 0.2% | 55,666.62 | 55,597.02 | 69.61 | 0.1% |
| 2.9 | SALES UNIT RATE | \$/m³ | 0.2487 | 0.2485 | 0.0003 | 0.1% | 0.2420 | 0.2418 | 0.0002 | 0.1% |
| 2.10 | T-SERVICE UNIT RATE | \$/m³ | 0.1709 | 0.1706 | 0.0003 | 0.2% | 0.1641 | 0.1639 | 0.0002 | 0.1% |
| 2.11 | SALES UNIT RATE | \$/GJ | 6.4744 | 6.4667 | 0.0077 | 0.1% | 6.2984 | 6.2926 | 0.0058 | 0.1% |

\$/GJ 4.4485

4.4412 0.0

0.0073

0.2%

4.2725 4.2671 0.0053

0.1%

ANNUAL BILL COMPARISON - COMMERCIAL & INDUSTRIAL CUSTOMERS INCLUDING FEDERAL CARBON PRICING IMPACTS FOR NON-OBPS PARTICIPANTS AND RIDER K BILL 32

| ltem <u>No.</u> | | | Col. 1 | Col. 2 | Col. 3 | Col. 4 | Col. 5 | Col. 6 | Col. 7 | Col. 8 |
|--------------------|-----------------------|----------|-----------|---------------|-----------|--------|-----------|---------------|------------|--------|
| | | | Ind | dustrial Gene | ral Use | | Industr | ial Heating & | Other Uses | |
| | | | (A) | (B) | CHANG | E | (A) | (B) | CHANG | E |
| | | | | | (A) - (B) | % | | | (A) - (B) | % |
| 3.1 | VOLUME | m³ | 43,285 | 43,285 | 0 | 0.0% | 63,903 | 63,903 | 0 | 0.0% |
| 2.2 | CUSTOMER CHG. | ¢ | 000.00 | 07040 | 44.50 | 4 70/ | 000 00 | 070.40 | 44.50 | 4 70/ |
| 3.2 | | \$ | 886.68 | 872.16 | 14.52 | 1.7% | 886.68 | 872.16 | 14.52 | 1.7% |
| 3.3 | DISTRIBUTION CHG. | \$ | 2,753.28 | 2,742.74 | 10.55 | 0.4% | 3,694.55 | 3,681.72 | 12.84 | 0.3% |
| 3.4 | LOAD BALANCING | §\$ | 2,492.68 | 2,490.33 | 2.35 | 0.1% | 3,680.02 | 3,676.57 | 3.45 | 0.1% |
| 3.5 | SALES COMMDTY | \$ | 3,369.13 | 3,368.39 | 0.74 | 0.0% | 4,973.95 | 4,972.85 | 1.10 | 0.0% |
| | FEDERAL CARBON CHARGE | \$ | 2,540.83 | 2,540.83 | 0.00 | 0.0% | 3,751.11 | 3,751.11 | 0.00 | 0.0% |
| 3.6 | TOTAL SALES | \$ | 12,042.60 | 12,014.45 | 28.16 | 0.2% | 16,986.31 | 16,954.40 | 31.91 | 0.2% |
| 3.7 | TOTAL T-SERVICE | ↓ \$ | 8,673.47 | 8,646.06 | 27.42 | 0.3% | 12,012.36 | 11,981.55 | 30.81 | 0.3% |
| 5.7 | TOTAL T-SERVICE | φ | 0,073.47 | 0,040.00 | 27.42 | 0.376 | 12,012.30 | 11,901.55 | 30.01 | 0.3% |
| 3.8 | SALES UNIT RATE | \$/m³ | 0.2782 | 0.2776 | 0.0007 | 0.2% | 0.2658 | 0.2653 | 0.0005 | 0.2% |
| 3.9 | T-SERVICE UNIT RATE | \$/m³ | 0.2004 | 0.1997 | 0.0006 | 0.3% | 0.1880 | 0.1875 | 0.0005 | 0.3% |
| | | . | | | | | | | | |
| 3.10 | SALES UNIT RATE | \$/GJ | 7.2415 | 7.2245 | 0.0169 | 0.2% | 6.9186 | 6.9056 | 0.0130 | 0.2% |
| 3.11 | T-SERVICE UNIT RATE | \$/GJ | 5.2155 | 5.1990 | 0.0165 | 0.3% | 4.8927 | 4.8802 | 0.0125 | 0.3% |

(A) EB-2020-0095 vs (B) EB-2020-0077 + ICM

Medium Industrial Customer

Large Industrial Customer

| | | | (A) | (B) | CHANG | E | (A) | (B) | CHANG | E |
|------|-----------------------|-------|-----------|-----------|-----------|------|-----------|-----------|-----------|------|
| | | | (* 7 | (-/ | (A) - (B) | % | X-7 | <u> </u> | (A) - (B) | % |
| 4.1 | VOLUME | m³ | 169,563 | 169,563 | 0 | 0.0% | 339,124 | 339,124 | 0 | 0.0% |
| 4.2 | CUSTOMER CHG. | \$ | 886.68 | 872.16 | 14.52 | 1.7% | 886.68 | 872.16 | 14.52 | 1.7% |
| 4.3 | DISTRIBUTION CHG. | \$ | 8,575.57 | 8,550.56 | 25.02 | 0.3% | 15,492.81 | 15,455.02 | 37.79 | 0.2% |
| 4.4 | LOAD BALANCING | §\$ | 9,764.73 | 9,755.54 | 9.19 | 0.1% | 19,529.34 | 19,510.99 | 18.35 | 0.1% |
| 4.5 | SALES COMMDTY | \$ | 13,198.09 | 13,195.18 | 2.91 | 0.0% | 26,396.03 | 26,390.23 | 5.80 | 0.0% |
| 4.6 | FEDERAL CARBON CHARGE | \$ | 9,953.35 | 9,953.35 | 0.00 | 0.0% | 19,906.58 | 19,906.58 | 0.00 | 0.0% |
| 4.7 | TOTAL SALES | \$ | 42,378.42 | 42,326.78 | 51.64 | 0.1% | 82,211.45 | 82,134.98 | 76.47 | 0.1% |
| 4.8 | TOTAL T-SERVICE | \$ | 29,180.33 | 29,131.60 | 48.73 | 0.2% | 55,815.41 | 55,744.75 | 70.66 | 0.1% |
| 4.9 | SALES UNIT RATE | \$/m³ | 0.2499 | 0.2496 | 0.0003 | 0.1% | 0.2424 | 0.2422 | 0.0002 | 0.1% |
| 4.10 | T-SERVICE UNIT RATE | \$/m³ | 0.1721 | 0.1718 | 0.0003 | 0.2% | 0.1646 | 0.1644 | 0.0002 | 0.1% |
| 4.11 | SALES UNIT RATE | \$/GJ | 6.5051 | 6.4972 | 0.0079 | 0.1% | 6.3098 | 6.3039 | 0.0059 | 0.1% |
| 4.12 | T-SERVICE UNIT RATE | \$/GJ | 4.4792 | 4.4717 | 0.0075 | 0.2% | 4.2839 | 4.2785 | 0.0054 | 0.1% |

(A) EB-2020-0095 vs (B) EB-2020-0077 + ICM

| | Rate 100 - | Small Comm | nercial Firm | | Rate 100 - / | Average Com | nmercial Firn | n |
|------------|------------|------------|--------------|--------|--------------|-------------|---------------|--------|
| <u>No.</u> | Col. 1 | Col. 2 | Col. 3 | Col. 4 | Col. 5 | Col. 6 | Col. 7 | Col. 8 |
| Item | | | | | | | | |

| | | | (A) | (B) | CHANGE | | (A) | (B) | CHANGE | |
|------|-----------------------|-------|-----------|-----------|-----------|------|------------|------------|-----------|------|
| | | | | | (A) - (B) | % | | | (A) - (B) | % |
| 1.1 | VOLUME | m³ | 339,188 | 339,188 | 0 | 0.0% | 598,567 | 598,567 | 0 | 0.0% |
| 1.2 | CUSTOMER CHG. | \$ | 1,536.60 | 1,511.16 | 25.44 | 1.7% | 1,536.60 | 1,511.16 | 25.44 | 1.7% |
| 1.3 | DISTRIBUTION CHG. | \$ | 14,104.68 | 13,879.70 | 224.99 | 1.6% | 68,726.08 | 67,598.24 | 1,127.84 | 1.7% |
| 1.4 | LOAD BALANCING | \$ | 19,534.94 | 19,514.65 | 20.30 | 0.1% | 34,473.43 | 34,437.62 | 35.81 | 0.1% |
| 1.5 | SALES COMMDTY | \$ | 26,401.07 | 26,395.19 | 5.88 | 0.0% | 46,590.11 | 46,579.75 | 10.36 | 0.0% |
| 1.6 | FEDERAL CARBON CHARGE | \$ | 19,910.34 | 19,910.34 | 0.00 | 0.0% | 35,135.88 | 35,135.88 | 0.00 | 0.0% |
| 1.7 | TOTAL SALES | \$ | 81,487.63 | 81,211.03 | 276.60 | 0.3% | 186,462.11 | 185,262.65 | 1,199.45 | 0.6% |
| 1.8 | TOTAL T-SERVICE | \$ | 55,086.56 | 54,815.84 | 270.72 | 0.5% | 139,871.99 | 138,682.90 | 1,189.09 | 0.9% |
| 1.9 | SALES UNIT RATE | \$/m³ | 0.2402 | 0.2394 | 0.0008 | 0.3% | 0.3115 | 0.3095 | 0.0020 | 0.6% |
| 1.10 | T-SERVICE UNIT RATE | \$/m³ | 0.1624 | 0.1616 | 0.0008 | 0.5% | 0.2337 | 0.2317 | 0.0020 | 0.9% |
| 1.11 | SALES UNIT RATE | \$/GJ | 6.2531 | 6.2319 | 0.0212 | 0.3% | 8.1081 | 8.0560 | 0.0522 | 0.6% |
| 1.12 | T-SERVICE UNIT RATE | \$/GJ | 4.2272 | 4.2064 | 0.0208 | 0.5% | 6.0822 | 6.0305 | 0.0517 | 0.9% |

Rate 100 - Large Industrial Firm

| | | | <i>(</i> . .) | (=) | | |
|------|-----------------------|-------|-----------------------|------------|-----------|------|
| | | | (A) | (B) | CHANGE | |
| | | | | | (A) - (B) | % |
| 2.1 | VOLUME | m³ | 1,500,000 | 1,500,000 | 0 | 0.0% |
| 2.2 | CUSTOMER CHG. | \$ | 1,536.60 | 1,511.16 | 25.44 | 1.7% |
| 2.3 | DISTRIBUTION CHG. | \$ | 137,991.79 | 135,735.96 | 2,255.83 | 1.7% |
| 2.4 | LOAD BALANCING | \$ | 86,389.90 | 86,300.14 | 89.76 | 0.1% |
| 2.5 | SALES COMMDTY | \$ | 116,754.13 | 116,728.20 | 25.93 | 0.0% |
| 2.6 | FEDERAL CARBON CHARGE | \$ | 88,050.00 | 88,050.00 | 0.00 | 0.0% |
| 2.7 | TOTAL SALES | \$ | 430,722.41 | 428,325.46 | 2,396.96 | 0.6% |
| 2.8 | TOTAL T-SERVICE | \$ | 313,968.29 | 311,597.26 | 2,371.03 | 0.8% |
| 2.9 | SALES UNIT RATE | \$/m³ | 0.2871 | 0.2856 | 0.0016 | 0.6% |
| 2.10 | T-SERVICE UNIT RATE | \$/m³ | 0.2093 | 0.2077 | 0.0016 | 0.8% |
| 2.11 | SALES UNIT RATE | \$/GJ | 7.4739 | 7.4323 | 0.0416 | 0.6% |
| 2.12 | T-SERVICE UNIT RATE | \$/GJ | 5.4480 | 5.4069 | 0.0411 | 0.8% |

(A) EB-2020-0095 vs (B) EB-2020-0077 + ICM

ltem <u>No.</u>

| D | Col. 1 | Col. 2 | Col. 3 | Col. 4 | Col. 5 | Col. 6 | Col. 7 | Col. 8 |
|---|--------|--------|--------|--------|--------|--------|--------|--------|

Rate 145 - Small Commercial Interr.

Rate 145 - Average Commercial Interr.

| | | | (A) | (B) | CHANC | BE | (A) | (B) | CHANG | θE |
|------|-----------------------|-------|-----------|-----------|-----------|-----------|------------|------------|-----------|-------|
| | | | | | (A) - (B) | % | | | (A) - (B) | % |
| 3.1 | VOLUME | m³ | 339,188 | 339,188 | 0 | 0.0% | 598,568 | 598,568 | 0 | 0.0% |
| 3.2 | CUSTOMER CHG. | \$ | 1,553.28 | 1,527.48 | 25.80 | 1.7% | 1,553.28 | 1,527.48 | 25.80 | 1.7% |
| 3.3 | DISTRIBUTION CHG. | \$ | 18,467.35 | 12,496.82 | 5,970.53 | 47.8% | 29,467.72 | 18,945.82 | 10,521.89 | 55.5% |
| 3.4 | LOAD BALANCING | \$ | 15,498.03 | 15,487.58 | 10.46 | 0.1% | 27,349.86 | 27,331.45 | 18.41 | 0.1% |
| 3.5 | SALES COMMDTY | \$ | 26,215.59 | 26,212.85 | 2.74 | 0.0% | 46,262.87 | 46,258.07 | 4.80 | 0.0% |
| | FEDERAL CARBON CHARGE | \$ | 19,910.34 | 19,910.34 | 0.00 | 0.0% | 35,135.94 | 35,135.94 | 0.00 | 0.0% |
| 3.6 | TOTAL SALES | \$ | 81,644.59 | 75,635.06 | 6,009.53 | 7.9% | 139,769.67 | 129,198.76 | 10,570.91 | 8.2% |
| 3.7 | TOTAL T-SERVICE | \$ | 55,429.00 | 49,422.21 | 6,006.79 | 12.2% | 93,506.80 | 82,940.69 | 10,566.11 | 12.7% |
| 3.8 | SALES UNIT RATE | \$/m³ | 0.2407 | 0.2230 | 0.0177 | 7.9% | 0.2335 | 0.2158 | 0.0177 | 8.2% |
| 3.9 | T-SERVICE UNIT RATE | \$/m³ | 0.1634 | 0.1457 | 0.0177 | 12.2% | 0.1562 | 0.1386 | 0.0177 | 12.7% |
| 3.10 | SALES UNIT RATE | \$/GJ | 6.2651 | 5.8040 | 0.4612 | 7.9% | 6.0777 | 5.6181 | 0.4597 | 8.2% |
| 3.11 | T-SERVICE UNIT RATE | \$/GJ | 4.2534 | 3.7925 | 0.4609 | 12.2% | 4.0660 | 3.6066 | 0.4595 | 12.7% |

Rate 145 - Small Industrial Interr.

Rate 145 - Average Industrial Interr.

| | | | (A) | (B) | | | (A) | (B) | CHANG | θE |
|------|-----------------------|-------|-----------|-----------|-----------|-------|------------|------------|-----------|-------|
| | | | | | (A) - (B) | % | | | (A) - (B) | % |
| 4.1 | VOLUME | m³ | 339,188 | 339,188 | 0 | 0.0% | 598,567 | 598,567 | 0 | 0.0% |
| 4.2 | CUSTOMER CHG. | \$ | 1,553.28 | 1,527.48 | 25.80 | 1.7% | 1,553.28 | 1,527.48 | 25.80 | 1.7% |
| 4.3 | DISTRIBUTION CHG. | \$ | 18,743.23 | 12,772.61 | 5,970.62 | 46.7% | 29,711.93 | 19,189.98 | 10,521.94 | 54.8% |
| 4.4 | LOAD BALANCING | \$ | 15,498.03 | 15,487.59 | 10.45 | 0.1% | 27,349.81 | 27,331.40 | 18.41 | 0.1% |
| 4.5 | SALES COMMDTY | \$ | 26,215.59 | 26,212.88 | 2.71 | 0.0% | 46,262.79 | 46,258.00 | 4.79 | 0.0% |
| 4.6 | FEDERAL CARBON CHARGE | \$ | 19,910.34 | 19,910.34 | 0.00 | 0.0% | 35,135.88 | 35,135.88 | 0.00 | 0.0% |
| 4.7 | TOTAL SALES | \$ | 81,920.47 | 75,910.89 | 6,009.58 | 7.9% | 140,013.69 | 129,442.74 | 10,570.95 | 8.2% |
| 4.8 | TOTAL T-SERVICE | \$ | 55,704.88 | 49,698.01 | 6,006.87 | 12.1% | 93,750.90 | 83,184.74 | 10,566.15 | 12.7% |
| 4.9 | SALES UNIT RATE | \$/m³ | 0.2415 | 0.2238 | 0.0177 | 7.9% | 0.2339 | 0.2163 | 0.0177 | 8.2% |
| 4.10 | T-SERVICE UNIT RATE | \$/m³ | 0.1642 | 0.1465 | 0.0177 | 12.1% | 0.1566 | 0.1390 | 0.0177 | 12.7% |
| 4.11 | SALES UNIT RATE | \$/GJ | 6.2863 | 5.8251 | 0.4612 | 7.9% | 6.0884 | 5.6287 | 0.4597 | 8.2% |
| 4.12 | T-SERVICE UNIT RATE | \$/GJ | 4.2746 | 3.8137 | 0.4609 | 12.1% | 4.0767 | 3.6172 | 0.4595 | 12.7% |

(A) EB-2020-0095 vs (B) EB-2020-0077 + ICM

| Item <u>No.</u> | | Col. 1 | Col. 2 | Col. 3 | Col. 4 | Col. 5 | Col. 6 | Col. 7 | Col. 8 |
|--------------------|----|----------|----------------|--------------|----------|---------------------------------------|-----------|-----------|--------|
| | | Rate 110 | - Small Ind. I | Firm - 50% l | Rate 110 | Rate 110 - Average Ind. Firm - 50% LF | | | |
| | | (A) | (B) | CHANG | E | (A) | (B) | CHANGE | E |
| | | | | (A) - (B) | % | | | (A) - (B) | % |
| 5.1 VOLUME | m³ | 598,568 | 598,568 | 0 | 0.0% | 9,976,121 | 9,976,121 | 0 | 0.0% |
| | ¢ | 7 054 00 | 7 000 40 | 400 70 | 4 70/ | 7 054 00 | 7 000 40 | 400 70 | 4 70/ |

| 5.2 | CUSTOMER CHG. | \$ | 7,351.92 | 7,229.16 | 122.76 | 1.7% | 7,351.92 | 7,229.16 | 122.76 | 1.7% |
|------|-----------------------|-------|------------|------------|--------|------|--------------|--------------|----------|------|
| 5.3 | DISTRIBUTION CHG. | \$ | 14,331.07 | 14,253.25 | 77.82 | 0.5% | 234,888.16 | 233,662.02 | 1,226.13 | 0.5% |
| 5.4 | LOAD BALANCING | \$ | 28,799.32 | 28,790.26 | 9.06 | 0.0% | 479,988.15 | 479,837.02 | 151.13 | 0.0% |
| 5.5 | SALES COMMDTY | \$ | 46,240.42 | 46,236.00 | 4.42 | 0.0% | 770,672.79 | 770,599.25 | 73.54 | 0.0% |
| 5.6 | FEDERAL CARBON CHARGE | \$ | 35,135.94 | 35,135.94 | 0.00 | 0.0% | 585,598.30 | 585,598.30 | 0.00 | 0.0% |
| 5.7 | TOTAL SALES | \$ | 131,858.68 | 131,644.61 | 214.07 | 0.2% | 2,078,499.32 | 2,076,925.76 | 1,573.57 | 0.1% |
| 5.8 | TOTAL T-SERVICE | \$ | 85,618.26 | 85,408.61 | 209.65 | 0.2% | 1,307,826.53 | 1,306,326.51 | 1,500.03 | 0.1% |
| 5.9 | SALES UNIT RATE | \$/m³ | 0.2203 | 0.2199 | 0.0004 | 0.2% | 0.2083 | 0.2082 | 0.0002 | 0.1% |
| 5.10 | T-SERVICE UNIT RATE | \$/m³ | 0.1430 | 0.1427 | 0.0004 | 0.2% | 0.1311 | 0.1309 | 0.0002 | 0.1% |
| 5.11 | | \$/GJ | 5.7337 | 5.7244 | 0.0093 | 0.2% | 5.4229 | 5.4188 | 0.0041 | 0.1% |
| 5.12 | | \$/GJ | 3.7230 | 3.7139 | 0.0091 | 0.2% | 3.4122 | 3.4083 | 0.0039 | 0.1% |

Rate 110 - Average Ind. Firm - 75% LF

Rate 115 - Large Ind. Firm - 80% LF

| | | | (A) | (B) | CHANGE | | (A) | (B) | CHANGE | |
|------|-----------------------|-------|--------------|--------------|-----------|------|---------------|---------------|-------------|-------|
| | | _ | | | (A) - (B) | % | | | (A) - (B) | % |
| 6.1 | VOLUME | m³ | 9,976,120 | 9,976,120 | 0 | 0.0% | 69,832,850 | 69,832,850 | 0 | 0.0% |
| 6.2 | CUSTOMER CHG. | \$ | 7,351.92 | 7,229.16 | 122.76 | 1.7% | 7,792.32 | 7,662.36 | 129.96 | 1.7% |
| 6.3 | DISTRIBUTION CHG. | \$ | 185,734.26 | 185,321.03 | 413.23 | 0.2% | 971,126.30 | 975,698.44 | (4,572.14) | -0.5% |
| 6.4 | LOAD BALANCING | \$ | 479,988.11 | 479,837.00 | 151.11 | 0.0% | 3,253,855.73 | 3,253,288.31 | 567.42 | 0.0% |
| 6.5 | SALES COMMDTY | \$ | 770,672.71 | 770,599.17 | 73.54 | 0.0% | 5,363,914.16 | 5,394,195.00 | (30,280.84) | -0.6% |
| 6.6 | FEDERAL CARBON CHARGE | \$ | 585,598.24 | 585,598.24 | 0.00 | 0.0% | 4,099,188.30 | 4,099,188.30 | 0.00 | 0.0% |
| 6.7 | TOTAL SALES | \$ | 2,029,345.24 | 2,028,584.61 | 760.63 | 0.0% | 13,695,876.81 | 13,730,032.40 | (34,155.59) | -0.2% |
| 6.8 | TOTAL T-SERVICE | \$ | 1,258,672.53 | 1,257,985.44 | 687.09 | 0.1% | 8,331,962.65 | 8,335,837.40 | (3,874.76) | 0.0% |
| 6.9 | SALES UNIT RATE | \$/m³ | 0.2034 | 0.2033 | 0.0001 | 0.0% | 0.1961 | 0.1966 | (0.0005) | -0.2% |
| 6.10 | T-SERVICE UNIT RATE | \$/m³ | 0.1262 | 0.1261 | 0.0001 | 0.1% | 0.1193 | 0.1194 | (0.0001) | 0.0% |
| 6.11 | SALES UNIT RATE | \$/GJ | 5.2946 | 5.2927 | 0.0020 | 0.0% | 5.1047 | 5.1175 | (0.0127) | -0.2% |
| 6.12 | T-SERVICE UNIT RATE | \$/GJ | 3.2839 | 3.2821 | 0.0018 | 0.1% | 3.1055 | 3.1069 | (0.0014) | 0.0% |

| ltem <u>No.</u> | | | Col. 1 | Col. 2 | Col. 3 | Col. 4 | Col. 5 | Col. 6 | Col. 7 | Col. 8 |
|--------------------|-----------------------|-------|------------|---------------|-----------|--------|--------------|------------------|-----------|--------|
| | | | Rat | e 135 - Seaso | onal Firm | | Rate 170 | - Average Ind. I | nterr 50% | LF |
| | | | (A) | (B) | CHANG | ε | (A) | (B) | CHANGE | Ξ |
| | | | | | (A) - (B) | % | | | (A) - (B) | % |
| 7.1 | VOLUME | m³ | 598,567 | 598,567 | 0 | 0.0% | 9,976,121 | 9,976,121 | 0 | 0.0% |
| 7.2 | CUSTOMER CHG. | \$ | 1,450.08 | 1,426.08 | 24.00 | 1.7% | 3,502.32 | 3,444.00 | 58.32 | 1.7% |
| 7.3 | DISTRIBUTION CHG. | \$ | 11,030.27 | 10,839.27 | 191.00 | 1.8% | 77,934.91 | 78,927.34 | (992.43) | -1.3% |
| 7.4 | LOAD BALANCING | \$ | 22,290.67 | 22,288.21 | 2.46 | 0.0% | 359,166.56 | 359,017.29 | 149.27 | 0.0% |
| 7.5 | SALES COMMDTY | \$ | 46,283.99 | 46,278.84 | 5.15 | 0.0% | 770,672.78 | 770,599.25 | 73.53 | 0.0% |
| 7.6 | FEDERAL CARBON CHARGE | \$ | 35,135.88 | 35,135.88 | 0.00 | 0.0% | 585,598.30 | 585,598.30 | 0.00 | 0.0% |
| 7.7 | TOTAL SALES | \$ | 116,190.89 | 115,968.28 | 222.62 | 0.2% | 1,796,874.87 | 1,797,586.18 | (711.31) | 0.0% |
| 7.8 | TOTAL T-SERVICE | \$ | 69,906.90 | 69,689.44 | 217.46 | 0.3% | 1,026,202.09 | 1,026,986.93 | (784.84) | -0.1% |
| 7.9 | SALES UNIT RATE | \$/m³ | 0.1941 | 0.1937 | 0.0004 | 0.2% | 0.1801 | 0.1802 | (0.0001) | 0.0% |
| 7.10 | T-SERVICE UNIT RATE | \$/m³ | 0.1168 | 0.1164 | 0.0004 | 0.3% | 0.1029 | 0.1029 | (0.0001) | -0.1% |
| 7.11 | SALES UNIT RATE | \$/GJ | 5.0524 | 5.0428 | 0.0097 | 0.2% | 4.6881 | 4.6900 | (0.0019) | 0.0% |
| 7.12 | T-SERVICE UNIT RATE | \$/GJ | 3.0398 | 3.0304 | 0.0095 | 0.3% | 2.6774 | 2.6795 | (0.0020) | -0.1% |

(A) EB-2020-0095 vs (B) EB-2020-0077 + ICM

Rate 170 - Average Ind. Interr. - 75% LF

Rate 170 - Large Ind. Interr. - 75% LF

| | | | (A) | (B) | CHANG | Ε | (A) | (B) | CHANGE | E |
|------|-----------------------|-------|--------------|--------------|------------|-------|---------------|---------------|------------|-------|
| | | - | | | (A) - (B) | % | | | (A) - (B) | % |
| 8.1 | VOLUME | m³ | 9,976,120 | 9,976,120 | 0 | 0.0% | 69,832,850 | 69,832,850 | 0 | 0.0% |
| 8.2 | CUSTOMER CHG. | \$ | 3,502.32 | 3,444.00 | 58.32 | 1.7% | 3,502.32 | 3,444.00 | 58.32 | 1.7% |
| 8.3 | DISTRIBUTION CHG. | \$ | 70,402.23 | 71,541.76 | (1,139.53) | -1.6% | 375,277.06 | 383,427.03 | (8,149.96) | -2.1% |
| 8.4 | LOAD BALANCING | \$ | 359,166.53 | 359,017.26 | 149.26 | 0.0% | 2,514,166.06 | 2,513,121.20 | 1,044.85 | 0.0% |
| 8.5 | SALES COMMDTY | \$ | 770,672.70 | 770,599.17 | 73.53 | 0.0% | 5,394,709.68 | 5,394,194.93 | 514.75 | 0.0% |
| 8.6 | FEDERAL CARBON CHARGE | \$ | 585,598.24 | 585,598.24 | 0.00 | 0.0% | 4,099,188.30 | 4,099,188.30 | 0.00 | 0.0% |
| 8.7 | TOTAL SALES | \$ | 1,789,342.02 | 1,790,200.44 | (858.41) | 0.0% | 12,386,843.41 | 12,393,375.45 | (6,532.04) | -0.1% |
| 8.8 | TOTAL T-SERVICE | \$ | 1,018,669.32 | 1,019,601.27 | (931.94) | -0.1% | 6,992,133.74 | 6,999,180.52 | (7,046.79) | -0.1% |
| 8.9 | SALES UNIT RATE | \$/m³ | 0.1794 | 0.1794 | (0.0001) | 0.0% | 0.1774 | 0.1775 | (0.0001) | -0.1% |
| 8.1 | T-SERVICE UNIT RATE | \$/m³ | 0.1021 | 0.1022 | (0.0001) | -0.1% | 0.1001 | 0.1002 | (0.0001) | -0.1% |
| 8.11 | SALES UNIT RATE | \$/GJ | 4.6685 | 4.6707 | (0.0022) | 0.0% | 4.6168 | 4.6193 | (0.0024) | -0.1% |
| 8.12 | T-SERVICE UNIT RATE | \$/GJ | 2.6578 | 2.6602 | (0.0024) | -0.1% | 2.6061 | 2.6087 | (0.0026) | -0.1% |

(A) EB-2020-0095 vs (B) EB-2020-0077 + ICM

| No. | | | Col. 1 | Col. 2 | Col. 3 | Col. 4 | Col. 5 | Col. 6 | Col. 7 | Col. 8 |
|------|-----------------------|-------|--------|--------------|-----------|--------|----------|--------------|-------------|--------|
| | | | Неа | ating & Wate | er Htg. | | Heating, | Water Htg. 8 | & Other Use | S |
| | | | (A) | (B) | CHANG | E | (A) | (B) | CHANG | E |
| | | | | | (A) - (B) | % | | | (A) - (B) | % |
| 1.1 | VOLUME | m³ | 3,064 | 3,064 | 0 | 0.0% | 4,691 | 4,691 | 0 | 0.0% |
| 1.2 | CUSTOMER CHG. | \$ | 261.96 | 257.76 | 4.20 | 1.6% | 261.96 | 257.76 | 4.20 | 1.6% |
| 1.3 | DISTRIBUTION CHG. | \$ | 261.73 | 264.75 | (3.02) | -1.1% | 394.66 | 399.22 | (4.56) | -1.1% |
| 1.4 | LOAD BALANCING | §\$ | 179.21 | 179.05 | 0.16 | 0.1% | 274.37 | 274.10 | 0.27 | 0.1% |
| 1.5 | SALES COMMDTY | \$ | 237.81 | 237.75 | 0.06 | 0.0% | 364.09 | 364.02 | 0.07 | 0.0% |
| 1.6 | FEDERAL CARBON CHARGE | \$ | 0.00 | 0.00 | 0.00 | 0.0% | 0.00 | 0.00 | 0.00 | 0.0% |
| 1.7 | TOTAL SALES | \$ | 940.72 | 939.31 | 1.41 | 0.1% | 1,295.08 | 1,295.10 | (0.02) | 0.0% |
| 1.8 | TOTAL T-SERVICE | \$ | 702.91 | 701.56 | 1.35 | 0.2% | 931.00 | 931.08 | (0.09) | 0.0% |
| 1.9 | SALES UNIT RATE | \$/m³ | 0.3070 | 0.3066 | 0.0005 | 0.1% | 0.2761 | 0.2761 | (0.0000) | 0.0% |
| 1.10 | T-SERVICE UNIT RATE | \$/m³ | 0.2294 | 0.2290 | 0.0004 | 0.2% | 0.1985 | 0.1985 | (0.0000) | 0.0% |
| 1.11 | SALES UNIT RATE | \$/GJ | 7.9912 | 7.9793 | 0.0119 | 0.1% | 7.1858 | 7.1859 | (0.0001) | 0.0% |
| 1.12 | T-SERVICE UNIT RATE | \$/GJ | 5.9711 | 5.9596 | 0.0114 | 0.2% | 5.1657 | 5.1661 | (0.0005) | 0.0% |

Heating Only

Heating & Water Htg.

| | | | (A) | (B) | CHANG | E | (A) | (B) | CHANG | E |
|------|-----------------------|-------|--------|--------|-----------|-------|--------|--------|-----------|-------|
| | | | | | (A) - (B) | % | | | (A) - (B) | % |
| 2.1 | VOLUME | m³ | 1,955 | 1,955 | 0 | 0.0% | 2,005 | 2,005 | 0 | 0.0% |
| 2.2 | CUSTOMER CHG. | \$ | 261.96 | 257.76 | 4.20 | 1.6% | 261.96 | 257.76 | 4.20 | 1.6% |
| 2.3 | DISTRIBUTION CHG. | \$ | 167.86 | 169.80 | (1.93) | -1.1% | 174.65 | 176.69 | (2.04) | -1.2% |
| 2.4 | LOAD BALANCING | §\$ | 114.35 | 114.24 | 0.11 | 0.1% | 117.27 | 117.16 | 0.11 | 0.1% |
| 2.5 | SALES COMMDTY | \$ | 151.74 | 151.70 | 0.04 | 0.0% | 155.62 | 155.58 | 0.04 | 0.0% |
| 2.6 | FEDERAL CARBON CHARGE | \$ | 0.00 | 0.00 | 0.00 | 0.0% | 0.00 | 0.00 | 0.00 | 0.0% |
| 2.7 | TOTAL SALES | \$ | 695.90 | 693.50 | 2.41 | 0.3% | 709.49 | 707.19 | 2.30 | 0.3% |
| 2.8 | TOTAL T-SERVICE | \$ | 544.17 | 541.80 | 2.37 | 0.4% | 553.88 | 551.61 | 2.27 | 0.4% |
| 2.9 | SALES UNIT RATE | \$/m³ | 0.3560 | 0.3547 | 0.0012 | 0.3% | 0.3539 | 0.3527 | 0.0011 | 0.3% |
| 2.10 | T-SERVICE UNIT RATE | \$/m³ | 0.2783 | 0.2771 | 0.0012 | 0.4% | 0.2762 | 0.2751 | 0.0011 | 0.4% |
| 2.11 | SALES UNIT RATE | \$/GJ | 9.2650 | 9.2329 | 0.0321 | 0.3% | 9.2104 | 9.1805 | 0.0299 | 0.3% |
| 2.12 | T-SERVICE UNIT RATE | \$/GJ | 7.2448 | 7.2133 | 0.0316 | 0.4% | 7.1902 | 7.1608 | 0.0294 | 0.4% |

|--|

Item

(A) EB-2020-0095 vs (B) EB-2020-0077 + ICM

| ltem <u>No.</u> | | | Col. 1 | Col. 2 | Col. 3 | Col. 4 | Col. 5 | Col. 6 | Col. 7 | Col. 8 |
|--------------------|-----------------------|-------|----------|---------------|------------|--------|---------|--------------|-----------|--------|
| | | | Heating | , Pool Htg. & | Other Uses | i | Ge | neral & Wate | er Htg. | |
| | | | (A) | (B) | CHANG | E | (A) | (B) | CHANG | ε |
| | | | | | (A) - (B) | % | | | (A) - (B) | % |
| 3.1 | VOLUME | m³ | 5,048 | 5,048 | 0 | 0.0% | 1,081 | 1,081 | 0 | 0.0% |
| 3.2 | CUSTOMER CHG. | \$ | 261.96 | 257.76 | 4.20 | 1.6% | 261.96 | 257.76 | 4.20 | 1.6% |
| 3.3 | DISTRIBUTION CHG. | \$ | 424.44 | 429.36 | (4.92) | -1.1% | 98.53 | 99.64 | (1.11) | -1.1% |
| 3.4 | LOAD BALANCING | §\$ | 295.26 | 294.99 | 0.27 | 0.1% | 63.23 | 63.17 | 0.06 | 0.1% |
| 3.5 | SALES COMMDTY | \$ | 391.80 | 391.74 | 0.06 | 0.0% | 83.90 | 83.88 | 0.02 | 0.0% |
| | FEDERAL CARBON CHARGE | \$ | 0.00 | 0.00 | 0.00 | 0.0% | 0.00 | 0.00 | 0.00 | 0.0% |
| 3.6 | TOTAL SALES | \$ | 1,373.45 | 1,373.85 | (0.40) | 0.0% | 507.62 | 504.45 | 3.17 | 0.6% |
| 3.7 | TOTAL T-SERVICE | \$ | 981.65 | 982.11 | (0.46) | 0.0% | 423.72 | 420.57 | 3.15 | 0.7% |
| 3.8 | SALES UNIT RATE | \$/m³ | 0.2721 | 0.2722 | (0.0001) | 0.0% | 0.4696 | 0.4666 | 0.0029 | 0.6% |
| 3.9 | T-SERVICE UNIT RATE | \$/m³ | 0.1945 | 0.1946 | (0.0001) | 0.0% | 0.3920 | 0.3891 | 0.0029 | 0.7% |
| 3.10 | SALES UNIT RATE | \$/GJ | 7.0817 | 7.0838 | (0.0021) | 0.0% | 12.2223 | 12.1460 | 0.0764 | 0.6% |
| 3.11 | T-SERVICE UNIT RATE | \$/GJ | 5.0615 | 5.0639 | (0.0024) | 0.0% | 10.2022 | 10.1263 | 0.0759 | 0.7% |
| | | | | | | | | | | |

| | | | Heating & Water Htg. | | | | | Heating & Water Htg. | | | | |
|-----|-----------------------|-------|----------------------|--------|-----------|-------|--------|----------------------|-----------|-------|--|--|
| | | | (A) | (B) | CHANG | E | (A) | (B) | CHANG | E | | |
| | | | | | (A) - (B) | % | | | (A) - (B) | % | | |
| 4.1 | VOLUME | m³ | 2,480 | 2,480 | 0 | 0.0% | 2,400 | 2,400 | 0 | 0.0% | | |
| 4.2 | CUSTOMER CHG. | \$ | 261.96 | 257.76 | 4.20 | 1.6% | 261.96 | 257.76 | 4.20 | 1.6% | | |
| 4.3 | DISTRIBUTION CHG. | \$ | 213.69 | 216.16 | (2.48) | -1.1% | 206.85 | 209.24 | (2.40) | -1.1% | | |
| 4.4 | LOAD BALANCING | §\$ | 145.05 | 144.91 | 0.14 | 0.1% | 140.37 | 140.23 | 0.14 | 0.1% | | |
| 4.5 | SALES COMMDTY | \$ | 192.48 | 192.45 | 0.03 | 0.0% | 186.27 | 186.23 | 0.04 | 0.0% | | |
| 4.6 | FEDERAL CARBON CHARGE | \$ | 0.00 | 0.00 | 0.00 | 0.0% | 0.00 | 0.00 | 0.00 | 0.0% | | |
| 4.7 | TOTAL SALES | \$ | 813.18 | 811.28 | 1.90 | 0.2% | 795.45 | 793.46 | 1.99 | 0.3% | | |
| 4.8 | TOTAL T-SERVICE | \$ | 620.70 | 618.83 | 1.87 | 0.3% | 609.18 | 607.23 | 1.95 | 0.3% | | |
| 4.9 | SALES UNIT RATE | \$/m³ | 0.3279 | 0.3271 | 0.0008 | 0.2% | 0.3314 | 0.3306 | 0.0008 | 0.3% | | |

| 4.10 | T-SERVICE UNIT RATE | \$/m³ | 0.2503 | 0.2495 | 0.0008 | 0.3% | 0.2538 | 0.2530 | 0.0008 | 0.3% |
|------|---------------------|-------|--------|--------|--------|------|--------|--------|--------|------|
| 4.11 | SALES UNIT RATE | \$/GJ | 8.5345 | 8.5146 | 0.0199 | 0.2% | 8.6267 | 8.6051 | 0.0216 | 0.3% |
| 4.12 | T-SERVICE UNIT RATE | \$/GJ | 6.5144 | 6.4948 | 0.0196 | 0.3% | 6.6066 | 6.5855 | 0.0211 | 0.3% |

ANNUAL BILL COMPARISON - COMMERCIAL & INDUSTRIAL CUSTOMERS INCLUDING FEDERAL CARBON PRICING IMPACTS FOR OBPS PARTICIPANTS AND RIDER K BILL 32

(A) EB-2020-0095 vs (B) EB-2020-0077 + ICM

| ltem <u>No.</u> | | | Col. 1 | Col. 2 | Col. 3 | Col. 4 | Col. 5 | Col. 6 | Col. 7 | Col. 8 |
|--------------------|-----------------------|-------|----------|----------------|-------------|--------|------------|-------------|------------|--------|
| | | | Commer | cial Heating 8 | & Other Use | S | Com. Htg., | Air Cond'ng | & Other Us | es |
| | | | (A) | (B) | CHANG | E | (A) | (B) | CHANG | E |
| | | | | | (A) - (B) | % | | | (A) - (B) | % |
| 1.1 | VOLUME | m³ | 22,606 | 22,606 | 0 | 0.0% | 29,278 | 29,278 | 0 | 0.0% |
| 1.2 | CUSTOMER CHG. | \$ | 886.68 | 872.16 | 14.52 | 1.7% | 886.68 | 872.16 | 14.52 | 1.7% |
| 1.3 | DISTRIBUTION CHG. | \$ | 1,552.45 | 1,546.11 | 6.34 | 0.4% | 1,991.97 | 1,983.87 | 8.10 | 0.4% |
| 1.4 | LOAD BALANCING | §\$ | 1,301.83 | 1,300.61 | 1.22 | 0.1% | 1,686.05 | 1,684.44 | 1.61 | 0.1% |
| 1.5 | SALES COMMDTY | \$ | 1,759.56 | 1,759.19 | 0.37 | 0.0% | 2,278.88 | 2,278.40 | 0.48 | 0.0% |
| 1.6 | FEDERAL CARBON CHARGE | \$ | 0.00 | 0.00 | 0.00 | 0.0% | 0.00 | 0.00 | 0.00 | 0.0% |
| 1.7 | TOTAL SALES | \$ | 5,500.52 | 5,478.07 | 22.45 | 0.4% | 6,843.58 | 6,818.87 | 24.71 | 0.4% |
| 1.8 | TOTAL T-SERVICE | \$ | 3,740.96 | 3,718.88 | 22.08 | 0.6% | 4,564.70 | 4,540.47 | 24.23 | 0.5% |
| 1.9 | SALES UNIT RATE | \$/m³ | 0.2433 | 0.2423 | 0.0010 | 0.4% | 0.2337 | 0.2329 | 0.0008 | 0.4% |
| 1.10 | T-SERVICE UNIT RATE | \$/m³ | 0.1655 | 0.1645 | 0.0010 | 0.6% | 0.1559 | 0.1551 | 0.0008 | 0.5% |
| 1.11 | SALES UNIT RATE | \$/GJ | 6.3332 | 6.3073 | 0.0258 | 0.4% | 6.0839 | 6.0620 | 0.0220 | 0.4% |
| 1.12 | T-SERVICE UNIT RATE | \$/GJ | 4.3073 | 4.2818 | 0.0254 | 0.6% | 4.0580 | 4.0365 | 0.0215 | 0.5% |

Medium Commercial Customer

Large Commercial Customer

| | | | (A) | (B) | CHANG | E | (A) | (B) | CHANG | Ε |
|------|-----------------------|-------|-----------|-----------|-----------|------|-----------|-----------|-----------|------|
| | | | | | (A) - (B) | % | | | (A) - (B) | % |
| 2.1 | VOLUME | m³ | 169,563 | 169,563 | 0 | 0.0% | 339,125 | 339,125 | 0 | 0.0% |
| 2.2 | CUSTOMER CHG. | \$ | 886.68 | 872.16 | 14.52 | 1.7% | 886.68 | 872.16 | 14.52 | 1.7% |
| 2.3 | DISTRIBUTION CHG. | \$ | 8,375.44 | 8,351.89 | 23.56 | 0.3% | 15,343.91 | 15,307.20 | 36.71 | 0.2% |
| 2.4 | LOAD BALANCING | §\$ | 9,764.73 | 9,755.56 | 9.17 | 0.1% | 19,529.40 | 19,511.02 | 18.38 | 0.1% |
| 2.5 | SALES COMMDTY | \$ | 13,198.09 | 13,195.16 | 2.93 | 0.0% | 26,396.11 | 26,390.28 | 5.83 | 0.0% |
| 2.6 | FEDERAL CARBON CHARGE | \$ | 0.00 | 0.00 | 0.00 | 0.0% | 0.00 | 0.00 | 0.00 | 0.0% |
| 2.7 | TOTAL SALES | \$ | 32,224.95 | 32,174.77 | 50.18 | 0.2% | 62,156.10 | 62,080.66 | 75.44 | 0.1% |
| 2.8 | TOTAL T-SERVICE | \$ | 19,026.85 | 18,979.61 | 47.25 | 0.2% | 35,759.99 | 35,690.38 | 69.61 | 0.2% |
| 2.9 | SALES UNIT RATE | \$/m³ | 0.1900 | 0.1898 | 0.0003 | 0.2% | 0.1833 | 0.1831 | 0.0002 | 0.1% |
| 2.10 | T-SERVICE UNIT RATE | \$/m³ | 0.1122 | 0.1119 | 0.0003 | 0.2% | 0.1054 | 0.1052 | 0.0002 | 0.2% |
| 2.11 | SALES UNIT RATE | \$/GJ | 4.9466 | 4.9389 | 0.0077 | 0.2% | 4.7705 | 4.7647 | 0.0058 | 0.1% |
| 2.12 | T-SERVICE UNIT RATE | \$/GJ | 2.9206 | 2.9134 | 0.0073 | 0.2% | 2.7446 | 2.7393 | 0.0053 | 0.2% |

Large Industrial Customer

ANNUAL BILL COMPARISON - COMMERCIAL & INDUSTRIAL CUSTOMERS

INCLUDING FEDERAL CARBON PRICING IMPACTS FOR OBPS PARTICIPANTS AND RIDER K BILL 32

| ltem <u>No.</u> | - | | Col. 1 | Col. 2 | Col. 3 | Col. 4 | Col. 5 | Col. 6 | Col. 7 | Col. 8 |
|--------------------|-----------------------|-------|----------|---------------|-----------|--------|-----------|---------------|------------|--------|
| | | | Ind | lustrial Gene | ral Use | | Industr | ial Heating & | Other Uses | |
| | | | (A) | (B) | CHANG | E | (A) | (B) | CHANG | E |
| | | | | | (A) - (B) | % | | | (A) - (B) | % |
| 3.1 | VOLUME | m³ | 43,285 | 43,285 | 0 | 0.0% | 63,903 | 63,903 | 0 | 0.0% |
| 3.2 | CUSTOMER CHG. | \$ | 886.68 | 872.16 | 14.52 | 1.7% | 886.68 | 872.16 | 14.52 | 1.7% |
| 3.3 | DISTRIBUTION CHG. | \$ | 2,753.28 | 2,742.74 | 10.55 | 0.4% | 3,694.55 | 3,681.72 | 12.84 | 0.3% |
| 3.4 | LOAD BALANCING | § \$ | 2,492.68 | 2,490.33 | 2.35 | 0.1% | 3,680.02 | 3,676.57 | 3.45 | 0.1% |
| 3.5 | SALES COMMDTY | \$ | 3,369.13 | 3,368.39 | 0.74 | 0.0% | 4,973.95 | 4,972.85 | 1.10 | 0.0% |
| | FEDERAL CARBON CHARGE | \$ | 0.00 | 0.00 | 0.00 | 0.0% | 0.00 | 0.00 | 0.00 | 0.0% |
| 3.6 | TOTAL SALES | \$ | 9,501.77 | 9,473.62 | 28.16 | 0.3% | 13,235.21 | 13,203.30 | 31.91 | 0.2% |
| 3.7 | TOTAL T-SERVICE | \$ | 6,132.64 | 6,105.23 | 27.42 | 0.4% | 8,261.26 | 8,230.45 | 30.81 | 0.4% |
| 3.8 | SALES UNIT RATE | \$/m³ | 0.2195 | 0.2189 | 0.0007 | 0.3% | 0.2071 | 0.2066 | 0.0005 | 0.2% |
| 3.9 | T-SERVICE UNIT RATE | \$/m³ | 0.1417 | 0.1410 | 0.0006 | 0.4% | 0.1293 | 0.1288 | 0.0005 | 0.4% |
| 3.10 | SALES UNIT RATE | \$/GJ | 5.7136 | 5.6967 | 0.0169 | 0.3% | 5.3908 | 5.3778 | 0.0130 | 0.2% |
| 3.11 | T-SERVICE UNIT RATE | \$/GJ | 3.6877 | 3.6712 | 0.0165 | 0.4% | 3.3649 | 3.3523 | 0.0125 | 0.4% |

(A) EB-2020-0095 vs (B) EB-2020-0077 + ICM

| | | | | | | | _ | | | |
|-----|-----------------------|-------|-----------|-----------|-----------|------|-----------|-----------|-----------|------|
| | | | (A) | (B) | CHANGE | | (A) | (B) | CHANGE | |
| | | | • • | | (A) - (B) | % | | | (A) - (B) | % |
| 4.1 | VOLUME | m³ | 169,563 | 169,563 | 0 | 0.0% | 339,124 | 339,124 | 0 | 0.0% |
| 4.2 | CUSTOMER CHG. | \$ | 886.68 | 872.16 | 14.52 | 1.7% | 886.68 | 872.16 | 14.52 | 1.7% |
| 4.3 | DISTRIBUTION CHG. | \$ | 8,575.57 | 8,550.56 | 25.02 | 0.3% | 15,492.81 | 15,455.02 | 37.79 | 0.2% |
| 4.4 | LOAD BALANCING | §\$ | 9,764.73 | 9,755.54 | 9.19 | 0.1% | 19,529.34 | 19,510.99 | 18.35 | 0.1% |
| 4.5 | SALES COMMDTY | \$ | 13,198.09 | 13,195.18 | 2.91 | 0.0% | 26,396.03 | 26,390.23 | 5.80 | 0.0% |
| 4.6 | FEDERAL CARBON CHARGE | \$ | 0.00 | 0.00 | 0.00 | 0.0% | 0.00 | 0.00 | 0.00 | 0.0% |
| 4.7 | TOTAL SALES | \$ | 32,425.08 | 32,373.44 | 51.64 | 0.2% | 62,304.87 | 62,228.40 | 76.47 | 0.1% |
| 4.8 | TOTAL T-SERVICE | \$ | 19,226.98 | 19,178.26 | 48.73 | 0.3% | 35,908.84 | 35,838.17 | 70.66 | 0.2% |
| 4.9 | SALES UNIT RATE | \$/m³ | 0.1912 | 0.1909 | 0.0003 | 0.2% | 0.1837 | 0.1835 | 0.0002 | 0.1% |

Medium Industrial Customer

| 4.9 4.10 | T-SERVICE UNIT RATE | \$/m³ | 0.1912 | 0.1909 | 0.0003 | 0.2% | 0.1059 | 0.1635 | 0.0002 | 0.1% |
|-------------|---------------------|-------|--------|--------|--------|-------|--------|--------|--------|-------|
| | | φ | 011101 | 011101 | 0.0000 | 0.070 | 011000 | 011001 | 0.0002 | 0.270 |
| 4.11 | SALES UNIT RATE | \$/GJ | 4.9773 | 4.9694 | 0.0079 | 0.2% | 4.7820 | 4.7761 | 0.0059 | 0.1% |
| 4.12 | T-SERVICE UNIT RATE | \$/GJ | 2.9514 | 2.9439 | 0.0075 | 0.3% | 2.7560 | 2.7506 | 0.0054 | 0.2% |

(A) EB-2020-0095 vs (B) EB-2020-0077 + ICM

| Item | |
|------|--|
| No. | |

 Col. 1
 Col. 2
 Col. 3
 Col. 4
 Col. 5
 Col. 6
 Col. 7
 Col. 8

 Rate 100 - Small Commercial Firm
 Rate 100 - Average Commercial Firm

CHANGE CHANGE (A) (B) (A) **(B)** (A) - (B) % (A) - (B) % VOLUME m³ 339,188 339,188 0 0.0% 598,567 0 0.0% 1.1 598,567 CUSTOMER CHG. \$ 1,536.60 1,511.16 25.44 1.7% 1.2 1.7% 1,536.60 1,511.16 25.44 1.3 DISTRIBUTION CHG. \$ 14,104.68 13,879.70 224.99 1.6% 68,726.08 67,598.24 1,127.84 1.7% LOAD BALANCING \$ 19,534.94 19,514.65 20.30 34,473.43 34,437.62 0.1% 1.4 0.1% 35.81 SALES COMMDTY \$ 26,401.07 26,395.19 46,590.11 46,579.75 0.0% 5.88 0.0% 10.36 1.5 \$ FEDERAL CARBON CHARGE 0.00 0.00 0.00 0.0% 0.00 0.00 0.00 0.0% 1.6 \$ 1.7 TOTAL SALES 61,577.29 61,300.70 276.60 0.5% 151,326.22 150,126.77 1,199.45 0.8% TOTAL T-SERVICE \$ 35,176.23 34,905.51 270.72 0.8% 104,736.11 103,547.02 1.8 1,189.09 1.1% 0.0008 SALES UNIT RATE \$/m³ 0.1807 0.5% 0.2528 0.2508 0.0020 0.8% 1.9 0.1815 **T-SERVICE UNIT RATE** \$/m³ 0.1037 0.1029 0.0008 0.8% 0.1750 0.1730 0.0020 1.10 1.1% SALES UNIT RATE \$/GJ 4.7252 4.7040 0.0212 0.5% 6.5803 6.5281 0.0522 0.8% 1.11 T-SERVICE UNIT RATE \$/GJ 2.6785 0.0208 4.5026 0.0517 1.12 2.6993 0.8% 4.5543 1.1%

Rate 100 - Large Industrial Firm

| | | | (A) | (B) | CHANGE | |
|------|-----------------------|-------|------------|------------|-----------|------|
| | | | | | (A) - (B) | % |
| 2.1 | VOLUME | m³ | 1,500,000 | 1,500,000 | 0 | 0.0% |
| 2.2 | CUSTOMER CHG. | \$ | 1,536.60 | 1,511.16 | 25.44 | 1.7% |
| 2.3 | DISTRIBUTION CHG. | \$ | 137,991.79 | 135,735.96 | 2,255.83 | 1.7% |
| 2.4 | LOAD BALANCING | \$ | 86,389.90 | 86,300.14 | 89.76 | 0.1% |
| 2.5 | SALES COMMDTY | \$ | 116,754.13 | 116,728.20 | 25.93 | 0.0% |
| 2.6 | FEDERAL CARBON CHARGE | \$ | 0.00 | 0.00 | 0.00 | 0.0% |
| 2.7 | TOTAL SALES | \$ | 342,672.41 | 340,275.46 | 2,396.96 | 0.7% |
| 2.8 | TOTAL T-SERVICE | \$ | 225,918.29 | 223,547.26 | 2,371.03 | 1.1% |
| 2.9 | SALES UNIT RATE | \$/m³ | 0.2284 | 0.2269 | 0.0016 | 0.7% |
| 2.10 | T-SERVICE UNIT RATE | \$/m³ | 0.1506 | 0.1490 | 0.0016 | 1.1% |
| 2.11 | SALES UNIT RATE | \$/GJ | 5.9461 | 5.9045 | 0.0416 | 0.7% |
| 2.12 | T-SERVICE UNIT RATE | \$/GJ | 3.9202 | 3.8790 | 0.0411 | 1.1% |

(A) EB-2020-0095 vs (B) EB-2020-0077 + ICM

ltem <u>No.</u>

| - | Col. 1 | Col. 2 | Col. 3 | Col. 4 | Col. 5 | Col. 6 | Col. 7 | Col. 8 |
|---|--------|--------|--------|--------|--------|--------|--------|--------|

Rate 145 - Small Commercial Interr.

Rate 145 - Average Commercial Interr.

| | | | (A) | (B) | CHANG | E | (A) | (B) | CHANG | θE |
|------|-----------------------|-------|-----------|-----------|-----------|-------|------------|-----------|-----------|-------|
| | | | | | (A) - (B) | % | | | (A) - (B) | % |
| 3.1 | VOLUME | m³ | 339,188 | 339,188 | 0 | 0.0% | 598,568 | 598,568 | 0 | 0.0% |
| 3.2 | CUSTOMER CHG. | \$ | 1,553.28 | 1,527.48 | 25.80 | 1.7% | 1,553.28 | 1,527.48 | 25.80 | 1.7% |
| 3.3 | DISTRIBUTION CHG. | \$ | 18,467.35 | 12,496.82 | 5,970.53 | 47.8% | 29,467.72 | 18,945.82 | 10,521.89 | 55.5% |
| 3.4 | LOAD BALANCING | \$ | 15,498.03 | 15,487.58 | 10.46 | 0.1% | 27,349.86 | 27,331.45 | 18.41 | 0.1% |
| 3.5 | SALES COMMDTY | \$ | 26,215.59 | 26,212.85 | 2.74 | 0.0% | 46,262.87 | 46,258.07 | 4.80 | 0.0% |
| 3.6 | FEDERAL CARBON CHARGE | \$ | 0.00 | 0.00 | 0.00 | 0.0% | 0.00 | 0.00 | 0.00 | 0.0% |
| 3.7 | TOTAL SALES | \$ | 61,734.25 | 55,724.72 | 6,009.53 | 10.8% | 104,633.73 | 94,062.82 | 10,570.91 | 11.2% |
| 3.8 | TOTAL T-SERVICE | \$ | 35,518.66 | 29,511.87 | 6,006.79 | 20.4% | 58,370.86 | 47,804.75 | 10,566.11 | 22.1% |
| 3.9 | SALES UNIT RATE | \$/m³ | 0.1820 | 0.1643 | 0.0177 | 10.8% | 0.1748 | 0.1571 | 0.0177 | 11.2% |
| 4.0 | T-SERVICE UNIT RATE | \$/m³ | 0.1047 | 0.0870 | 0.0177 | 20.4% | 0.0975 | 0.0799 | 0.0177 | 22.1% |
| 3.10 | SALES UNIT RATE | \$/GJ | 4.7373 | 4.2761 | 0.4612 | 10.8% | 4.5499 | 4.0902 | 0.4597 | 11.2% |
| 3.11 | T-SERVICE UNIT RATE | \$/GJ | 2.7256 | 2.2646 | 0.4609 | 20.4% | 2.5382 | 2.0787 | 0.4595 | 22.1% |

Rate 145 - Small Industrial Interr.

Rate 145 - Average Industrial Interr.

| | | | (A) | (B) | CHANC | θE | (A) | (B) | CHANC | θE |
|------|-----------------------|-------|-----------|-----------|-----------|-------|------------|-----------|-----------|-------|
| | | | | | (A) - (B) | % | | | (A) - (B) | % |
| 4.1 | VOLUME | m³ | 339,188 | 339,188 | 0 | 0.0% | 598,567 | 598,567 | 0 | 0.0% |
| 4.2 | CUSTOMER CHG. | \$ | 1,553.28 | 1,527.48 | 25.80 | 1.7% | 1,553.28 | 1,527.48 | 25.80 | 1.7% |
| 4.3 | DISTRIBUTION CHG. | \$ | 18,743.23 | 12,772.61 | 5,970.62 | 46.7% | 29,711.93 | 19,189.98 | 10,521.94 | 54.8% |
| 4.4 | LOAD BALANCING | \$ | 15,498.03 | 15,487.59 | 10.45 | 0.1% | 27,349.81 | 27,331.40 | 18.41 | 0.1% |
| 4.5 | SALES COMMDTY | \$ | 26,215.59 | 26,212.88 | 2.71 | 0.0% | 46,262.79 | 46,258.00 | 4.79 | 0.0% |
| 4.6 | FEDERAL CARBON CHARGE | \$ | 0.00 | 0.00 | 0.00 | 0.0% | 0.00 | 0.00 | 0.00 | 0.0% |
| 4.7 | TOTAL SALES | \$ | 62,010.13 | 56,000.55 | 6,009.58 | 10.7% | 104,877.81 | 94,306.86 | 10,570.95 | 11.2% |
| 4.8 | TOTAL T-SERVICE | \$ | 35,794.54 | 29,787.67 | 6,006.87 | 20.2% | 58,615.01 | 48,048.86 | 10,566.15 | 22.0% |
| 4.9 | SALES UNIT RATE | \$/m³ | 0.1828 | 0.1651 | 0.0177 | 10.7% | 0.1752 | 0.1576 | 0.0177 | 11.2% |
| 1 10 | T-SERVICE UNIT RATE | \$/m3 | 0 1055 | 0 0878 | 0.0177 | 20.2% | 0 0979 | 0 0803 | 0.0177 | 22 0% |

| 4.10 | I-SERVICE UNIT RATE | \$/m³ | 0.1055 | 0.0878 | 0.0177 | 20.2% | 0.0979 | 0.0803 | 0.0177 | 22.0% |
|------|---------------------|-------|--------|--------|--------|-------|--------|--------|--------|-------|
| 4.11 | SALES UNIT RATE | \$/GJ | 4.7584 | 4.2973 | 0.4612 | 10.7% | 4.5605 | 4.1008 | 0.4597 | 11.2% |
| 4.12 | T-SERVICE UNIT RATE | \$/GJ | 2.7467 | 2.2858 | 0.4609 | 20.2% | 2.5488 | 2.0894 | 0.4595 | 22.0% |

(A) EB-2020-0095 vs (B) EB-2020-0077 + ICM

Item

No.

| Col. 1 | Col. 2 | Col. 3 | Col. 4 | Col. 5 | Col. 6 | Col. 7 | Col. 8 |
|--------|--------|--------|--------|--------|--------|--------|--------|

Rate 110 - Small Ind. Firm - 50% LF

Rate 110 - Average Ind. Firm - 50% LF

| | | | (A) | (B) | CHANG | F | (A) | (B) | CHANGE | |
|------|-----------------------|-------|-----------|-----------|--------------|----------|--------------|--------------|-----------|------|
| | | | (^) | (6) | (A) - (B) | <u> </u> | (~) | (6) | (A) - (B) | % |
| 5.1 | VOLUME | m³ | 598,568 | 598,568 | (A) (B) 0 | 0.0% | 9,976,121 | 9,976,121 | 0 | 0.0% |
| 5.2 | CUSTOMER CHG. | \$ | 7,351.92 | 7,229.16 | 122.76 | 1.7% | 7,351.92 | 7,229.16 | 122.76 | 1.7% |
| 5.3 | DISTRIBUTION CHG. | \$ | 14,331.07 | 14,253.25 | 77.82 | 0.5% | 234,888.16 | 233,662.02 | 1,226.13 | 0.5% |
| 5.4 | LOAD BALANCING | \$ | 28,799.32 | 28,790.26 | 9.06 | 0.0% | 479,988.15 | 479,837.02 | 151.13 | 0.0% |
| 5.5 | SALES COMMDTY | \$ | 46,240.42 | 46,236.00 | 4.42 | 0.0% | 770,672.79 | 770,599.25 | 73.54 | 0.0% |
| 5.6 | FEDERAL CARBON CHARGE | \$ | 0.00 | 0.00 | 0.00 | 0.0% | 0.00 | 0.00 | 0.00 | 0.0% |
| 5.7 | TOTAL SALES | \$ | 96,722.74 | 96,508.67 | 214.07 | 0.2% | 1,492,901.02 | 1,491,327.45 | 1,573.57 | 0.1% |
| 5.8 | TOTAL T-SERVICE | \$ | 50,482.32 | 50,272.67 | 209.65 | 0.4% | 722,228.23 | 720,728.20 | 1,500.03 | 0.2% |
| 5.9 | SALES UNIT RATE | \$/m³ | 0.1616 | 0.1612 | 0.0004 | 0.2% | 0.1496 | 0.1495 | 0.0002 | 0.1% |
| 5.10 | T-SERVICE UNIT RATE | \$/m³ | 0.0843 | 0.0840 | 0.0004 | 0.4% | 0.0724 | 0.0722 | 0.0002 | 0.2% |
| 5.11 | SALES UNIT RATE | \$/GJ | 4.2059 | 4.1966 | 0.0093 | 0.2% | 3.8950 | 3.8909 | 0.0041 | 0.1% |
| 5.12 | T-SERVICE UNIT RATE | \$/GJ | 2.1952 | 2.1861 | 0.0091 | 0.4% | 1.8843 | 1.8804 | 0.0039 | 0.2% |

Rate 110 - Average Ind. Firm - 75% LF

Rate 115 - Large Ind. Firm - 80% LF

| | | | (A) | (B) | CHANG | E | (A) | (B) | CHANGE | |
|------|-----------------------|-------|--------------|--------------|-----------|------|--------------|--------------|-------------|-------|
| | | _ | | | (A) - (B) | % | | | (A) - (B) | % |
| 6.1 | VOLUME | m³ | 9,976,120 | 9,976,120 | 0 | 0.0% | 69,832,850 | 69,832,850 | 0 | 0.0% |
| 6.2 | CUSTOMER CHG. | \$ | 7,351.92 | 7,229.16 | 122.76 | 1.7% | 7,792.32 | 7,662.36 | 129.96 | 1.7% |
| 6.3 | DISTRIBUTION CHG. | \$ | 185,734.26 | 185,321.03 | 413.23 | 0.2% | 971,126.30 | 975,698.44 | (4,572.14) | -0.5% |
| 6.4 | LOAD BALANCING | \$ | 479,988.11 | 479,837.00 | 151.11 | 0.0% | 3,253,855.73 | 3,253,288.31 | 567.42 | 0.0% |
| 6.5 | SALES COMMDTY | \$ | 770,672.71 | 770,599.17 | 73.54 | 0.0% | 5,363,914.16 | 5,394,195.00 | (30,280.84) | -0.6% |
| 6.6 | FEDERAL CARBON CHARGE | \$ | 0.00 | 0.00 | 0.00 | 0.0% | 0.00 | 0.00 | 0.00 | 0.0% |
| 6.7 | TOTAL SALES | \$ | 1,443,747.00 | 1,442,986.36 | 760.63 | 0.1% | 9,596,688.52 | 9,630,844.11 | (34,155.59) | -0.4% |
| 6.8 | TOTAL T-SERVICE | \$ | 673,074.29 | 672,387.19 | 687.09 | 0.1% | 4,232,774.35 | 4,236,649.11 | (3,874.76) | -0.1% |
| 6.9 | SALES UNIT RATE | \$/m³ | 0.1447 | 0.1446 | 0.0001 | 0.1% | 0.1374 | 0.1379 | (0.0005) | -0.4% |
| 6.10 | T-SERVICE UNIT RATE | \$/m³ | 0.0675 | 0.0674 | 0.0001 | 0.1% | 0.0606 | 0.0607 | (0.0001) | -0.1% |
| 6.11 | SALES UNIT RATE | \$/GJ | 3.7668 | 3.7648 | 0.0020 | 0.1% | 3.5769 | 3.5896 | (0.0127) | -0.4% |
| 6.12 | T-SERVICE UNIT RATE | \$/GJ | 1.7561 | 1.7543 | 0.0018 | 0.1% | 1.5776 | 1.5791 | (0.0014) | -0.1% |

(A) EB-2020-0095 vs (B) EB-2020-0077 + ICM

| ltem <u>No.</u> | - | | Col. 1 | Col. 2 | Col. 3 | Col. 4 | Col. 5 | Col. 6 | Col. 7 | Col. 8 |
|--------------------|-----------------------|-------|-----------|---------------|-----------|--------|--------------|------------------|-------------|--------|
| | | | Rate | e 135 - Seaso | nal Firm | | Rate 170 | - Average Ind. I | nterr 50% l | _F |
| | | | (A) | (B) | CHANG | Ε | (A) | (B) | CHANGE | E |
| | | | | | (A) - (B) | % | | | (A) - (B) | % |
| 7.1 | VOLUME | m³ | 598,567 | 598,567 | 0 | 0.0% | 9,976,121 | 9,976,121 | 0 | 0.0% |
| 7.2 | CUSTOMER CHG. | \$ | 1,450.08 | 1,426.08 | 24.00 | 1.7% | 3,502.32 | 3,444.00 | 58.32 | 1.7% |
| 7.3 | DISTRIBUTION CHG. | \$ | 11,030.27 | 10,839.27 | 191.00 | 1.8% | 77,934.91 | 78,927.34 | (992.43) | -1.3% |
| 7.4 | LOAD BALANCING | \$ | 22,290.67 | 22,288.21 | 2.46 | 0.0% | 359,166.56 | 359,017.29 | 149.27 | 0.0% |
| 7.5 | SALES COMMDTY | \$ | 46,283.99 | 46,278.84 | 5.15 | 0.0% | 770,672.78 | 770,599.25 | 73.53 | 0.0% |
| 7.6 | FEDERAL CARBON CHARGE | \$ | 0.00 | 0.00 | 0.00 | 0.0% | 0.00 | 0.00 | 0.00 | 0.0% |
| 7.7 | TOTAL SALES | \$ | 81,055.01 | 80,832.39 | 222.62 | 0.3% | 1,211,276.57 | 1,211,987.88 | (711.31) | -0.1% |
| 7.8 | TOTAL T-SERVICE | \$ | 34,771.02 | 34,553.55 | 217.46 | 0.6% | 440,603.79 | 441,388.63 | (784.84) | -0.2% |
| 7.9 | SALES UNIT RATE | \$/m³ | 0.1354 | 0.1350 | 0.0004 | 0.3% | 0.1214 | 0.1215 | (0.0001) | -0.1% |
| 7.10 | T-SERVICE UNIT RATE | \$/m³ | 0.0581 | 0.0577 | 0.0004 | 0.6% | 0.0442 | 0.0442 | (0.0001) | -0.2% |
| 7.11 | SALES UNIT RATE | \$/GJ | 3.5246 | 3.5149 | 0.0097 | 0.3% | 3.1603 | 3.1621 | (0.0019) | -0.1% |
| 7.12 | T-SERVICE UNIT RATE | \$/GJ | 1.5120 | 1.5025 | 0.0095 | 0.6% | 1.1496 | 1.1516 | (0.0020) | -0.1% |
| 1.12 | | φ, Ου | 1.0120 | 1.0020 | 0.0000 | 0.070 | 1.1450 | 1.1010 | (0.0020) | 0.270 |

Rate 170 - Average Ind. Interr. - 75% LF

Rate 170 - Large Ind. Interr. - 75% LF

| | | | (A) | (B) | CHANG | E | (A) | (B) | CHANGE | E |
|------|-----------------------|-------|--------------|--------------|------------|-------|--------------|--------------|------------|-------|
| | | _ | | | (A) - (B) | % | | | (A) - (B) | % |
| 8.1 | VOLUME | m³ | 9,976,120 | 9,976,120 | 0 | 0.0% | 69,832,850 | 69,832,850 | 0 | 0.0% |
| 8.2 | CUSTOMER CHG. | \$ | 3,502.32 | 3,444.00 | 58.32 | 1.7% | 3,502.32 | 3,444.00 | 58.32 | 1.7% |
| 8.3 | DISTRIBUTION CHG. | \$ | 70,402.23 | 71,541.76 | (1,139.53) | -1.6% | 375,277.06 | 383,427.03 | (8,149.96) | -2.1% |
| 8.4 | LOAD BALANCING | \$ | 359,166.53 | 359,017.26 | 149.26 | 0.0% | 2,514,166.06 | 2,513,121.20 | 1,044.85 | 0.0% |
| 8.5 | SALES COMMDTY | \$ | 770,672.70 | 770,599.17 | 73.53 | 0.0% | 5,394,709.68 | 5,394,194.93 | 514.75 | 0.0% |
| 8.6 | FEDERAL CARBON CHARGE | \$ | 0.00 | 0.00 | 0.00 | 0.0% | 0.00 | 0.00 | 0.00 | 0.0% |
| 8.7 | TOTAL SALES | \$ | 1,203,743.78 | 1,204,602.19 | (858.41) | -0.1% | 8,287,655.12 | 8,294,187.16 | (6,532.04) | -0.1% |
| 8.8 | TOTAL T-SERVICE | \$ | 433,071.08 | 434,003.02 | (931.94) | -0.2% | 2,892,945.44 | 2,899,992.23 | (7,046.79) | -0.2% |
| 8.9 | SALES UNIT RATE | \$/m³ | 0.1207 | 0.1207 | (0.0001) | -0.1% | 0.1187 | 0.1188 | (0.0001) | -0.1% |
| 8.1 | T-SERVICE UNIT RATE | \$/m³ | 0.0434 | 0.0435 | (0.0001) | -0.2% | 0.0414 | 0.0415 | (0.0001) | -0.2% |
| 8.11 | SALES UNIT RATE | \$/GJ | 3.1406 | 3.1429 | (0.0022) | -0.1% | 3.0890 | 3.0914 | (0.0024) | -0.1% |
| 8.12 | T-SERVICE UNIT RATE | \$/GJ | 1.1299 | 1.1323 | (0.0024) | -0.2% | 1.0783 | 1.0809 | (0.0026) | -0.2% |

Filed: 2020-10-06 Filed: 2020-0693 Filed: 2020-0693 EB-2020-0693 Exhibit D Tab 1 Rate Order Working Papers Schedule 4 Page 1 of 1

N/A

Intentionally Left Blank

EGD Rate Zone Derivation of 2021 Base Delivery Rates Effective January 1, 2021

Filed: 2020-06-30 EB-2020-0095 Exhibit D Tab 1 Rate Order Working Papers Schedule 5 Page 1 of 26

| Line No. | | Billing Units | Current Approved Forecast Usage (1) (10 ³ m ³) | Current Approved Revenue (2) (\$000's) | Current Approved Rates (3) (cents/m ³) | Price Cap Index 1.7% (4) (\$000's) | Price Cap Index % |
|-------------|------------------------------------|------------------|---|--|--|--|-------------------------|
| | | | (a) | (b) | (c) = (b)/(a) | (d) = (b) x 1.7% | (e) |
| | Rate 1 General Service | | | | | | |
| 1 | Customer Charge Delivery Charge | bills | 24,180,918 | 495,196 | 20.48 | 8,418 | |
| 2 | First 30 m ³ | 10³ m³ | 691,065 | 48,553 | 7.0259 | 825 | |
| 3 | Next 55 m ³ | 10³ m³ | 962,534 | 61,599 | 6.3997 | 1,047 | |
| 4 | Next 85 m ³ | 10³ m³ | 1,073,237 | 63,422 | 5.9094 | 1,078 | |
| 5 | Over 170 m ³ | 10³ m³ | 2,074,678 | 115,019 | 5.5439 | 1,955 | |
| 6 | Delivery charge | _ | 4,801,514 | 288,593 | - | 4,906 | 1.7% |
| 7 | Total Delivery | _ | 4,801,514 | 783,789 | - | 13,324 | 1.7% |
| 8 | Load Balancing | 10³ m³ | 4,750,232 | 14,894 | 0.3135 | 253 | |
| 9 | Transportation | 10³ m³ | 4,634,556 | 1,117 | 0.0241 | 19 | |
| 10 | Transportation Dawn | 10³ m³ | 82,881 | 7 | 0.0080 | 0 | |
| 11 | Gas Supply Commodity - System | 10³ m³ | 4,583,611 | 3,619 | 0.0790 | 62 | |
| 12 | Total Rate 1 | | 4,801,514 | 803,426 | - | 13,658 | 1.7% |

Notes:

(1) EB-2019-0194 (Draft Rate Order), Exhibit D, Tab 1, Rate Order Working Papers Schedule 5, Page 2 of 26, Col. i.

(2) Exhibit D, Tab 1, Rate Order, Working Papers, Schedule 7, Page 2, Col. (i).

(3) EB-2019-0194 (Draft Rate Order), Exhibit D, Tab 1, Rate Order Working Papers, Schedule 6, Page 1 - 3, Col. (a). Line 8 and Line 11 are adjusted to reflect 2020 QRAM changes.

EGD Rate Zone Derivation of 2021 Base Delivery Rates Effective January 1, 2021

Filed: 2020-06-30 EB-2020-0095 Exhibit D Tab 1 Rate Order Working Papers Schedule 5 Page 2 of 26

Filed: 2020-10-06 EB-2020-0095 Page 106 of 145

| Line No. | Particulars | Billing Units | Monthly Customer Charge Adjustment (\$000's) | Proposed Revenue (\$000's) | Average Use/LRAM Usage Adjustment (5) (10 ³ m ³) | Proposed Forecast Usage (10³ m³) | Proposed Rates (cents/m³) |
|-------------|------------------------------------|------------------|---|----------------------------------|---|--|---------------------------------|
| | | | (f) | (g) = (b+d+f) | (h) | (i) = (a+h) | (j)=(g)/(i) |
| | Rate 1 General Service | | | | | | |
| 1 | Customer Charge Delivery Charge | bills | - | 503,615 | - | 24,180,918 | 20.83 |
| 2 | First 30 m ³ | 10³ m³ | - | 49,379 | 19,930 | 710,995 | 6.9450 |
| 3 | Next 55 m ³ | 10³ m³ | - | 62,647 | 27,759 | 990,294 | 6.3261 |
| 4 | Next 85 m ³ | 10³ m³ | - | 64,500 | 30,952 | 1,104,189 | 5.8414 |
| 5 | Over 170 m ³ | 10³ m³ | - | 116,974 | 59,834 | 2,134,511 | 5.4801 |
| 6 | Delivery charge | _ | - | 293,499 | 138,476 | 4,939,989 | - |
| 7 | Total Delivery | - | - | 797,114 | 138,476 | 4,939,989 | - |
| 8 | Load Balancing | 10³ m³ | - | 15,147 | | 4,750,232 | 0.3189 |
| 9 | Transportation | 10³ m³ | - | 1,136 | - | 4,634,556 | 0.0245 |
| 10 | Transportation Dawn | 10³ m³ | - | 7 | - | 82,881 | 0.0082 |
| 11 | Gas Supply Commodity - System | 10³ m³ | - | 3,681 | - | 4,583,611 | 0.0803 |
| 12 | Total Rate 1 | _ | - | 817,084 | 138,476 | 4,939,989 | - |

<u>Note:</u> (5)

Exhibit D, Tab 1, Rate Order, Working Papers, Schedule 10, Page 1, Col. (c).

Filed: 2020-10-06 EB-2020-0095 Page 107 of 145

EGD Rate Zone Derivation of 2021 Base Delivery Rates Effective January 1, 2021

| Line No. | | 5 | Billing Units | Current Approved Forecast Usage (1) (10 ³ m ³) | Current Approved Revenue (2) (\$000's) | Current Approved Rates (3) (cents/m³) | Price Cap Index 1.7% (4) (\$000's) | Price Cap Index % |
|-------------|------------------------|-----------------------|--------------------------------|---|--|---|--|-------------------------|
| | | | | (a) | (b) | (c) = (b)/(a) | (d) = (b) x 1.7% | (e) |
| | Rate 6 Ge | eneral Service | | | | | | |
| 1 | Customer Delivery C | | bills | 2,010,770 | 144,124 | 71.68 | 2,450 | |
| 2 | First | 500 m ³ | 10³ m³ | 551,939 | 39,232 | 7.1081 | 667 | |
| 3 | Next | 1,050 m³ | 10³ m³ | 620,682 | 30,648 | 4.9378 | 521 | |
| 4 | Next | 4,500 m ³ | 10³ m³ | 1,098,200 | 37,537 | 3.4181 | 638 | |
| 5 | Next | 7,000 m ³ | 10³ m³ | 713,830 | 17,429 | 2.4416 | 296 | |
| 6 | Next | 15,250 m ³ | 10³ m³ | 648,621 | 13,023 | 2.0077 | 221 | |
| 7 | Over | 28,300 m ³ | 10³ m³ | 1,186,986 | 22,538 | 1.8988 | 383 | |
| 8 | Delivery cl | harge | _ | 4,820,257 | 160,408 | - | 2,727 | 1.7% |
| 9 | Total Deliv | very | _ | 4,820,257 | 304,531 | - | 5,177 | 1.7% |
| 10 | Load Bala | ncing | 10³ m³ | 4,829,758 | 14,231 | 0.2946 | 242 | |
| 11 | Transporta | - | 10 ³ m ³ | 3,620,680 | 872 | 0.0241 | 15 | |
| 12 | • | ation Dawn | 10 ³ m ³ | 895,132 | 72 | 0.0080 | 1 | |
| 13 | • | ly Commodity - System | 10 ³ m ³ | 3,121,315 | 3,146 | 0.1008 | 53 | |
| 14 | Total Rate | 9 6 | | 4,820,257 | 322,852 | - | 5,488 | 1.7% |

Notes:

(1) EB-2019-0194 (Draft Rate Order), Exhibit D, Tab 1, Rate Order Working Papers Schedule 5, Page 4 of 26, Col. i.

(2) Exhibit D, Tab 1, Rate Order, Working Papers, Schedule 7, Page 2, Col. (I).

(3) EB-2019-0194 (Draft Rate Order), Exhibit D, Tab 1, Rate Order Working Papers, Schedule 6, Page 1 - 3, Col. (a). Line 10 and Line 13 are adjusted to reflect 2020 QRAM changes.

EGD Rate Zone Derivation of 2021 Base Delivery Rates Effective January 1, 2021

Filed: 2020-06-30 EB-2020-0095 Exhibit D Tab 1 Rate Order Working Papers Schedule 5 Page 4 of 26

| Filed: | 2020-10-06 |
|--------|--------------|
| EB | -2020-0095 |
| Page | e 108 of 145 |

| Line No. | Particulars | | Billing Units | Monthly Customer Charge Adjustment (\$000's) | Proposed Revenue (\$000's) | Average Use/LRAM Usage Adjustment (5) (10 ³ m ³) | Proposed Forecast Usage (10³ m³) | Proposed Rates (cents/m³) |
|-------------|------------------------|-----------------------|--------------------------------|---|----------------------------------|---|--|---------------------------------|
| | | | | (f) | (g) = (b+d+f) | (h) | (i) = (a+h) | (j)=(g)/(i) |
| | Rate 6 Ge | neral Service | | | | | | |
| 1 | Customer Delivery C | | bills | | 146,574 | - | 2,010,770 | 72.89 |
| 2 | First | 500 m³ | 10³ m³ | | 39,899 | 5,365 | 557,303 | 7.1593 |
| 3 | Next | 1,050 m³ | 10³ m³ | | 31,169 | 6,033 | 626,715 | 4.9734 |
| 4 | Next | 4,500 m³ | 10³ m³ | | 38,175 | 10,675 | 1,108,874 | 3.4427 |
| 5 | Next | 7,000 m³ | 10³ m³ | | 17,725 | 6,938 | 720,768 | 2.4592 |
| 6 | Next | 15,250 m³ | 10³ m³ | | 13,244 | 6,305 | 654,926 | 2.0222 |
| 7 | Over | 28,300 m ³ | 10³ m³ _ | | 22,922 | 11,538 | 1,198,524 | 1.9125 |
| 8 | Delivery ch | narge | _ | - | 163,135 | 46,853 | 4,867,110 | - |
| 9 | Total Deliv | very | _ | 0 | 309,708 | 46,853 | 4,867,110 | - |
| 10 | Load Bala | ncing | 10 ³ m ³ | - | 14,473 | - | 4,829,758 | 0.2997 |
| 11 | Transporta | ation | 10³ m³ | - | 887 | - | 3,620,680 | 0.0245 |
| 12 | • | ation Dawn | 10³ m³ | - | 73 | - | 895,132 | 0.0082 |
| 13 | Gas Suppl | y Commodity - System | 10 ³ m ³ | - | 3,199 | - | 3,121,315 | 0.1025 |
| 14 | Total Rate | 6 | _ | 0 | 328,340 | 46,853 | - | - |

<u>Note:</u> (5)

Exhibit D, Tab 1, Rate Order, Working Papers, Schedule 10, Page 1, Col. (c).

Page 5 of 26

EGD Rate Zone Derivation of 2021 Base Delivery Rates Effective January 1, 2021

| Line No. | | Billing Units | Current Approved Forecast Usage (1) (10 ³ m ³) (a) | Current Approved Revenue (2) (\$000's) (b) | Current Approved Rates (3) (cents/m ³) (c) = (b)/(a) | Price Cap Index 1.7% (4) (\$000's) (d) = (b) x 1.7% | Price Cap Index % (e) |
|-------------|------------------------------------|--------------------------------|--|---|---|--|--------------------------------|
| | Rate 9 General Service | | (a) | (6) | (0) = (0)/(a) | $(0) = (0) \times 1.776$ | (6) |
| | | | | | | | |
| 1 | Customer Charge Delivery Charge | bills | - | - | 241.60 | - | 1.7% |
| 2 | First 20,000 m ³ | 10³ m³ | - | - | 11.5182 | - | 1.7% |
| 3 | Over 20,000 m ³ | 10³ m³ | - | - | 10.7813 | - | 1.7% |
| 4 | Delivery charge | _ | 0 | - | - | 0 | 0.0% |
| 5 | Total Delivery | _ | 0 | - | - | 0 | 0.0% |
| 6 | Load Balancing | 10³ m³ | - | - | 0.0201 | - | 1.7% |
| 7 | Transportation | 10³ m³ | - | - | 0.0241 | - | 1.7% |
| 8 | Transportation Dawn | 10³ m³ | - | - | 0.0080 | - | 1.7% |
| 9 | Gas Supply | 10 ³ m ³ | - | - | 0.0441 | - | 1.7% |
| 10 | Total Rate 9 | _ | 0 | 0 | - | 0 | 0.0% |

Notes:

(1) EB-2019-0194 (Draft Rate Order), Exhibit D, Tab 1, Rate Order Working Papers Schedule 5, Page 6 of 26, Col. i.

(2) Exhibit D, Tab 1, Rate Order, Working Papers, Schedule 7, Page 2, Col. (I).

(3) EB-2019-0194 (Draft Rate Order), Exhibit D, Tab 1, Rate Order Working Papers, Schedule 6, Page 1 - 3, Col. (a). Line 6 and Line 9 are adjusted to reflect 2020 QRAM changes.

Filed: 2020-06-30 EB-2020-0095 Exhibit D Tab 1 Rate Order

Working Papers Schedule 5

Page 6 of 26

EGD Rate Zone Derivation of 2021 Base Delivery Rates Effective January 1, 2021

| Particulars | Billing Units | Monthly Customer Charge Adjustment (\$000's) | Proposed Revenue (\$000's) | Average Use/LRAM Usage Adjustment (5) (10 ³ m ³) | Proposed Forecast Usage (10 ³ m ³) | Proposed Rates (cents/m³) |
|------------------------------------|--------------------------------|---|----------------------------------|---|---|---------------------------------|
| | | (f) | (g) = (b+d+f) | (h) | (i) = (a+h) | $(j) = (c) \times (1 + (e))$ |
| Rate 9 General Service | | | | | | |
| Customer Charge Delivery Charge | bills | - | | - | - | 245.71 |
| First 20,000 m ³ | 10³ m³ | - | - | - | - | 11.7140 |
| Over 20,000 m ³ | 10³ m³ | - | - | - | - | 10.9646 |
| Delivery charge | | 0 | | 0 0 | 0 | - |
| Total Delivery | _ | 0 | C | 0 | 0 | - |
| Load Balancing | 10³ m³ | - | | | - | 0.0204 |
| Transportation | 10³ m³ | - | - | - | - | 0.0245 |
| Transportation Dawn | 10³ m³ | - | - | - | - | 0.0081 |
| Gas Supply | 10 ³ m ³ | - | | - | - | 0.0449 |
| Total Rate 9 | _ | 0 | C | 0 | 0 | - |

Note:

Line No.

1

2

3 4

5

6

7 8

9

10

(5) Exhibit D, Tab 1, Rate Order, Working Papers, Schedule 10, Page 1, Col. (c).

Page 7 of 26

EGD Rate Zone Derivation of 2021 Base Delivery Rates Effective January 1, 2021

| Line No. | Particulars | Billing Units | Current Approved Forecast Usage (1) (10 ³ m ³) (a) | Current Approved Revenue (2) (\$000's) (b) | | Current Approved Rates (3) (cents/m ³) (c) = (b)/(a) | Price Cap Index 1.7% (4) (\$000's) (d) = (b) x 1.7% | Price Cap Index % (e) |
|-------------|----------------------------------|--------------------------------|--|---|---|---|--|--------------------------------|
| | Rate 100 General Service | | | | | | | |
| 1 | Customer Charge | bills | - | | - | 124.93 | - | 1.7% |
| 2 | Contract Demand | 10³ m³ | - | | - | 36.8618 | - | 1.7% |
| | Delivery Charge | | | | | | | |
| 3 | Per cubic metre of gas delivered | 10 ³ m ³ | - | | - | - | - | 1.7% |
| 4 | Delivery charge | _ | 0 | | 0 | - | - | 0.0% |
| 5 | Total Delivery | _ | 0 | | 0 | - | - | 0.0% |
| 6 | Load Balancing | 10³ m³ | - | | - | 0.3279 | - | 1.7% |
| 7 | Transportation | 10³ m³ | - | | - | 0.0241 | - | 1.7% |
| 8 | Transportation Dawn | 10³ m³ | - | | - | 0.0080 | - | 1.7% |
| 9 | Gas Supply | 10 ³ m ³ | - | | - | 0.1017 | - | 1.7% |
| 10 | Total Rate 100 | _ | 0 | (| 0 | - | - | 0.0% |

Notes:

(1) EB-2019-0194 (Draft Rate Order), Exhibit D, Tab 1, Rate Order Working Papers Schedule 5, Page 8 of 26, Col. i.

(2) Exhibit D, Tab 1, Rate Order, Working Papers, Schedule 7, Page 2, Col. (I).

(3) EB-2019-0194 (Draft Rate Order), Exhibit D, Tab 1, Rate Order Working Papers, Schedule 6, Page 1 - 3, Col. (a). Line 6 and Line 9 are adjusted to reflect 2020 QRAM changes.

Page 8 of 26

EGD Rate Zone Derivation of 2021 Base Delivery Rates Effective January 1, 2021

| Line No. | | Billing Units | Monthly Customer Charge Adjustment (\$000's) (f) | Proposed Revenue (\$000's) (g) = (b+d+f) | Average Us Usage Adjus (10³ n (h) | tment (5) | Proposed Forecast Usage (10 ³ m ³) (i) = (a+h) | Proposed Rates (cents/m ³) (j) = (c) x (1 + (e)) |
|-------------|----------------------------------|------------------|--|---|--|-----------|--|---|
| | Rate 100 General Service | | | | | | | |
| 1 | Customer Charge | bills | - | | - | - | - | 127.05 |
| 2 | Contract Demand | 10³ m³ | - | | - | - | - | 37.4885 |
| | Delivery Charge | | | | | | | |
| 3 | Per cubic metre of gas delivered | 10³ m³ | - | | - | - | - | 0.0000 |
| 4 | Delivery charge | _ | 0 | | 0 | 0 | 0 | - |
| 5 | Total Delivery | _ | 0 | | 0 | 0 | 0 | - |
| 6 | Load Balancing | 10³ m³ | - | | - | - | - | 0.3334 |
| 7 | Transportation | 10³ m³ | - | | - | - | - | 0.0245 |
| 8 | Transportation Dawn | 10³ m³ | - | | - | - | - | 0.0081 |
| 9 | Gas Supply | 10³ m³ | - | | - | - | - | 0.1034 |
| 10 | Total Rate 100 | _ | 0 | | 0 | 0 | 0 | - |

<u>Note:</u> (5)

Exhibit D, Tab 1, Rate Order, Working Papers, Schedule 11, Page 1, Col. (c)

Page 9 of 26

EGD Rate Zone Derivation of 2021 Base Delivery Rates Effective January 1, 2021

| Line No. | Particulars | Billing Units | Current Approved Forecast Usage (1) (10 ³ m ³) (a) | Current Approved Revenue (2) (\$000's) (b) | Current Approved Rates (3) (cents/m ³) (c) = (b)/(a) | Price Cap Index 1.7% (4) (\$000's) (d) = (b) x 1.7% | Price Cap Index % (e) |
|-------------|------------------------------------|------------------|--|---|---|--|--------------------------------|
| | Rate 110 Contract Service | | | | | | |
| 1 | Customer Charge | bills | 3,180 | 1,913 | 601.43 | 33 | 1.7% |
| 2 | Contract Demand Delivery Charge | 10³ m³ | 48,218 | 11,311 | 23.4585 | 192 | 1.7% |
| 3 | First 1,000,000 m ³ | 10³ m³ | 632,736 | 2,193 | 0.3466 | 37 | |
| 4 | Over 1,000,000 m ³ | 10³ m³ | 147,485 | 282 | 0.1913 | 5 | |
| 5 | Delivery charge | _ | 780,221 | 2,475 | - | 42 | 1.7% |
| 6 | Total Delivery | _ | 780,221 | 15,699 | - | 267 | 1.7% |
| 7 | Load Balancing | 10³ m³ | 789,036 | 513 | 0.0650 | 9 | |
| 8 | Transportation | 10³ m³ | 216,486 | 52 | 0.0241 | 1 | |
| 9 | Transportation Dawn | 10³ m³ | 474,890 | 38 | 0.0080 | 1 | |
| 10 | Gas Supply Commodity - System | 10³ m³ | 56,322 | 24 | 0.0434 | 0 | |
| 11 | Total Rate 110 | _ | 780,221 | 16,327 | - | 278 | 1.7% |

Notes:

(1) EB-2019-0194 (Draft Rate Order), Exhibit D, Tab 1, Rate Order Working Papers Schedule 5, Page 10 of 26, Col. i.

(2) Exhibit D, Tab 1, Rate Order, Working Papers, Schedule 7, Page 2, Col. (I).

(3) EB-2019-0194 (Draft Rate Order), Exhibit D, Tab 1, Rate Order Working Papers, Schedule 6, Page 1 - 3, Col. (a). Line 7 and Line 10 are adjusted to reflect 2020 QRAM changes.

Filed: 2020-06-30 Filed: 2020-10-06 EB-2020-0095 EB-2020-0095 Page 114 of 145 Exhibit D Tab 1 Rate Order Working Papers Schedule 5

Page 10 of 26

EGD Rate Zone Derivation of 2021 Base Delivery Rates Effective January 1, 2021

| Proposed | Average Use/LRAM | Proposed | Proposed |
|---------------|-------------------------------------|---|---|
| Revenue | Usage Adjustment (5) | Forecast Usage | Rates |
| (\$000's) | (10 ³ m ³) | (10 ³ m ³) | (cents/m ³) |
| (g) = (b+d+f) | (h) | (i) = (a+h) | (j)=(g)/(i) |
| 1,945 | | 3,180 | 611.66 |
| | (\$000's) (g) = (b+d+f) 1,945 | Revenue Usage Adjustment (5) (\$000's) (10³ m³) (g) = (b+d+f) (h) 1,945 - | Revenue Usage Adjustment (5) Forecast Usage (10 ³ m ³) (\$000's) (10 ³ m ³) (10 ³ m ³) (g) = (b+d+f) (h) (i) = (a+h) 1,945 - 3,180 |

| Line No. | | Billing Units | Customer Charge Adjustment (\$000's) | Proposed Revenue (\$000's) | Average Use/LRAM Usage Adjustment (5) (10 ³ m ³) | Proposed Forecast Usage (10³ m³) | Proposed Rates (cents/m³) |
|-------------|--------------------------------|------------------|--|----------------------------------|---|--|---------------------------------|
| | | | (f) | (g) = (b+d+f) | (h) | (i) = (a+h) | (j)=(g)/(i) |
| | Rate 110 Contract Service | | | | | | |
| 1 | Customer Charge | bills | - | 1,945 | - | 3,180 | 611.66 |
| 2 | Contract Demand | | - | 11,503 | - | 48,218 | 23.8573 |
| | Delivery Charge | | | | | | |
| 3 | First 1,000,000 m ³ | 10³ m³ | - | 2,230 | (2,472) | 630,264 | 0.3539 |
| 4 | Over 1,000,000 m ³ | 10³ m³ | - | 287 | (576) | 146,909 | 0.1953 |
| 5 | Delivery charge | | - | 2,517 | (3,048) | 777,173 | - |
| 6 | Total Delivery | _ | - | 15,966 | (3,048) | 777,173 | - |
| 7 | Load Balancing | 10³ m³ | - | 522 | - | 789,036 | 0.0661 |
| 8 | Transportation | 10³ m³ | - | 53 | - | 216,486 | 0.0245 |
| 9 | Transportation Dawn | 10³ m³ | - | 39 | - | 474,890 | 0.0082 |
| 10 | Gas Supply Commodity - System | 10³ m³ | - | 25 | - | 56,322 | 0.0441 |
| 11 | Total Rate 110 | | - | 16,604 | (3,048) | - | - |

Note: (5)

Exhibit D, Tab 1, Rate Order, Working Papers, Schedule 11, Page 1, Col. (c)

EGD Rate Zone Derivation of 2021 Base Delivery Rates Effective January 1, 2021

Page 11 of 26

| Line No. | | Billing Units | Current Approved Forecast Usage (1) (10 ³ m ³) | Current Approved Revenue (2) (\$000's) | Current Approved Rates (3) (cents/m ³) | Price Cap Index 1.7% (4) (\$000's) | Price Cap Index % |
|-------------|------------------------------------|--------------------------------|---|--|--|--|-------------------------|
| | | | (a) | (b) | (c) = (b)/(a) | (d) = (b) x 1.7% | (e) |
| | Rate 115 Contract Service | | | | | | |
| 1 | Customer Charge | bills | 324 | 207 | 637.53 | 4 | 1.7% |
| 2 | Contract Demand Delivery Charge | 10 ³ m ³ | 20,166 | 5,030 | 24.9432 | 86 | 1.7% |
| 3 | First 1,000,000 m ³ | 10³ m³ | 169,525 | (55) | (0.0322) | - | |
| 4 | Over 1,000,000 m ³ | 10 ³ m ³ | 369,148 | (491) | (0.1330) | - | |
| 5 | Delivery charge | _ | 538,673 | (546) | - | - | 0.0% |
| 6 | Total Delivery | _ | 538,673 | 4,691 | - | 89 | |
| 7 | Load Balancing | 10³ m³ | 542,831 | 129 | 0.0237 | 2 | 1.7% |
| 8 | Transportation | 10³ m³ | 11,292 | 3 | 0.0241 | 0 | 1.7% |
| 9 | Transportation Dawn | 10³ m³ | 362,012 | 29 | 0.0080 | 0 | 1.7% |
| 10 | Gas Supply Commodity - System | 10 ³ m ³ | - | - | 0 | - | |
| 11 | Total Rate 115 | | 538,673 | 4,851 | - | 92 | |

Notes:

(1) EB-2019-0194 (Draft Rate Order), Exhibit D, Tab 1, Rate Order Working Papers Schedule 5, Page 12 of 26, Col. i.

(2) Exhibit D, Tab 1, Rate Order, Working Papers, Schedule 7, Page 2, Col. (I).

(3) EB-2019-0194 (Draft Rate Order), Exhibit D, Tab 1, Rate Order Working Papers, Schedule 6, Page 1 - 3, Col. (a). Line 7 and Line 10 are adjusted to reflect 2020 QRAM changes.

EGD Rate Zone Derivation of 2021 Base Delivery Rates Effective January 1, 2021

Filed: 2020-10-06 Filed: 2020-06-30 EB-2020-0095 EB-2020-0095 Page 116 of 145 Exhibit D Tab 1 Rate Order Working Papers Schedule 5 Page 12 of 26

Monthly **Customer Charge** Proposed Average Use/LRAM Proposed Proposed Billing Line Adjustment Revenue Usage Adjustment (5) Forecast Usage Rates No. Particulars Units (\$000's) (\$000's) (10³ m³) (10³ m³) (cents/m³) (f) (g) = (b+d+f)(h) (i) = (a+h)(j)=(g)/(i)Rate 115 Contract Service Customer Charge bills 210 324 648.36 -Contract Demand 2 10³ m³ 5,116 -20,166 25.3672 **Delivery Charge** First 1,000,000 m³ 10³ m³ (55) (758) 168,766 (0.0324)3 4 Over 1,000,000 m³ 10³ m³ -(491)(1,652)367,497 (0.1336) (546) 536,263 5 Delivery charge -(2, 410)-4,780 (2,410)536,263 6 **Total Delivery** --7 Load Balancing 10³ m³ 131 542,831 0.0241 -_ Transportation 10³ m³ 8 -3 -11,292 0.0245 Transportation Dawn 10³ m³ 30 362,012 0.0082 9 --Gas Supply Commodity - System 10³ m³ 10 -----11 Total Rate 115 4,943 (2,410)---

> Note: (5)

1

Exhibit D, Tab 1, Rate Order, Working Papers, Schedule 11, Page 1, Col. (c)

Page 13 of 26

EGD Rate Zone Derivation of 2021 Base Delivery Rates Effective January 1, 2021

| Line No. | Particulars | Billing Units | Current Approved Forecast Usage (1) (10 ³ m ³) | Current Approved Revenue (2) (\$000's) | Current Approved Rates (3) (cents/m³) | Price Cap Index 1.7% (4) (\$000's) | Price Cap Index % |
|-------------|------------------------------------|------------------|---|--|---|--|-------------------------|
| | | | (a) | (b) | (c) = (b)/(a) | (d) = (b) x 1.7% | (e) |
| | Rate 125 Contract Service | | | | | | |
| 1 2 | Customer Charge Contract Demand | bills 10³ m³ | 48 111,124 | 25 11,318 | 511.97 10.1850 | 0 192 | 1.7% |
| 3 | Total Delivery | _ | 111,124 | 11,343 | - | 193 | 1.7% |
| 4 | Total Rate 125 | = | 111,124 | 11,343 | - | 193 | 1.7% |

Notes:

(1) EB-2019-0194 (Draft Rate Order), Exhibit D, Tab 1, Rate Order Working Papers Schedule 5, Page 14 of 26, Col. i.

(2) Exhibit D, Tab 1, Rate Order, Working Papers, Schedule 7, Page 2, Col. (I).

(3) EB-2019-0194 (Draft Rate Order), Exhibit D, Tab 1, Rate Order Working Papers, Schedule 6, Page 1 - 3, Col. (a).

Filed: 2020-06-30 EB-2020-0095 Exhibit D Tab 1 Rate Order

Working Papers Schedule 5

Page 14 of 26

EGD Rate Zone Derivation of 2021 Base Delivery Rates Effective January 1, 2021

| Line No. | Particulars | Billing Units | MonthlyProposedAverage Use/LRAMCustomer ChargeProposedAverage Use/LRAMAdjustmentRevenueUsage Adjustment(\$000's)(\$000's)(10³ m³) | | Proposed Forecast Usage (10 ³ m ³) | Proposed Rates (cents/m³) | |
|-------------|---------------------------|--------------------------------|---|---------------|---|---------------------------------|-------------|
| | | | (f) | (g) = (b+d+f) | (h) | (i) = (a+h) | (j)=(g)/(i) |
| | Rate 125 Contract Service | | | | | | |
| 1 | Customer Charge | bills | - | 25 | - | 48 | 520.67 |
| 2 | Contract Demand | 10 ³ m ³ | - | 11,510 | - | 111,124 | 10.3582 |
| 3 | Total Delivery | _ | 0 | 11,535 | 0 | 111,124 | |
| 4 | Total Rate 125 | _ | 0 | 11,535 | 0 | - | - |

| | | | Eff | EGD Rate Zone n of 2021 Base Delivery Ra fective January 1, 2021 | Filed: 2020-06-30 EB-2020-0095 Exhibit D Tab 1 Rate Order Working Papers Schedule 5 Page 15 of 26 | Filed: 2020-10-06 EB-2020-0095 Page 119 of 145 | | |
|------------|------------------------------------|--------------------------------|-----------------------------------|--|--|--|-----------|--|
| | | | Current | Current | Current | Price Cap | | |
| | | | Approved Forecast Usage | Approved Revenue | Approved Rates | Index 1.7% | Price Cap | |
| Line | | Billing | (1) | (2) | (3) | (4) | Index | |
| | Particulars | Units | (10 ³ m ³) | (\$000's) | (cents/m ³) | (\$000's) | % | |
| | | | (a) | (b) | (c) = (b)/(a) | (d) = (b) x 1.7% | (e) | |
| Wint | er (December to March) | | | | | | | |
| | Rate 135 Contract Service | | | | | | | |
| 1 | Customer Charge Delivery Charge | bills | 172 | 20 | 117.8350 | 0 | | |
| 2 | First 14,000 m ³ | 10³ m³ | 648 | 45 | 6.9528 | 1 | | |
| 3 | Next 28,000 m ³ | 10³ m³ | 1,003 | 57 | 5.6899 | 1 | | |
| 4 | Over 42,000 m ³ | 10³ m³ | 1,968 | 104 | 5.2581 | 2 | | |
| 5 | Delivery charge | _ | 3,620 | 206 | - | 3 | 1.7% | |
| 6 | Total Delivery | _ | 3,620 | 226 | - | 4 | 1.7% | |
| <u>Sum</u> | mer (April to November) | | | | | | | |
| | Rate 135 Contract Service | | | | | | | |
| 7 | Customer Charge Delivery Charge | bills | 344 | 41 | 117.8350 | 1 | | |
| 8 | First 14,000 m ³ | 10³ m³ | 4,463 | 87 | 1.9591 | 1 | | |
| 9 | Next 28,000 m ³ | 10³ m³ | 8,633 | 106 | 1.2331 | 2 | | |
| 10 | For all over 42,000 m ³ | 10³ m³ | 47,178 | 483 | 1.0238 | 8 | | |
| 11 | Delivery charge | _ | 60,274 | 677 | - | 12 | 1.7% | |
| 12 | Total Delivery | _ | 60,274 | 717 | - | 12 | 1.7% | |
| 13 | Load Balancing | 10³ m³ | 64,501 | - | - | - | | |
| | Transportation | 10 ³ m ³ | 18,862 | 5 | 0.0241 | 0 | | |
| 15 | Transportation Dawn | 10³ m³ | 39,641 | 3 | 0.0080 | 0 | | |
| 16 | Gas Supply Commodity - System | 10³ m³ | 4,473 | 2 | 0.0506 | 0 | | |
| 17 | Total Rate 135 | _ | 63,893 | 953 | - | 16 | 1.7% | |
| | | Notoo | | | | | | |

Notes:

(1) EB-2019-0194 (Draft Rate Order), Exhibit D, Tab 1, Rate Order Working Papers Schedule 5, Page 16 of 26, Col. i.

(2) Exhibit D, Tab 1, Rate Order, Working Papers, Schedule 7, Page 2, Col. (I).

(3) EB-2019-0194 (Draft Rate Order), Exhibit D, Tab 1, Rate Order Working Papers, Schedule 6, Page 1 - 3, Col. (a). Line 13 and Line 16 are adjusted to reflect 2020 QRAM changes.

Filed: 2020-06-30 EB-2020-0095 Exhibit D Tab 1 Rate Order

EGD Rate Zone Derivation of 2021 Base Delivery Rates Effective January 1, 2021

Tab 1 Rate Order Working Papers Schedule 5 Page 16 of 26

| Line No. | Particulars | Billing Units | Monthly Customer Charge Adjustment (\$000's) | Proposed Revenue (\$000's) | Average Use/LRAM Usage Adjustment (5) (10 ³ m ³) | Proposed Forecast Usage (10 ³ m ³) | Proposed Rates (cents/m ³) |
|-------------|--|--------------------------------|---|----------------------------------|---|---|--|
| <u>Wint</u> | er (December to March) | | (f) | (g) = (b+d+f) | (h) | (i) = (a+h) | (j)=(g)/(i) |
| | Rate 135 Contract Service | | | | | | |
| 1 | Customer Charge Delivery Charge | bills | - | 21 | - | 172 | 119.84 |
| 2 | First 14,000 m ³ | 10³ m³ | - | 46 | (10) | 639 | 7.1807 |
| 3 | Next 28,000 m ³ | 10³ m³ | - | 58 | (14) | 989 | 5.8683 |
| 4 | Over 42,000 m ³ | 10³ m³ _ | - | 105 | (20) | 1,949 | 5.4022 |
| 5 | Delivery charge | _ | - | 209 | (44) | 3,576 | - |
| 6 | Total Delivery | _ | <u> </u> | 230 | (44) | 3,576 | - |
| <u>Sum</u> | mer (April to November) Rate 135 Contract Service | | | | | | |
| 7 | Customer Charge Delivery Charge | bills | (1) | 41 | - | 344 | 119.8382 |
| 8 | First 14,000 m ³ | 10³ m³ | 0 | 89 | (68) | 4,395 | 2.0234 |
| 9 | Next 28,000 m ³ | 10 ³ m ³ | 0 | 108 | (120) | 8,513 | 1.2718 |
| 10 | For all over 42,000 m ³ | 10³ m³ | 0 | 491 | (477) | 46,701 | 1.0518 |
| 11 | Delivery charge | _ | 1 | 688 | (665) | 59,608 | - |
| 12 | Total Delivery | - | 0 | 730 | (665) | 59,608 | - |
| 13 | Load Balancing | 10³ m³ | - | - | - | 64,501 | - |
| 14 | C C | 10 ³ m ³ | - | 5 | - | 18,862 | 0.0245 |
| 15 | Transportation Dawn | 10³ m³ | - | 3 | - | 39,641 | 0.0082 |
| 16 | Gas Supply Commodity - System | 10³ m³ | - | 2 | - | 4,473 | 0.0514 |
| | Total Rate 135 | _ | | 970 | (709) | | |

<u>Note:</u> (5)

Exhibit D, Tab 1, Rate Order, Working Papers, Schedule 11, Page 1, Col. (c)

EGD Rate Zone Derivation of 2021 Base Delivery Rates Effective January 1, 2021

Page 17 of 26

| Line No. | | Billing Units | Current Approved Forecast Usage (1) (10 ³ m ³) (a) | Current Approved Revenue (2) (\$000's) (b) | Current Approved Rates (3) (cents/m ³) (c) = (b)/(a) | Price Cap Index 1.7% (4) (\$000's) (d) = (b) x 1.7% | Price Cap Index % (e) |
|-------------|------------------------------------|--------------------------------|--|---|---|--|--------------------------------|
| | Rate 145 Contract Service | | | | | | |
| 1 | Customer Charge | bills | 432 | 55 | 126.29 | 1 | 1.7% |
| 2 | Contract Demand Delivery Charge | 10³ m³ | 9,242 | 779 | 8.4270 | 13 | 1.7% |
| 3 | First 14,000 m ³ | 10³ m³ | 5,087 | (38) | (0.7401) | - | |
| 4 | Next 28,000 m ³ | 10³ m³ | 9,100 | (192) | (2.1138) | - | |
| 5 | Over 42,000 m ³ | 10³ m³ | 35,405 | (949) | (2.6790) | - | |
| 6 | Delivery charge | _ | 49,592 | (1,179) | - | - | 0.0% |
| 7 | Total Delivery | _ | 49,592 | (345) | - | 14 | |
| 8 | Load Balancing | 10³ m³ | 50,136 | 74 | 0.1467 | 1 | 1.7% |
| 9 | Transportation | 10³ m³ | 10,692 | 3 | 0.0241 | 0 | 1.7% |
| 10 | Transportation Dawn | 10³ m³ | 25,167 | 2 | 0.0080 | 0 | 1.7% |
| 11 | Gas Supply Commodity - System | 10 ³ m ³ | 8,575 | 4 | 0.0471 | 0 | 1.7% |
| 12 | Total Rate 145 | _ | 49,592 | (263) | - | 16 | |

Notes:

(1) EB-2019-0194 (Draft Rate Order), Exhibit D, Tab 1, Rate Order Working Papers Schedule 5, Page 18 of 26, Col. i.

(2) Exhibit D, Tab 1, Rate Order, Working Papers, Schedule 7, Page 2, Col. (I).

(3) EB-2019-0194 (Draft Rate Order), Exhibit D, Tab 1, Rate Order Working Papers, Schedule 6, Page 1 - 3, Col. (a). Line 8 and Line 11 are adjusted to reflect 2020 QRAM changes.

Page 18 of 26

EGD Rate Zone Derivation of 2021 Base Delivery Rates Effective January 1, 2021

| Line No. | Particulars | Billing Units | Monthly Customer Charge Adjustment (\$000's) (f) | Proposed Revenue (\$000's) (g) = (b+d+f) | Average Use/LRAM Usage Adjustment (5) (10 ³ m ³) (h) | Proposed Forecast Usage (10 ³ m ³) (i) = (a+h) | Proposed Rates (cents/m ³) (j)=(g)/(i) |
|-------------|-------------------------------|--------------------|--|---|--|--|---|
| | | | (1) | (9) - (81411) | (1) | () – (a)) | ()-(9//(·) |
| | Rate 145 Contract Service | | | | | | |
| 1 | Customer Charge | bills | - | 55 | - | 432 | 128.44 |
| 2 | Contract Demand | 10³ m³ | - | 792 | - | 9,242 | 8.5703 |
| | Delivery Charge | | | | | | |
| 3 | First 14,000 m ³ | 10³ m³ | - | (38) | (2) | 5,085 | (0.7404) |
| 4 | Next 28,000 m ³ | 10³ m³ | - | (192) | (3) | 9,097 | (2.1144) |
| 5 | Over 42,000 m ³ | 103 m ³ | - | (949) | (11) | 35,393 | (2.6799) |
| 6 | Delivery charge | _ | - | (1,179) | (16) | 49,576 | - |
| 7 | Total Delivery | _ | - | (331) | (16) | 49,576 | - |
| 8 | Load Balancing | 10³ m³ | - | 75 | - | 50,136 | 0.1492 |
| 9 | Transportation | 10³ m³ | - | 3 | - | 10,692 | 0.0245 |
| 10 | Transportation Dawn | 10³ m³ | - | 2 | - | 25,167 | 0.0082 |
| 11 | Gas Supply Commodity - System | 10³ m³ | - | 4 | - | 8,575 | 0.0479 |
| 12 | Total Rate 145 | - | - | (247) | (16) | - | - |

<u>Note:</u> (5)

Exhibit D, Tab 1, Rate Order, Working Papers, Schedule 11, Page 1, Col. (c)

Page 19 of 26

EGD Rate Zone Derivation of 2021 Base Delivery Rates Effective January 1, 2021

| | | | Current | Current | Current | Price Cap | |
|------|--------------------------------|---------|-----------------------------------|-----------|-------------------------|------------------|-----------|
| | | | Approved | Approved | Approved | Index | |
| | | | Forecast Usage | Revenue | Rates | 1.7% | Price Cap |
| Line | • | Billing | (1) | (2) | (3) | (4) | Index |
| No | Particulars | Units | (10 ³ m ³) | (\$000's) | (cents/m ³) | (\$000's) | % |
| | | | (a) | (b) | (c) = (b)/(a) | (d) = (b) x 1.7% | (e) |
| | Rate 170 Contract Service | | | | | | |
| 1 | Customer Charge | bills | 300 | 86 | 286.00 | 1 | 1.7% |
| 2 | Contract Demand | 10³ m³ | 32,846 | 1,376 | 4.1879 | 23 | 1.7% |
| | Delivery Charge | | | | | | |
| 3 | First 1,000,000 m ³ | 10³ m³ | 190,857 | (994) | (0.5211) | - | |
| 4 | Over 1,000,000 m ³ | 10³ m³ | 95,838 | (694) | (0.7242) | - | |
| 5 | Delivery charge | _ | 286,695 | (1,689) | - | - | 0.0% |
| 6 | Total Delivery | _ | 286,695 | (227) | - | 25 | |
| 7 | Load Balancing | 10³ m³ | 291,152 | 186 | 0.0639 | 3 | 1.7% |
| 8 | Transportation | 10³ m³ | 42,446 | 10 | 0.0241 | 0 | 1.7% |
| 9 | Transportation Dawn | 10³ m³ | 171,438 | 14 | 0.0080 | 0 | 1.7% |
| 10 | Gas Supply Commodity - System | 10³ m³ | 34,475 | 15 | 0.0434 | 0 | 1.7% |
| 11 | Total Rate 170 | | 286,695 | (2) | - | 29 | |

Notes:

(1) EB-2019-0194 (Draft Rate Order), Exhibit D, Tab 1, Rate Order Working Papers Schedule 5, Page 20 of 26, Col. i.

(2) Exhibit D, Tab 1, Rate Order, Working Papers, Schedule 7, Page 2, Col. (I).

(3) EB-2019-0194 (Draft Rate Order), Exhibit D, Tab 1, Rate Order Working Papers, Schedule 6, Page 1 - 3, Col. (a). Line 7 and Line 10 are adjusted to reflect 2020 QRAM changes.

(4) Exhibit B, Tab 1, Schedule 1, Table 2, Page 5.

Page 20 of 26

EGD Rate Zone Derivation of 2021 Base Delivery Rates Effective January 1, 2021

| Line No | | Billing Units | Monthly Customer Charge Adjustment (\$000's) | Proposed Revenue (\$000's) | Average Use/LRAM Usage Adjustment (5) (10 ³ m ³) | Proposed Forecast Usage (10 ³ m ³) | Proposed Rates (cents/m³) |
|------------|--------------------------------|------------------|---|----------------------------------|---|---|---------------------------------|
| | | | (f) | (g) = (b+d+f) | (h) | (i) = (a+h) | (j)=(g)/(i) |
| | Rate 170 Contract Service | | | | | | |
| 1 | Customer Charge | bills | - | 87 | - | 300 | 290.86 |
| 2 | Contract Demand | | - | 1,399 | - | 32,846 | 4.2591 |
| | Delivery Charge | | | | | | |
| 3 | First 1,000,000 m ³ | 10³ m³ | - | (994) | (284) | 190,573 | (0.5218) |
| 4 | Over 1,000,000 m ³ | 10³ m³ | - | (694) | (143) | 95,695 | (0.7253) |
| 5 | Delivery charge | _ | - | (1,689) | (427) | 286,267 | - |
| 6 | Total Delivery | - | - | (202) | (427) | 286,267 | - |
| 7 | Load Balancing | 10³ m³ | - | 189 | - | 291,152 | 0.0650 |
| 8 | Transportation | 10³ m³ | - | 10 | - | 42,446 | 0.0245 |
| 9 | Transportation Dawn | 10³ m³ | - | 14 | - | 171,438 | 0.0082 |
| 10 | Gas Supply Commodity - System | 10³ m³ | - | 15 | - | 34,475 | 0.0441 |
| 11 | Total Rate 170 | _ | - | 27 | (427) | - | - |

<u>Note:</u> (5)

Exhibit D, Tab 1, Rate Order, Working Papers, Schedule 11, Page 1, Col. (c)

Page 21 of 26

EGD Rate Zone Derivation of 2021 Base Delivery Rates Effective January 1, 2021

| Line No. | | Billing Units | Current Approved Forecast Usage (1) (10 ³ m ³) (a) | Current Approved Revenue (2) (\$000's) (b) | Current Approved Rates (3) (cents/m ³) (c) = (b)/(a) | Price Cap Index 1.7% (4) (\$000's) (d) = (b) x 1.7% | Price Cap Index % (e) |
|-------------|----------------------------------|------------------|--|---|---|--|--------------------------------|
| | Rate 200 Contract Service | | | | | | |
| 1 | Customer Charge | bills | 12 | - | - | - | |
| 2 | Contract Demand | 10³ m³ | 14,801 | 2,228 | 15.0519 | 38 | 1.7% |
| | Delivery Charge | | | | | | |
| 3 | Per cubic metre of Gas Delivered | 10³ m³ | 169,764 | (72) | (0.0426) | - | |
| 4 | Delivery charge | _ | 169,764 | (72) | - | - | 0.0% |
| 5 | Total Delivery | _ | 169,764 | 2,156 | - | 38 | |
| 6 | Load Balancing | 10³ m³ | 169,764 | 482 | 0.2841 | 8 | 1.7% |
| 7 | Transportation | 10³ m³ | 129,627 | 31 | 0.0241 | 1 | 1.7% |
| 8 | Transportation Dawn | 10³ m³ | 40,137 | 3 | 0.0080 | 0 | 1.7% |
| 9 | Gas Supply Commodity - System | 10³ m³ | 129,627 | 56 | 0.0434 | 1 | 1.7% |
| 10 | Total Rate 200 | _ | 169,764 | 2,728 | - | 48 | |
| | | Notoo | | | | | |

Notes:

(1) EB-2019-0194 (Draft Rate Order), Exhibit D, Tab 1, Rate Order Working Papers Schedule 5, Page 22 of 26, Col. i.

(2) Exhibit D, Tab 1, Rate Order, Working Papers, Schedule 7, Page 2, Col. (I).

(3) EB-2019-0194 (Draft Rate Order), Exhibit D, Tab 1, Rate Order Working Papers, Schedule 6, Page 1 - 3, Col. (a). Line 6 and Line 9 are adjusted to reflect 2020 QRAM changes.

(4) Exhibit B, Tab 1, Schedule 1, Table 2, Page 5.

Page 22 of 26

EGD Rate Zone Derivation of 2021 Base Delivery Rates Effective January 1, 2021

| Line No. | Particulars | Billing Units | Monthly Customer Charge Adjustment (\$000's) | Proposed Revenue (\$000's) | Average Use/LRAM Usage Adjustment (10 ³ m ³) | Proposed Forecast Usage (10 ³ m ³) | Proposed Rates (cents/m³) |
|-------------|----------------------------------|--------------------------------|---|----------------------------------|---|---|---------------------------------|
| | | | (f) | (g) = (b+d+f) | (h) | (i) = (a+h) | (j)=(g)/(i) |
| | Rate 200 Contract Service | | | | | | |
| 1 | Customer Charge | bills | - | - | - | 12 | - |
| 2 | Contract Demand | 10³ m³ | - | 2,266 | - | 14,801 | 15.3078 |
| | Delivery Charge | | | | | | |
| 3 | Per cubic metre of Gas Delivered | 10 ³ m ³ | - | (72) | - | 169,764 | (0.0426) |
| 4 | Delivery charge | _ | 0 | (72) | 0 | 169,764 | - |
| 5 | Total Delivery | _ | 0 | 2,193 | 0 | 169,764 | - |
| 6 | Load Balancing | 10³ m³ | - | 490 | - | 169,764 | 0.2889 |
| 7 | Transportation | 10³ m³ | - | 32 | - | 129,627 | 0.0245 |
| 8 | Transportation Dawn | 10³ m³ | - | 3 | - | 40,137 | 0.0082 |
| 9 | Gas Supply Commodity - System | 10³ m³ | - | 57 | - | 129,627 | 0.0441 |
| 10 | Total Rate 200 | _ | 0 | 2,776 | 0 | - | - |

Page 23 of 26

EGD Rate Zone Derivation of 2021 Base Delivery Rates Effective January 1, 2021

| Line No. | Particulars | Billing Units | Current Approved Forecast Usage (1) (10 ³ m ³) | Current Approved Revenue (2) (\$000's) | Current Approved Rates (3) (cents/m³) | Price Cap Index 1.7% (4) (\$000's) | Price Cap Index % |
|-------------|------------------------------------|------------------|---|--|---|--|-------------------------|
| | | | (a) | (b) | (c) = (b)/(a) | (d) = (b) x 1.7% | (e) |
| | Rate 300 Contract Service | | | | | | |
| 1 2 | Customer Charge Contract Demand | bills 10³ m³ | 12 187 | 6 45 | 511.97 24.2121 | 0 1 | 1.7% |
| 3 | Total Delivery | | 0 | 51 | - | 1 | 1.7% |
| 4 | Total Rate 300 | | 0 | 51 | - | 1 | 1.7% |

Notes:

(1) EB-2019-0194 (Draft Rate Order), Exhibit D, Tab 1, Rate Order Working Papers Schedule 5, Page 24 of 26, Col. i.

(2) Exhibit D, Tab 1, Rate Order, Working Papers, Schedule 7, Page 2, Col. (I).

(3) EB-2019-0194 (Draft Rate Order), Exhibit D, Tab 1, Rate Order Working Papers, Schedule 6, Page 1 - 3, Col. (a).

(4) Exhibit B, Tab 1, Schedule 1, Table 2, Page 5.

Page 24 of 26

EGD Rate Zone Derivation of 2021 Base Delivery Rates Effective January 1, 2021

| Line No. | Particulars | Billing Units | Monthly Customer Charge Adjustment (\$000's) | Proposed Revenue (\$000's) | Average Use/LRAM Usage Adjustment (10 ³ m ³) | Proposed Forecast Usage (10 ³ m ³) | Proposed Rates (cents/m³) |
|-------------|---------------------------|------------------|---|----------------------------------|---|---|---------------------------------|
| | | | (f) | (g) = (b+d+f) | (h) | (i) = (a+h) | (j)=(g)/(i) |
| | Rate 300 Contract Service | | | | | | |
| 1 | Customer Charge | bills | - | 6 | - | 12 | 520.67 |
| 2 | Contract Demand | 10³ m³ | - | 46 | - | 187 | 24.6237 |
| 3 | Total Delivery | _ | 0 | 52 | 0 | 0 | - |
| 4 | Total Rate 300 | _ | 0 | 52 | 0 | 0 | - |

Page 25 of 26

EGD Rate Zone Derivation of 2021 Base Delivery Rates Effective January 1, 2021

| Line No. | Particulars | Billing Units | Current Approved Forecast Usage (1) (GJ) | Current Approved Revenue (2) (\$000's) | Current Approved Rates (3) (\$/GJ) | Price Cap Index 1.7% (4) (\$000's) | Price Cap Index % | |
|-------------|---------------------------------|------------------|--|--|--|--|-------------------------|--|
| | Rate 332 Transportation Service | | (a) | (b) | (c)=(b)/(a)/12 | (d) = (b) x 1.7% | (e) | |
| 1 | Monthly Contract Demand | GJ | 1,200,000 | 17,804 | 1.2364 | 303 | 1.7% | |
| 2 | Total Rate 332 | _ | 1,200,000 | 17,804 | - | 303 | 1.7% | |

Notes:

(1) EB-2019-0194 (Draft Rate Order), Exhibit D, Tab 1, Rate Order Working Papers Schedule 5, Page 26 of 26, Col. i.

(2) Exhibit D, Tab 1, Rate Order, Working Papers, Schedule 7, Page 2, Col. (I).

(3) EB-2019-0194 (Draft Rate Order), Exhibit D, Tab 1, Rate Order Working Papers, Schedule 6, Page 1 - 3, Col. (a).

(4) Exhibit B, Tab 1, Schedule 1, Table 2, Page 5.

Page 26 of 26

EGD Rate Zone Derivation of 2021 Base Delivery Rates Effective January 1, 2021

| Line No. | Particulars | Billing Units | Monthly Customer Charge Adjustment (\$000's) (f) | Proposed Revenue (\$000's) (g) = (b+d+f) | Average Use/LRAM Usage Adjustment (GJ) (h) | Proposed Forecast Usage (GJ) (i) = (a+h) | Proposed Rates (\$/GJ) (c)=(g)/(i)/12 |
|-------------|---------------------------------|------------------|--|---|---|---|--|
| | Rate 332 Transportation Service | | | | | | |
| 1 | Monthly Contract Demand | GJ | - | 18,107 | - | 1,200,000 | 1.2574 |
| 2 | Total Rate 332 | - | 0 | 18,107 | 0 | 1,200,000 | - |

Filed: 2020-10-06 Filed: 2020-06-0305 EP2-0202010099545 Exhibit D

EGD Rate Zone SUMMARY OF PROPOSED UNIT RATES BY RATE CLASS

Tab 1 Rate Order Working Papers Schedule 6 Page 1 of 6

| Line No. | Rate No. | Particulars | Rate Block (m³) | 2021 PCI Rates (1) (cents/m ³ *) | 2021 DSM Rates (2) (cents/m ³ *) | 2020 ICM Rates (3) (cents/m ³ *) | 2021 Total Distribution Rates (cents/m ³ *) | EB-2020-0077 Approved April 1, 2020 Gas Cost (4) (cents/m ³ *) | 2021 Proposed Rates (cents/m ³ *) |
|--------------|-------------|---|----------------------------|---|---|---|--|---|--|
| | | | | (a) | (b) | (c) | (d) = (a+b+c) | (e) | (f) = (d+e) |
| 4.04 | RATE 1 | Quaternar Charge | | ¢20.02 | | | ¢00.00 | | ¢00.00 |
| 1.01 1.02 | | Customer Charge Delivery Charge | First 30 | \$20.83 6.9450 | 0.7699 | 0.0235 | \$20.83 7.7384 | 1.8176 | \$20.83 9.5560 |
| 1.02 | | Delivery Charge | Next 55 | 6.3261 | 0.7699 | 0.0235 | 7.1195 | 1.8302 | 8.9497 |
| 1.04 | | | Next 85 | 5.8414 | 0.7699 | 0.0235 | 6.6348 | 1.8401 | 8.4749 |
| 1.05 | | | Over 170 | 5.4801 | 0.7699 | 0.0235 | 6.2735 | 1.8475 | 8.1210 |
| 1.06 | | Gas Supply Load Balancir | ng | 0.3189 | | | 0.3189 | 0.9636 | 1.2825 |
| 1.07 | | Gas Supply Transportatio | n | 0.0245 | | | 0.0245 | 4.5420 | 4.5665 |
| 1.08 | | Gas Supply Transportatio | | 0.0082 | | | 0.0082 | 0.8094 | 0.8175 |
| 1.09 | | Gas Supply Commodity - | System | 0.0803 | | | 0.0803 | 7.6811 | 7.7614 |
| | RATE 6 | | | | | | | | |
| 2.01 | | Customer Charge | | \$72.89 | | | \$72.89 | | \$72.89 |
| 2.02 | | Delivery Charge | First 500 | 7.1593 | 0.4281 | 0.0212 | 7.6086 | 1.4508 | 9.0594 |
| 2.03 | | | Next 1,050 | 4.9734 | 0.4281 | 0.0212 | 5.4227 | 1.5092 | 6.9319 |
| 2.04 | | | Next 4,500 | 3.4427 | 0.4281 | 0.0212 | 3.8920 | 1.5501 | 5.4421 |
| 2.05 | | | Next 7,000 | 2.4592 | 0.4281 | 0.0212 | 2.9085 | 1.5764 | 4.4849 |
| 2.06 2.07 | | | Next 15,250 Over 28,300 | 2.0222 1.9125 | 0.4281 0.4281 | 0.0212 0.0212 | 2.4715 2.3618 | 1.5881 1.5910 | 4.0596 3.9528 |
| 2.07 | | Gas Supply Load Balancir | | 0.2997 | 0.4201 | 0.0212 | 0.2997 | 0.8926 | 1.1923 |
| 2.00 | | Gas Supply Transportatio | • | 0.0245 | | | 0.0245 | 4.5420 | 4.5665 |
| 2.10 | | Gas Supply Transportatio | | 0.0082 | | | 0.0082 | 0.8094 | 0.8175 |
| 2.11 | | Gas Supply Commodity - | | 0.1025 | | | 0.1025 | 7.6811 | 7.7836 |
| | RATE 9 | | | | | | | | |
| 3.01 | NATE 3 | Customer Charge | | \$245.71 | | | \$245.71 | | \$245.71 |
| 3.02 | | Delivery Charge | First 20,000 | 11.7140 | 0.0000 | 0.0000 | 11.7140 | 0.0013 | 11.7153 |
| 3.03 | | , , | Over 20,000 | 10.9646 | 0.0000 | 0.0000 | 10.9646 | 0.0013 | 10.9659 |
| 3.04 | | Gas Supply Load Balancir | ng | 0.0204 | | | 0.0204 | (0.0046) | 0.0158 |
| 3.05 | | Gas Supply Transportatio | | 0.0245 | | | 0.0245 | 4.5419 | 4.5665 |
| 3.06 | | Gas Supply Transportatio | | 0.0081 | | | 0.0081 | 0.8094 | 0.8175 |
| 3.07 | | Gas Supply Commodity - | System | 0.0449 | | | 0.0449 | 7.6802 | 7.7251 |
| | RATE 100 |) | | | | | | | |
| 4.01 | | Customer Charge | | \$127.05 | | | \$127.05 | | \$127.05 |
| 4.02 | | Demand Charge (Cents/M | , | 37.4885 | | 0.1002 | 37.5887 | | 37.5887 |
| 4.03 | | Delivery Charge | First 14,000 | 0.0000 | 0.0000 | | 0.0000 | 0.1733 | 0.1733 |
| 4.04 | | | Next 28,000 | 0.0000 | 0.0000 | | 0.0000 | 0.1733 | 0.1733 |
| 4.05 4.06 | | Gas Supply Load Balancir | Over 42,000 | 0.0000 0.3334 | 0.0000 | | 0.0000 0.3334 | 0.1733 0.8594 | 0.1733 1.1929 |
| 4.00 4.07 | | Gas Supply Load Balanci Gas Supply Transportatio | - | 0.0245 | | | 0.0245 | 4.5419 | 4.5665 |
| 4.08 | | Gas Supply Transportatio | | 0.0081 | | | 0.0081 | 0.8094 | 0.8175 |
| 4.09 | | Gas Supply Commodity - | | 0.1034 | | | 0.1034 | 7.6802 | 7.7836 |
| | RATE 110 |) | | | | | | | |
| 5.01 | | Customer Charge | | \$611.66 | | | \$611.66 | | \$611.66 |
| 5.02 | | Demand Charge (Cents/M | Month/m ³) | 23.8573 | | 0.1293 | 23.9866 | | 23.9866 |
| 5.03 | | Delivery Charge | First 1,000,000 | 0.3539 | 0.1768 | | 0.5307 | 0.2755 | 0.8063 |
| 5.04 | | , , | Over 1,000,000 | 0.1953 | 0.1768 | | 0.3721 | 0.2755 | 0.6477 |
| 5.05 | | Gas Supply Load Balanci | ng | 0.0661 | | | 0.0661 | 0.1788 | 0.2449 |
| 5.06 | | Gas Supply Transportatio | | 0.0245 | | | 0.0245 | 4.5420 | 4.5665 |
| | | Gas Supply Transportatio | n Dawn | 0.0082 | | | 0.0082 | 0.8094 | 0.8175 |
| 5.07 5.08 | | Gas Supply Commodity - | | 0.0441 | | | 0.0441 | 7.6811 | 7.7252 |

Notes:

* Cents/m³ unless otherwise noted.

(1) Exhibit D, Tab 1, Rate Order, Working Papers, Schedule 5, Col. (j).

(2) Exhibit D, Tab 1, Rate Order, Working Papers, Schedule 8, Page 1 Col. (c).

(3) EB-2019-0194, Filed 2020-05-25, Exhibit B, Tab 2, Schedule 1, Appendix G, Page 1, Col. (d).

(4) EB-2020-0077 (QRAM Application), Exhibit C, Tab 4, Sch 3, Pages 1 - 4, Col (5) - EB-2019-0194 (Draft Rate Order), Exhibit D,

Tab 1, Draft Rate Order, Working Papers, schedule 6, P 1 - 3, Column (d)

EGD Rate Zone SUMMARY OF PROPOSED UNIT RATES BY RATE CLASS (con't)

| Line No. 1.01 1.02 1.03 1.04 1.05 1.06 | Rate No. RATE 115 | Particulars Customer Charge Demand Charge (C Delivery Charge F C Gas Supply Load E Gas Supply Transp | First 1,000,000 Over 1,000,000 Balancing | 2021 PCI Rates (1) (cents/m ³ *) (a) \$648.36 25.3672 (0.0324) (0.1336) 0.0241 0.0245 | 2021 DSM Rates (2) (cents/m ³ *) (b) 0.2711 0.2711 | 2020 ICM Rates (3) (cents/m ³ *) (c) 0.1718 | 2021 Total Distribution Rates (cents/m ³ *) (d) = (a+b+c) \$648.36 25.5390 0.2388 0.1375 0.0241 0.0245 | EB-2020-0077 Approved April 1, 2020 Gas Cost (4) (cents/m ³ *) (e) 0.1823 0.1823 0.1823 0.0689 4.5419 | 2021 Proposed Rates (cents/m ³ *) (f) = (d+e) \$648.36 25.5390 0.4210 0.3198 0.0930 4.5665 |
|---|-------------------------|--|---|---|--|--|--|--|--|
| 1.07 | | Gas Supply Transp | | 0.0082 | | | 0.0082 | 0.8094 | 0.8175 |
| 1.08 | RATE 125 | Gas Supply Comm | odity - System | 0.0441 | | | 0.0441 | 7.6811 | 7.7252 |
| 2.01 2.02 | | Customer Charge Delivery Charge (C | ents/Month/m ³ of Contract Dmnd) | \$520.67 10.3582 | 0.0991 | 0.1816 | \$520.67 10.6389 | | \$520.67 10.6389 |
| 2.02 | RATE 135 | DEC - MAR | ents/month/m ² of Contract Dinitd) | 10.3362 | 0.0991 | 0.1010 | 10.0389 | | 10.0389 |
| 3.00 | | Customer Charge | First 44,000 | \$119.84 | 0.4000 | 0.0000 | \$119.84 | 0.4070 | \$119.84 |
| 3.01 3.02 | | Delivery Charge | First 14,000 Next 28,000 | 7.1807 5.8683 | 0.4000 0.4000 | 0.0002 0.0002 | 7.5809 6.2685 | 0.1273 0.1275 | 7.7081 6.3960 |
| 3.02 | | | Over 42,000 | 5.4022 | 0.4000 | 0.0002 | 5.8024 | 0.1273 | 5.9298 |
| 3.04 | | Gas Supply Load E | | 0.0000 | 011000 | 0.0002 | 0.0000 | 0.0000 | 0.0000 |
| 3.05 | | Gas Supply Transp | | 0.0245 | | | 0.0245 | 4.5420 | 4.5665 |
| 3.06 | | Gas Supply Transp | ortation Dawn | 0.0082 | | | 0.0082 | 0.8094 | 0.8175 |
| 3.07 | | Gas Supply Comm | odity - System | 0.0514 | | | 0.0514 | 7.6810 | 7.7325 |
| | RATE 135 | APR - NOV | | | | | | | |
| 0.01 | | Customer Charge | F : ((())) | \$119.84 | 0.4000 | 0.0000 | \$119.84 | 0.4070 | \$119.84 |
| 0.02 0.03 | | Delivery Charge | First 14,000 | 2.0234 1.2718 | 0.4000 0.4000 | 0.0002 0.0002 | 2.4236 1.6720 | 0.1273 0.1273 | 2.5508 1.7993 |
| 0.03 | | | Next 28,000 Over 42,000 | 1.0518 | 0.4000 | 0.0002 | 1.4521 | 0.1273 | 1.5793 |
| 0.05 | | Gas Supply Load E | | 0.0000 | 0.4000 | 0.0002 | 0.0000 | 0.0000 | 0.0000 |
| 0.06 | | Gas Supply Transp | | 0.0245 | | | 0.0245 | 4.5420 | 4.5665 |
| 0.07 | | Gas Supply Transp | | 0.0082 | | | 0.0082 | 0.8094 | 0.8175 |
| 0.08 | | Gas Supply Comm | odity - System | 0.0514 | | | 0.0514 | 7.6810 | 7.7325 |
| | RATE 145 | | | | | | | | |
| 4.00 4.01 4.02 4.03 4.04 4.05 4.06 | | Customer Charge Demand Charge (C Delivery Charge Gas Supply Load E Gas Supply Transp | First 14,000 Next 28,000 Over 42,000 Balancing | \$128.44 8.5703 (0.7404) (2.1144) (2.6799) 0.1492 0.0245 | 5.6821 5.6821 5.6821 | 0.0265 | \$128.44 8.5968 4.9417 3.5676 3.0022 0.1492 0.0245 | 0.3894 0.3893 0.3894 0.4018 4.5419 | \$128.44 8.5968 5.3311 3.9570 3.3915 0.5510 4.5665 |
| 4.00 | | Gas Supply Transp | | 0.0082 | | | 0.0245 | 0.8094 | 0.8175 |
| 4.07 | | Gas Supply Transp Gas Supply Comm | | 0.0479 | | | 0.0479 | 7.6810 | 7.7289 |
| | | | - • | | | | | | |

| 5.00 | Customer Charge | \$290.86 | | | \$290.86 | | \$290.86 |
|------|---|----------|--------|--------|----------|--------|----------|
| 5.01 | Demand Charge (Cents/Month/m ³) | 4.2591 | | 0.0082 | 4.2673 | | 4.2673 |
| 5.02 | Delivery Charge First 1,000,000 | (0.5218) | 0.7933 | | 0.2714 | 0.2425 | 0.5139 |
| 5.03 | Over 1,000,000 | (0.7253) | 0.7933 | | 0.0680 | 0.2425 | 0.3105 |
| 5.04 | Gas Supply Load Balancing | 0.0650 | | | 0.0650 | 0.1743 | 0.2393 |
| 5.05 | Gas Supply Transportation | 0.0245 | | | 0.0245 | 4.5420 | 4.5665 |
| 5.06 | Gas Supply Transportation Dawn | 0.0082 | | | 0.0082 | 0.8094 | 0.8175 |
| 5.07 | Gas Supply Commodity - System | 0.0441 | | | 0.0441 | 7.6811 | 7.7252 |
| | | | | | | | |

Notes:

* Cents/m³ unless otherwise noted.

(1) Exhibit D, Tab 1, Rate Order, Working Papers, Schedule 5, Col. (j).

(2) Exhibit D, Tab 1, Rate Order, Working Papers, Schedule 8, Page 1 Col. (c).

(3) EB-2019-0194, Filed 2020-05-25, Exhibit B, Tab 2, Schedule 1, Appendix G, Page 1, Col. (d).
(4) EB-2020-0077 (QRAM Application), Exhibit C, Tab 4, Sch 3, Pages 1 - 4, Col (5) - EB-2019-0194 (Draft Rate Order), Exhibit D, Tab 1, Draft Rate Order, Working Papers, schedule 6, P 1 - 3, Column (d)

Filed: 2020-10-06 Filed: 2020-06-0605 EPBage020300191545 Exhibit D Tab 1 Rate Order Working Papers Schedule 6 Page 3 of 6

EGD Rate Zone SUMMARY OF PROPOSED UNIT RATES BY RATE CLASS (con't)

| Line Line No. | Rate Rate No. | R | Rate Block (m³) | 2021 PCI Rates (1) (cents/m ³ *) | 2021 DSM Rates (2) (cents/m ³ *) | 2020 ICM Rates (3) (cents/m ³ *) | 2021 Total Distribution Rates (cents/m ³ *) | EB-2020-0077 Approved April 1, 2020 Gas Cost (4) (cents/m ³ *) | 2021 Proposed Rates (cents/m ³ *) |
|---------------------|---------------------|--|-----------------------------------|---|---|---|--|---|--|
| | | _ | | (a) | (b) | (c) | (d) = (a+b+c) | (e) | (f) = (d+e) |
| 4 00 | RATE 200 | | | ¢0.00 | | | ¢0.00 | | ¢0.00 |
| 1.00 1.01 | | Customer Charge Demand Charge (Cents/Month/m ³) | | \$0.00 15.3078 | | 0.1783 | \$0.00 15.4861 | | \$0.00 15.4861 |
| | | | | | 0.0210 | 0.1783 | | 1.1893 | 1.1678 |
| 1.02 | | Delivery Charge | | (0.0426) | 0.0210 | | (0.0216) | | |
| 1.03 | | Gas Supply Load Balancing | | 0.2889 0.0245 | | | 0.2889 0.0245 | 0.8252 4.5420 | 1.1141 4.5665 |
| 1.04 | | Gas Supply Transportation Gas Supply Transportation Dawn | | 0.0245 | | | 0.0245 | 4.5420 0.8094 | 4.5665 0.8175 |
| 1.05 1.06 | | Gas Supply Transportation Dawn Gas Supply Commodity - System | | 0.0082 | | | 0.0082 | 7.6810 | 7.7251 |
| 1.06 | | Gas Supply Commodity - System Gas Supply Commodity - Buy/Sell | | 0.0441 | | | 0.0441 | 7.6802 | 7.7251 |
| 1.07 | | | | 0.0200 | | | 0.0230 | 7.0002 | 7.7040 |
| | RATE 300 | FIRM SERVICE | | <u></u> | | | . | | |
| 2.00 | | Monthly Customer Charge | | \$520.67 | | | \$520.67 | | \$520.67 |
| 2.01 | | Demand Charge (Cents/Month/m ³) | | 24.6237 | 3.9201 | 0.1816 | 28.7254 | | 28.7254 |
| | RATE 32 | 5 | | | | | | | |
| | | Transmission & Compression | | | | | | | |
| 3.00 | | Demand Charge - ATV (\$/Month/103 m | ³) | 0.2156 | | | 0.2156 | | 0.2156 |
| 3.01 | | Demand Charge - Daily Wdrl. (\$/Month | /10 ³ m ³) | 23.7301 | | | 23.7301 | | 23.7301 |
| 3.02 | | Commodity Charge | | 0.3002 | | | 0.3002 | 0.4831 | 0.7833 |
| | | Storage | | | | | | | |
| 3.03 | | Demand Charge - ATV (\$/Month/10*3 r | | 0.2036 | | | 0.2036 | | 0.2036 |
| 3.04 | | Demand Charge - Daily Wdrl. (\$/Month | /10³ m³) | 22.6384 | | | 22.6384 | | 22.6384 |
| | | | | 0.0544 | | | 0.0544 | 0.0282 | 0.0826 |
| 3.05 | | Commodity Charge | | 0.0044 | | | 0.0011 | 0.0202 | 0.0020 |
| | RATE 332 | 2 Transportation Service | | 0.00++ | | | | | |
| | RATE 332 | | 0 ³ m ³) | 48.4487 | | | 48.4487 | 0.0202 | 48.4487 |

Notes:

* Cents/m³ unless otherwise noted.

(1) Exhibit D, Tab 1, Rate Order, Working Papers, Schedule 5, Col. (j).

(2) Exhibit D, Tab 1, Rate Order, Working Papers, Schedule 8, Page 1 Col. (c).

(2) Exhibit D, Fab 1, Fab 1, Fab 2, Fab 1, Fab 2, Schedule 0, Fage 1 Col. (b).
(3) EB-2019-0194, Filed 2020-05-25, Exhibit B, Tab 2, Schedule 1, Appendix G, Page 1, Col. (d).
(4) EB-2020-0077 (QRAM Application), Exhibit C, Tab 4, Sch 3, Pages 1 - 4, Col (5) - EB-2019-0194 (Draft Rate Order), Exhibit D, Tab 1, Draft Rate Order, Working Papers, schedule 6, P 1 - 3, Column (d)

Filed: 2020-10-06 Filed: 2020-06:095 EB-20-20-06:095 EB-20-20-06:095 Exhibit D Tab 1 Rate Order Working Papers Schedule 6 Page 4 of 6

EGD Rate Zone SUMMARY OF PROPOSED UNIT RATES CHANGE BY RATE CLASS

| Line RateRate BlockRates (1)No. No.Particulars(m³)(cents/m³*) | Proposed | |
|---|--------------------------|--------------------------|
| | Rates (2) | Rate Change |
| | (cents/m ³ *) | (cents/m ³ *) |
| (a) | (b) | (c) = (b-a) |
| RATE 1 1.01 Customer Charge \$20.48 | \$20.83 | \$0.35 |
| 1.02 Delivery Charge First 30 7.8480 | 7.7384 | (0.1096) |
| 1.03 Next 55 7.2219 | 7.1195 | (0.1024) |
| 1.04 Next 85 6.7316 | 6.6348 | (0.0968) |
| 1.05 Over 170 6.3661 | 6.2735 | (0.0926) |
| 1.06 Gas Supply Load Balancing 0.3135 | 0.3189 | 0.0053 |
| 1.07Gas Supply Transportation0.0241 | 0.0245 | 0.0004 |
| 1.08Gas Supply Transportation Dawn0.0080 | 0.0082 | 0.0001 |
| 1.09Gas Supply Commodity - System0.0790 | 0.0803 | 0.0013 |
| RATE 6 | | |
| 2.01 Customer Charge \$71.68 | \$72.89 | \$1.22 |
| 2.02 Delivery Charge First 500 7.5644 | 7.6086 | 0.0442 |
| 2.03 Next 1,050 5.3942 | 5.4227 | 0.0286 |
| 2.04 Next 4,500 3.8744 | 3.8920 | 0.0176 |
| 2.05 Next 7,000 2.8980 | 2.9085 | 0.0106 |
| 2.06Next 15,2502.46412.07Over 28,3002.3551 | 2.4715 2.3618 | 0.0074 0.0067 |
| 2.07Over 28,5002.5512.08Gas Supply Load Balancing0.2946 | 0.2997 | 0.0050 |
| 2.09 Gas Supply Load Datahoing 0.2240 | 0.0245 | 0.0004 |
| 2.10 Gas Supply Transportation Dawn 0.0080 | 0.0082 | 0.0001 |
| 2.11 Gas Supply Commodity - System 0.1008 | 0.1025 | 0.0017 |
| RATE 9 | | |
| 3.01 Customer Charge 241.60 | \$245.71 | \$4.11 |
| 3.02 Delivery Charge First 20,000 11.5182 | 11.7140 | 0.1958 |
| 3.03 Over 20,000 10.7813 | 10.9646 | 0.1833 |
| 3.04 Gas Supply Load Balancing 0.0201 | 0.0204 | 0.0003 |
| 3.05 Gas Supply Transportation 0.0241 | 0.0245 | 0.0004 |
| 3.06 Gas Supply Transportation Dawn 0.0080 | 0.0081 | 0.0001 |
| 3.07 Gas Supply Commodity - System 0.0441 | 0.0449 | 0.0008 |
| RATE 100 | | |
| 4.01 Customer Charge 124.93 | \$127.05 | \$2.12 |
| 4.02 Demand Charge (Cents/Month/m ³) 36.9620 | 37.5887 | 0.6267 |
| 4.03 Delivery Charge First 14,000 0.0000 | 0.0000 | 0.0000 |
| 4.04 Next 28,000 0.0000 | 0.0000 | 0.0000 |
| 4.05 Over 42,000 0.0000 | 0.0000 | 0.0000 |
| 4.06Gas Supply Load Balancing0.32794.07Gas Supply Transportation0.0241 | 0.3334 0.0245 | 0.0056 0.0004 |
| 4.07 Gas Supply Transportation Dawn 0.0080 | 0.0243 | 0.0004 |
| 4.09Gas Supply Commodity - System0.1017 | 0.1034 | 0.0017 |
| | | |
| RATE 110 | C C44 CC | ¢40.00 |
| 5.01Customer Charge601.43175.02Demand Charge (Cents/Month/m³)23.5878 | \$611.66 23.9866 | \$10.22 0.3988 |
| 5.02 Demand Charge (Cents/Month/m³) 23.5878 5.03 Delivery Charge First 1,000,000 0.5440 | 23.9866 0.5307 | 0.3988 (0.0133) |
| 5.04 Over 1,000,000 0.3887 | 0.3721 | (0.0133) |
| 5.05 Gas Supply Load Balancing 0.0650 | 0.0661 | 0.0011 |
| 5.06 Gas Supply Transportation 0.0241 | 0.0245 | 0.0004 |
| 5.07 Gas Supply Transportation Dawn 0.0080 | 0.0082 | 0.0001 |
| 5.08Gas Supply Commodity - System0.0434 | 0.0441 | 0.0007 |

Notes:

* Cents/m³ unless otherwise noted.

(1) EB-2019-0194 (Draft Rate Order), Exhibit D, Tab 1, Draft Rate Order, Working Papers,

Schedule 6, Pg 1-3, Column (d) + EB-2019-0194, Filed 2020-05-25, Exhibit B, Tab 2, Schedule 1, Appendix G, Page 1, Col. (d).

(2) Exhibit D, Tab 1, Rate Order, Working Papers, Schedule 6, Pages 1 - 3, Col. (d).

Filed: 2020-10-06 Filed: **2020-20-009**5 EPE ନେହେଇ ଅଟେ ଅନ୍ତର Exhibit D Tab 1 Rate Order Working Papers Schedule 6 Page 5 of 6

| EGD Rate Zone | |
|---|------|
| SUMMARY OF PROPOSED UNIT RATES CHANGE BY RATE CLASS (co | n't) |

| Line No. | Rate No. | Particulars | Rate Block (m³) | EB-2019-0194 Approved Oct 1, 2020 Rates (1) (cents/m ³ *) | 2021 Proposed Rates (2) (cents/m ³ *) | Rate Change (cents/m ³ *) |
|--------------|-------------|---------------------------------------|---|--|---|--|
| | | | | (a) | (b) | (c) = (b-a) |
| | RATE 115 | | | | | |
| 1.01 | | Customer Charge | | \$637.53 | \$648.36 | \$10.84 |
| 1.02 | | Demand Charge (C | ents/Month/m ³) | 25.1149 | 25.5390 | 0.4240 |
| 1.03 | | Delivery Charge | First 1,000,000 | 0.2623 | 0.2388 | (0.0236) |
| 1.04 | | | Over 1,000,000 | 0.1616 | 0.1375 | (0.0240) |
| 1.05 | | Gas Supply Load B | | 0.0237 | 0.0241 | 0.0004 |
| 1.06 | | Gas Supply Transp | | 0.0241 | 0.0245 | 0.0004 |
| 1.07 | | Gas Supply Transp | | 0.0080 | 0.0082 | 0.0001 |
| 1.08 | | Gas Supply Commo | July - System | 0.0434 | 0.0441 | 0.0008 |
| | | | | | | |
| 2.01 | RATE 125 | Customer Charge | | \$511.97 | \$520.67 | 8.7035 |
| 2.01 | | • | ents/Month/m ³ of Contract Dmnd) | 10.4657 | 10.6389 | 0.1731 |
| 2.02 | | Delivery charge (C | | 10.4007 | 10.0000 | 0.1701 |
| | RATE 135 | DEC - MAR | | | | |
| 3.00 | | Customer Charge | | 117.84 | \$119.84 | \$2.00 |
| 3.01 | | Delivery Charge | First 14,000 | 7.3594 | 7.5809 | 0.2214 |
| 3.02 | | | Next 28,000 | 6.0966 | 6.2685 | 0.1719 |
| 3.03 | | | Over 42,000 | 5.6648 | 5.8024 | 0.1375 |
| 3.04 | | Gas Supply Load B | | 0.0000 | 0.0000 | 0.0000 |
| 3.05 | | Gas Supply Transp | | 0.0241 | 0.0245 | 0.0004 |
| 3.06 3.07 | | Gas Supply Transp Gas Supply Commo | | 0.0080 0.0506 | 0.0082 0.0514 | 0.0001 0.0009 |
| 3.07 | | Gas Supply Comm | July - System | 0.0500 | 0.0514 | 0.0009 |
| | RATE 135 | APR - NOV | | | | |
| 0.01 | 10112 100 | Customer Charge | | 117.84 | \$119.84 | \$2.00 |
| 0.02 | | Delivery Charge | First 14,000 | 2.3658 | 2.4236 | 0.0577 |
| 0.03 | | | Next 28,000 | 1.6398 | 1.6720 | 0.0322 |
| 0.04 | | | Over 42,000 | 1.4305 | 1.4521 | 0.0216 |
| 0.05 | | Gas Supply Load B | - | 0.0000 | 0.0000 | 0.0000 |
| 0.06 | | Gas Supply Transp | | 0.0241 | 0.0245 | 0.0004 |
| 0.07 0.08 | | Gas Supply Transp Gas Supply Commo | | 0.0080 0.0506 | 0.0082 0.0514 | 0.0001 0.0009 |
| 0.08 | | Gas Supply Comm | July - System | 0.0506 | 0.0514 | 0.0009 |
| | RATE 145 | | | | | |
| 4.00 | | Customer Charge | | 126.29 | \$128.44 | \$2.15 |
| 4.01 | | Demand Charge (C | ents/Month/m ³) | 8.4535 | 8.5968 | 0.1433 |
| 4.02 | | Delivery Charge | First 14,000 | 3.1964 | 4.9417 | 1.7453 |
| 4.03 | | | Next 28,000 | 1.8227 | 3.5676 | 1.7449 |
| 4.04 | | | Over 42,000 | 1.2575 | 3.0022 | 1.7447 |
| 4.05 | | Gas Supply Load B | | 0.1467 | 0.1492 | 0.0025 |
| 4.06 | | Gas Supply Transp | | 0.0241 | 0.0245 | 0.0004 |
| 4.07 | | Gas Supply Transp | | 0.0080 | 0.0082 | 0.0001 |
| 4.08 | | Gas Supply Commo | Juliy - System | 0.0471 | 0.0479 | 0.0008 |

| 5.00 | Customer Charge | 286.00 | \$290.86 | \$4.86 |
|------|---|--------|----------|----------|
| 5.01 | Demand Charge (Cents/Month/m ³) | 4.1961 | 4.2673 | 0.0712 |
| 5.02 | Delivery Charge First 1,000,000 | 0.2860 | 0.2714 | (0.0145) |
| 5.03 | Over 1,000,000 | 0.0828 | 0.0680 | (0.0148) |
| 5.04 | Gas Supply Load Balancing | 0.0639 | 0.0650 | 0.0011 |
| 5.05 | Gas Supply Transportation | 0.0241 | 0.0245 | 0.0004 |
| 5.06 | Gas Supply Transportation Dawn | 0.0080 | 0.0082 | 0.0001 |
| 5.07 | Gas Supply Commodity - System | 0.0434 | 0.0441 | 0.0007 |

Notes:

* Cents/m³ unless otherwise noted.

(1) EB-2019-0194 (Draft Rate Order), Exhibit D, Tab 1, Draft Rate Order, Working Papers, Schedule 6, Pg 1-3, Column (d) + EB-2019-0194, Filed 2020-05-25, Exhibit B, Tab 2, Schedule 1, Appendix G, Page 1, Col. (d).
(2) Exhibit D, Tab 1, Rate Order, Working Papers, Schedule 6, Pages 1 - 3, Col. (d).

Filed: 2020-10-06 Filed: 2020-206-0095 EPage 206-001945 Exhibit D Tab 1 Rate Order Working Papers Schedule 6 Page 6 of 6

EGD Rate Zone SUMMARY OF PROPOSED UNIT RATES BY RATE CLASS (con't)

| Line No. | Rate No. | Particulars | EB-2019-0194 Approved Oct 1, 2020 Rates (1) (cents/m ³ *) | 2021 Proposed Rates (2) (cents/m ³ *) | Change (cents/m ³ *) |
|--------------|-------------|--|--|---|------------------------------------|
| | RATE 200 | | (m³) | (b) | (c) = (b-a) |
| 1.00 | KATE 200 | Customer Charge | 0.00 | \$0.00 | \$0.00 |
| 1.00 | | Demand Charge (Cents/Month/m ³) | 15.2302 | 15.4861 | 0.2559 |
| 1.02 | | Delivery Charge | (0.0230) | (0.0216) | (0.0446) |
| 1.03 | | Gas Supply Load Balancing | 0.2841 | 0.2889 | 0.0048 |
| 1.04 | | Gas Supply Transportation | 0.0241 | 0.0245 | 0.0004 |
| 1.05 | | Gas Supply Transportation Dawn | 0.0080 | 0.0082 | 0.0001 |
| 1.06 | | Gas Supply Commodity - System | 0.0434 | 0.0441 | 0.0007 |
| 1.07 | | Gas Supply Commodity - Buy/Sell | 0.0234 | 0.0238 | 0.0004 |
| 2.00 | RATE 300 | FIRM SERVICE Monthly Customer Charge | 511.97 | \$520.67 | \$8.70 |
| 2.01 | | Demand Charge (Cents/Month/m ³) | 28.3138 | 28.7254 | 0.4116 |
| | RATE 325 | Transmission & Compression | | | |
| 3.00 | | Demand Charge - ATV (\$/Month/10 ³ m ³) | 0.2120 | 0.2156 | 0.0036 |
| 3.00 | | Demand Charge - Daily Wdrl. (\$/Month/10 ³ m ³) | 23.3334 | 23.7301 | 0.3967 |
| 3.02 | | Commodity Charge | 0.2952 | 0.3002 | 0.0050 |
| 3.03 | | Storage Demand Charge - ATV (\$/Month/10*3 m³) | 0.2002 | 0.2036 | 0.0034 |
| 3.03 | | Demand Charge - Arv (\$/Month/10 Stre) Demand Charge - Daily Wdrl. (\$/Month/10 ³ m ³) | 22.2599 | 22.6384 | 0.3785 |
| 3.04 3.05 | | Commodity Charge | 0.0535 | 0.0544 | 0.0009 |
| | | | | | |
| | RATE 332 | Transportation Service | | | |
| 4.00 | | Monthly Contract Demand Charge (\$/10 ³ m ³) | 47.6388 | 48.4487 | 0.8099 |
| 4.01 | | Monthly Contract Demand Charge (\$/GJ) | 1.2364 | 1.2574 | 0.0210 |
| | | | | | |

Notes:

* Cents/m³ unless otherwise noted.

(1) EB-2019-0194 (Draft Rate Order), Exhibit D, Tab 1, Draft Rate Order, Working Papers,

Schedule 6, Pg 1-3, Column (d) + EB-2019-0194, Filed 2020-05-25, Exhibit B, Tab 2, Schedule 1, Appendix G, Page 1, Col. (d). (2) Exhibit D, Tab 1, Rate Order, Working Papers, Schedule 6, Pages 1 - 3, Col. (d).

Filed: 2020-00-10-06 EB-2020-0095 ERaigeit1B7 of 145 Tab 1 Rate Order Working Papers Schedule 7 Page 1 of 2

EGD Rate Zone Summary of Approved 2020 Revenue Changes

| | | | 202 | 0 Revenue Changes | | |
|-------|------------------------|----------------|--------------|-------------------|----------------|--------------------|
| | | 2020 Revenue | EB-2019-0273 | EB-2020-0077 | ICM | Updated 2020 |
| Line□ |] | EB-2019-0194 | January 2020 | April 2020 | EB-2019-0194 | Revenue for |
| No. | Particulars (\$000's) | 2020 Rates (1) | QRAM (2) | QRAM (3) | 2020 Rates (4) | EB-2019-0194 |
| | | (a) | (b) | (c) | (d) | (e) = sum of (a:d) |
| | General Service | | | | | |
| 1 | Rate 1 | 843,315 | 244 | (727) | 1,159 | 843,990 |
| 2 | Rate 6 | 344,371 | 234 | (678) | 1,027 | 344,953 |
| 3 | Rate 9 | 3 | - | - | - | 3 |
| 4 | Total General Service | 1,187,688 | 477 | (1,406) | 2,186 | 1,188,946 |
| | Contract Service | | | | | |
| 5 | Rate 100 | - | - | - | 2 | 2 |
| 6 | Rate 110 | 18,095 | 9 | (26) | 71 | 18,149 |
| 7 | Rate 115 | 6,173 | 2 | (5) | 28 | 6,198 |
| 8 | Rate 125 | 11,453 | - | - | 202 | 11,655 |
| 9 | Rate 135 | 1,209 | (0) | (0) | 0 | 1,209 |
| 10 | Rate 145 | 1,337 | 1 | (4) | 2 | 1,336 |
| 11 | Rate 170 | 2,199 | 3 | (9) | 2 | 2,195 |
| 13 | Rate 200 | 2,782 | 8 | (24) | 27 | 2,793 |
| 14 | Rate 300 | 59 | - | - | 0 | 59 |
| 15 | Total Contract Service | 43,307 | 24 | (68) | 334 | 43,597 |
| 16 | Total | 1,230,996 | 501 | (1,474) | 2,521 | 1,232,544 |
| 17 | Storage | 1,821 | 5 | (14) | | 1,812 |
| 18 | Rate 332 | 17,813 | - | - | | 17,813 |
| 19 | Total | 1,250,630 | 506 | (1,488) | 2,521 | 1,252,169 |

Notes:

(1) EB-2019-0194, Draft Rate Order, Exhibit D, Tab 1, Draft Rate Order Working Papers Schedule 2, Col. (e).

(2) EB-2019-0273, Exhibit C, Tab 3, Schedule 2, Page 1, Line 2, Col. 1.

(3) EB-2020-0077, Exhibit C, Tab 3, Schedule 2, Page 1, Line 2, Col. 1.

(4) EB-2019-0194, Filed 2020-05-25, Exhibit B, Tab 2, Schedule 1, Appendix F, Page 1, Col. (b).

Fileded20202006-86 EB-22020-00095 Page E3chribit4D Tab 1 Rate Order Working Papers Schedule 7 Page 2 of 2

EGD Rate Zone Summary of Approved 2020 Total Revenue

| | | Updated 2020 | | | |
|-------|------------------------|------------------|-------------|-------------|--------------------|
| Line□ | | Revenue for | DSM | ICM | Total |
| No. | Particulars (\$000's) | EB-2019-0194 (1) | Revenue (2) | Revenue (3) | Revenue |
| | | (f) | (g) | (h) | (i) = sum of (f:h) |
| | General Service | | | | |
| 1 | Rate 1 | 843,990 | (39,406) | (1,159) | 803,425 |
| 2 | Rate 6 | 344,953 | (21,074) | (1,027) | 322,852 |
| 3 | Rate 9 | 3 | (3) | - | - |
| 4 | Total General Service | 1,188,946 | (60,483) | (2,186) | 1,126,277 |
| | Contract Service | | | | |
| 5 | Rate 100 | 2 | - | (2) | - |
| 6 | Rate 110 | 18,149 | (1,752) | (71) | 16,327 |
| 7 | Rate 115 | 6,198 | (1,319) | (28) | 4,851 |
| 8 | Rate 125 | 11,655 | (110) | (202) | 11,343 |
| 9 | Rate 135 | 1,209 | (255) | (0) | 953 |
| 10 | Rate 145 | 1,336 | (1,597) | (2) | (263 |
| 11 | Rate 170 | 2,195 | (2,195) | (2) | (2 |
| 13 | Rate 200 | 2,793 | (38) | (27) | 2,728 |
| 14 | Rate 300 | 59 | (7) | (0) | 51 |
| 15 | Total Contract Service | 43,597 | (7,275) | (334) | 35,989 |
| 16 | Total | 1,232,544 | (67,757) | (2,521) | - 1,162,266 |
| 17 | Storage | 1,812 | - | - | 1,812 |
| 18 | Rate 332 | 17,813 | - | - | 17,813 |
| 19 | Total | 1,252,169 | (67,757) | (2,521) | 1,181,891 |

Notes:

(1) Exhibit D, Tab 1, Rate Order, Working Papers, Schedule 7, Page 1, Col. (e).

(2) Exhibit D, Tab 1, Rate Order, Working Papers, Schedule 8, Page 1, Col. (a).

(3) Exhibit D, Tab 1, Rate Order, Working Papers, Schedule 7, Page 1, Col. (d).

Filed: 2020-10-06 EB-2020-0095 Page 139 of 145 Filed: 2020-06-30 EB-2020-0095 Exhibit D Tab 1 Rate Order Working Papers Schedule 8 Page 1 of 2

| Line No. | Particulars | DSM Costs (1) (\$'000) | Delivery Volumes (10 ⁶ m ³) | Unit Rates (¢/m³) |
|-------------|--|------------------------------|--|---------------------------|
| | Rate Class | (a) | (b) | (c) = (a)/(b) |
| | Bundled Services | | | |
| 1 | Rate 1 | 39,406 | 5,118.2 | 0.7699 |
| 2 | Rate 6 | 21,074 | 4,923.0 | 0.4281 |
| 3 | Rate 9 | 3 | - | - |
| 4 | Rate 100 | - | 35 | • |
| 5 | Rate 110 | 1,752 | 990.7 | 0.1768 |
| 6 | Rate 115 | 1,319 | 486.5 | 0.2711 |
| 7 | Rate 135 | 255 | 63.8 | 0.4000 |
| 8 | Rate 145 | 1,597 | 28.1 | 5.6821 |
| 9 | Rate 170 | 2,195 | 276.7 | 0.7933 |
| 10 | Rate 200 | 38 | 181.8 | 0.0210 |
| | Unbundled Services | | | |
| 11 | Rate 125 - per m ³ of contract demand | 110 | 111,124.3 | 0.0991 |
| 12 | Rate 300 - per m ³ of contract demand | 7 | 187.2 | 3.9201 |
| 13 | Total 2021 DSM Costs | 67,757 | | |

EGD Rate Zone

Derivation of DSM unit Rates

Effective January 1, 2021

Notes:

(1) Exhibit D, Tab 1, Rate Order, Working Papers, Schedule 8, Page 2, Col. (b).

Filed: 2020-10-06 EB-2020-0095 Page 140 of 145 Filed: 2020-06-30 EB-2020-0095 Exhibit D Tab 1 Rate Order Working Papers Schedule 8 Page 2 of 2

EGD Rate Zone 2020 and 2021 DSM Budget Allocation by Rate Class

| Line⊡ No. | Particulars (\$000's) | Board-Approved 2020 DSM Budget (1) | Board-Approved 2021 DSM Budget (2) | Change |
|--------------|------------------------|---|---|-------------|
| | General Service | (a) | (b) | (c) = (b-a) |
| 1 | Rate 1 | 39,406 | 39,406 | |
| | | | | - |
| 2 | Rate 6 | 21,074 | 21,074 | - |
| 3 | Rate 9 | 3 | 3 | - |
| 4 | Total General Service | 60,483 | 60,483 | - |
| | | | | |
| | Contract Service | | | |
| 5 | Rate 100 | - | - | - |
| 6 | Rate 110 | 1,752 | 1,752 | - |
| 7 | Rate 115 | 1,319 | 1,319 | - |
| 8 | Rate 125 | 110 | 110 | - |
| 9 | Rate 135 | 255 | 255 | - |
| 11 | Rate 145 | 1,597 | 1,597 | - |
| 12 | Rate 170 | 2,195 | 2,195 | - |
| 13 | Rate 200 | 38 | 38 | - |
| 14 | Rate 300 | 7 | 7 | - |
| 15 | Total Contract Service | 7,275 | 7,275 | - |
| 16 | Total | 67,757 | 67,757 | - |

Notes:

(1) EB-2015-0029/EB-2015-0049, Decision and Orders, Section 8, Page 56.

(2) 2021 DSM Budget set to equal the 2020 DSM Budget for 2021 Rates as proposed in EB-2019-0271 (2021 DSM Plans).

Filed: 2020-10-06 Filed: 2020-0095 Filed: 2020-0095 EB-2020-0095 Exhibit D Tab 1 Rate Order Working Papers Schedule 9 Page 1 of 1

N/A

Intentionally Left Blank

EGD Rate Zone Calculation of 2021 Average Use Target Percentage Change Volumetric Adjustments to Enbridge General Service Rate Classes

| Line No. | Particulars (10³m³) | Approved 2020 Billing Units (1) | 2021 Average Use Target % Change (2) | Change in Billing Units | Proposed 2021 Billing Units |
|-------------|-----------------------------|--|---|-------------------------------|--------------------------------------|
| | | (a) | (b) | $(c) = (a \times b)$ | (d) = (a+c) |
| | Rate 1 Delivery | | | | |
| 1 | First 30 m ³ | 691,065 | 2.9% | 19,930 | 710,995 |
| 2 | Next 55 m³ | 962,534 | 2.9% | 27,759 | 990,294 |
| 3 | Next 85 m³ | 1,073,237 | 2.9% | 30,952 | 1,104,189 |
| 3 | Over 170 m ³ | 2,074,678 | 2.9% | 59,834 | 2,134,511 |
| 4 | Total Rate 1 Delivery | 4,801,514 | - | 138,476 | 4,939,989 |
| | Rate 6 Delivery | | | | |
| 5 | First 500 m ³ | 551,939 | 1.0% | 5,365 | 557,303 |
| 6 | Next 1,050 m ³ | 620,682 | 1.0% | 6,033 | 626,715 |
| 7 | Next 4,500 m ³ | 1,098,200 | 1.0% | 10,675 | 1,108,874 |
| 8 | Next 7,000 m ³ | 713,830 | 1.0% | 6,938 | 720,768 |
| 9 | Next 15,250 m ³ | 648,621 | 1.0% | 6,305 | 654,926 |
| 10 | Over 28,300 m ³ | 1,186,986 | 1.0% | 11,538 | 1,198,524 |
| 11 | Total Rate 6 Delivery | 4,820,257 | - | 46,853 | 4,867,110 |
| | Rate 9 Delivery | | | | |
| 12 | First 20,000 m ³ | | - | - | - |
| 13 | Over 20,000 m ³ | | - | - | - |
| 14 | Total Rate 9 Delivery | - | - | - | |

Notes:

(1) Exhibit D, Tab 1, Rate Order Working Papers, Schedule 5, Column (a)

(2) Exhibit D, Tab 1, Rate Order, Working Papers, Schedule 10, Page 2, Line 1, Col. (d).

EGD Rate Zone

Calculation of 2021 Forecast Normalized Average Use Percentage Change to General Service Rate Classes

| Line No. | Particulars (10 ³ m ³) | 2020 Board-Approved Average Use (1) | 2021 Forecast Average Use (2) | Normalized Average Use Variance | 2021 Norm. Average Use % Change |
|-------------|---|---|-------------------------------------|---------------------------------------|---------------------------------------|
| | General Service | (a) | (b) | (c) = (a) - (b) | (d) = (c / a) |
| 1 | Rate 1 | 2,383 | 2,452 | 69 | 2.9% |
| 2 | Rate 6 | 28,610 | 28,889 | 278 | 1.0% |
| 3 | Rate 9 | - | - | - | - |

Notes:

(1) 2020 Normalized Average Use calculated using 2020 weather normal.

(2) 2021 Normalized Average Use calculated using 2021 weather normal.

EGD Rate Zone Calculation of 2021 LRAM Target Percentage Change Volumetric Adjustments to Enbridge Contract Service Rate Classes

| Line No. | Particulars (10³m³) | Approved 2020 Billing Units (1) | 2021 LRAM Target % Change | Change in Billing Units (2) | Proposed 2021 Billing Units |
|-------------|----------------------------------|--|------------------------------------|--------------------------------------|--------------------------------------|
| | | (a) | (b) = (d-a)/(a) | (c) | (d) = (a+c) |
| | Rate 100 Delivery | | | | |
| 1 | Per cubic metre of gas delivered | | - | - | |
| 2 | Total Rate 100 Delivery | - | - | - | |
| | Rate 110 Delivery | | | | |
| 3 | First 1,000,000 m ³ | 632,736 | -0.4% | (2,472) | 630,264 |
| 4 | Over 1,000,000 m ³ | 147,485 | -0.4% | (576) | 146,909 |
| 5 | Total Rate 110 Delivery | 780,221 | | (3,048) | 777,173 |
| | Rate 115 Delivery | | | | |
| 6 | First 1,000,000 m ³ | 169,525 | -0.4% | (758) | 168,766 |
| 7 | Over 1,000,000 m ³ | 369,148 | -0.4% | (1,652) | 367,497 |
| 8 | Total Rate 115 Delivery | 538,673 | | (2,410) | 536,263 |
| | Rate 135 Delivery | | | | |
| 9 | First 14,000 m ³ | 5,111 | -1.5% | (78) | 5,033 |
| 10 | Next 28,000 m ³ | 9,636 | -1.4% | (134) | 9,502 |
| 11 | Over 42,000 m ³ | 49,146 | -1.0% | (497) | 48,649 |
| 12 | Total Rate 135 Delivery | 63,893 | | (709) | 63,184 |
| | Rate 145 Delivery | | | | |
| 13 | First 14,000 m ³ | 5,087 | 0.0% | (2) | 5,085 |
| 14 | Next 28,000 m ³ | 9,100 | 0.0% | (3) | 9,097 |
| 15 | Over 42,000 m ³ | 35,405 | 0.0% | (11) | 35,393 |
| 16 | Total Rate 145 Delivery | 49,592 | | (16) | 49,576 |
| | Rate 170 Delivery | | | | |
| 17 | First 1,000,000 m³ | 190,857 | -0.1% | (284) | 190,573 |
| 18 | Over 1,000,000 m ³ | 95,838 | -0.1% | (143) | 95,695 |
| 19 | Total Rate 170 Delivery | 286,695 | | (427) | 286,267 |

Notes:

(1) Exhibit D, Tab 1, Rate Order Working Papers, Schedule 5, Column (a)

(2) Exhibit D, Tab 1, Rate Order, Working Papers, Schedule 11, Page 2, Col. (d).

Filed: 2020-10-06 EB-2020-0095 Page 145 of 145 Filed: 2020-06-30 EB-2020-0095 Exhibit D Tab 1 Rate Order Working Papers Schedule 11 Page 2 of 2

EGD Rate Zone 2021 DSM Volumetric Adjustment for Contract Market

| Line No. | Particulars (10 ³ m ³) | 2020 Fully Effective DSM Volumes | 2020 Partially Effective DSM Volumes in Base Year | 2021 Partially Effective DSM Volumes for LRAM | 2021 Volumetric Adjustment |
|-------------|---|-------------------------------------|--|--|-------------------------------|
| | | (a) | (b) | (c) | (d) = (a) - (b) + (c) |
| | Contract Service | | | | |
| 1 | Rate 100 | 0 | 0 | 369 | 369 |
| 2 | Rate 110 | 3,457 | 1,873 | 1,464 | 3,048 |
| 3 | Rate 115 | 1,259 | 682 | 1,833 | 2,410 |
| 4 | Rate 135 | 711 | 385 | 383 | 709 |
| 5 | Rate 145 | 35 | 19 | 0 | 16 |
| 6 | Rate 170 | 556 | 301 | 172 | 427 |
| 7 | Total | 6,019 | 3,260 | 3,852 | 6,611 |

APPENDIX B

DRAFT INTERIM RATE ORDER – UNION RATE ZONES

Filed: 2020-10-06 EB-2020-0095 Exhibit D Tab 2 Rate Order Appendix A Page 1 of 17

ENBRIDGE GAS INC. Union North Summary of Changes to Sales Rates

| Rate 01A - Small Volume General Firm Service | Rate 01A - Sma | Volume Gene | eral Firm Service |
|--|----------------|-------------|-------------------|
|--|----------------|-------------|-------------------|

| Line No. | Particulars (cents/m³) | EB-2020-0195 Approved October 1, 2020 Rate | Rate Change | EB-2020-0095 Approved January 1, 2021 Rate |
|-------------|--|---|----------------|---|
| | | (a) | (b) | (c) |
| 1 | Monthly Charge - All Zones | \$22.50 | \$0.37 | \$22.87 |
| | Monthly Delivery Charge - All Zones | | | |
| 2 | First 100 m ³ | 9.5316 | 0.2422 | 9.7738 |
| 3 | Next 200 m ³ | 9.2870 | 0.2362 | 9.5232 |
| 4 | Next 200 m ³ | 8.8999 | 0.2264 | 9.1263 |
| 5 | Next 500 m ³ | 8.5446 | 0.2175 | 8.7621 |
| 6 | Over 1,000 m ³ | 8.2510 | 0.2101 | 8.4611 |
| 7 | Delivery - Price Adjustment (All Volumes) | 0.0420 (1) | | 0.0420 (1) |
| | Carbon Charges | | | |
| 8 | Federal Carbon Charge (if applicable) | 5.8700 | | 5.8700 |
| 9 | Facility Carbon Charge (in addition to Delivery Charge) | 0.0088 | | 0.0088 |
| 10 | Federal Carbon Charge - Price Adjustment | 2.3662 (2) | | 2.3662 (2) |
| | Gas Transportation Service | | | |
| 11 | Union North West Zone | 5.4837 | 0.0001 | 5.4838 |
| 12 | Union North East Zone | 2.0792 | 0.0024 | 2.0816 |
| 13 | Transportation - Price Adjustment (Union North West) | 0.1853 (3) | | 0.1853 (3) |
| 14 | Transportation - Price Adjustment (Union North East) | (0.9445) (3) | | (0.9445) (3) |
| | Storage Service | | | |
| 15 | Union North West Zone | 2.0265 | 0.0294 | 2.0559 |
| 16 | Union North East Zone | 5.0081 | 0.0433 | 5.0514 |
| 17 | Storage - Price Adjustment (Union North West) | - | | |
| 18 | Storage - Price Adjustment (Union North East) | - | | - |
| | Commodity Cost of Gas and Fuel | | | |
| 19 | Union North West Zone | 10.6669 | 0.0034 | 10.6703 |
| 20 | Union North East Zone | 12.5995 | 0.0034 | 12.6029 |
| 21 | Commodity and Fuel - Price Adjustment (Union North West) | (1.0114) (4) | | (1.0114) (4) |
| 22 | Commodity and Fuel - Price Adjustment (Union North East) | 0.5702 (5) | | 0.5702 (5) |
| 23 | System Expansion Surcharge (if applicable) | 23.0000 | | 23.0000 |

Notes:

(1) Includes a temporary charge of 0.0420 cents/m³ expiring December 31, 2020.

(2) Includes a temporary charge of 2.3662 cents/m³ expiring December 31, 2020.

(3) Prospective recovery of gas supply deferral accounts.

(4) Prospective recovery of gas supply deferral accounts and rate mitigation of (2.0000) cents/m³ effective October 1, 2020 to December 31, 2020.

(5) Prospective recovery of gas supply deferral accounts.

Filed: 2020-10-06 EB-2020-0095 Exhibit D Tab 2 Rate Order Appendix A Page 2 of 17

ENBRIDGE GAS INC. Union North Summary of Changes to Sales Rates

Rate 10 - Large Volume General Firm Service

| Line No. | Particulars (cents/m³) | EB-2020-0195 Approved October 1, 2020 Rate | Rate Change | EB-2020-0095 Approved January 1, 2021 Rate |
|-------------|--|---|----------------|---|
| | | (a) | (b) | (c) |
| 1 | Monthly Charge - All Zones | \$72.68 | \$1.22 | \$73.90 |
| | Monthly Delivery Charge - All Zones | | | |
| 2 | First 1,000 m ³ | 8.3429 | 0.0615 | 8.4044 |
| 3 | Next 9,000 m ³ | 6.7677 | 0.0506 | 6.8183 |
| 4 | Next 20,000 m ³ | 5.9082 | 0.0238 | 5.9320 |
| 5 | Next 70,000 m ³ | 5.3299 | 0.0220 | 5.3519 |
| 6 | Over 100,000 m ³ | 3.1388 | 0.0146 | 3.1534 |
| 7 | Delivery - Price Adjustment (All Volumes) | 0.0144 (1) | | 0.0144 (1) |
| | Carbon Charges | | | |
| 8 | Federal Carbon Charge (if applicable) | 5.8700 | | 5.8700 |
| 9 | Facility Carbon Charge (in addition to Delivery Charge) | 0.0088 | | 0.0088 |
| 10 | Federal Carbon Charge - Price Adjustment | 2.7752 | | 2.7752 |
| | Gas Transportation Service | | | |
| 11 | Union North West Zone | 4.8013 | 0.0001 | 4.8014 |
| 12 | Union North East Zone | 1.9020 | 0.0042 | 1.9062 |
| 13 | Transportation - Price Adjustment (Union North West) | 0.1853 (2) | | 0.1853 (2) |
| 14 | Transportation - Price Adjustment (Union North East) | (0.9445) (2) | | (0.9445) (2) |
| | Storage Service | | | |
| 15 | Union North West Zone | 1.5007 | (0.0032) | 1.4975 |
| 16 | Union North East Zone | 3.5148 | (0.0271) | 3.4877 |
| 17 | Storage - Price Adjustment (Union North West) | - | | - |
| 18 | Storage - Price Adjustment (Union North East) | - | | - |
| | Commodity Cost of Gas and Fuel | | | |
| 19 | Union North West Zone | 10.6669 | 0.0034 | 10.6703 |
| 20 | Union North East Zone | 12.5995 | 0.0034 | 12.6029 |
| 21 | Commodity and Fuel - Price Adjustment (Union North West) | (1.0114) (3) | | (1.0114) (3) |
| 22 | Commodity and Fuel - Price Adjustment (Union North East) | 0.5702 (4) | | 0.5702 (4) |
| 23 | System Expansion Surcharge (if applicable) | 23.0000 | | 23.0000 |

Notes:

Includes a temporary charge of 0.0144 cents/m³ expiring December 31, 2020.
 Prospective recovery of gas supply deferral accounts.

(3) Prospective recovery of gas supply deferral accounts and rate mitigation of (2.0000) cents/m³ effective October 1, 2020 to December 31, 2020.

(4) Prospective recovery of gas supply deferral accounts.

Filed: 2020-10-06 EB-2020-0095 Exhibit D Tab 2 Rate Order Appendix A Page 3 of 17

ENBRIDGE GAS INC. Union North Summary of Changes to Sales Rates Rate 20 - Medium Volume Firm Service

| Line No. | Particulars (cents/m³) | EB-2020-0195 Approved October 1, 2020 Rate | Rate Change | EB-2020-0095 Approved January 1, 2021 Rate |
|-------------|--|---|----------------|---|
| | | (a) | (b) | (c) |
| 1 | Monthly Charge | \$987.42 | \$30.48 | \$1,017.90 |
| | Delivery Demand Charge | | | |
| 2 | First 70,000 m ³ | 32.7557 | 0.6267 | 33.3824 |
| 3 | All over 70,000 m³ | 19.2619 | 0.3686 | 19.6305 |
| | Delivery Commodity Charge | | | |
| 4 | First 852,000 m ³ | 0.7057 | 0.0159 | 0.7216 |
| 5 | All over 852,000 m ³ | 0.5013 | 0.0115 | 0.5128 |
| | Carbon Charges | | | |
| 6 | Federal Carbon Charge (if applicable) | 5.8700 | | 5.8700 |
| 7 | Facility Carbon Charge (in addition to Delivery Charge) | 0.0088 | | 0.0088 |
| | Monthly Gas Supply Demand Charge | | | |
| 8 | Union North West Zone | 47.9510 | 0.1447 | 48.0957 |
| 9 | Union North East Zone | 39.7379 | 0.1428 | 39.8807 |
| 10 | Gas Supply Demand - Price Adjustment (All Zones) | | | - |
| | Commodity Transportation 1 | | | |
| 11 | Union North West Zone | 2.9283 | 0.0053 | 2.9336 |
| 12 | Union North East Zone | 1.2942 | 0.0043 | 1.2985 |
| 13 | Transportation 1 - Price Adjustment (Union North West) | 0.1853 (1) | | 0.1853 (1) |
| 14 | Transportation 1 - Price Adjustment (Union North East) | (0.9445) (1) | | (0.9445) (1) |
| | Commodity Transportation 2 | | | |
| 15 | Union North West Zone | - | | - |
| 16 | Union North East Zone | - | | - |
| | Commodity Cost of Gas and Fuel | | | |
| 17 | Union North West Zone | 10.2964 | 0.0034 | 10.2998 |
| 18 | Union North East Zone | 12.1606 | 0.0034 | 12.1640 |
| 19 | Commodity and Fuel - Price Adjustment (Union North West) | (1.0114) (1) | | (1.0114) (1) |
| 20 | Commodity and Fuel - Price Adjustment (Union North East) | 0.5702 (1) | | 0.5702 (1) |
| | Bundled Storage Service (\$/GJ) | | | |
| 21 | Monthly Demand Charge | 16.456 | 0.131 | 16.587 |
| 22 | Commodity Charge | 0.212 | 0.003 | 0.215 |
| 23 | Storage Demand - Price Adjustment | | | - |
| | | | | |

Notes:

(1) Prospective recovery of gas supply deferral accounts.

Filed: 2020-10-06 EB-2020-0095 Exhibit D Tab 2 Rate Order Appendix A Page 4 of 17

ENBRIDGE GAS INC. Union North Summary of Changes to Sales Rates

Rate 100 - Large Volume High Load Factor Firm Service

| Line No. | Particulars (cents/m³) | EB-2020-0195 Approved October 1, 2020 <u>Rate</u> (a) | Rate Change (b) | EB-2020-0095 Approved January 1, 2021 Rate (c) |
|-------------|--|---|-----------------------|--|
| 1 | Monthly Charge | \$1,483.00 | \$38.96 | \$1,521.96 |
| | Delivery Demand Charge | | | |
| 2 | All Zones | 18.7270 | 0.2652 | 18.9922 |
| | Delivery Commodity Charge | | | |
| 3 | All Zones | 0.2682 | 0.0043 | 0.2725 |
| 4 | Carbon Charges | 5.0700 | | E 0 7 00 |
| 4 5 | Federal Carbon Charge (if applicable) Facility Carbon Charge (in addition to Delivery Charge) | 5.8700 0.0088 | | 5.8700 0.0088 |
| | Monthly Gas Supply Demand Charge | | | |
| 6 | Union North West Zone | 91.3301 | (0.0049) | 91.3252 |
| 7 | Union North East Zone | 125.8639 | (0.0064) | 125.8575 |
| 8 | Gas Supply Demand - Price Adjustment (All Zones) | | | - |
| | Commodity Transportation 1 | | | |
| 9 | Union North West Zone | 5.1144 | 0.0059 | 5.1203 |
| 10 | Union North East Zone | 7.1855 | 0.0083 | 7.1938 |
| 11 | Transportation 1 - Price Adjustment (Union North West) | - | | - |
| 12 | Transportation 1 - Price Adjustment (Union North East) | - | | - |
| | Commodity Transportation 2 | | | |
| 13 | Union North West Zone | - | | - |
| 14 | Union North East Zone | - | | - |
| | Commodity Cost of Gas and Fuel | | | |
| 15 | Union North West Zone | 10.2964 | 0.0034 | 10.2998 |
| 16 | Union North East Zone | 12.1606 | 0.0034 | 12.1640 |
| 17 | Commodity and Fuel - Price Adjustment (Union North West) | (1.0114) (1) | | (1.0114) (1) |
| 18 | Commodity and Fuel - Price Adjustment (Union North East) | 0.5702 (1) | | 0.5702 (1) |
| | Bundled Storage Service (\$/GJ) | | | |
| 19 | Monthly Demand Charge | 16.456 | 0.131 | 16.587 |
| 20 | Commodity Charge | 0.212 | 0.003 | 0.215 |
| 21 | Storage Demand - Price Adjustment | - | | - |
| | | | | |

Notes: (1) Prospective recovery of gas supply deferral accounts.

Filed: 2020-10-06 EB-2020-0095 Exhibit D Tab 2 Rate Order Appendix A Page 5 of 17

ENBRIDGE GAS INC. Union North Summary of Changes to Sales Rates

| Line No. | Particulars (cents/m³) | EB-2020-0195 Approved October 1, 2020 Rate (a) | Rate Change (b) | EB-2020-0095 Approved January 1, 2021 Rate (c) |
|-------------|---|--|-----------------------|--|
| | Rate 25 - Large Volume Interruptible Service | | | |
| 1 | Monthly Charge | \$327.82 | \$12.09 | \$339.91 |
| | Delivery Charge - All Zones (1) | | | |
| 2 | Maximum | 5.4426 | 0.0320 | 5.4746 |
| | Carbon Charges | | | |
| 3 | Federal Carbon Charge (if applicable) | 5.8700 | | 5.8700 |
| 4 | Facility Carbon Charge (in addition to Delivery Charge) | 0.0088 | | 0.0088 |
| | Gas Supply Charges - All Zones | | | |
| 5 | Minimum | 1.4848 | | 1.4848 |
| 6 | Maximum | 675.9484 | | 675.9484 |

<u>Notes:</u> (1) Refer to Appendix C.

Filed: 2020-10-06 EB-2020-0095 Exhibit D Tab 2 Rate Order Appendix A Page 6 of 17

ENBRIDGE GAS INC. Union South Summary of Changes to Sales Rates

| Line No. | Particulars (cents/m ³) | EB-2020-0195 Approved October 1, 2020 Rate (a) | Rate Change (b) | EB-2020-0095 Approved January 1, 2021 Rate (c) |
|-------------|---|--|-----------------------|--|
| | Utility Sales | | | |
| 1 | Commodity and Fuel | 12.3171 | 0.0034 | 12.3205 |
| 2 | Commodity and Fuel - Price Adjustment | 0.5395 (1) | | 0.5395 (1) |
| 3 | Transportation | | | |
| 4 | Total Gas Supply Commodity Charge | 12.8566 | 0.0034 | 12.8600 |
| | M4 Firm Commercial/Industrial | | | |
| 5 | Minimum annual gas supply commodity charge | 0.1949 | 0.0034 | 0.1983 |
| | M4 / M5A Interruptible Commercial/Industrial | | | |
| 6 | Minimum annual gas supply commodity charge | 0.1949 | 0.0034 | 0.1983 |
| | Storage and Transportation Supplemental Services - Rate T1, Rate T2 & Rate T3 | <u>\$/GJ</u> | | <u>\$/GJ</u> |
| | Monthly demand charges: (\$/GJ) | | | |
| 7 | Firm gas supply service | 45.261 | | 45.261 |
| 8 | Firm backstop gas | 1.418 | 0.044 | 1.462 |
| | Commodity charges: | | | |
| 9 | Gas supply | 3.158 | | 3.158 |
| 10 | Backstop gas | 3.624 | 0.005 | 3.630 |
| 11 | Reasonable Efforts Backstop Gas | 4.731 | 0.056 | 4.787 |
| 12 | Supplemental Inventory | Note (2) | | Note (2) |
| 13 | Supplemental Gas Sales Service (cents/m ³) | 15.3275 | 0.1892 | 15.5167 |
| 14 | Failure to Deliver | 2.912 | 0.055 | 2.967 |
| 15 | Discretionary Gas Supply Service (DGSS) | Note (3) | | Note (3) |

Notes:

(1) Prospective recovery of gas supply deferral accounts.

(2) The charge for banked gas purchases shall be the higher of the daily spot gas cost at Dawn in the month of or the month following the month in which gas is sold under this rate and shall not be less than Union's approved weighted average cost of gas.(3) Reflects the "back to back" price plus gas supply administration charge.

Filed: 2020-10-06 EB-2020-0095 Exhibit D Tab 2 Rate Order Appendix A Page 7 of 17

ENBRIDGE GAS INC. Union South Summary of Changes to Sales Rates

| Line No. | Particulars (cents/m³) | EB-2020-0195 Approved October 1, 2020 Rate | Rate Change | EB-2020-0095 Approved January 1, 2021 Rate |
|-------------|--|---|----------------|---|
| | | (a) | (b) | (c) |
| 1 | <u>Rate M1 - Small Volume General Service Rate</u> Monthly Charge | \$22.50 | \$0.37 | \$22.87 |
| 2 | First 100 m ³ | 5.4885 | 0.1843 | 5.6728 |
| 3 | Next 150 m ³ | 5.2131 | 0.1751 | 5.3882 |
| 4 | All over 250 m ³ | 4.5020 | 0.1509 | 4.6529 |
| 5 | Delivery - Price Adjustment (All Volumes) | 0.0360 (1) | | 0.0360 (1) |
| | Carbon Charges | | | |
| 6 | Federal Carbon Charge (if applicable) | 5.8700 | | 5.8700 |
| 7 | Facility Carbon Charge (in addition to Delivery Charge) | 0.0088 | | 0.0088 |
| 8 | Federal Carbon Charge - Price Adjustment | 2.4710 (2) | | 2.4710 (2) |
| 9 | Storage Service | 0.7692 | 0.0326 | 0.8018 |
| 10 | Storage - Price Adjustment | | | |
| 11 | System Expansion Surcharge (if applicable) | 23.0000 | | 23.0000 |
| | Rate M2 - Large Volume General Service Rate | | | |
| 12 | Monthly Charge | \$72.68 | \$1.22 | \$73.90 |
| 13 | First 1,000 m ³ | 4.9531 | 0.1465 | 5.0996 |
| 14 | Next 6,000 m ³ | 4.8626 | 0.1439 | 5.0065 |
| 15 | Next 13,000 m ³ | 4.5932 | 0.1216 | 4.7148 |
| 16 | All over 20,000 m ³ | 4.2686 | 0.1131 | 4.3817 |
| 17 | Delivery - Price Adjustment (All Volumes) | 0.0119 (3) | | 0.0119 (3) |
| | Carbon Charges | | | |
| 18 | Federal Carbon Charge (if applicable) | 5.8700 | | 5.8700 |
| 19 | Facility Carbon Charge (in addition to Delivery Charge) | 0.0088 | | 0.0088 |
| 20 | Federal Carbon Charge - Price Adjustment | 2.5161 (4) | | 2.5161 (4) |
| 21 | Storage Service | 0.6709 | 0.0308 | 0.7017 |
| 22 | Storage - Price Adjustment | - | | - |
| 23 | System Expansion Surcharge (if applicable) | 23.0000 | | 23.0000 |
| | | | | |

Notes:

Includes a temporary charge of 0.0360 cents/m³ expiring December 31, 2020.
 Includes a temporary charge of 2.4710 cents/m³ expiring December 31, 2020.

(3) Includes a temporary charge of 0.0119 cents/m³ expiring December 31, 2020.

(4) Includes a temporary charge of 2.5161 cents/m³ expiring December 31, 2020.

Filed: 2020-10-06 EB-2020-0095 Exhibit D Tab 2 Rate Order Appendix A Page 8 of 17

ENBRIDGE GAS INC. Union South Summary of Changes to Sales Rates

| Line No. | Particulars (cents/m³) | EB-2020-0195 Approved October 1, 2020 Rate (a) | Rate Change (b) | EB-2020-0095 Approved January 1, 2021 Rate (c) |
|-------------|--|--|-----------------------|--|
| | | (3) | | (0) |
| | Rate M4 - Firm comm/ind contract rate | | | |
| | Monthly demand charge: | | | |
| 1 | First 8,450 m ³ | 64.1235 | 0.6041 | 64.7276 |
| 2 | Next 19,700 m ³ | 30.1975 | 0.2709 | 30.4684 |
| 3 | All over 28,150 m ³ | 25.7891 | 0.2276 | 26.0167 |
| | Mandala de Barna a como e 20 a de como | | | |
| Λ | Monthly delivery commodity charge: First block | 1.4604 | 0.1652 | 1.6256 |
| 4 5 | All remaining use | 0.5307 | 0.0635 | 0.5942 |
| 5 | An remaining use | 0.5507 | 0.0035 | 0.0942 |
| 6 | Delivery - Price Adjustment (All Volumes) | | | - |
| | Carbon Charges | | | |
| 7 | Federal Carbon Charge (if applicable) | 5.8700 | | 5.8700 |
| 8 | Facility Carbon Charge (in addition to Delivery Charge) | 0.0088 | | 0.0088 |
| | | | 0 4 0 0 0 | |
| 9 | Minimum annual firm delivery commodity charge | 1.6553 | 0.1686 | 1.8239 |
| | Interruptible contracts (1) | | | |
| 10 | Monthly Charge | \$695.73 | \$16.67 | \$712.40 |
| | Daily delivery commodity charge: | | + | •••••• |
| 11 | 2,400 m ³ to 17,000 m ³ | 2.9928 | 0.1811 | 3.1739 |
| 12 | 17,000 m ³ to 30,000 m ³ | 2.8629 | 0.1811 | 3.0440 |
| 13 | 30,000 m ³ to 50,000 m ³ | 2.7946 | 0.1811 | 2.9757 |
| 14 | 50,000 m ³ to 60,000 m ³ | 2.7467 | 0.1811 | 2.9278 |
| 15 | Delivery - Price Adjustment (All Volumes) | | | - |
| | Carbon Charges | | | |
| 16 | Federal Carbon Charge (if applicable) | 5.8700 | | 5.8700 |
| 17 | Facility Carbon Charge (in addition to Delivery Charge) | 0.0088 | | 0.0088 |
| | | | | |
| 18 | Minimum annual interruptible delivery commodity charge | 3.1877 | 0.1845 | 3.3722 |
| | Rate M5A - interruptible comm/ind contract | | | |
| | Firm contracts (1) | | | |
| 19 | Monthly demand charge | 37.6710 | 1.5590 | 39.2300 |
| 20 | Monthly delivery commodity charge | 2.4277 | 0.1458 | 2.5735 |
| 21 | Delivery - Price Adjustment (All Volumes) | | | - |
| | Carbon Charges | | | |
| 22 | Federal Carbon Charge (if applicable) | 5.8700 | | 5.8700 |
| 23 | Facility Carbon Charge (in addition to Delivery Charge) | 0.0088 | | 0.0088 |
| | Interruptible contracts (1) | | | |
| 24 | Monthly Charge | \$695.73 | \$16.67 | \$712.40 |
| 27 | Daily delivery commodity charge: | 4030.73 | φ10.07 | ψη 12.40 |
| 25 | $2,400 \text{ m}^3 \text{ to } 17,000 \text{ m}^3$ | 2.9928 | 0.1811 | 3.1739 |
| 26 | 17,000 m ³ to 30,000 m ³ | 2.8629 | 0.1811 | 3.0440 |
| 27 | 30,000 m ³ to 50,000 m ³ | 2.7946 | 0.1811 | 2.9757 |
| 28 | 50,000 m ³ to 60,000 m ³ | 2.7467 | 0.1811 | 2.9278 |
| 29 | Delivery - Price Adjustment (All Volumes) | | | - |
| | Orahan Ohanna | | | |
| 20 | Carbon Charges | E 07 00 | | E 0700 |
| 30 31 | Federal Carbon Charge (if applicable) Facility Carbon Charge (in addition to Delivery Charge) | 5.8700 0.0088 | | 5.8700 0.0088 |
| 31 | r acting Carbon Charge (in addition to Derivery Charge) | 0.0066 | | 0.0000 |
| 32 | Minimum annual interruptible delivery commodity charge | 3.1877 | 0.1845 | 3.3722 |
| | | | | |

Notes: (1) Price changes to individual interruptible and seasonal contract rates are provided in Appendix C.

Filed: 2020-10-06 EB-2020-0095 Exhibit D Tab 2 Rate Order Appendix A Page 9 of 17

ENBRIDGE GAS INC. Union South Summary of Changes to Sales Rates

| Line No. | Particulars (cents/m³) | EB-2020-0195 Approved October 1, 2020 Rate | Rate Change | EB-2020-0095 Approved January 1, 2021 Rate |
|-------------|---|---|----------------|---|
| | | (a) | (b) | (c) |
| | Rate M7 - Special large volume contract | | | |
| | Firm | | | |
| 1 | Monthly demand charge | 34.8069 | (0.8075) | 33.9994 |
| 2 | Monthly delivery commodity charge | 0.2483 | 0.0024 | 0.2507 |
| 3 | Delivery - Price Adjustment | - | | - |
| | Interruptible (1) | | | |
| | Monthly delivery commodity charge: | | () | |
| 4 | Maximum | 6.3181 | (0.0823) | 6.2358 |
| 5 | Delivery - Price Adjustment | | | - |
| | Seasonal (1) | | | |
| | Monthly delivery commodity charge: | | | |
| 6 | Maximum | 6.0740 | (0.0823) | 5.9917 |
| 7 | Delivery - Price Adjustment | - | | - |
| | Carbon Charges | | | |
| 8 | Federal Carbon Charge (if applicable) | 5.8700 | | 5.8700 |
| 9 | Facility Carbon Charge (in addition to Delivery Charge) | 0.0088 | | 0.0088 |
| | Rate M9 - Large wholesale service | | | |
| 10 | Monthly demand charge | 24.3598 | 0.9446 | 25.3044 |
| 11 | Monthly delivery commodity charge | 0.1353 | 0.0056 | 0.1409 |
| 12 | Delivery - Price Adjustment | - | | - |
| | Carbon Charges | | | |
| 13 | Federal Carbon Charge (if applicable) | 5.8700 | | 5.8700 |
| 14 | Facility Carbon Charge (in addition to Delivery Charge) | 0.0088 | | 0.0088 |
| . – | Rate M10 - Small wholesale service | | | |
| 15 | Monthly delivery commodity charge | 7.6393 | 0.1207 | 7.7600 |
| 15 | Carbon Charges | | | |
| 16 17 | Federal Carbon Charge (if applicable) | 5.8700 | | 5.8700 0.0088 |
| 17 | Facility Carbon Charge (in addition to Delivery Charge) | 0.0088 | | 0.0068 |

Notes: (1) Price changes to individual interruptible and seasonal contract rates are provided in Appendix C.

Filed: 2020-10-06 EB-2020-0095 Exhibit D Tab 2 Rate Order Appendix A Page 10 of 17

ENBRIDGE GAS INC. Union South Summary of Changes to Contract Carriage Rates

| Line No. | Particulars (cents/m³) | EB-2020-0195 Approved October 1, 2020 Rate | Rate Change | EB-2020-0095 Approved January 1, 2021 Rate |
|-------------|--|---|----------------|---|
| | | (a) | (b) | (c) |
| | Contract Carriage Service | | | |
| | Rate T1 - Storage and Transportation | | | |
| | | | | |
| | <u>Storage (\$ / GJ)</u> Monthly demand charges: | | | |
| 1 | Firm space | 0.011 | 0.001 | 0.012 |
| | Firm Injection/Withdrawal Right | | | |
| 2 | Union provides deliverability inventory | 1.598 | 0.033 | 1.631 |
| 3 | Customer provides deliverability inventory | 1.355 | 0.033 | 1.388 |
| 4 | Firm incremental injection | 1.355 | 0.033 | 1.388 |
| 5 | Interruptible withdrawal | 1.355 | 0.033 | 1.388 |
| | Commodity charges: | | | |
| 6 | Withdrawal | 0.025 | | 0.025 |
| 7 | Customer provides compressor fuel | 0.012 | | 0.012 0.025 |
| 8 9 | Injection Customer provides compressor fuel | 0.025 0.012 | | 0.025 |
| 10 | Storage fuel ratio - customer provides fuel | 0.417% | 0.007% | 0.424% |
| | <u>Transportation (cents / m³)</u> | | | |
| 11 | Monthly demand charge first 28,150 m ³ | 42.4963 | 0.1383 | 42.6346 |
| 12 | Monthly demand charge next 112,720 m ³ | 29.9909 | 0.0955 | 30.0864 |
| | Firm commodity charges: | | | |
| 13 | Union provides compressor fuel - All volumes | 0.1473 | 0.0056 | 0.1529 |
| 14 | Customer provides compressor fuel - All volumes | 0.1054 | 0.0052 | 0.1106 |
| | Interruptible commodity charges: (1) | | | |
| 15 | Maximum - Union provides compressor fuel | 6.3181 | (0.0823) | 6.2358 |
| 16 | Maximum - customer provides compressor fuel | 6.2762 | (0.0827) | 6.1935 |
| | Carbon Charges | | | |
| 17 | Federal Carbon Charge (if applicable) | 5.8700 | | 5.8700 |
| 18 | Facility Carbon Charge (in addition to Transportation Commodity Charge(s)) | 0.0088 | | 0.0088 |
| 19 | Transportation fuel ratio - customer provides fuel | 0.338% | 0.003% | 0.341% |
| | Authorized overrun services Storage (\$ / GJ) | | | |
| | Commodity charges | | | |
| 20 | Injection / Withdrawals | 0.093 | 0.002 | 0.095 |
| 21 | Customer provides compressor fuel | 0.065 | 0.001 | 0.066 |
| 22 | Transportation commodity charge (cents/m ³) | 1.5444 | 0.0102 | 1.5546 |
| 23 | Customer provides compressor fuel | 1.5025 | 0.0098 | 1.5123 |
| | Carbon Charges | | | |
| 24 | Federal Carbon Charge (if applicable) | 5.8700 | | 5.8700 |
| 25 | Facility Carbon Charge (in addition to Transportation Commodity Charge) | 0.0088 | | 0.0088 |
| 26 | Monthly Charge | \$1,998.27 | \$41.74 | \$2,040.01 |
| | | | | |

Notes:

(1) Price changes to individual interruptible contract rates are provided in Appendix C.

Filed: 2020-10-06 EB-2020-0095 Exhibit D Tab 2 Rate Order Appendix A Page 11 of 17

ENBRIDGE GAS INC. Union South Summary of Changes to Contract Carriage Rates

| Line No. | Particulars (cents/m³) | EB-2020-0195 Approved October 1, 2020 Rate | Rate Change | EB-2020-0095 Approved January 1, 2021 Rate |
|-------------|--|---|----------------|---|
| | | (a) | (b) | (c) |
| | Contract Carriage Service | | | |
| | Rate T2 - Storage and Transportation | | | |
| | | | | |
| | <u>Storage (\$ / GJ)</u> Monthly demand charges: | | | |
| 1 | Firm space | 0.011 | 0.001 | 0.012 |
| | Firm Injection/Withdrawal Right | | | |
| 2 | Union provides deliverability inventory | 1.598 | 0.033 | 1.631 |
| 3 | Customer provides deliverability inventory | 1.355 | 0.033 | 1.388 |
| 4 5 | Firm incremental injection Interruptible withdrawal | 1.355 1.355 | 0.033 0.033 | 1.388 1.388 |
| 0 | | 1.000 | 0.000 | 1.000 |
| | Commodity charges: | | | |
| 6 | Withdrawal | 0.025 | | 0.025 |
| 7 8 | Customer provides compressor fuel Injection | 0.012 0.025 | | 0.012 0.025 |
| 9 | Customer provides compressor fuel | 0.025 | | 0.025 |
| 10 | Storage fuel ratio - customer provides fuel | 0.417% | 0.007% | 0.424% |
| | Transportation (cents / m ³) | | | |
| 11 | Monthly demand charge first 140,870 m ³ | 32.0677 | (0.0826) | 31.9851 |
| 12 | Monthly demand charge all over 140,870 m ³ | 17.4997 | (0.0437) | 17.4560 |
| | Firm commodity charges: | | | |
| 13 | Union provides compressor fuel - All volumes | 0.0562 | 0.0016 | 0.0578 |
| 14 | Customer provides compressor fuel - All volumes | 0.0199 | 0.0011 | 0.0210 |
| | Interruptible commodity charges: (1) | | | |
| 15 | Maximum - Union provides compressor fuel | 6.3181 | (0.0823) | 6.2358 |
| 16 | Maximum - customer provides compressor fuel | 6.2818 | (0.0828) | 6.1990 |
| | Carbon Charges | | | |
| 17 | Federal Carbon Charge (if applicable) | 5.8700 | | 5.8700 |
| 18 | Facility Carbon Charge (in addition to Transportation Commodity Charge(s)) | 0.0088 | | 0.0088 |
| 19 | Transportation fuel ratio - customer provides fuel | 0.293% | 0.004% | 0.297% |
| | Authorized overrun services | | | |
| | Storage (\$ / GJ) | | | |
| 20 | Commodity charges Injection / Withdrawals | 0.093 | 0.002 | 0.095 |
| 20 | Customer provides compressor fuel | 0.065 | 0.002 | 0.095 |
| | | 0.000 | 0.001 | 0.000 |
| 22 | Transportation commodity charge (cents/m ³) | 1.1105 | (0.0011) | 1.1094 |
| 23 | Customer provides compressor fuel | 1.0742 | (0.0016) | 1.0726 |
| | Carbon Charges | | | |
| 24 | Federal Carbon Charge (if applicable) | 5.8700 | | 5.8700 |
| 25 | Facility Carbon Charge (in addition to Transportation Commodity Charge) | 0.0088 | | 0.0088 |
| 26 | Monthly Charge | \$6,148.68 | \$190.47 | \$6,339.15 |
| | | | | |

Notes:

(1) Price changes to individual interruptible contract rates are provided in Appendix C.

Filed: 2020-10-06 EB-2020-0095 Exhibit D Tab 2 Rate Order Appendix A Page 12 of 17

ENBRIDGE GAS INC. Union South Summary of Changes to Contract Carriage Rates

| Line No. | Particulars (cents/m³) | EB-2020-0195 Approved October 1, 2020 Rate | Rate Change | EB-2020-0095 Approved January 1, 2021 Rate |
|-------------|---|---|----------------|---|
| | | (a) | (b) | (c) |
| | Rate T3 - Storage and Transportation Storage (\$ / GJ) | | | |
| 1 | Monthly demand charges: Firm space | 0.011 | 0.001 | 0.012 |
| I | Firm Injection/Withdrawal Right | 0.011 | 0.001 | 0.012 |
| 2 | Union provides deliverability inventory | 1.598 | 0.033 | 1.631 |
| 3 | Customer provides deliverability inventory | 1.355 | 0.033 | 1.388 |
| 4 | Firm incremental injection | 1.355 | 0.033 | 1.388 |
| 5 | Interruptible withdrawal | 1.355 | 0.033 | 1.388 |
| | Commodity charges: | | | |
| 6 | Withdrawal | 0.025 | | 0.025 |
| 7 | Customer provides compressor fuel | 0.012 | | 0.012 |
| 8 | Injection | 0.025 | | 0.025 |
| 9 | Customer provides compressor fuel | 0.012 | | 0.012 |
| 10 | Storage fuel ratio - Customer provides fuel | 0.417% | 0.007% | 0.424% |
| | Transportation (cents / m ³) | | | |
| 11 | Monthly demand charge | 18.4402 | 0.2797 | 18.7199 |
| 12 | Union provides compressor fuel - All volumes | 0.0972 | 0.0040 | 0.1012 |
| 13 | Customer provides compressor fuel - All volumes | 0.0475 | 0.0036 | 0.0511 |
| | Carbon Charges | | | |
| 14 | Federal Carbon Charge (if applicable) | 5.8700 | | 5.8700 |
| 15 | Facility Carbon Charge (in addition to Transportation Commodity Charge) | 0.0088 | | 0.0088 |
| 16 | Transportation fuel ratio - Customer provides fuel | 0.401% | 0.003% | 0.404% |
| | Authorized overrun services | | | |
| | Storage (\$ / GJ) | | | |
| | Commodity charges | | | |
| 17 | Injection / Withdrawals | 0.093 | 0.002 | 0.095 |
| 18 | Customer provides compressor fuel | 0.065 | 0.001 | 0.066 |
| 19 | Transportation commodity charge (cents/m ³) | 0.7035 | 0.0131 | 0.7166 |
| 20 | Customer provides compressor fuel | 0.6538 | 0.0127 | 0.6665 |
| | Carbon Charges | | | |
| 21 | Federal Carbon Charge (if applicable) | 5.8700 | | 5.8700 |
| 22 | Facility Carbon Charge (in addition to Transportation Commodity Charge) | 0.0088 | | 0.0088 |
| | Monthly Charge | | | |
| 23 | City of Kitchener | \$20,996.25 | \$454.38 | \$21,450.63 |
| 24 | EPCOR Natural Gas (Aylmer) | \$3,223.14 | \$69.75 | \$3,292.89 |
| 25 | Six Nations | \$1,074.38 | \$23.25 | \$1,097.63 |

Filed: 2020-10-06 EB-2020-0095 Exhibit D Tab 2 Rate Order Appendix A Page 13 of 17

ENBRIDGE GAS INC. Union South Summary of Changes to Unbundled Rates

| Line No. | Particulars (cents/m³) | EB-2020-0195 Approved October 1, 2020 Rate (a) | Rate Change (b) | EB-2020-0095 Approved January 1, 2021 Rate (c) |
|-------------|--|--|-----------------------|--|
| | U2 Unbundled Service | | | |
| | Storage (\$ / GJ) | | | |
| | Monthly demand charges: | | | |
| | Standard Storage Service (SSS) | | | |
| 1 | Combined Firm Space & Deliverability | 0.025 | 0.002 | 0.027 |
| | Standard Peaking Service (SPS) | | | |
| 2 | Combined Firm Space & Deliverability | 0.131 | 0.004 | 0.135 |
| 2 | Incremental firm injection right | 1 100 | 0.022 | 4 000 |
| 3 | Incremental firm injection right | 1.199 | 0.033 | 1.232 |
| 4 | Incremental firm withdrawal right | 1.199 | 0.033 | 1.232 |
| | Commodity charges: | | | |
| 5 | Injection customer provides compressor fuel | 0.030 | | 0.030 |
| 6 | Withdrawal customer provides compressor fuel | 0.030 | | 0.030 |
| 7 | Storage fuel ratio - Customer provides fuel | 0.417% | 0.007% | 0.424% |
| | Authorized overrun services Storage (\$ / GJ) Commodity charges: | | | |
| 8 | Injection customer provides compressor fuel | 0.069 | 0.002 | 0.071 |
| 9 | Withdrawal customer provides compressor fuel | 0.069 | 0.002 | 0.071 |
| Ŭ | | 0.000 | 0.002 | 0.071 |

Filed: 2020-10-06 EB-2020-0095 Exhibit D Tab 2 Rate Order Appendix A Page 14 of 17

ENBRIDGE GAS INC. Union South Summary of Changes to Storage and Transportation Rates

| Line No. | Particulars (\$/GJ) | EB-2020-0195 Approved October 1, 2020 Rate | Rate Change | EB-2020-0095 Proposed January 1, 2021 Rate |
|-------------|---|---|----------------|---|
| | | (a) | (b) | (c) |
| | M12 Transportation Service | | | |
| | Firm transportation | | | |
| 4 | Monthly demand charges: | 2,002 | 0.007 | 2.110 |
| 1 | Dawn to Kirkwall | 3.083 | 0.027 | 3.110 |
| 2 | Dawn to Parkway | 3.632 | 0.033 | 3.665 |
| 3 4 | Kirkwall to Parkway F24-T | 0.550 0.072 | 0.005 0.001 | 0.555 |
| 4 | M12-X Firm Transportation | 0.072 | 0.001 | 0.073 |
| 5 | Between Dawn, Kirkwall and Parkway | 4.488 | 0.042 | 4.530 |
| 5 | Commodity charges: | 4.480 | 0.042 | 4.550 |
| 6 | Easterly | Note (1) | | Note (1) |
| 7 | Westerly | Note (1) | | Note (1) |
| 8 | Facility Carbon Charge (in addition to Commodity Charges) | 0.002 | | 0.002 |
| 9 | Parkway (TCPL / EGT) to Parkway (Cons) / Lisgar | Note (1) | | Note (1) |
| U | | | | |
| | Limited Firm/Interruptible | | | |
| | Monthly demand charges: | | | |
| 10 | Maximum | 8.717 | 0.079 | 8.796 |
| | Commodity charges : | | | |
| 11 | Others | Note (1) | | Note (1) |
| | | | | |
| | Authorized Overrun | | | |
| | Transportation commodity charges: | | | |
| | Easterly: | | | |
| 12 | Dawn to Kirkwall - Union supplied fuel | Note (1) | | Note (1) |
| 13 | Dawn to Parkway - Union supplied fuel | Note (1) | | Note (1) |
| 14 | Kirkwall to Parkway - Union supplied fuel | Note (1) | | Note (1) |
| 15 | Dawn to Kirkwall - Shipper supplied fuel | 0.101 (1) | 0.001 | 0.102 (1) |
| 16 | Dawn to Parkway - Shipper supplied fuel | 0.119 (1) | 0.001 | 0.120 (1) |
| 17 | Kirkwall to Parkway - Shipper supplied fuel | 0.018 (1) | | 0.018 (1) |
| | M12-X Firm Transportation | | | |
| 18 | Between Dawn, Kirkwall and Parkway - Union supplied fuel | Note (1) | | Note (1) |
| 19 | Between Dawn, Kirkwall and Parkway - Shipper supplied fuel: | 0.148 (1) | 0.001 | 0.149 (1) |
| 20 | Facility Carbon Charge (in addition to Commodity Charges) | 0.002 | | 0.002 |
| | | | | |
| 04 | M13 Transportation of Locally Produced Gas | ¢000 F0 | ¢46.67 | ¢007.47 |
| 21 | Monthly fixed charge per customer station | \$980.50 | \$16.67 | \$997.17 |
| 22 | Transmission commodity charge to Dawn | 0.036 | | 0.036 |
| 23 | Commodity charge - Union supplied fuel | 0.005 | | 0.005 |
| 24 25 | Commodity charge - Shipper supplied fuel | Note (2) | | Note (2) |
| 25 | Facility Carbon Charge (in addition to Commodity Charge) | 0.002 | | 0.002 |
| 26 | Authorized Overrun - Union supplied fuel | 0.128 | (0.003) | 0.125 |
| 20 27 | Authorized Overrun - Shipper supplied fuel | 0.123 (2) | (0.003) | 0.123 |
| 28 | Facility Carbon Charge (in addition to Authorized Overrun Charge) | 0.002 | (0.000) | 0.002 |
| 20 | r domy ourbon onargo (in addition to Adtionzed Ovendri onarge) | 0.002 | | 0.002 |

Notes: (1) Monthly fuel rates and fuel and commodity ratios per Schedule "C". (2) Plus shipper supplied fuel per rate schedule.

Filed: 2020-10-06 EB-2020-0095 Exhibit D Tab 2 Rate Order Appendix A Page 15 of 17

ENBRIDGE GAS INC. Union South Summary of Changes to Storage and Transportation Rates

| Line No. | Particulars (\$/GJ) | EB-2020-0195 Approved October 1, 2020 Rate (a) | Rate Change (b) | EB-2020-0095 Proposed January 1, 2021 <u>Rate</u> (c) |
|-------------|--|--|-----------------------|---|
| | M16 Storage Transportation Service | (a) | (b) | (0) |
| 1 | Monthly fixed charge per customer station | \$1,559.87 | \$26.52 | \$1,586.39 |
| • | Monthly demand charges: | ¢1,000.01 | \$20.0L | \$1,000.00 |
| 2 | East of Dawn | 0.788 | 0.013 | 0.801 |
| 3 | West of Dawn | 2.646 | (0.112) | 2.534 |
| 4 | Transmission commodity charge to Dawn | 0.036 | | 0.036 |
| | Transportation Fuel Charges to Dawn: | | | |
| 5 | East of Dawn - Union supplied fuel | 0.005 | | 0.005 |
| 6 | West of Dawn - Union supplied fuel | 0.005 | | 0.005 |
| 7 | East of Dawn - Shipper supplied fuel | Note (1) | | Note (1) |
| 8 | West of Dawn - Shipper supplied fuel | Note (1) | | Note (1) |
| | Transportation Fuel Charges to Pools: | | | |
| 9 | East of Dawn - Union supplied fuel | 0.006 | | 0.006 |
| 10 | West of Dawn - Union supplied fuel | 0.015 | | 0.015 |
| 11 | East of Dawn - Shipper supplied fuel | Note (1) | | Note (1) |
| 12 | West of Dawn - Shipper supplied fuel | Note (1) | | Note (1) |
| 13 | Facility Carbon Charge (in addition to Transportation Fuel Charges) | 0.002 | | 0.002 |
| | A starting of Original starting | | | |
| | Authorized Overrun | | | |
| 1.4 | Transportation Fuel Charges to Dawn: | 0.067 | 0.001 | 0.068 |
| 14 15 | East of Dawn - Union supplied fuel West of Dawn - Union supplied fuel | 0.067 | (0.003) | 0.008 |
| 15 | East of Dawn - Shipper supplied fuel | 0.062 (1) | . , | 0.125 |
| 17 | West of Dawn - Shipper supplied fuel | 0.123 (1) | | 0.002 (1) |
| 17 | Transportation Fuel Charges to Pools: | 0.125 (1) | (0.004) | 0.119 (1) |
| 18 | East of Dawn - Union supplied fuel | 0.032 | | 0.032 |
| 19 | West of Dawn - Union supplied fuel | 0.102 | (0.004) | 0.098 |
| 20 | East of Dawn - Shipper supplied fuel | 0.026 (1) | · / | 0.026 (1) |
| 21 | West of Dawn - Shipper supplied fuel | 0.087 (1) | | 0.083 (1) |
| 22 | Facility Carbon Charge (in addition to Transportation Fuel Charges) | 0.002 | () | 0.002 |
| | | | | |
| | M17 Transportation Service (2) | | | |
| 23 | Monthly Charge - South Bruce | \$1,998.71 | \$33.98 | \$2,032.69 |
| | Firm Transportation | | | |
| | Monthly Demand Charges | | | |
| 24 | Dawn to Delivery Area | 4.431 | 0.075 | 4.506 |
| 25 | Kirkwall to Delivery Area or Dawn | 2.718 | 0.046 | 2.764 |
| 26 | Parkway (TCPL) to Delivery Area or Dawn | 2.718 | 0.046 | 2.764 |
| | Facility Carbon Charge (in addition to Transportation Fuel Charges) | 0.002 | | 0.002 |
| | Commodity Charges | | | |
| 27 | Dawn to Delivery Area - Utility Supplied Fuel (Nov. 1 - Mar. 31) | 0.025 | | 0.025 |
| 28 | Dawn to Delivery Area - Utility Supplied Fuel (Apr. 1 - Oct. 31) | 0.010 | 0.001 | 0.011 |
| 29 | Kirkwall to Delivery Area or Dawn - Utility Supplied Fuel (Nov. 1 - Mar. 31) | 0.005 | | 0.005 |
| 30 | Kirkwall to Delivery Area or Dawn - Utility Supplied Fuel (Apr. 1 - Oct. 31) | 0.005 | | 0.005 |
| 31 | Parkway (TCPL) to Delivery Area or Dawn - Utility Supplied Fuel (Nov. 1 - Mar. 31) | 0.005 | | 0.005 |
| 32 | Parkway (TCPL) to Delivery Area or Dawn - Utility Supplied Fuel (Apr. 1 - Oct. 31) | 0.010 Noto (1) | | 0.010 Noto (1) |
| 33 34 | Dawn to Delivery Area - Shipper Supplied Fuel (Nov. 1 - Mar. 31) Dawn to Delivery Area - Shipper Supplied Fuel (Apr. 1 - Oct. 31) | Note (1) | | Note (1) |
| 34 35 | Kirkwall to Delivery Area or Dawn - Shipper Supplied Fuel (Apr. 1 - Oct. 31) | Note (1) Note (1) | | Note (1) Note (1) |
| 35 36 | Kirkwall to Delivery Area or Dawn - Shipper Supplied Fuel (Nov. 1 - Mar. 31) Kirkwall to Delivery Area or Dawn - Shipper Supplied Fuel (Apr. 1 - Oct. 31) | Note (1) | | Note (1) |
| 36 37 | Parkway (TCPL) to Delivery Area or Dawn - Shipper Supplied Fuel (Apr. 1 - Oct. 31) | Note (1) | | Note (1) |
| 38 | Parkway (TCPL) to Delivery Area of Dawn - Shipper Supplied Fuel (Nov. 1 - Mai. 31) Parkway (TCPL) to Delivery Area or Dawn - Shipper Supplied Fuel (Apr. 1 - Oct. 31) | Note (1) | | Note (1) |
| | | | | |

<u>Notes:</u>
(1) Plus shipper supplied fuel per rate schedule.
(2) Approved Rate M17 charges per the EB-2019-0183 Rate Order, dated May 28, 2020.

Filed: 2020-10-06 EB-2020-0095 Exhibit D Tab 2 Rate Order Appendix A Page 16 of 17

ENBRIDGE GAS INC. Union South Summary of Changes to Storage and Transportation Rates

| Line No. | Particulars (\$/GJ) | EB-2020-0195 Approved October 1, 2020 Rate | | Rate Change | EB-2020-0095 Proposed January 1, 2021 Rate | |
|-------------|--|---|------------|----------------|---|------------|
| | | (a) | _ | (b) | (c) | |
| | M17 Transportation Service cont'd (2) | | | | | |
| | Authorized Overrun | | | | | |
| | Transportation Commodity Charges | | | | | |
| 1 | Dawn to Delivery Area - Utility Supplied Fuel (Nov. 1 - Mar. 31) | 0.190 | | 0.004 | 0.194 | |
| 2 | Dawn to Delivery Area - Utility Supplied Fuel (Apr. 1 - Oct. 31) | 0.176 | | 0.003 | 0.179 | |
| 3 | Kirkwall to Delivery Area or Dawn - Utility Supplied Fuel (Nov. 1 - Mar. 31) | 0.115 | | 0.001 | 0.116 | |
| 4 | Kirkwall to Delivery Area or Dawn - Utility Supplied Fuel (Apr. 1 - Oct. 31) | 0.115 | | 0.001 | 0.116 | |
| 5 | Parkway (TCPL) to Delivery Area or Dawn - Utility Supplied Fuel (Nov. 1 - Mar. 31) | 0.115 | | 0.001 | 0.116 | |
| 6 7 | Parkway (TCPL) to Delivery Area or Dawn - Utility Supplied Fuel (Apr. 1 - Oct. 31) | 0.119 | (1) | 0.002 0.002 | 0.121 0.148 | (1) |
| 8 | Dawn to Delivery Area - Shipper Supplied Fuel (Nov. 1 - Mar. 31) Dawn to Delivery Area - Shipper Supplied Fuel (Apr. 1 - Oct. 31) | 0.146 0.146 | (1) (1) | 0.002 | 0.148 | (1) |
| 8 9 | Kirkwall to Delivery Area or Dawn - Shipper Supplied Fuel (Nov. 1 - Mar. 31) | 0.148 | (1) | 0.002 | 0.148 | (1) (1) |
| 10 | Kirkwall to Delivery Area of Dawn - Shipper Supplied Fuel (Nov. 1 - Mar. 31) | 0.089 | (1) | 0.002 | 0.091 | (1) |
| 10 | Parkway (TCPL) to Delivery Area or Dawn - Shipper Supplied Fuel (Apr. 1 - Oct. 31) | 0.089 | (1) | 0.002 | 0.091 | (1) |
| 12 | Parkway (TCPL) to Delivery Area or Dawn - Shipper Supplied Fuel (Apr. 1 - Oct. 31) | 0.089 | (1) | 0.002 | 0.091 | (1) |
| 13 | Facility Carbon Charge (in addition to Transportation Fuel Charges) | 0.002 | (') | 0.002 | 0.002 | (') |
| | | | | | 0.001 | |
| | C1 - Cross Franchise Transportation Service | | | | | |
| | Transportation service | | | | | |
| | Monthly demand charges: | | | | | |
| 14 | St. Clair / Bluewater & Dawn | 2.646 | | (0.112) | 2.534 | |
| 15 | Ojibway & Dawn | 2.646 | | (0.112) | 2.534 | |
| 16 | Parkway to Dawn | 0.856 | | 0.009 | 0.865 | |
| 17 | Parkway to Kirkwall | 0.856 | | 0.009 | 0.865 | |
| 18 | Kirkwall to Dawn | 1.510 | | 0.015 | 1.525 | |
| 19 | Dawn to Kirkwall | 3.083 | | 0.027 | 3.110 | |
| 20 21 | Dawn to Parkway | 3.632 0.550 | | 0.033 0.005 | 3.665 0.555 | |
| 21 | Kirkwall to Parkway Dawn to Dawn-Vector | 0.030 | | 0.005 | 0.031 | |
| 22 | Dawn to Dawn-TCPL | 0.030 | | 0.001 | 0.031 | |
| 23 | Dawin to Dawin TCFL | 0.142 | | 0.002 | 0.144 | |
| | Commodity charges: | | | | | |
| 24 | St. Clair / Bluewater & Dawn - Union supplied fuel (Nov. 1 - Mar. 31) | 0.009 | | | 0.009 | |
| 25 | St. Clair / Bluewater & Dawn - Union supplied fuel (Apr. 1 - Oct. 31) | 0.007 | | | 0.007 | |
| 26 | Ojibway & Dawn - Union supplied fuel (Nov. 1 - Mar. 31) | 0.010 | | | 0.010 | |
| 27 | Ojibway & Dawn - Union supplied fuel (Apr. 1 - Oct. 31) | 0.015 | | | 0.015 | |
| 28 | Parkway to Kirkwall / Dawn - Union supplied fuel (Nov. 1 - Mar. 31) | 0.005 | | | 0.005 | |
| 29 | Parkway to Kirkwall / Dawn - Union supplied fuel (Apr. 1 - Oct. 31) | 0.010 | | | 0.010 | |
| 30 | Kirkwall to Dawn - Union supplied fuel (Nov. 1 - Mar. 31) | 0.005 | | | 0.005 | |
| 31 | Kirkwall to Dawn - Union supplied fuel (Apr. 1 - Oct. 31) | 0.005 | | | 0.005 | |
| 32 | Dawn to Kirkwall - Union supplied fuel (Nov. 1 - Mar. 31) | 0.025 | | | 0.025 | |
| 33 | Dawn to Kirkwall - Union supplied fuel (Apr. 1 - Oct. 31) | 0.010 | | 0.001 | 0.011 | |
| 34 | Dawn to Parkway - Union supplied fuel (Nov. 1 - Mar. 31) | 0.034 | | | 0.034 | |
| 35 | Dawn to Parkway - Union supplied fuel (Apr. 1 - Oct.31) | 0.019 | | | 0.019 | |
| 36 | Kirkwall to Parkway - Union supplied fuel (Nov. 1 - Mar. 31) | 0.014 | | | 0.014 | |
| 37 | Kirkwall to Parkway - Union supplied fuel (Apr. 1 - Oct.31) | 0.014 | | | 0.014 | |
| | | | | | | |

<u>Notes:</u>
(1) Plus shipper supplied fuel per rate schedule.
(2) Approved Rate M17 charges per the EB-2019-0183 Rate Order, dated May 28, 2020.

Filed: 2020-10-06 EB-2020-0095 Exhibit D Tab 2 Rate Order Appendix A Page 17 of 17

ENBRIDGE GAS INC. Union South Summary of Changes to Storage and Transportation Rates

| Line No. | Particulars (\$/GJ) | EB-2020-0195 Approved October 1, 2020 Rate (a) | Rate Change | EB-2020-0095 Proposed January 1, 2021 Rate |
|-------------|---|--|----------------|---|
| | C1 - Cross Franchise Transportation Service | (a) | (b) | (c) |
| | Transportation service cont'd | | | |
| 1 | St. Clair / Bluewater & Dawn - Shipper supplied fuel (Nov. 1 - Mar. 31) | Note (1) | | Note (1) |
| 2 | St. Clair / Bluewater & Dawn - Shipper supplied fuel (Apr. 1 - Oct. 31) | Note (1) | | Note (1) |
| 3 | Ojibway & Dawn - Shipper supplied fuel (Nov. 1 - Mar. 31) | Note (1) | | Note (1) |
| 4 | Ojibway & Dawn - Shipper supplied fuel (Apr. 1 - Oct. 31) | Note (1) | | Note (1) |
| 5 | Parkway to Kirkwall / Dawn - Shipper supplied fuel (Nov. 1 - Mar. 31) | Note (1) | | Note (1) |
| 6 | Parkway to Kirkwall / Dawn - Shipper supplied fuel (Apr. 1 - Oct. 31) | Note (1) | | Note (1) |
| 7 | Kirkwall to Dawn - Shipper supplied fuel (Nov. 1 - Mar. 31) | Note (1) | | Note (1) |
| 8 | Kirkwall to Dawn - Shipper supplied fuel (Apr. 1 - Oct. 31) | Note (1) | | Note (1) |
| 9 | Dawn to Kirkwall - Shipper supplied fuel (Nov. 1 - Mar. 31) | Note (1) | | Note (1) |
| 10 | Dawn to Kirkwall - Shipper supplied fuel (Apr. 1 - Oct. 31) | Note (1) | | Note (1) |
| 11 | Dawn to Parkway - Shipper supplied fuel (Nov. 1 - Mar. 31) | Note (1) | | Note (1) |
| 12 | Dawn to Parkway - Shipper supplied fuel (Apr. 1 - Oct.31) | Note (1) | | Note (1) |
| 13 | Kirkwall to Parkway - Shipper supplied fuel (Nov. 1 - Mar. 31) | Note (1) | | Note (1) |
| 14 | Kirkwall to Parkway - Shipper supplied fuel (Apr. 1 - Oct.31) | Note (1) | | Note (1) |
| 15 | Dawn to Dawn-Vector - Shipper supplied fuel (Nov. 1 - Mar. 31) | Note (1) | | Note (1) |
| 16 | Dawn to Dawn-Vector - Shipper supplied fuel (Apr. 1 - Oct . 31) | Note (1) | | Note (1) |
| 17 | Dawn to Dawn-TCPL - Shipper supplied fuel (Nov. 1 - Mar. 31) | Note (1) | | Note (1) |
| 18 | Dawn to Dawn-TCPL - Shipper supplied fuel (Apr. 1 - Oct . 31) | Note (1) | | Note (1) |
| 19 | Dawn(Tecumseh), Dawn(Facilities or TCPL), Dawn (Vector) and Dawn (TSLE) | Note (1) | | Note (1) |
| 20 | Facility Carbon Charge (in addition to Commodity Charges) | 0.002 | | 0.002 |
| | Interruptible and Short Term (1 year or leas) Firm Transportation: | | | |
| 21 | Interruptible and Short Term (1 year or less) Firm Transportation: Maximum | 75.00 | | 75.00 |
| 21 | Waxintum | 75.00 | | 75.00 |
| | Authorized Overrun | | | |
| | Firm transportation commodity charges: | | | |
| 22 | St. Clair / Bluewater & Dawn - Union supplied fuel (Nov. 1 - Mar. 31) | 0.096 | (0.004) | 0.092 |
| 23 | St. Clair / Bluewater & Dawn - Union supplied fuel (Apr. 1 - Oct. 31) | 0.094 | (0.004) | 0.090 |
| 24 | Ojibway & Dawn - Union supplied fuel (Nov. 1 - Mar. 31) | 0.097 | (0.004) | 0.093 |
| 25 | Ojibway & Dawn - Union supplied fuel (Apr. 1 - Oct. 31) | 0.102 | (0.004) | 0.098 |
| 26 | Parkway to Kirkwall / Dawn - Union supplied fuel (Nov. 1 - Mar. 31) | 0.145 | 0.001 | 0.146 |
| 27 | Parkway to Kirkwall / Dawn - Union supplied fuel (Apr. 1 - Oct. 31) | 0.149 | 0.002 | 0.151 |
| 28 | Kirkwall to Dawn - Union supplied fuel (Nov. 1 - Mar. 31) | 0.075 | 0.001 | 0.076 |
| 29 | Kirkwall to Dawn - Union supplied fuel (Apr. 1 - Oct. 31) | 0.075 | 0.001 | 0.076 |
| 30 | Dawn to Kirkwall - Union supplied fuel (Nov. 1 - Mar. 31) | 0.146 | 0.002 | 0.148 |
| 31 | Dawn to Kirkwall - Union supplied fuel (Apr. 1 - Oct. 31) | 0.132 | 0.001 | 0.133 |
| 32 | Dawn to Parkway - Union supplied fuel (Nov. 1 - Mar. 31) | 0.173 | 0.002 | 0.175 |
| 33 | Dawn to Parkway - Union supplied fuel (Apr. 1 - Oct.31) | 0.158 | 0.002 | 0.160 |
| 34 | Kirkwall to Parkway - Union supplied fuel (Nov. 1 - Mar. 31) | 0.052 | 0.001 | 0.053 |
| 35 | Kirkwall to Parkway - Union supplied fuel (Apr. 1 - Oct.31) | 0.052 | 0.001 | 0.053 |
| 36 | St. Clair / Bluewater & Dawn - Shipper supplied fuel (Nov. 1 - Mar. 31) | 0.087 (1) | | 0.083 (1) |
| 37 | St. Clair / Bluewater & Dawn - Shipper supplied fuel (Apr. 1 - Oct. 31) | 0.087 (1) | | 0.083 (1) |
| 38 | Ojibway & Dawn - Shipper supplied fuel (Nov. 1 - Mar. 31) | 0.087 (1) | | 0.083 (1) |
| 39 | Ojibway & Dawn - Shipper supplied fuel (Apr. 1 - Oct. 31) | 0.087 (1) | | 0.083 (1) |
| 40 | Parkway to Kirkwall / Dawn - Shipper supplied fuel (Nov. 1 - Mar. 31) | 0.119 (1) | | 0.120 (1) |
| 41 | Parkway to Kirkwall / Dawn - Shipper supplied fuel (Apr. 1 - Oct. 31) | 0.119 (1) | | 0.120 (1) |
| 42 | Kirkwall to Dawn - Shipper supplied fuel (Nov. 1 - Mar. 31) | 0.050 (1) | | 0.050 (1) |
| 43 | Kirkwall to Dawn - Shipper supplied fuel (Apr. 1 - Oct. 31) | 0.050 (1) | | 0.050 (1) |
| 44 | Dawn to Kirkwall - Shipper supplied fuel (Nov. 1 - Mar. 31) | 0.101 (1) | | 0.102 (1) |
| 45 | Dawn to Kirkwall - Shipper supplied fuel (Apr. 1 - Oct. 31) | 0.101 (1) | | 0.102 (1) |
| 46 | Down to Darkway, Chippor outpolied fuel (Nov. 1, Mar. 21) | 0 1 1 0 (1) | 0.001 | 0 4 2 0 (4) |

| 46 | Dawn to Parkway - Shipper supplied fuel (Nov. 1 - Mar. 31) | 0.119 (1) | 0.001 | 0.120 (1) |
|----|---|-----------|-------|-----------|
| 47 | Dawn to Parkway - Shipper supplied fuel (Apr. 1 - Oct.31) | 0.119 (1) | 0.001 | 0.120 (1) |
| 48 | Kirkwall to Parkway - Shipper supplied fuel (Nov. 1 - Mar. 31) | 0.018 (1) | | 0.018 (1) |
| 49 | Kirkwall to Parkway - Shipper supplied fuel (Apr. 1 - Oct.31) | 0.018 (1) | | 0.018 (1) |
| 50 | Dawn to Dawn-Vector - Shipper supplied fuel (Nov. 1 - Mar. 31) | 0.001 (1) | | 0.001 (1) |
| 51 | Dawn to Dawn-Vector - Shipper supplied fuel (Apr. 1 - Oct . 31) | 0.001 (1) | | 0.001 (1) |
| 52 | Dawn to Dawn-TCPL - Shipper supplied fuel (Nov. 1 - Mar. 31) | 0.005 (1) | | 0.005 (1) |
| 53 | Dawn to Dawn-TCPL - Shipper supplied fuel (Apr. 1 - Oct . 31) | 0.005 (1) | | 0.005 (1) |
| 54 | Facility Carbon Charge (in addition to Commodity Charges) | 0.002 | | 0.002 |
| | | | | |

Notes:

(1) Plus shipper supplied fuel per rate schedule.

Filed: 2020-10-06 Filed EB2202010009 FB32029010099 Exhibit D Tab 2 Rate Order Appendix B

APPENDIX B

Effective 2021-01-01 **Rate 01** Page 1 of 2

ENBRIDGE GAS INC. UNION NORTH RATE 01 - SMALL VOLUME GENERAL FIRM SERVICE

ELIGIBILITY

Any customer in Union's North West and North East Zones who is an end user whose total gas requirements at that location are equal to or less than 50,000 m³ per year.

SERVICES AVAILABLE

The following services are available under this rate schedule:

(a) Sales Service

For continuous supply of natural gas by Union and associated transportation and storage services necessary to ensure deliverability in accordance with the customer's needs. For this service, the Monthly, Delivery, Carbon (if applicable) and Gas Supply Charges shall apply.

(b) Transportation Service

For continuous delivery on Union's distribution system from the Point of Receipt on TransCanada's system to the Point of Consumption on the customer's premises of natural gas owned by the customer and transported by TransCanada under a firm transportation service tariff or equivalent National Energy Board Order. For this service, the Monthly, Delivery and Carbon (if applicable) Charges shall apply. Unless otherwise authorized by Union, customers who initiate a movement to Transportation Service from a Sales Service or Bundled Transportation Service must accept an assignment from Union of transportation capacity on upstream pipeline systems.

Transportation Service customers in the Union North East Zone may contract with Union for transportation service from Dawn to the customer's delivery area. The charges for the transportation service will consist of the Rate C1 Dawn-Parkway firm transportation rate and applicable fuel charges, in accordance with Union's Rate C1 rate schedule, and all applicable third party (i.e. TransCanada) transportation charges on upstream pipelines from Parkway to the customer's delivery area.

(c) Bundled Transportation Service

For continuous delivery by Union of gas owned by the customer and for the associated transportation and storage services necessary to ensure deliverability in accordance with the customer's needs. For this service the Monthly, Delivery and Carbon (if applicable) Charges, as well as the Storage and Transportation Charges of the Gas Supply Charge, shall apply.

MONTHLY RATES AND CHARGES

| APPLICABLE TO ALL SERVICES | Union <u>North West</u> | Union North East |
|---|----------------------------|----------------------|
| MONTHLY CHARGE | \$22.87 | \$22.87 |
| DELIVERY CHARGE | ¢ per m ³ | ¢ per m ³ |
| First 100 m ³ per month @ | 9.7738 | 9.7738 |
| Next 200 m ³ per month @ | 9.5232 | 9.5232 |
| Next 200 m ³ per month @ | 9.1263 | 9.1263 |
| Next 500 m ³ per month @ | 8.7621 | 8.7621 |
| Over 1,000 m ³ per month @ | 8.4611 | 8.4611 |
| Delivery-Price Adjustment (All Volumes) (1) | 0.0420 | 0.0420 |
| CARBON CHARGES | | |
| Federal Carbon Charge (if applicable) (2) | 5.8700 | 5.8700 |
| Facility Carbon Charge (in addition to Delivery Charge) | 0.0088 | 0.0088 |
| Federal Carbon Charge - Price Adjustment (if applicable) (2) (3) | 2.3662 | 2.3662 |
| <u>Notes:</u> (1) Includes a temporary charge of 0.0420 cents/m³ expiring December 31, 2020. (2) The Federal Carbon Charge and 2019 balances in the Customer Variance Accounts for on-reserve First N Board's Decision and Order in EB-2019-0247. (3) Includes a temporary charge of 2.3662 cents/m³ expiring December 31, 2020. | lations customers a | re interim, per the |

| ADDITIONAL CHARGES FOR SALES SERVICE | Effective 2021-01-01 Rate 01 Page 2 of 2 | |
|--|---|--|
| | | |
| GAS SUPPLY CHARGES | | |
| Gas Supply Charge (if applicable) | | |
| The gas supply charge is comprised of charges for transportation and for commodity and fuel. The applicable rates are provided in Schedule "A". | | |
| SYSTEM EXPANSION SURCHARGE ("SES") (if applicable) | | |
| The system expansion surcharge is applied to all volumes consumed for a defined term and is applicable to customers within the community expansion project areas: | the following approved | |
| Community Expansion ProjectSES Rate (¢ per m²Prince Township23.0000North Bay - Northshore and Peninsula Roads23.0000 | n ³) <u>SES Term Expiry</u> December 31, 2039 December 31, 2059 | |
| MONTHLY BILL | | |
| The monthly bill will equal the sum of the monthly charges plus the rates multiplied by the applicable gas quantities delivered pl customer transports its own gas, the Gas Supply Charge under Sales Service will not apply. | olus all applicable taxes. If the | |
| MINIMUM MONTHLY BILL | | |
| The Minimum Monthly Bill shall be the Monthly Charge. | | |
| DELAYED PAYMENT | | |
| The monthly late payment charge equal to 1.5% per month or 18% per annum (for an approximate effective rate of 19.56% per of all unpaid charges will be added to the bill if full payment is not received by the late payment effective date, which is 20 days | | |
| SERVICE AGREEMENT | | |
| Customers providing their own gas supply in whole or in part, for transportation by Union, must enter into a Service Agreement | t with Union. | |
| TERMS AND CONDITIONS OF SERVICE | | |
| 1. If multiple end-users are receiving service from a customer under this rate, for billing purposes, the Monthly, Delivery and on plus any other charge that is specific to the location of each end-user shall be used to develop a monthly bill for each end-request, possibly for a fee, Union will combine the individual bills on a single invoice or statement for administrative convert combine the quantities or demands of several end-use locations so that eligibility to a different rate class will result. Further monthly billing data of individual end-users to generate a single bill which is less than the sum of the monthly bills of the independent of the individual end-users to generate a single bill which is less than the sum of the monthly bills of the independent of the individual end-users to generate a single bill which is less than the sum of the monthly bills of the individual end-users to generate a single bill which is less than the sum of the monthly bills of the individual end-users to generate a single bill which is less than the sum of the monthly bills of the individual end-users to generate a single bill which is less than the sum of the monthly bills of the individual end-users to generate a single bill which is less than the sum of the monthly bills of the individual end-users to generate a single bill which is less than the sum of the monthly bills of the individual end-users to generate a single bill which is less than the sum of the monthly bills of the individual end-users to generate a single bill which is less than the sum of the monthly bills of the individual end-users to generate a single bill which is less than the sum of the monthly bills of the individual end-users to generate a single bill which is less than the sum of the monthly bills of the individual end-users to generate a single bill which is less than the sum of the monthly bills of the individual end-users to generate a single bill which is less than the sum of the monthly bills of the individual end-users to generate a single | I-user at each location. Upon enience. However, Union will not er, Union will not combine the | |

2. Customers must enter into a Service Agreement with Union prior to the commencement of service.

each location.

3. The identified rates (excluding gas supply charges, if applicable) represent maximum prices for service. These rates may change periodically. Multi-year prices may also be negotiated, which may be higher than the identified rates.

Effective January 1, 2021 Implemented January 1, 2021 O.E.B. Order # EB-2020-0095

Effective 2021-01-01 **Rate 10** Page 1 of 2

<u>ENBRIDGE GAS INC.</u> UNION NORTH <u>RATE 10 - LARGE VOLUME GENERAL FIRM SERVICE</u>

ELIGIBILITY

Any customer in Union's North West and North East Zones who is an end-user whose total firm gas requirements at one or more Company-owned meters at one location exceed 50,000 m³ per year.

SERVICES AVAILABLE

The following services are available under this rate schedule:

(a) Sales Service

For continuous supply of natural gas by Union and associated transportation and storage services necessary to ensure deliverability in accordance with the customer's needs. For this service, the Monthly, Delivery, Carbon (if applicable) and Gas Supply Charges shall apply.

(b) Transportation Service

For continuous delivery on Union's distribution system from the Point of Receipt on TransCanada's system to the Point of Consumption on the customer's premises of natural gas owned by the customer and transported by TransCanada under a firm transportation service tariff or equivalent National Energy Board Order. For this service, the Monthly, Delivery and Carbon (if applicable) Charges shall apply. Unless otherwise authorized by Union, customers who initiate a movement to Transportation Service from a Sales Service or Bundled Transportation Service must accept an assignment from Union of transportation capacity on upstream pipeline systems. Customers may reduce their assignment of transportation capacity in compliance with Union's Turnback Policy.

Transportation Service customers in the Union North East Zone may contract with Union for transportation service from Dawn to the customer's delivery area. The charges for the transportation service will consist of the Rate C1 Dawn-Parkway firm transportation rate and applicable fuel charges, in accordance with Union's Rate C1 rate schedule, and all applicable third party (i.e. TransCanada) transportation charges on upstream pipelines from Parkway to the customer's delivery area.

(c) Bundled Transportation Service

For continuous delivery by Union of gas owned by the customer and for the associated transportation and storage services necessary to ensure deliverability in accordance with the customer's needs. For this service the Monthly, Delivery and Carbon (if applicable) Charges, as well as the Storage and Transportation Charges of the Gas Supply Charge, shall apply.

MONTHLY RATES AND CHARGES

| APPLICABLE TO ALL SERVICES | Union <u>North West</u> | Union <u>North East</u> |
|--|----------------------------|----------------------------|
| MONTHLY CHARGE | \$73.90 | \$73.90 |
| DELIVERY CHARGE | ¢ per m ³ | ¢ per m ³ |
| First 1,000 m ³ per month @ | 8.4044 | 8.4044 |
| Next 9,000 m ³ per month @ | 6.8183 | 6.8183 |
| Next 20,000 m ³ per month @ | 5.9320 | 5.9320 |
| Next 70,000 m ³ per month @ | 5.3519 | 5.3519 |
| Over 100,000 m ³ per month @ | 3.1534 | 3.1534 |
| Delivery-Price Adjustment (All Volumes) (1) | 0.0144 | 0.0144 |
| CARBON CHARGES | | |
| Federal Carbon Charge (if applicable) (2) | 5.8700 | 5.8700 |
| Facility Carbon Charge (in addition to Delivery Charge) | 0.0088 | 0.0088 |
| Federal Carbon Charge - Price Adjustment (if applicable) (2) (3) | 2.7752 | 2.7752 |
| <u>Notes:</u> (1) Includes a temporary charge of 0.0144 cents/m³ expiring December 31, 2020. '(2) The Federal Carbon Charge and 2019 balances in the Customer Variance Accounts for on-reserve First Board's Decision and Order in EB-2019-0247. (3) Includes a temporary charge of 2.7752 cents/m³ expiring December 31, 2020. | Nations customers | are interim, per the |

Effective 2021-01-01 **Rate 10** Page 2 of 2

ADDITIONAL CHARGES FOR SALES SERVICE

GAS SUPPLY CHARGES

Gas Supply Charge (if applicable)

The gas supply charge is comprised of charges for transportation and for commodity and fuel. The applicable rates are provided in Schedule "A".

SYSTEM EXPANSION SURCHARGE ("SES") (if applicable)

The system expansion surcharge is applied to all volumes consumed for a defined term and is applicable to customers within the following approved community expansion project areas:

| Community Expansion Project | <u>SES Rate (¢ per m³)</u> | SES Term Expiry |
|--|---------------------------------------|-------------------|
| Prince Township | 23.0000 | December 31, 2039 |
| North Bay - Northshore and Peninsula Roads | 23.0000 | December 31, 2059 |

MONTHLY BILL

The monthly bill will equal the sum of the monthly charges plus the rates multiplied by the applicable gas quantities delivered plus all applicable taxes. If the customer transports its own gas, the Gas Supply Charge under Sales Service will not apply.

MINIMUM MONTHLY BILL

The Minimum Monthly Bill shall be the Monthly Charge.

DELAYED PAYMENT

The monthly late payment charge equal to 1.5% per month or 18% per annum (for an approximate effective rate of 19.56% per annum) multiplied by the total of all unpaid charges will be added to the bill if full payment is not received by the late payment effective date, which is 20 days after the bill has been issued.

SERVICE AGREEMENT

Customers providing their own gas supply in whole or in part, for transportation by Union and customers purchasing gas from Union with maximum daily requirements in excess of 3,000 m³ per day must enter into a Service Agreement with Union.

TERMS AND CONDITIONS OF SERVICE

- 1. Service shall be for a minimum term of one year.
- 2. If multiple end-users are receiving service from a customer under this rate, for billing purposes, the Monthly, Delivery and Carbon (if applicable) Charges, plus any other charge that is specific to the location of each end-user shall be used to develop a monthly bill for each end-user at each location. Upon request, possibly for a fee, Union will combine the individual bills on a single invoice or statement for administrative convenience. However, Union will not combine the quantities or demands of several end-use locations so that eligibility to a different rate class will result. Further, Union will not combine the monthly billing data of individual end-users to generate a single bill which is less than the sum of the monthly bills of the individual end-users involved at each location.
- 3. Customers must enter into a Service Agreement with Union prior to the commencement of service.
- 4. For the purposes of qualifying for a rate class, the total quantities of gas consumed or expected to be consumed on the customer's contiguous property will be used, irrespective of the number of meters installed.
- 5. The identified rates (excluding gas supply charges, if applicable) represent maximum prices for service. These rates may change periodically. Multi-year prices may also be negotiated, which may be higher than the identified rates.

Effective January 1, 2021 Implemented January 1, 2021 O.E.B. Order # EB-2020-0095

Effective 2021-01-01 **Rate 20** Page 1 of 4

ENBRIDGE GAS INC. UNION NORTH RATE 20 - MEDIUM VOLUME FIRM SERVICE

ELIGIBILITY

Any customer in Union's North West and North East Zones who is an end-user or who is authorized to serve an end-user of gas through one or more Company-owned meters at one location, and whose total maximum daily requirements for firm or combined firm and interruptible service is 14,000 m³ or more.

SERVICES AVAILABLE

The following services are available under this rate schedule:

(a) Sales Service

For continuous supply of natural gas by Union and associated transportation and storage services necessary to ensure deliverability in accordance with the customer's needs. For this service, the Monthly, Delivery, Carbon (if applicable) and Gas Supply Charges shall apply.

(b) Transportation Service

For continuous delivery on Union's distribution system from the Point of Receipt on TransCanada's system to the Point of Consumption on the customer's premises of natural gas owned by the customer. The customer is responsible for obtaining the requisite regulatory approvals for the supply and transmission of such gas to Union's distribution system. For this service, the Monthly, Delivery, Carbon (if applicable), Transportation Account and Diversion Transaction Charges shall apply. Unless otherwise authorized by Union, customers who initiate a movement to Transportation Service from a Sales Service or Bundled Transportation Service must accept an assignment from Union of transportation capacity on upstream pipeline systems. Customers may reduce their assignment of transportation capacity in compliance with Union's Turnback Policy.

Transportation Service customers in the Union North East Zone may contract with Union for transportation service from Dawn to the customer's delivery area. The charges for the transportation service will consist of the Rate C1 Dawn-Parkway firm transportation rate and applicable fuel charges, in accordance with Union's Rate C1 rate schedule, and all applicable third party (i.e. TransCanada) transportation charges on upstream pipelines from Parkway to the customer's delivery area.

(c) Bundled Transportation Service

For continuous delivery by Union of gas owned by the customer and for the associated transportation and storage services necessary to ensure deliverability in accordance with the customer's needs. For this service the Monthly, Delivery, Carbon (if applicable), Gas Supply Demand and Commodity Transportation Charges shall apply.

(d) Storage Service

For load balancing purposes for customers using Transportation Service on this rate schedule. If at the sole discretion of Union, adequate supplies exist, bundled and unbundled storage and delivery/redelivery services will be provided.

The charge for Bundled Storage Service will consist of the charges for Transportation Service plus the charges for Bundled Storage Service.

Note: Union has a short-term intermittent gas supply service under Rate 30 of which customers may avail themselves, if they qualify for use of the service.



| | EB-202 Page 25 |
|---|--|
| | Effective 2021-01-01 Rate 20 Page 2 of 4 |
| ITHLY RATES AND CHARGES | |
| <u>APPLICABLE TO ALL SERVICES – ALL ZONES (1)</u> | |
| MONTHLY CHARGE | \$1,017.90 |
| DELIVERY CHARGES (cents per month per m ³) | |
| Monthly Demand Charge for first 70,000 m ³ of Contracted Daily Demand | 33.3824 |
| Monthly Demand Charge for all units over 70,000 m ³ of Contracted Daily Demand | 19.6305 |
| Commodity Charge for first 852,000 m ³ of gas volumes delivered | 0.7216 |
| Commodity Charge for all units over 852,000 m ³ of gas volumes delivered | 0.5128 |
| CARBON CHARGES | |
| Federal Carbon Charge (if applicable) (2) Facility Carbon Charge (in addition to Delivery Charges) | 5.8700 0.0088 |
| applicable thereto, different from the rates, charges and terms and conditions specified herein if char are considered by either party to be necessary, desirable and in the public interest. (2) The Federal Carbon Charge and 2019 balances in the Customer Variance Accounts for on-reserve F Board's Decision and Order in EB-2019-0247. | |
| ADDITIONAL CHARGES FOR SALES SERVICE | |
| Gas Supply Charge | |
| The gas supply charge is comprised of charges for transportation and for commodity and fuel. The applicable rates are provided in Schedule "A". | |
| Commodity Transportation | |
| Charge 1 applies for all gas volumes delivered in the billing month up to the volume represented by the Co of days in the billing month multiplied by 0.4. | ontract Demand multiplied by the number |
| Charge 2 applies for all additional gas volumes delivered in the billing month. | |
| T CONTENT ADJUSTMENT | |
| gas supply commodity charges hereunder will be adjusted upwards or downwards as described below if th c metre (m ³) determined in accordance with Union's Terms and Conditions in any month falls above or bel | |
| adjustment shall be determined by multiplying the amount otherwise payable by a fraction, where the num | |

The adjustment shall be determined by multiplying the amount otherwise payable by a fraction, where the numerator is the monthly weighted average total heating value per cubic meter and the denominator 37.89.



Effective 2021-01-01 **Rate 20** Page 3 of 4

COMMISSIONING AND DECOMMISSIONING RATE

The contract may provide that the Monthly Demand Charges specified above shall not apply on all or part of the daily contracted demand used by the customer either during the testing, commissioning and phasing in of gas using equipment or, alternatively, in the decommissioning and phasing out of gas using equipment being displaced by other gas using equipment, for a period not to exceed one year ("the transition period"). To be eligible the new or displaced gas using equipment must be separately meterable. In such event, the contract will provide the following rates that such volume during the transitional period will be charged.

| | Union <u>North West</u> | Union <u>North East</u> |
|---|-----------------------------|--------------------------------|
| MONTHLY CHARGE | \$1,017.90 | \$1,017.90 |
| DELIVERY CHARGES Commodity Charge for each unit | cents per m ³ | <u>cents per m³</u> |
| of gas volumes delivered | 2.9166 | 2.9166 |
| <u>CARBON CHARGES</u> Federal Carbon Charge (if applicable) Facility Carbon Charge (in addition to Delivery Charges) | 5.8700 0.0088 | 5.8700 0.0088 |
| GAS SUPPLY CHARGES The gas supply charge is comprised of charges for transportation and for commodity and fuel. The applicable rates are provided in Schedule "A". | | |
| ADDITIONAL CHARGES FOR TRANSPORTATION AND STORAGE SERVICES | - ALL ZONES | |
| MONTHLY TRANSPORTATION ACCOUNT CHARGE For customers that currently have installed or will require installing telemetering equipment | | \$236.14 |
| BUNDLED (T-SERVICE) STORAGE SERVICE CHARGES Monthly Demand Charge for each unit of Contracted Daily Storage Withdrawal Entitlement (\$/GJ/Month) Monthly Storage Demand- Price Adjustment for each unit of Contracted Daily Storage Withdrawal Entitlemer | nt: (\$/GJ/Month) | \$16.587 - |
| Commodity Charge for each unit of gas withdrawn from storage (\$/GJ) | | \$0.215 |
| Authorized Overrun Commodity Charge on each additional unit of gas Union authorizes for withdrawal from | storage (\$/GJ) | \$0.760 |
| The Authorized Overrun Commodity Charge is payable on all quantities on any Day in excess of the custome authorization has been received. Overrun will be authorized by Union at its sole discretion. | er's contractual rights, fo | r which |
| DIVERSION TRANSACTION CHARGE Charge to a customer Receiving Delivery of diverted gas each time such customer requests a diversion and | Union provides the | 440.00 |
| service: | | \$10.00 |



Effective 2021-01-01 **Rate 20** Page 4 of 4

THE BILL

The bill will equal the sum of the charges for all services selected plus the rates multiplied by the applicable gas quantities delivered or withdrawn for each service chosen plus all applicable taxes. If the customer transports its own gas, the Gas Supply Charge under Sales Service will not apply. If the customer selects Union's Sales Service which includes the Gas Supply Charge, <u>no</u> additional charges for Transportation and Storage Services will apply.

MINIMUM BILL

The minimum bill shall be the Monthly Charge, the Transportation Account Charge and the Demand Charges, as applicable.

DELAYED PAYMENT

The monthly late payment charge equal to 1.5% per month or 18% per annum (for an approximate effective rate of 19.56% per annum) multiplied by the total of all unpaid charges will be added to the bill if full payment is not received by the late payment effective date, which is 20 days after the bill has been issued.

SERVICE AGREEMENT

All customers must enter into a Service Agreement with Union before receiving service under this rate schedule.

TERMS AND CONDITIONS OF SERVICE

- 1. Service shall be for a minimum term of one year.
- 2. If multiple end-users are receiving service from a customer under this rate, for billing purposes, the Monthly, Delivery, Carbon (if applicable) and Transportation Account Charges, plus any other charge that is specific to the location of each end-user shall be used to develop a monthly bill for each end-user at each location. Upon request, possibly for a fee, Union will combine the individual bills on a single invoice or statement for administrative convenience. However, Union will not combine the quantities or demands of several end-use locations so that eligibility to a different rate class will result. Further, Union will not combine the billing data of individual end-users to generate a single bill which is less than the sum of the bills of the individual end-users involved at each location.
- 3. Customers must enter into a Service Agreement with Union prior to the commencement of service.
- 4. For the purposes of qualifying for a rate class, the total quantities of gas consumed or expected to be consumed on the customer's contiguous property will be used, irrespective of the number of meters installed.
- 5. The identified rates (excluding gas supply charges, if applicable) represent maximum prices for service. These rates may change periodically. Multi-year prices may also be negotiated, which may be higher than the identified rates.

Effective January 1, 2021 Implemented January 1, 2021 O.E.B. Order # EB-2020-0095

ENBRIDGE GAS INC. UNION NORTH RATE 25 - LARGE VOLUME INTERRUPTIBLE SERVICE

ELIGIBILITY

Any customer in Union's North West and North East Zones who is an end-user or who is authorized to serve an end-user of gas through one or more Company-owned meters at one location, and whose total maximum daily interruptible requirement is 3,000 m³ or more or the interruptible portion of a maximum daily requirement for combined firm and interruptible service is 14,000 m³ or more and whose operations, in the judgement of Union, can readily accept interruption and restoration of gas service.

SERVICES AVAILABLE

The following services are available under this rate schedule:

(a) Sales Service

For continuous supply of natural gas by Union and associated transportation and storage services necessary to ensure deliverability in accordance with the customer's needs. For this service, the Monthly, Delivery, Carbon (if applicable) and Gas Supply Charges shall apply.

(b) Transportation Service

For delivery of natural gas owned by the customer on Union's distribution system from the Point of Receipt from TransCanada's system to the Point of Consumption on the customer's or end-user's premises, providing that, in the judgement of Union, acting reasonably, the customer-owned gas does not displace service from Union under a Rate 20 or Rate 100 contract specific to that location. The customer is responsible for obtaining the requisite regulatory approvals for the supply and transmission of such gas to Union's distribution system. For this service, the Monthly, Delivery, Carbon (if applicable), Transportation Account and Diversion Transaction Charges shall apply.

Transportation Service customers in the Union North East Zone may contract with Union for transportation service from Dawn to the customer's delivery area. The charges for the transportation service will consist of the Rate C1 Dawn-Parkway firm transportation rate and applicable fuel charges, in accordance with Union's Rate C1 rate schedule, and all applicable third party (i.e. TransCanada) transportation charges on upstream pipelines from Parkway to the customer's delivery area.

NOTE: Union has a short-term intermittent gas supply service under Rate 30 which customers may avail themselves of, if they qualify for use of the service.

MONTHLY RATES AND CHARGES

APPLICABLE TO ALL SERVICES - ALL ZONES (1)

| n ³ |
|---------------------|
| |
| |
| |
| m ³) |
| 1 |

Notes:

(1) Either the utility or a customer, or potential customer, may apply to the Ontario Energy Board to fix rates, charges and terms and conditions applicable thereto, different from the rates, charges and terms and conditions specified herein if changed rates, charges and terms and conditions are considered by either party to be necessary, desirable and in the public interest.

(2) The Federal Carbon Charge and 2019 balances in the Customer Variance Accounts for on-reserve First Nations customers are interim, per the Board's Decision and Order in EB-2019-0247.

ADDITIONAL CHARGES FOR SALES SERVICE

Gas Supply Charge

As per applicable rate provided in Schedule "A".

Interruptible Service

Applicable all year at a price agreed upon between Union and the customer and the average price during the period in which these rates remain in effect.

HEAT CONTENT ADJUSTMENT

The gas supply commodity charges hereunder will be adjusted upwards or downwards as described below if the average total heating value of the gas per cubic metre (m³) determined in accordance with Union's Terms and Conditions in any month falls above or below 37.89 MJ per m³, respectively.

The adjustment shall be determined by multiplying the amount otherwise payable by a fraction, where the numerator is the monthly weighted average total heating value per cubic meter and the denominator 37.89.

ADDITIONAL CHARGES FOR TRANSPORTATION – ALL ZONES

MONTHLY TRANSPORTATION ACCOUNT CHARGE: For customers that currently have installed or will require installing telemetering equipment.

\$236.14

THE BILL

The bill will equal the sum of the monthly charges for all services selected plus the rates multiplied by the applicable gas volumes delivered or withdrawn for each service chosen plus all applicable taxes. If the customer transports its own gas, the Gas Supply Charge under Sales Service will not apply. If the customer selects Union's Sales Service which includes the Gas Supply Charge, <u>no</u> additional charges for Transportation will apply.

MINIMUM BILL

The minimum bill shall be the Monthly Charge and the Transportation Account Charge, if applicable.

DELAYED PAYMENT

The monthly late payment charge equal to 1.5% per month or 18% per annum (for an approximate effective rate of 19.56% per annum) multiplied by the total of all unpaid charges will be added to the bill if full payment is not received by the late payment effective date, which is 20 days after the bill has been issued.

SERVICE AGREEMENT

All customers must enter into a Service Agreement with Union before receiving service under this rate schedule.

Effective 2021-01-01 **Rate 25** Page 3 of 3

TERMS AND CONDITIONS OF SERVICE

- 1. Service shall be for a minimum term of one year.
- 2. If multiple end-users are receiving service from a customer under this rate, for billing purposes, the Monthly, Delivery, Carbon (if applicable) and Transportation Account Charges, plus any other charge that is specific to the location of each end-user shall be used to develop a monthly bill for each end-user at each location. Upon request, Union will combine the individual bills on a single invoice or statement for administrative convenience. However, Union will not combine the volumes or demands of several end-use locations so that eligibility to a different rate class will result. Further, Union will not combine the monthly billing data of individual end-users to generate a single bill which is less than the sum of the monthly bills of the individual end-users involved at each location.
- 3. Customers must enter into a Service Agreement with Union prior to the commencement of service.
- 4. For the purposes of qualifying for a rate class, the total volumes of gas consumed or expected to be consumed on the customer's contiguous property will be used, irrespective of the number of meters installed.
- 5. The identified rates (excluding gas supply charges, if applicable) represent maximum prices for service. These rates may change periodically. Multi-year prices may also be negotiated, which may be higher than the identified rates.

Effective January 1, 2021 Implemented January 1, 2021 O.E.B. Order # EB-2020-0095

ENBRIDGE GAS INC. UNION NORTH

RATE 30 - INTERMITTENT GAS SUPPLY SERVICE AND SHORT TERM STORAGE / BALANCING SERVICE

ELIGIBILITY

Any customer in Union's North West and North East Zones already connected to Union's gas distribution system who is an end-user or is authorized to serve an end-user.

SERVICE AVAILABLE

For intermittent, short-term gas supply which will be a substitute for energy forms other than Company owned gas sold under other rate schedules. This may include situations where customer-owned gas supplies are inadequate and short-term backstopping service is requested or during a situation of curtailment on the basis of price when the purchase price of Spot gas is outside the interruptible service price range. The gas supply service available hereunder is offered only in conjunction with service to the customer under an applicable firm or interruptible service rate schedule of Union. The service is for intermittent gas supply and short term storage / balancing service and will be billed in combination with Monthly, Delivery, and other applicable charges for such services under the applicable rate schedule. Gas supply under this rate will be provided when, at the sole discretion of Union, adequate supplies are available.

GAS SUPPLY CHARGE

The gas supply charge shall be \$5.00 per 10³m³ plus the greater of the incremental cost of gas for Union and the customer's gas supply charge.

SHORT TERM STORAGE / BALANCING SERVICE

Short Term Storage / Balancing Service is:

- i) a combined space and interruptible deliverability service for short-term or off-peak storage in Union's storage facilities, OR
- ii) short-term firm deliverability, OR
- iii) a component of an operational balancing service offered.

In negotiating the rate to be charged for service, the matters that are to be considered include:

- i) the minimum amount of storage service to which a customer is willing to commit,
- ii) whether the customer is contracting for firm or interruptible service during Union's peak or non-peak periods,
- iii) utilization of facilities, and
- iv) competition.

A commodity charge to be negotiated between Union and the customer not to exceed \$6.000/GJ.

THE BILL

The bill for gas supply and/or short term supplemental services under this rate shall be rendered in conjunction with the billing for delivery and other services under the customer's applicable rate for such services.

SERVICE AGREEMENT

All customers must enter into a Service Agreement with Union for this service and must agree therein to curtail or interrupt use of gas under this rate schedule whenever requested to do so by Union.

TERMS AND CONDITIONS OF SERVICE

- 1. Failure of the customer to interrupt or curtail use of gas on this rate as requested by Union shall be subject to the Unauthorized Overrun Gas Penalty as provided in Union's Terms and Conditions. Anytime the customer has such failure, Union reserves the right to cancel service under this rate.
- 2. The Terms and Conditions of the applicable rate schedule for delivery of the gas sold hereunder shall also apply.
- 3. The identified rates (excluding gas supply charges, if applicable) represent maximum prices for service. These rates may change periodically. Multi-year prices may also be negotiated, which may be higher than the identified rates.

Effective January 1, 2021 Implemented January 1, 2021 O.E.B. Order # EB-2020-0095

Effective 2021-01-01 **Rate 100** Page 1 of 4

ENBRIDGE GAS INC. UNION NORTH RATE 100 – LARGE VOLUME HIGH LOAD FACTOR FIRM SERVICE

ELIGIBILITY

Any customer in Union's North West and North East Zones who is an end-user or who is authorized to serve an end-user of gas through one or more Companyowned meters at one location, and whose maximum daily requirement for firm service is 100,000 m³ or more, and whose annual requirement for firm service is equal to or greater than its maximum daily requirement multiplied by 256.

SERVICES AVAILABLE

The following services are available under this rate schedule:

(a) Sales Service

For continuous supply of natural gas by Union and associated transportation and storage services necessary to ensure deliverability in accordance with the customer's needs. For this service, the Monthly, Delivery, Carbon (if applicable) and Gas Supply Charges shall apply.

(b) Transportation Service

For continuous delivery on Union's distribution system from the Point of Receipt on TransCanada's system to the Point of Consumption on the customer's premises of natural gas owned by the customer. The customer is responsible for obtaining the requisite regulatory approvals for the supply and transmission of such gas to Union's distribution system. For this service, the Monthly, Delivery, Carbon (if applicable), Transportation Account and Diversion Transaction Charges shall apply. Unless otherwise authorized by Union, customers who initiate a movement to Transportation Service from a Sales Service or Bundled Transportation Service must accept an assignment from Union of transportation capacity on upstream pipeline systems. Customers may reduce their assignment of transportation capacity in compliance with Union's Turnback Policy.

Transportation Service customers in the Union North East Zone may contract with Union for transportation service from Dawn to the customer's delivery area. The charges for the transportation service will consist of the Rate C1 Dawn-Parkway firm transportation rate and applicable fuel charges, in accordance with Union's Rate C1 rate schedule, and all applicable third party (i.e. TransCanada) transportation charges on upstream pipelines from Parkway to the customer's delivery area.

(c) Bundled Transportation Service

For continuous delivery by Union of gas owned by the customer and for the associated transportation and storage services necessary to ensure deliverability in accordance with the customer's needs. For this service the Monthly, Delivery, Carbon (if applicable), Gas Supply Demand and Commodity Transportation Charges shall apply.

(d) Storage Service

For load balancing purposes for customers using Transportation Service on this rate schedule. If at the sole discretion of Union, adequate supplies exist, bundled and unbundled storage and delivery/redelivery services will be provided.

The charge for Bundled Storage Service will consist of the charges for Transportation Service plus the charges for Bundled Storage Service.

<u>NOTE</u>: Union has a short-term intermittent gas supply service under Rate 30 which customers may avail themselves of, if they qualify for use of the service.

| | Filed: 2020-10-06 |
|--|---|
| | EB-2020-0095 Effective Page 33 of 273 2021-01-01 Rate 100 Page 2 of 4 |
| MONTHLY RATES AND CHARGES | |
| APPLICABLE TO ALL SERVICES – ALL ZONES (1) | |
| MONTHLY CHARGE | \$1,521.96 |
| DELIVERY CHARGES (cents per Month per m ³ of Daily Contract Demand) Monthly Demand Charge for each unit of Contracted Daily Demand | 18.9922 |
| Commodity Charge for each unit of gas volumes delivered (cents/m ³) | 0.2725 |
| <u>CARBON CHARGES</u> Federal Carbon Charge (if applicable) (2) Facility Carbon Charge (in addition to Delivery Charges) | 5.8700 0.0088 |

Notes:

- (1) Either the utility or a customer, or potential customer, may apply to the Ontario Energy Board to fix rates, charges and terms and conditions applicable thereto, different from the rates, charges and terms and conditions specified herein if changed rates, charges and terms and conditions are considered by either party to be necessary, desirable and in the public interest.
- (2) The Federal Carbon Charge and 2019 balances in the Customer Variance Accounts for on-reserve First Nations customers are interim, per the Board's Decision and Order in EB-2019-0247.

ADDITIONAL CHARGES FOR SALES SERVICE

Gas Supply Charges

The gas supply charge is comprised of charges for transportation and for commodity and fuel. The applicable rates are provided in Schedule "A".

Commodity Transportation

Charge 1 applies for all gas volumes delivered in the billing month up to the volume represented by the Contract Demand multiplied by the number of days in the billing month multiplied by 0.3.

Charge 2 applies for all additional gas volumes delivered in the billing month.

HEAT CONTENT ADJUSTMENT

The gas supply commodity charges hereunder will be adjusted upwards or downwards as described below if the average total heating value of the gas per cubic metre (m³) determined in accordance with Union's Terms and Conditions in any month falls above or below 37.89 MJ per m³, respectively.

The adjustment shall be determined by multiplying the amount otherwise payable by a fraction, where the numerator is the monthly weighted average total heating value per cubic meter and the denominator 37.89.

Effective 2021-01-01 **Rate 100** Page 3 of 4

COMMISSIONING AND DECOMMISSIONING RATE

The contract may provide that the Monthly Demand Charges specified above shall not apply on all or part of the daily contracted demand used by the customer either during the testing, commissioning and phasing in of gas using equipment or, alternatively, in the decommissioning and phasing out of gas using equipment being displaced by other gas using equipment, for a period not to exceed one year ("the transitional period"). To be eligible the new or displaced gas using equipment must be separately meterable. In such event, the contract will provide the following rates that such volume during the transitional period will be charged.

| | Union <u>North West</u> | Union <u>North East</u> |
|--|-----------------------------------|----------------------------|
| MONTHLY CHARGE | \$1,521.96 | \$1,521.96 |
| DELIVERY CHARGES (cents per m ³) Commodity Charge for each unit of gas volumes delivered | 1.1645 | 1.1645 |
| <u>CARBON CHARGES</u> Federal Carbon Charge (if applicable) Facility Carbon Charge (in addition to Delivery Charges) | 5.8700 0.0088 | 5.8700 0.0088 |
| GAS SUPPLY CHARGES The gas supply charge is comprised of charges for transportation and for commodity and fuel. The applicable rates are provided in Schedule "A". | | |
| ADDITIONAL CHARGES FOR TRANSPORTATION AND STORAGE SERVICE | CES – ALL ZONES | |
| MONTHLY TRANSPORTATION ACCOUNT CHARGE For customers that currently have installed or will require installing telemetering equipment | | \$236.14 |
| BUNDLED (T-SERVICE) STORAGE SERVICE CHARGES Monthly Demand Charge for each unit of Contracted Daily Storage Withdrawal Entitlement (\$/GJ/Month) Monthly Storage Demand- Price Adjustment for each unit of Contracted Daily Storage Withdrawal Entitle | | \$16.587 - |
| Commodity Charge for each unit of gas withdrawn from storage (\$/GJ) | | \$0.215 |
| Authorized Overrun Commodity Charge on each additional unit of gas Union authorizes for withdrawal fro | om storage (\$/GJ) | \$0.760 |
| The Authorized Overrun Commodity Charge is payable on all quantities on any Day in excess of the cust has been received. Overrun will be authorized by Union at its sole discretion. | omer's contractual rights, for wh | nich authorization |
| <u>DIVERSION TRANSACTION CHARGE</u> Charge to a customer Receiving Delivery of diverted gas each time such customer requests a diversion a | nd Union provides the service: | \$10.00 |
| | | |
| | | |

THE BILL

The bill will equal the sum of the charges for all services selected plus the rates multiplied by the applicable gas quantities delivered or withdrawn for each service chosen plus all applicable taxes. If the customer transports its own gas, the Gas Supply Charge under Sales Service will not apply. If the customer selects Union's Sales Service which includes the Gas Supply Charge, <u>no</u> additional charges for Transportation and Storage Services will apply.

MINIMUM BILL

The minimum bill shall be the Monthly Charge, the Transportation Account Charge and the Demand Charges, as applicable.

DELAYED PAYMENT

The monthly late payment charge equal to 1.5% per month or 18% per annum (for an approximate effective rate of 19.56% per annum) multiplied by the total of all unpaid charges will be added to the bill if full payment is not received by the late payment effective date, which is 20 days after the bill has been issued.

SERVICE AGREEMENT

All customers must enter into a Service Agreement with Union before receiving service under this rate schedule.

TERMS AND CONDITIONS OF SERVICE

- 1. Service shall be for a minimum term of one year.
- 2. If multiple end-users are receiving service from a customer under this rate, for billing purposes, the Monthly, Delivery, Carbon (if applicable) and Transportation Account Charges, plus any other charge that is specific to the location of each end-user shall be used to develop a monthly bill for each end-user at each location. Upon request, possibly for a fee, Union will combine the individual bills on a single invoice or statement for administrative convenience. However, Union will not combine the quantities or demands of several end-use locations so that eligibility to a different rate class will result. Further, Union will not combine the billing data of individual end-users to generate a single bill which is less than the sum of the bills of the individual end-users involved at each location.
- 3. Customers must enter into a Service Agreement with Union prior to the commencement of service.
- 4. For the purposes of qualifying for a rate class, the total quantities of gas consumed or expected to be consumed on the customer's contiguous property will be used, irrespective of the number of meters installed.
- 5. The identified rates (excluding gas supply charges, if applicable) represent maximum prices for service. These rates may change periodically. Multi-year prices may also be negotiated, which may be higher than the identified rates.

Effective January 1, 2021 Implemented January 1, 2021 O.E.B. Order # EB-2020-0095

| | <u>ENBRIDGE GAS INC.</u> UNION NORTH | | Effective 2021-01-01 Schedule "A" Page 1 of 2 |
|-----|---|------------------------|--|
| | GAS SUPPLY CHARGES | | |
| (A) | Availability | | |
| | Available to customers in Union's North West and North East Delivery Zones. | | |
| (B) | Applicability: | | |
| | To all sales customers served under Rate 01A, Rate 10, Rate 20, Rate 100 and Rate 25. | | |
| (C) | Rates | | |
| | Utility Sales | Union North West | Union North East |
| | Rate 01A (cents / m ³) | | |
| | Storage Storage - Price Adjustment | 2.0559 | 5.0514 - |
| | Commodity and Fuel (1) | 10.6703 | 12.6029 |
| | Commodity and Fuel - Price Adjustment Transportation | (1.0114) (2) 5.4838 | 0.5702 (3) 2.0816 |
| | Transportation - Price Adjustment (3) Total Gas Supply Charge | 0.1853 17.3839 | (0.9445) 19.3616 |
| | | | |
| | Rate 10 (cents / m ³) | | |
| | Storage | 1.4975 | 3.4877 |
| | Storage - Price Adjustment Commodity and Fuel (1) | - 10.6703 | - 12.6029 |
| | Commodity and Fuel - Price Adjustment | (1.0114) (2) | 0.5702 (3) |
| | Transportation Transportation - Price Adjustment (3) | 4.8014 0.1853 | 1.9062 (0.9445) |
| | Total Gas Supply Charge | 16.1431 | 17.6225 |
| | | | |

Notes:

The Commodity and Fuel rate includes a gas supply administration charge of 0.1983 cents/m³.
 Prospective recovery of gas supply deferral accounts and rate mitigation of (2.0000) cents/m³ effective October 1, 2020 to December 31, 2020.
 Prospective recovery of gas supply deferral accounts.



| | | Effective 2021-01-01 Schedule "A" Page 2 of 2 |
|--|---------------------|--|
| <u>ENBRIDGE GAS INC.</u> UNION NORTH | | |
| GAS SUPPLY CHARGES | | |
| Utility Sales | | |
| Rate 20 (cents / m ³) | Union North West | Union North East |
| Commodity and Fuel (1) | 10.2998 | 12.1640 |
| Commodity and Fuel - Price Adjustment | (1.0114) (2) | 0.5702 (3 |
| Commodity Transportation - Charge 1 | 2.9336 | 1.2985 |
| Transportation 1 - Price Adjustment (3) | 0.1853 | (0.9445) |
| Commodity Transportation - Charge 2 Monthly Gas Supply Demand | 48.0957 | - 39.8807 |
| Gas Supply Demand - Price Adjustment | | - |
| Commissioning and Decommissioning Rate | 5.6576 | 2.9055 |
| <u>Rate 100 (cents / m³)</u> | | |
| Commodity and Fuel (1) | 10.2998 | 12.1640 |
| Commodity and Fuel - Price Adjustment | (1.0114) (2) | 0.5702 (3 |
| Commodity Transportation - Charge 1 | 5.1203 | 7.1938 |
| Commodity Transportation - Charge 2 | - | - |
| Monthly Gas Supply Demand | 91.3252 | 125.8575 |
| Commissioning and Decommissioning Rate | 6.4837 | 8.9942 |
| Rate 25 (cents / m ³) | | |
| Gas Supply Charge: | | |
| Interruptible Service | 1 4040 | 1 40 40 |
| Minimum Maximum | 1.4848 675.9484 | 1.4848 675.9484 |
| | 070.9484 | 070.7484 |
| Natural Gas Liquefaction Service (\$ / GJ) (3) | | |
| Gas Supply Charge: | | |
| Interruptible Service | | 0.000 |
| Minimum | | 0.392 |

Notes:

(1) The Commodity and Fuel rate includes a gas supply administration charge of 0.1983 cents/m³.

(2) Prospective recovery of gas supply deferral accounts and rate mitigation of (2.0000) cents/m³ effective October 1, 2020 to December 31, 2020.

(3) Prospective Recovery of gas supply deferral accounts.

(4) Billing in energy (\$/GJ) will only apply to the Natural Gas Liquefaction Service.

Effective January 1, 2021 Implemented January 1, 2021 O.E.B. Order # EB-2020-0095

Effective 2021-01-01 **Rate M1** Page 1 of 2

ENBRIDGE GAS INC. UNION SOUTH SMALL VOLUME GENERAL SERVICE RATE

(A) Availability

Available to customers in Union's Southern Delivery Zone.

(B) Applicability

To general service customers whose total consumption is equal to or less than 50,000 m³ per year.

(C) Rates

The identified rates (excluding gas supply charges, if applicable) represent maximum prices for service. These rates may change periodically. Multiyear prices may also be negotiated which may be higher than the identified rates.

| a) | Monthly Charge | | \$22.87 | |
|----|---|--|----------------------------|----------------------------------|
| b) | Delivery Charge | | | |
| | First Next All Over | 100 m³ 150 m³ 250 m³ | 5.6728 5.3882 4.6529 | ¢ per m³ ¢ per m³ ¢ per m³ |
| | Delivery - Price Adjustme | ent (All Volumes) (1) | 0.0360 | ¢ per m³ |
| c) | Carbon Charges | | | |
| | Federal Carbon Charge (Facility Carbon Charge (| (if applicable) (2) in addition to Delivery Charge) | 5.8700 0.0088 | ¢ per m³ ¢ per m³ |
| | Federal Carbon Charge | - Price Adjustment (if applicable) (2) (3) | 2.4710 | ¢ per m³ |
| d) | Storage Charge (if applic | cable) | 0.8018 | ¢ per m³ |
| | Storage - Price Adjustme | ent (All Volumes) | - | ¢ per m³ |
| | Applicable to all bundled | customers (sales and bundled transportation service). | | |
| e) | Gas Supply Charge (if ap | oplicable) | | |
| | | s comprised of charges for transportation and for commodity and fuel. provided in Schedule "A". | | |
| f) | System Expansion Surch | narge ("SES") (if applicable) | | |
| | The system expansion su approved community exp | urcharge is applied to all volumes consumed for a defined term and is applicable to customer bansion project areas: | 's within the f | ollowing |

| Community Expansion Project | <u>SES Rate (¢ per m³)</u> | SES Term Expiry |
|--|---------------------------------------|-------------------|
| Kettle and Stony Point First Nation and Lambton Shores | 23.0000 | December 31, 2029 |
| Milverton, Rostock and Wartburg | 23.0000 | December 31, 2032 |
| Delaware Nation of Moraviantown First Nation | 23.0000 | December 31, 2057 |
| Chippewas of the Thames First Nation | 23.0000 | December 31, 2058 |
| Saugeen First Nation | 23.0000 | December 31, 2059 |

During any month in which a customer terminates service or begins service, the fixed charge for the month will be prorated to such customer.

Notes:

(1) Includes a temporary charge of 0.0360 cents/m³ expiring December 31, 2020.

(2) The Federal Carbon Charge and 2019 balances in the Customer Variance Accounts for on-reserve First Nations customers are interim, per the Board's Decision and Order in EB-2019-0247.

(3) Includes a temporary charge of 2.4710 cents/m³ expiring December 31, 2020.

Effective 2021-01-01 Rate M1 Page 2 of 2

(D) Supplemental Service to Commercial and Industrial Customers Under Group Meters

Combination of readings from several meters may be authorized by the Company and the Company will not reasonably withhold authorization in cases where meters are located on contiguous pieces of property of the same owner not divided by a public right-of-way.

(E) Delayed Payment

The monthly late payment charge equal to 1.5% per month or 18% per annum (for an approximate effective rate of 19.56% per annum) multiplied by the total of all unpaid charges will be added to the bill if full payment is not received by the late payment effective date, which is 20 days after the bill has been issued.

(F) Direct Purchase

Unless otherwise authorized by Union, customers who are delivering gas to Union under direct purchase arrangements must obligate to deliver at a point(s) specified by Union, and must acquire and maintain firm transportation on all upstream pipeline systems. Customers initiating direct purchase arrangements, who previously received Gas Supply service, must also accept, unless otherwise authorized by Union, an assignment from Union of transportation capacity on upstream pipeline systems.

(G) Overrun Charge

In the event that a direct purchase customer fails to deliver its contracted volumes to Union, and Union has the capability to continue to supply the customer, Union will do so. The customer may pay for the identified delivery charge plus facility carbon charge and if applicable, the identified federal carbon charge and the total gas supply charge for utility sales provided in Schedule "A" per m³, plus 7¢ per m³.

| Overrun Delivery Charge | 6.4746 | ¢ per m³ |
|---|--------|----------|
| Federal Carbon Charge (if applicable) | 5.8700 | ¢ per m³ |
| Facility Carbon Charge (in addition to Overrun Delivery Charge) | 0.0088 | ¢ per m³ |

(H) Bundled Direct Purchase Delivery

Where a customer elects transportation service under this rate schedule, the customer must enter into a Bundled T Gas Contract with Union for delivery of gas to Union. Bundled T Gas Contract Rates and Gas Purchase Contract Rates are described in rate schedule R1.

(I) Company Policy Relating to Terms of Service

- a. Customers who temporarily discontinue service during any twelve consecutive months without payment of the monthly fixed charge for the months in which the gas is temporarily disconnected shall pay for disconnection and reconnection.
- b. When gas is delivered at an absolute pressure in excess of 101.325 kilopascals, then for purposes of measurement, hereunder, such volume of gas shall be corrected to an absolute pressure of 101.325 kilopascals. Atmospheric pressure is assumed to be the levels shown below in kilopascals (absolute) regardless of the actual atmospheric pressure at which the gas is measured and delivered.

| | Assumed | | Assumed |
|------|-------------|---|-------------|
| | Atmospheric | | Atmospheric |
| | Pressure | | Pressure |
| Zone | <u>kPa</u> | | <u>kPa</u> |
| | | | |
| 1 | 100.148 | 7 | 97.582 |

| 2 | 99.494 | 8 | 97.065 |
|---|--------|----|---------|
| 3 | 98.874 | 9 | 96.721 |
| 4 | 98.564 | 10 | 100.561 |
| 5 | 98.185 | 11 | 99.321 |
| 6 | 97.754 | 12 | 98.883 |

Effective January 1, 2021 Implemented January 1, 2021 O.E.B. Order # EB-2020-0095

Effective 2021-01-01 **Rate M2** Page 1 of 2

ENBRIDGE GAS INC. UNION SOUTH LARGE VOLUME GENERAL SERVICE RATE

(A) Availability

Available to customers in Union's Southern Delivery Zone.

(B) Applicability

To general service customers whose total consumption is greater than 50,000 m³ per year.

(C) Rates

The identified rates (excluding gas supply charges, if applicable) represent maximum prices for service. These rates may change periodically. Multiyear prices may also be negotiated which may be higher than the identified rates.

| a) | Monthly Charge | \$7 | 73.90 |
|----|--|--------------------------------------|--|
| b) | Delivery Charge | | |
| | First1 000 m³Next6 000 m³Next13 000 m³All Over20 000 m³ | 5.0996 5.0065 4.7148 4.3817 | ¢ per m³ ¢ per m³ ¢ per m³ ¢ per m³ |
| | Delivery – Price Adjustment (All Volumes) (1) | 0.0119 | ¢ per m³ |
| c) | Carbon Charges | | |
| | Federal Carbon Charge (if applicable) (2) Facility Carbon Charge (in addition to Delivery Charge) | 5.8700 0.0088 | ¢ per m³ ¢ per m³ |
| | Federal Carbon Charge - Price Adjustment (if applicable) (2) (3) | 2.5161 | ¢ per m³ |
| d) | Storage Charge (if applicable) | 0.7017 | ¢ per m³ |
| | Storage - Price Adjustment (All Volumes) | - | ¢ per m³ |
| | Applicable to all bundled customers (sales and bundled transportation service). | | |
| e) | Gas Supply Charge (if applicable) | | |
| | The gas supply charge is comprised of charges for transportation and for commodity and fuel. The applicable rates are provided in Schedule "A". | | |
| f) | System Expansion Surcharge ("SES") (if applicable) | | |
| | The system expansion surcharge is applied to all volumes consumed for a defined term and is applic approved community expansion project areas: | able to customers within th | e following |

| Community Expansion Project | SES Rate (¢ per m ³) | SES Term Expiry |
|--|----------------------------------|-------------------|
| Kettle and Stony Point First Nation and Lambton Shores | 23.0000 | December 31, 2029 |
| Milverton, Rostock and Wartburg | 23.0000 | December 31, 2032 |
| Delaware Nation of Moraviantown First Nation | 23.0000 | December 31, 2057 |
| Chippewas of the Thames First Nation | 23.0000 | December 31, 2058 |
| Saugeen First Nation | 23.0000 | December 31, 2059 |

During any month in which a customer terminates service or begins service, the fixed charge for the month will be prorated to such customer.

Notes:

(1) Includes a temporary charge of 0.0119 cents/m³ expiring December 31, 2020.

(2) The Federal Carbon Charge and 2019 balances in the Customer Variance Accounts for on-reserve First Nations customers are interim, per the Board's Decision and Order in EB-2019-0247.

(3) Includes a temporary charge of 2.5161 cents/m³ expiring December 31, 2020.

Effective 2021-01-01 Rate M2 Page 2 of 2

(D) Supplemental Service to Commercial and Industrial Customers Under Group Meters

Combination of readings from several meters may be authorized by the Company and the Company will not reasonably withhold authorization in cases where meters are located on contiguous pieces of property of the same owner not divided by a public right-of-way.

(E) Delayed Payment

The monthly late payment charge equal to 1.5% per month or 18% per annum (for an approximate effective rate of 19.56% per annum) multiplied by the total of all unpaid charges will be added to the bill if full payment is not received by the late payment effective date, which is 20 days after the bill has been issued.

(F) Direct Purchase

Unless otherwise authorized by Union, customers who are delivering gas to Union under direct purchase arrangements must obligate to deliver at a point(s) specified by Union, and must acquire and maintain firm transportation on all upstream pipeline systems. Customers initiating direct purchase arrangements, who previously received Gas Supply service, must also accept, unless otherwise authorized by Union, an assignment from Union of transportation capacity on upstream pipeline systems.

(G) Overrun Charge

In the event that a direct purchase customer fails to deliver its contracted volumes to Union, and Union has the capability to continue to supply the customer, Union will do so. The customer may pay for the identified delivery charge plus facility carbon charge and if applicable, the identified federal carbon charge and the total gas supply charge for utility sales provided in Schedule "A" per m³, plus 7¢ per m³.

| Overrun Delivery Charge | 5.8013 | ¢ per m³ |
|---|--------|----------------------|
| Federal Carbon Charge (if applicable) | 5.8700 | ¢ per m ³ |
| Facility Carbon Charge (in addition to Overrun Delivery Charge) | 0.0088 | ¢ per m³ |

(H) Bundled Direct Purchase Delivery

Where a customer elects transportation service under this rate schedule, the customer must enter into a Bundled T Gas Contract with Union for delivery of gas to Union. Bundled T Gas Contract Rates and Gas Purchase Contract Rates are described in rate schedule R1.

(I) Company Policy Relating to Terms of Service

- a. Customers who temporarily discontinue service during any twelve consecutive months without payment of the monthly fixed charge for the months in which the gas is temporarily disconnected shall pay for disconnection and reconnection.
- b. When gas is delivered at an absolute pressure in excess of 101.325 kilopascals, then for purposes of measurement, hereunder, such volume of gas shall be corrected to an absolute pressure of 101.325 kilopascals. Atmospheric pressure is assumed to be the levels shown below in kilopascals (absolute) regardless of the actual atmospheric pressure at which the gas is measured and delivered.

| Zone | Assumed Atmospheric Pressure <u>Zone</u> <u>kPa</u> | | Assumed Atmospheric Pressure <u>kPa</u> |
|------|--|---|--|
| 1 | 100.148 | 7 | 97.582 |
| 2 | 99.494 | 8 | 97.065 |

| 3 | 98.874 | 9 | 96.721 |
|---|--------|----|---------|
| 4 | 98.564 | 10 | 100.561 |
| 5 | 98.185 | 11 | 99.321 |
| 6 | 97.754 | 12 | 98.883 |

Effective January 1, 2021 Implemented January 1, 2021 O.E.B. Order # EB-2020-0095

Effective 2021-01-01 **Rate M4** Page 1 of 3

ENBRIDGE GAS INC. UNION SOUTH FIRM INDUSTRIAL AND COMMERCIAL CONTRACT RATE

(A) Availability

Available to customers in Union's Southern Delivery Zone.

(B) Applicability

To a customer who enters into a contract for the purchase or transportation of gas for a minimum term of one year that specifies a daily contracted demand between 2 400 m³ and 60 000 m³.

(C) Rates

The identified rates (excluding gas supply charges, if applicable) represent maximum prices for service. These rates may change periodically. Multiyear prices may also be negotiated which may be higher than the identified rates.

1. Bills will be rendered monthly and shall be the total of: (1)

| (i) | A Monthly Demand Charge | | | |
|-------|--|--|---------|----------------------|
| | First | 8 450 m ³ of daily contracted demand | 64.7276 | ¢ per m³ |
| | Next | 19 700 m ³ of daily contracted demand | 30.4684 | ¢ per m³ |
| | All Over | 28 150 m ³ of daily contracted demand | 26.0167 | ¢ per m ³ |
| (ii) | A Monthly Delivery Commodity Charge | | | |
| | First 422 250 m ³ delivered per month | | 1.6256 | ¢ per m³ |
| | Next volume equal to 15 days use of dail | y contracted demand | 1.6256 | ¢ per m³ |
| | For remainder of volumes delivered in the | e month | 0.5942 | ¢ per m³ |
| | Delivery - Price Adjustment (All Volumes) | | - | ¢ per m ³ |
| (iii) | Carbon Charges | | | |
| | Federal Carbon Charge (if applicable) (2) | | 5.8700 | ¢ per m³ |
| | Facility Carbon Charge (in addition to De | livery Charge) | 0.0088 | ¢ per m³ |

(iv) Gas Supply Charge (if applicable)

The gas supply charge is comprised of charges for transportation and for commodity and fuel. The applicable rates are provided in Schedule "A".

Note:

(1) Effective July 1, 2019, Rate M4 customers with firm only service will be charged a one-time adjustment annually set at the equivalent of one dollar per month to comply with Ontario Regulation 24/19 for the expansion of natural gas distribution systems within Ontario.

2. Overrun Charge

Authorized overrun gas is available provided that it is authorized by Union in advance. Union will not unreasonably withhold authorization. Overrun means gas taken on any day in excess of 103% of contracted daily demand. Authorized overrun will be available April 1 through October 31 at the identified authorized overrun delivery charge plus the facility carbon charge and, if applicable, the identified federal carbon charge and the total gas supply charge for utility sales provided in Schedule "A" per m³ for all volumes purchased.

Unauthorized overrun gas taken in any month shall be paid for at the identified unauthorized overrun charge plus the facility carbon charge and if applicable, the identified federal carbon charge and the total gas supply charge for utility sales provided in Schedule "A" per m³ for all gas supply volumes purchased.

| Authorized Overrun Delivery Charge | 3.7536 | ¢ per m³ |
|---|--------|----------------------|
| Unauthorized Overrun Delivery Charge | 6.4746 | ¢ per m³ |
| Federal Carbon Charge (if applicable) (2) | 5.8700 | ¢ per m ³ |
| Facility Carbon Charge (in addition to Overrun Delivery Charge) | 0.0088 | ¢ per m³ |

| 2 | Firm Minimum Annual Chargo | | Effective 2021-01-01 Rate M4 Page 2 of 3 |
|----|--|-------------------|--|
| 3. | Firm Minimum Annual Charge | | |
| | In each contract year, the customer shall purchase from Union or pay for a minimum volume of gas or transport use of firm contracted demand. Overrun gas volumes will not contribute to the minimum volume. In the event minimum volume the customer shall pay an amount equal to the deficiency from the minimum volume times the delivery charge and, if applicable a gas supply commodity charge provided in Schedule "A". | that the custom | er shall not take such |
| | Firm Minimum Annual Delivery Charge | 1.8239 | ¢ per m³ |
| | In the event that the contract period exceeds one year the annual minimum volume will be prorated for any pa | rt year. | |
| 4. | Interruptible Service | | |
| | Union may agree, in its sole discretion, to combine a firm service with an interruptible service provided that the delivered and agreed upon by Union and the customer shall be no less than 350,000 m ³ per year. | e amount of inter | ruptible volume to be |
| | The price of all gas delivered by Union pursuant to any contract, contract amendment, or contract renewal shafollowing schedules: | all be determined | d on the basis of the |
| a) | (i) Monthly Delivery Commodity Charge | | |
| | Daily Contracted Demand Level (CD) | | |
| | $2 400 \text{ m}^3 \leq \text{CD} < 17\ 000 \text{ m}^3$ | 2 1720 | ¢ nor m ³ |
| | $2400 \text{ m}^3 \le \text{CD} < 30000 \text{ m}^3$ | 3.1739 | ¢ per m ³ |
| | $30\ 000\ \text{m}^3 \le \text{CD} < 50\ 000\ \text{m}^3$ | 3.0440 2.9757 | ¢ per m ³ |
| | $50\ 000\ \text{m}^3 \le \text{CD} \le 60\ 000\ \text{m}^3$ | 2.9757 2.9278 | ¢ per m ³ |
| | | 2.9210 | ¢ per m³ |
| | Delivery - Price Adjustment (All Volumes) | - | ¢ per m³ |
| | (ii) Carbon Charges | | |
| | Federal Carbon Charge (if applicable) (2) | 5.8700 | ¢ per m ³ |
| | Facility Carbon Charge (in addition to Delivery Charge) | 0.0088 | ¢ per m ³ |
| | (iii) Days Use of Interruptible Contract Demand | | |
| | The price determined under Paragraph 4(a) of "Rates" will be reduced by the amount based on the numb as scheduled below: | er of Days Use (| of Contracted Demand |
| | For 75 days use of contracted demand | 0.0530 | ¢ per m ³ |
| | For each additional days use of contracted demand up | 0.00010 | • • • • • • 2 |
| | to a maximum of 275 days, an additional discount of | 0.00212 | ¢ per m ³ |
| | (iv) Gas Supply Charge (if applicable) | | |
| | The gas supply charge is comprised of charges for transportation and for commodity and fuel. The applicable rates are provided in Schedule "A". | | |
| | (v) Monthly Charge | \$712.40 | per month |
| | | | |



Effective 2021-01-01 Rate M4 Page 3 of 3

b) In each contract year, the customer shall take delivery from Union, or in any event pay for, if available and not accepted by the customer, a minimum volume of gas or transportation services as specified in the contract between the parties and which will not be less than 350 000 m³ per annum. Overrun volumes will not contribute to the minimum volume. In the event that the customer shall not take such minimum volume, the customer shall pay an amount equal to the deficiency from the minimum volume times the identified interruptible minimum annual delivery charge, and if applicable, a gas supply charge provided in Schedule "A".

In the event that the contract period exceeds one year, the annual minimum volume will be prorated for any part year.

Interruptible Minimum Annual Delivery Charge

3.3722 ¢ per m³

c) Overrun gas is available without penalty provided that it is authorized by Union in advance. Union will not unreasonably withhold authorization. Overrun means gas taken on any day in excess of 105% of contracted daily demand.

Unauthorized overrun gas taken in any month shall be paid for at the identified unauthorized overrun delivery charge plus the facility carbon charge and if applicable, the identified federal carbon charge and the total gas supply charge for utility sales provided in Schedule "A" per m³ for all gas supply volumes purchased.

| Unauthorized Overrun Delivery Charge | 6.4746 | ¢ per m³ |
|---|--------|----------------------|
| Federal Carbon Charge (if applicable) (2) | 5.8700 | ¢ per m ³ |
| Facility Carbon Charge (in addition to Overrun Delivery Charge) | 0.0088 | ¢ per m³ |

Unauthorized Overrun Non-Compliance Rate:

Unauthorized overrun gas taken any month during a period when a notice of interruption is in effect shall be paid for at the rate of 235.6800 ¢ per m³ (\$60 per GJ) for the delivery.

Note:

(2) The Federal Carbon Charge and 2019 balances in the Customer Variance Accounts for on-reserve First Nations customers are interim, per the Board's Decision and Order in EB-2019-0247.

(D) Delayed Payment

The monthly late payment charge equal to 1.5% per month or 18% per annum (for an approximate effective rate of 19.56% per annum) multiplied by the total of all unpaid charges will be added to the bill if full payment is not received by the late payment effective date, which is 20 days after the bill has been issued.

(E) Direct Purchase

Unless otherwise authorized by Union, customers who are delivering gas to Union under direct purchase arrangements must obligate to deliver at a point(s) specified by Union, and must acquire and maintain firm transportation on all upstream pipeline systems for all volumes. Customers initiating direct purchase arrangements, who previously received Gas Supply service, must also accept, unless otherwise authorized by Union, an assignment from Union of transportation capacity on upstream pipeline systems.

(F) Bundled Direct Purchase Delivery

Where a customer elects transportation service under this rate schedule the customer must enter into a Bundled T Gas Contract with Union for delivery of gas to Union.

Bundled T Gas Contract Rates and Gas Purchase Contract Rates are described in rate schedule R1.

Effective January 1, 2021 Implemented January 1, 2021 O.E.B. Order # EB-2020-0095

Effective 2021-01-01 **Rate M5A** Page 1 of 2

ENBRIDGE GAS INC. UNION SOUTH INTERRUPTIBLE INDUSTRIAL AND COMMERCIAL CONTRACT RATE

(A) Availability

Available to customers in Union's Southern Delivery Zone.

(B) Applicability

To a customer who enters into a contract for the purchase or transportation of gas for a minimum term of one year that specifies a daily contracted demand between 2 400 m³ and 60 000 m³ inclusive.

(C) Rates

The identified rates (excluding gas supply charges, if applicable) represent maximum prices for service. These rates may change periodically. Multiyear prices may also be negotiated which may be higher than the identified rates.

1. Interruptible Service

The price of all gas delivered by Union pursuant to any contract, contract amendment, or contract renewal shall be determined on the basis of the following schedules:

a) (i) Monthly Delivery Commodity Charge

| | $\begin{array}{l} \hline Daily \ Contracted \ Demand \ Level \ (CD) \\ 2 \ 400 \ m^3 \ \leq CD \ < \ 17 \ 000 \ m^3 \\ 17 \ 000 \ m^3 \ \leq CD \ < \ 30 \ 000 \ m^3 \\ 30 \ 000 \ m^3 \ \leq CD \ < \ 50 \ 000 \ m^3 \\ 50 \ 000 \ m^3 \ \leq CD \ \leq \ 60 \ 000 \ m^3 \end{array}$ | 3.1739 3.0440 2.9757 2.9278 | ¢ per m ³ ¢ per m ³ ¢ per m ³ ¢ per m ³ |
|-------|--|--------------------------------------|--|
| | Delivery - Price Adjustment (All Volumes) | - | ¢ per m³ |
| (ii) | Carbon Charges | | |
| | Federal Carbon Charge (if applicable) (1) Facility Carbon Charge (in addition to Delivery Charge) | 5.8700 0.0088 | ¢ per m³ ¢ per m³ |
| (iii) | Days Use of Interruptible Contract Demand | | |
| | The price determined under Paragraph 1(a) of "Rates" will be reduced by the amount based on the number of Days I scheduled below: | Jse of Contr | acted Demand as |
| | For 75 days use of contracted demand | 0.0530 | ¢ per m³ |
| | For each additional days use of contracted demand up to a maximum of 275 days, an additional discount of | 0.00212 | ¢ per m³ |
| (iv) | Gas Supply Charge (if applicable) | | |
| | The gas supply charge is comprised of charges for transportation and for commodity and fuel. | | |

(v) Monthly Charge

\$712.40 per month

2. In each contract year, the customer shall take delivery from Union, or in any event pay for, if available and not accepted by the customer, a minimum volume of gas or transportation services as specified in the contract between the parties and which will not be less than 350 000 m³ per annum. Overrun volumes will not contribute to the minimum volume. In the event that the customer shall not take such minimum volume, the customer shall pay an amount equal to the deficiency from the minimum volume times the identified interruptible minimum annual delivery charge, and if applicable, a gas supply charge provided in Schedule "A".

In the event that the contract period exceeds one year, the annual minimum volume will be prorated for any part year.

Interruptible Minimum Annual Delivery Charge

The applicable rates are provided in Schedule "A".

3.3722 ¢ per m³

Effective 2021-01-01 Rate M5A Page 2 of 2

3. Overrun gas is available without penalty provided that it is authorized by Union in advance. Union will not unreasonably withhold authorization. Overrun means gas taken on any day in excess of 105% of contracted daily demand.

Unauthorized overrun gas taken in any month shall be paid for at the identified unauthorized overrun delivery charge plus the facility carbon charge and if applicable, the identified federal carbon charge and the total gas supply charge for utility sales provided in Schedule "A" per m³ for all gas supply volumes purchased.

| Unauthorized Overrun Delivery Charge | 6.4746 | ¢ per m³ |
|---|--------|----------------------|
| Federal Carbon Charge (if applicable) (1) | 5.8700 | ¢ per m³ |
| Facility Carbon Charge (in addition to Overrun Delivery Charge) | 0.0088 | ¢ per m ³ |

Unauthorized Overrun Non-Compliance Rate:

Unauthorized overrun gas taken any month during a period when a notice of interruption is in effect shall be paid for at the rate of 235.6800 ¢ per m³ (\$60 per GJ) for the delivery.

4. Non-Interruptible Service

Union may agree, in its sole discretion, to combine an interruptible service with a firm service in which case the amount of firm daily demand to be delivered shall be agreed upon by Union and the customer.

- a) The monthly demand charge for firm daily deliveries will be 39.2300 ¢ per m³.
- b) The commodity charge for firm service shall be the rate for firm service at Union's firm rates net of a monthly demand charge of 39.2300 ¢ per m³ of daily contracted demand. The commodity charge includes the facility carbon charge related to the firm service.
- c) The interruptible commodity charge will be established under Clause 1 of this schedule.

d) The federal carbon charge of 5.8700 ¢ per m³, if applicable. (1)

Note:

(1) The Federal Carbon Charge and 2019 balances in the Customer Variance Accounts for on-reserve First Nations customers are interim, per the Board's Decision and Order in EB-2019-0247.

(D) Delayed Payment

The monthly late payment charge equal to 1.5% per month or 18% per annum (for an approximate effective rate of 19.56% per annum) multiplied by the total of all unpaid charges will be added to the bill if full payment is not received by the late payment effective date, which is 20 days after the bill has been issued.

(E) Direct Purchase

Unless otherwise authorized by Union, customers who are delivering gas to Union under direct purchase arrangements must obligate to deliver at a point(s) specified by Union, and must acquire and maintain firm transportation on all upstream pipeline systems. Customers initiating direct purchase arrangements, who previously received Gas Supply service, must also accept, unless otherwise authorized by Union, an assignment from Union of transportation capacity on upstream pipeline systems.

(F) Bundled Direct Purchase Delivery

Where a customer elects transportation service under this rate schedule the customer must enter into a Bundled T Gas Contract with Union for delivery of gas to Union.

Bundled T Gas Contract Rates and Gas Purchase Contract Rates are described in rate schedule R1.

Effective January 1, 2021 Implemented January 1, 2021 O.E.B. Order # EB-2020-0095

Effective 2021-01-01 **Rate M7** Page 1 of 2

ENBRIDGE GAS INC. UNION SOUTH SPECIAL LARGE VOLUME INDUSTRIAL AND COMMERCIAL CONTRACT RATE

(A) Availability

Available to customers in Union's Southern Delivery Zone.

(B) Applicability

To a Customer

- a) who enters into a contract for the purchase or transportation of gas for a minimum term of one year that specifies a combined maximum daily requirement for firm, interruptible and seasonal service of at least 60 000 m³; and
- b) who has site specific energy measuring equipment that will be used in determining energy balances.

(C) Rates

The identified rates (excluding gas supply charges, if applicable) represent maximum prices for service. These rates may change periodically. Multiyear prices may also be negotiated which may be higher than the identified rates.

1. Bills will be rendered monthly and shall be the total of:

(i) A Monthly Demand Charge

| | A negotiated Monthly Demand Charge for each m ³ of daily contracted firm dema | and up to 33.9994 | ¢ per m³ |
|------|--|-------------------|----------------------|
| (ii | (ii) A Monthly Delivery Commodity Charge | | |
| | (1) A Monthly Firm Delivery Commodity Charge for all firm volumes of and a Delivery - Price Adjustment of | 0.2507 | ¢ per m³ ¢ per m³ |
| | (2) A Monthly Interruptible Delivery Commodity Charge for all interruptible volumes to be negotiated between Union and the customer not to exceed an annual average of and a Delivery - Price Adjustment of | 6.2358 - | ¢ per m³ ¢ per m³ |
| | (3) A Monthly Seasonal Delivery Commodity Charge for all seasonal volumes to be negotiated between Union and the customer not to exceed an annual average of and a Delivery - Price Adjustment of | 5.9917 - | ¢ per m³ ¢ per m³ |
| (ii) |) Carbon Charges | | |
| | Federal Carbon Charge (if applicable) (1) Facility Carbon Charge (in addition to Delivery Charge) | 5.8700 0.0088 | ¢ per m³ ¢ per m³ |
| (iii | iii) Gas Supply Charge (if applicable) (2) | | |

The gas supply charge is comprised of charges for transportation and for commodity and fuel.

The applicable rates are provided in Schedule "A".

(iv) Overrun Gas

Overrun gas is available without penalty provided that it is authorized by Union in advance. Union will not unreasonably withhold authorization.

Unauthorized overrun gas taken in any month shall be paid for at the M1 rate in effect at the time the overrun occurs, including the identified facility carbon charge, and if applicable, the identified federal carbon charge and the total gas supply charge for utility sales provided in Schedule "A" per m³ for all the gas supply volumes purchased.

Federal Carbon Charge (if applicable) (1) Facility Carbon Charge (in addition to Overrun Delivery Charge) 5.8700 ¢ per m³ 0.0088 ¢ per m³

Effective 2021-01-01 **Rate M7** Page 2 of 2

Unauthorized Overrun Non-Compliance Rate:

Unauthorized overrun gas taken any month during a period when a notice of interruption is in effect shall be paid for at the rate of 235.6800 ¢ per m³ (\$60 per GJ) for the delivery.

Note:

(1) 'The Federal Carbon Charge and 2019 balances in the Customer Variance Accounts for on-reserve First Nations customers are interim, per the Board's Decision and Order in EB-2019-0247.

(2) Effective July 1, 2019, Rate M7 customers will be charged a one-time adjustment annually set at the equivalent of one dollar per month to comply with Ontario Regulation 24/19 for the expansion of natural gas distribution systems within Ontario.

- 2. In negotiating the Monthly Interruptible and Seasonal Commodity Charges, the matters to be considered include:
 - (a) The volume of gas for which the customer is willing to contract,
 - (b) The load factor of the customer's anticipated gas consumption, the pattern of annual use, and the minimum annual quantity of gas which the customer is willing to contract to take or in any event pay for,
 - (c) Interruptible or curtailment provisions, and
 - (d) Competition.
- 3. In each contract year, the customer shall take delivery from Union, or in any event, pay for if available and not accepted by the customer, a minimum volume of gas as specified in the contract between the parties. Overrun gas volumes will not contribute to the minimum volume.
- 4. The contract may provide that the Monthly Demand Charge specified in Rate Section 1 above shall not apply on all or part of the daily contracted firm demand used by the customer during the testing, commissioning, phasing in, decommissioning and phasing out of gas-using equipment for a period not to exceed one year (the "transition period"). In such event, the contract will provide for a Monthly Delivery Commodity Charge to be applied on such volume during the transition at the identified commissioning and decommissioning rate plus the facility carbon charge and if applicable, the identified federal carbon charge and the total gas supply charge for utility sales provided in Schedule "A" per m³.

| Commissioning and Decommissioning Rate | 4.4403 | ¢ per m³ |
|--|--------|----------------------|
| Federal Carbon Charge (if applicable) | 5.8700 | ¢ per m³ |
| Facility Carbon Charge (in addition to Commissioning and Decommissioning Rate) | 0.0088 | ¢ per m ³ |

5. Either the utility or a customer, or potential customer, may apply to the Ontario Energy Board to fix rates and other charges different from the rates and other charges specified herein if the changed rates and other charges are considered by either party to be necessary, desirable and in the public interest.

(D) Delayed Payment

The monthly late payment charge equal to 1.5% per month or 18% per annum (for an approximate effective rate of 19.56% per annum) multiplied by the total of all unpaid charges will be added to the bill if full payment is not received by the late payment effective date, which is 20 days after the bill has been issued.

(E) Direct Purchase

Unless otherwise authorized by Union, customers who are delivering gas to Union under direct purchase arrangements must obligate to deliver at a point(s) specified by Union, and must acquire and maintain firm transportation on all upstream pipeline systems. Customers initiating direct purchase arrangements, who previously received Gas Supply service, must also accept, unless otherwise authorized by Union, an assignment from Union of transportation capacity on upstream pipeline systems.

(F) Bundled Direct Purchase Delivery and Short Term Supplemental Services

Where a customer elects transportation service and/or a short term supplemental service under this rate schedule, the customer must enter into a Contract under rate schedule R1.

Effective January 1, 2021 Implemented January 1, 2021 O.E.B. Order # EB-2020-0095

25.3044 ¢ per m³

5.8700 ¢ per m³

0.0088 ¢ per m³

ENBRIDGE GAS INC. UNION SOUTH LARGE WHOLESALE SERVICE RATE

(A) Availability

Available to customers in Union's Southern Delivery Zone.

(B) Applicability

To a Distributor:

- a) who enters into a contract to purchase and/or receive delivery of a firm supply of gas for distribution to its customers; and
- b) who agrees to take or pay for an annual quantity of at least two million cubic metres; and
- c) who commenced and continued service under Rate M9 prior to January 1, 2019.

(C) Rates

The identified rates (excluding gas supply, if applicable) represent maximum prices for service. These rates may change periodically. Multi-year prices may also be negotiated which may be higher than the identified rates.

(i) A Monthly Demand Charge of established daily demand determined in accordance with the service contract, such demand charge to be computed on a calendar month basis and a pro-rata charge to be made for the fraction of a calendar month which will occur if the day of first regular delivery does not fall on the first day of a month.

- (ii) A Delivery Commodity Charge for gas delivered of and a Delivery - Price Adjustment of
 (iii) <u>Carbon Charges</u>
 (iii) <u>Carbon Charges</u>
- Federal Carbon Charge (if applicable) (1) Facility Carbon Charge (in addition to Delivery Commodity Charge)
- (iv) Gas Supply Charge (if applicable)

The gas supply charge is comprised of charges for transportation and for commodity and fuel. The applicable rates are provided in Schedule "A".

Note:

(1) The Federal Carbon Charge and 2019 balances in the Customer Variance Accounts for on-reserve First Nations customers are interim, per the Board's Decision and Order in EB-2019-0247.

(D) Delayed Payment

The monthly late payment charge equal to 1.5% per month or 18% per annum (for an approximate effective rate of 19.56% per annum) multiplied by the total of all unpaid charges will be added to the bill if full payment is not received by the late payment effective date, which is 20 days after the bill has been issued.

(E) Direct Purchase

Unless otherwise authorized by Union, customers who are delivering gas to Union under direct purchase arrangements must obligate to deliver at a point(s) specified by Union, and must acquire and maintain firm transportation on all upstream pipeline systems. Customers initiating direct purchase

arrangements, who previously received Gas Supply service, must also accept, unless otherwise authorized by Union, an assignment from Union of transportation capacity on upstream pipeline systems.

Effective 2021-01-01 **Rate M9** Page 2 of 2

(F) Overrun Charge

Authorized:

For all quantities on any day in excess of 103% of the customer's contractual rights, for which authorization has been received, the customer will be charged at the identified authorized overrun delivery charge plus the facility carbon charge. Overrun will be authorized by Union at its sole discretion.

Unauthorized:

For all quantities on any day in excess of 103% of the customer's contractual rights, for which authorization has not been received, the customer will be charged at the identified unauthorized overrun delivery charge plus the facility carbon charge.

| Authorized Overrun Delivery Charge | 0.9728 ¢ per m³ |
|---|-----------------------------|
| Unauthorized Overrun Delivery Charge | 36.0000 ¢ per m³ |
| Federal Carbon Charge (if applicable) | 5.8700 ¢ per m³ |
| Facility Carbon Charge (in addition to Overrun Delivery Charge) | 0.0088 ¢ per m ³ |

(G) Bundled Direct Purchase Delivery

Where a customer elects transportation service under this rate schedule the customer must enter into a Bundled T Gas Contract with Union for delivery of gas to Union.

Bundled T Gas Contract Rates and Gas Purchase Contract Rates are described in rate schedule R1.

Effective January 1, 2021 Implemented January 1, 2021 O.E.B. Order # EB-2020-0095

Effective 2021-01-01 **Rate M10** Page 1 of 1

ENBRIDGE GAS INC. UNION SOUTH SMALL WHOLESALE SERVICE RATE

(A) Availability

Available to customers in Union's Southern Delivery Zone.

(B) Applicability

To a non-contract distributor who purchases and/or receives delivery of a firm supply of gas for distribution only to its own customers.

(C) Rates

The identified rates (excluding gas supply, if applicable) represent maximum prices for service. These rates may change periodically. Multiyear prices may also be negotiated which may be higher than the identified rates.

| 1. A Delivery Commodity Charge of | 7.7600 ¢ per m ³ |
|---|------------------------------------|
| <u>Carbon Charges</u> Federal Carbon Charge (if applicable (1) Facility Carbon Charge (in addition to Delivery Commodity Charge) of | 5.8700 ¢ per m³ 0.0088 ¢ per m³ |

3. Gas Supply Charge (if applicable)

The gas supply charge is comprised of charges for transportation and for commodity and fuel. The applicable rates are provided in Schedule "A".

Note:

(1) The Federal Carbon Charge and 2019 balances in the Customer Variance Accounts for on-reserve First Nations customers are interim, per the Board's Decision and Order in EB-2019-0247.

(D) Delayed Payment

The monthly late payment charge equal to 1.5% per month or 18% per annum (for an approximate effective rate of 19.56% per annum) multiplied by the total of all unpaid charges will be added to the bill if full payment is not received by the late payment effective date, which is 20 days after the bill has been issued.

(E) Direct Purchase

Unless otherwise authorized by Union, customers who are delivering gas to Union under direct purchase arrangements must obligate to deliver at a point(s) specified by Union, and must acquire and maintain firm transportation on all upstream pipeline systems. Customers initiating direct purchase arrangements must also accept, unless otherwise authorized by Union, an assignment from Union of transportation capacity on upstream pipeline systems.

(F) Overrun Charge

In the event that a direct purchase customer fails to deliver its contracted volumes to Union, and Union has the capability to continue to supply the customer, Union will do so. This gas shall be paid for at the identified unauthorized overrun delivery charge plus the facility carbon charge and if applicable, the total gas supply charge for utility sales provided in Schedule "A" per m³, plus 7¢ per m³ for all gas supply volumes purchased.

| Unauthorized Overrun Delivery Charge | |
|---|------|
| Federal Carbon Charge (if applicable) | |
| Facility Carbon Charge (in addition to Overrun Delivery Cha | rge) |

6.4746 ¢ per m³ 5.8700 ¢ per m³ 0.0088 ¢ per m³

(G) Bundled Direct Purchase Delivery

Where a customer elects transportation service under this rate schedule, the customer must enter into a Bundled T Gas Contract with Union for delivery of gas to Union.

Bundled T Gas Contract Rates and Gas Purchase Contract Rates are described in rate schedule R1.

Effective January 1, 2021 Implemented January 1, 2021 O.E.B. Order # EB-2020-0095

ENBRIDGE GAS INC. UNION SOUTH BUNDLED DIRECT PURCHASE CONTRACT RATE

(A) Availability

Available to customers in Union's Southern Delivery Zone.

(B) Applicability

To a customer who enters into a Receipt Contract or Gas Purchase Contract for delivery and/or sale of gas to Union.

(C) Rates

| | | Demand Charge <u>Rate/GJ/month</u> | Commodity Charges/Credits <u>Rate/GJ</u> |
|----|--|--|--|
| a) | Transportation by Union For gas delivered to Union at any point other than the Ontario Point(s) of Receipt, Union will charge a customer all approved tolls and charges, incurred by Union to transport the gas to the Ontario | | |
| b) | Firm Backstop Gas Applied to the contracted Firm Backstop Gas Supply Service | \$1.462 | |
| | Backstop Gas Commodity Charge On all quantities supplied by Union to the Ontario Point(s) of Receipt | | \$3.630 |
| c) | Reasonable Efforts Backstop Gas Paid on all quantities of gas supplied by Union to the customer's Point(s) of Consumption | | \$4.787 |
| d) | Banked Gas Purchase | | |
| | T-service | | Note (1) |
| e) | Failure to Deliver Applied to all quantities not delivered to Union in the event the customer's supply fails | | \$2.967 |
| f) | Short Term Storage / Balancing Service (2) | | |
| | Maximum | | \$6.000 |
| g) | Discretionary Gas Supply Service ("DGSS") | | Note (3) |
| h) | Parkway Delivery Commitment Incentive ("PDCI") | | \$(0.147) |

| | EB-2020-0 |
|--|--|
| Notes: | Page 53 df Effective 2021-01-01 Rate R1 Page 2 of 2 |
| | |
| (1) The charge for banked gas purchases shall be the higher of the daily spot cost at Dawn in the month of which gas is sold under this rate and shall not be less than Union's approved weighted average cost of | |
| (2) Short Term Storage / Balancing Service is: | |
| i) a combined space and interruptible deliverability service for short-term or off-peak storage in Unior ii) short-term firm deliverability, OR iii) a component of an operational balancing service offered. | n's storage facilities, OR |
| In negotiating the rate to be charged for short term storage services, the matters that are to be consider | red include: |
| i) The minimum amount of storage service to which a customer is willing to commit, ii) Whether the customer is contracting for firm or interruptible service during Union's peak or non-peatili) Utilization of facilities, and iv) Competition. | ak periods, |
| (3) Discretionary Gas Supply Service price reflects the "back-to-back" price plus gas supply administration | charge. |
| | |
| | |
| | |
| | |
| | |
| | |
| | |
| | |
| | |

Effective January 1, 2021 Implemented January 1, 2021 O.E.B. Order # EB-2020-0095

Effective 2021-01-01 **Rate T1** Page 1 of 6

ENBRIDGE GAS INC. UNION SOUTH STORAGE AND TRANSPORTATION RATES FOR CONTRACT CARRIAGE CUSTOMERS

(A) Availability

Available to customers in Union's Southern Delivery Zone.

(B) Applicability

To a customer:

- a) whose qualifying annual transportation volume for combined firm and interruptible service is at least 2 500 000 m³ or greater and has a daily firm contracted demand up to 140,870 m³; and
- b) who enters into a Carriage Service Contract with Union for the transportation or the storage and transportation of Gas for use at facilities located within Union's gas franchise area; and
- c) who has meters with electronic recording at each Point of Consumption; and
- d) who has site specific energy measuring equipment that will be used in determining energy balances; and
- e) for whom Union has determined transportation and/or storage capacity is available.

For the purposes of qualifying for a rate class, the total quantities of gas consumed or expected to be consumed on the customer's contiguous property will be used, irrespective of the number of meters installed.

(C) Rates

The following rates shall be charged for all quantities contracted or handled as appropriate. The identified rates represent maximum prices for service. These rates may change periodically. Multi-year prices may also be negotiated, which may be higher than the identified rates.

STORAGE SERVICE:

| | | | | tomers Providing <u>Compressor Fuel</u> |
|--|------------|-----------|--------------|--|
| | Demand | Commodity | | Commodity |
| | Charge | Charge | Fuel | Charge |
| | Rate/GJ/mo | Rate/GJ | <u>Ratio</u> | Rate/GJ |
| | | | | |
| | | | | |
| a) Annual Firm Storage Space | | | | |
| Applied to contracted Maximum | | | | |
| Annual Storage Space | \$0.012 | | | |
| 5 1 | | | | |
| b) Annual Firm Injection/Withdrawal Right: | | | | |
| Applied to the contracted Maximum | | | | |
| Annual Firm Injection/Withdrawal Right | | | | |
| Union provides deliverability Inventory | \$1.631 | | | |
| Customer provides deliverability Inventory (4) | \$1.388 | | | |
| | | | | |
| c) Incremental Firm Injection Right: | | | | |
| Applied to the contracted Maximum | ¢1 000 | | | |
| Incremental Firm Injection Right | \$1.388 | | | |
| d) Annual Interruptible Withdrawal Right: | | | | |
| Applied to the contracted Maximum | | | | |
| Annual Interruptible Withdrawal Right | \$1.388 | | | |
| | φ1.000 | | | |
| | | | | |
| | | | | |

Page 55 of 273

| | | | | For Customers Providing Their Own Compressor Fuel | |
|----|--|---------------------------------------|---------------------------------------|--|---------------------------------------|
| | | Demand Charge <u>Rate/GJ/mo</u> | Commodity Charge <u>Rate/GJ</u> | Fuel <u>Ratio</u> | Commodity Charge <u>Rate/GJ</u> |
| e) | Withdrawal Commodity Paid on all quantities withdrawn from storage up to the Maximum | | | | |
| | Daily Storage Withdrawal Quantity | | \$0.025 | 0.424% | \$0.012 |
| f) | Injection Commodity Paid on all quantities injected into storage up to the Maximum Daily Storage Injection Quantity | | \$0.025 | 0.424% | \$0.012 |
| g) | Short Term Storage / Balancing Service Maximum | | \$6.000 | | |

Notes:

- 1. Demand charges for Annual Services are paid monthly during the term of the contract for not less than one year unless Union, in its sole discretion, accepts a term of less than one year. Demand charges apply whether Union or the customer provides the fuel.
- 2. Annual Firm Injection Rights are equal to 100% of their respective Annual Firm Withdrawal Rights. Injection Rights in excess of the Annual Firm Injection Rights will be charged at the Incremental Firm Injection Right.

3. Annual Firm Storage Space

The maximum storage space available to a customer at the rates specified herein is determined by one of the following storage allocation methodologies:

3.1 Aggregate Excess

Aggregate excess is the difference between the customer's total 151-day winter consumption (November 1 through March 31) and the customer's average daily consumption (Daily Contract Quantity) for the contract year multiplied by 151 days of winter. This calculation will be done using two years of historical data (with 25% weighting for each year) and one year of forecast data (with 50% weighting). If a customer is new, or an existing customer is undergoing a significant change in operations, the allocation will be based on forecast consumption only, as negotiated between Union and the customer. Once sufficient historical information is available for the customer, the standard calculation will be done. At each contract renewal, the aggregate excess calculation will be performed to set the new space allocation.

3.2 Obligated daily contract quantity multiple of 15

Obligated daily contract quantity is the firm daily quantity of gas which the customer must deliver to Union. The 15 x obligated daily contract quantity calculation will be done using the daily contract quantity for the upcoming contract year. At each contract renewal, the 15 x obligated daily contract quantity calculation will be performed to set the new space allocation.

Customers may contract for less than their maximum entitlement of firm storage space.

4. Annual Injection/Withdrawal Right

The maximum level of deliverability available to a customer at the rates specified herein is determined by one of the following methodologies:

4.1 The greater of obligated daily contract quantity or firm daily contract demand less obligated daily contract quantity.

Customers may contract for less than their maximum entitlement of deliverability. A customer may contract up to this maximum entitlement with a combination of firm and interruptible deliverability as specified in Section (C) Storage Service.

- 5. Additional storage space or deliverability, in excess of the allocated entitlements per Notes 3 and 4, may be available at market prices.
- 6. Storage Space and Withdrawal Rights are not assignable to any other party without the prior written consent of Union.

Effective 2021-01-01 **Rate T1** Page 3 of 6

For Customers Providing

7. Deliverability Inventory being defined as 20% of annual storage space.

8. Short Term Storage / Balancing Service is:

i) a combined space and interruptible deliverability service for short-term or off-peak storage in Union's storage facilities, or

ii) short-term firm deliverability, or

iii) a component of an operational balancing service offered.

In negotiating the rate to be charged for service, the matters that are to be considered include:

- i) The minimum amount of storage service to which a customer is willing to commit,
- ii) Whether the customer is contracting for firm or interruptible service during Union's peak or non-peak periods,
- iii) Utilization of facilities, and

iv) Competition.

| TRANSPORTATION CHARGES: | |
|-------------------------|--|
| | |

| | | Compressor Fuel | Their Own | Compressor Fuel |
|---|-------------------------|----------------------|-------------------|----------------------|
| | Demand Charge | Commodity Charge | Fuel Ratio (4) | Commodity Charge |
| | Rate/m ³ /mo | Rate/m ³ | | Rate/m ³ |
| a) Annual Firm Transportation I Applied to the Firm Daily Contract Demand | | | | |
| First 28,150 m ³ per month | 42.6346 ¢ | | | |
| Next 112,720 m ³ per month | 30.0864 ¢ | | | |
| b) Firm Transportation Commodity Paid on all firm quantities redelivered to the customer's Point(s) of Consumption Commodity Charge (All volumes) | | 0.1529 ¢ | 0.341% | 0.1106 ¢ |
| c) Interruptible Transportation Commodity Paid on all interruptible quantities redelivered to the customer's Point(s) of Consumption Maximum | | 6.2358¢ | 0.341% | 6.1935 ¢ |
| d) Carbon Charges Federal Carbon Charge (if applicable) (6) Facility Carbon Charge (in addition to Transportation Commodity C | harge(s)) | 5.8700 ¢ 0.0088 ¢ | | 5.8700 ¢ 0.0088 ¢ |

Union Providing

Notes:

1. All demand charges are paid monthly during the term of the contract for not less than one year unless Union, at its sole discretion, accepts a term of less than one year. Demand charges apply whether Union or the customer provides the fuel.

In negotiating the rate to be charged for the transportation of gas under Interruptible Transportation, the matters that are to be considered include:
 a) The amount of the interruptible transportation for which customer is willing to contract,

b) The anticipated load factor for the interruptible transportation quantities,

c) Interruptible or curtailment provisions, and

d) Competition.

3. In each contract year, the customer shall pay for a Minimum Interruptible Transportation Activity level as specified in the Contract. Overrun activity will not contribute to the minimum activity level.

- 4. Transportation fuel ratios do not apply to customers served from dedicated facilities directly connected to third party transmission systems with custody transfer metering at the interconnect.
- 5. Either Union or a customer, or potential customer, may apply to the Ontario Energy Board to fix rates and other charges different from the rates and other charges specified herein if the changed rates and other charges are considered by either party to be necessary, desirable and in the public interest.
- 6. The Federal Carbon Charge and 2019 balances in the Customer Variance Accounts for on-reserve First Nations customers are interim, per the Board's Decision and Order in EB-2019-0247.

SUPPLEMENTAL CHARGES:

Rates for supplemental services are provided in Schedule "A".

Notes:

1. All demand charges are paid monthly during the term of the contract for not less than one year unless Union, in its sole discretion, accepts a term of less than one year.

OVERRUN SERVICE:

1. Annual Storage Space

Authorized

Authorized Overrun is provided as Storage/Balancing Service. It is payable on all quantities on any Day in excess of the customer's contracted Maximum Storage Space. Overrun will be authorized by Union at is sole discretion. Storage Space Overrun equal to the customer's firm deliveries from TCPL: less the customer's Firm Daily Contract Demand, all multiplied by the Days of Interruption called during the period of November 1 to March 31, will be automatically authorized until the following July 1.

<u>Unauthorized</u>

If in any month, the customer has gas in storage in excess of the contracted Maximum Storage Space, and which has not been authorized by Union or provided for under a short term supplemental storage service, such an event will constitute an occurrence of Unauthorized Overrun. The Unauthorized Overrun rate will be \$6.000 per GJ applied to the greatest excess for each occurrence.

If on any Day the gas storage balance for the account of the customer is less than zero, the Unauthorized Overrun charge will apply for each GJ of gas below a zero inventory level and this amount of gas shall be deemed not to have been withdrawn from storage. The gas shall be deemed to have been sold to the customer at the highest spot price at Dawn in the month of occurrence and the month following occurrence as identified in the Canadian Gas Price Reporter and shall not be less than Union's approved weighted average cost of gas If the customer has contracted to provide its own deliverability inventory, the zero inventory level shall be deemed to mean twenty percent (20%) of the Annual Firm Storage Space.

2. Injection, Withdrawals and Transportation

Authorized

The following Overrun rates are applied to any quantities transported, injected or withdrawn in excess of 103% of the Contract parameters. Overrun will be authorized by Union at its sole discretion.

Automatic authorization of Injection Overrun will be given during all Days a customer has been interrupted.

| | Firm or Interruptible Service | | |
|---|------------------------------------|--------|----------------------------|
| | Union Providing Compressor Fuel | 5 | |
| | Commodity | Fuel | Commodity |
| | Charge | Ratio | Charge |
| | | | |
| Storage Injections | \$0.095/GJ | 0.918% | \$0.066/GJ |
| Storage Withdrawals | \$0.095/GJ | 0.918% | \$0.066/GJ |
| Transportation | 1.5546 ¢/m³ | 0.341% | 1.5123 ¢/m³ |
| <u>Carbon Charges</u> Federal Carbon Charge (if applicable) Facility Carbon Charge (in addition to Transportation Commodity Charge) | 5.8700 ¢/m³ 0.0088 ¢/m³ | | 5.8700 ¢/m³ 0.0088 ¢/m³ |

| Carbon Charges Federal Carbon Charge (if applicable) 5.8700 ¢ per m ³ | | | | Page 58 |
|---|----|---|---------------------------|----------------------|
| Final quartifies on any Day in excess of 103% of the custome's contractual rights, for which authorization has not been received, the customer with the charged the identified unauthorized overrun charge, as appropriate. 9 or GJ Inauthorized Overrun Transportation Charge 6.4746 7 per m ² Carbon Charges 5.8700 2 per m ² Carbon Charges (fapplicable) 5.8700 2 per m ² Carbon Charges (fapplicable) 5.8700 2 per m ² Unauthorized Overrun Transportation Charge) 0.0088 2 per m ² Unauthorized Overrun Non-Compliance Rate: 0.0088 2 per m ² Unauthorized overrun gas taken any month during a period when a notice of interruption is in effect shall be paid for at the rate of 235.6800 ¢ per m ³ 5 6000 ¢ Storage / Balancing Service Sinterized Service Service Space Second Second Second Second Space Second | | | 2021-01-01 Rate T1 | |
| charged the identified unauthorized overnun charge, as appropriate. Unauthorized Overnun Storage Injections and Wilhdrawais Charge \$1.648 per GJ Unauthorized Overnun Transportation Charge 6.4746 ¢ per m ³ Carbon Charges 5.8700 ¢ per m ³ Federal Carbon Charge (if applicable) 5.8700 ¢ per m ³ Unauthorized Overnun Non-Compliance Rate: 0.008 ¢ per m ³ Unauthorized Overnun gas taken any month during a period when a notice of interruption is in effect shall be paid for at the rate of 255.6800 ¢ per m ³ (Sob per GJ) for the delivery. Storage / Balancing Service Authorized Firm Service Rate (Sob per GJ) (Sob | | Unauthorized | | |
| Unauthorized Overrun Transportation Charge 6.4746 ¢ per m ² Carbon Charges 5.8700 ¢ per m ² Federal Carbon Charge (in addition to Overrun Transportation Charge) 0.0088 ¢ per m ² Unauthorized Overrun Non-Compliance Rate: 0.0088 ¢ per m ³ Unauthorized overrun gas taken any month during a period when a notice of interruption is in effect shall be paid for at the rate of 235.6800 ¢ per m ³ (560 per G.) for the delivery. 3: Storage / Balancing Service | | | received, the custome | r will be |
| Carbon Charges Federal Carbon Charge (if applicable) 5.8700 ¢ per m³ Duauthorized Overrun Non-Compilance Rate: Unauthorized overrun non-Compilance Rate: Unauthorized overrun gas taken any month during a period when a notice of interruption is in effect shall be paid for at the rate of 235.6800 ¢ per m³ (560 per G.)) for the delivery. J. Storage / Balancing Service Authorized Firm Service Firm Service Authorized Neuron rates are applied to any quantities stored in excess of the Contract parameters. Overrun will be authorized by Union Gas at its sole discretion. Firm Service Space Space Solo Solo Injection / Withdrawal Maximum S6.000 Solo Solo In addition to the rates and charges described previously for each Point of Consumption, a Monthly Charge shall be applied as follows: Monthly Charge S2,040.01 I. Monthly Charge S2,040.01 S2,040.01 I. Monthly Charge S2,040.01 S2,040.01 I. Diversion of Gas The availability of the right to divert gas will be based on Union s ability to accommodate the diversion. The price to be charged for the right to divert gas will be based on Union s ability to accommodate the diversion. The price to be charged for the right to divert shall be determined through negotiation. J. Delivery Obligations Unless otherwise authorized by Union, all other customers who are delivering gas to Union un | | Unauthorized Overrun Storage Injections and Withdrawals Charge | \$1.648 | per GJ |
| Federal Carbon Charge (if applicable) 5.8700 ¢ per m³ Year Mathematical Carbon Charge (in addition to Overrun Transportation Charge) 0.0088 ¢ per m³ Unauthorized Overrun Non-Compliance Rate: Unauthorized overrun gas taken any month during a period when a notice of interruption is in effect shall be paid for at the rate of 235.6800 ¢ per m³ Sorage / Balancing Service 3. Storage / Balancing Service Sorage / Balancing Service Sorage / Balancing Service Authorized The following Overrun rates are applied to any quantities stored in excess of the Contract parameters. Overrun will be authorized by Union Gas at its sole discretion. Firm Service Fate/G1 Space Space So.000 So.000 So.000 So.000 VTER SERVICES & CHARGES: So.000 So.000 <td></td> <td>Unauthorized Overrun Transportation Charge</td> <td>6.4746</td> <td>¢ per m³</td> | | Unauthorized Overrun Transportation Charge | 6.4746 | ¢ per m³ |
| Unauthorized overun gas taken any month during a period when a notice of interruption is in effect shall be paid for at the rate of 235.6800 ¢ per m³ (600 per GJ) for the delivery. J. Storage / Balancing Service <u>Authorized</u> The following Overun rates are applied to any quantities stored in excess of the Contract parameters. Overun will be authorized by Union Gas at its sole discretion. Space Firm Service Rate/GJ Space \$6.000 OTHER SERVICES & CHARGES: \$6.000 In addition to the rates and charges described previously for each Point of Consumption, a Monthly Charge shall be applied as follows: \$2.040.01 In addition to the rates and charges described previously for each Point of Consumption, a Monthly Charge \$2.040.01 \$2.040.01 In addition to the rates and charges described previously for each Point of Consumption, a Monthly Charge shall be applied as follows: \$2.040.01 In eavailability of the right to divert gas will be based on Union's ability to accommodate the diversion. The price to be charged for the right to divert shall be determined through negotiation. In less otherwise authorized by Union, all other customers who are delivering gas to Union under direct purchase arrangements must obligate to deliver at point(s) specified by Union, all other customers who are delivering gas to Union under direct purchase arrangements must obligate to deliver at point(s) specified by Union, all other customers who are delivering gas to Union on all upstream pipeline systems. Customers initilating direct purchase arrangements with origo with on on all ups | | Federal Carbon Charge (if applicable) | | ¢ per m³ ¢ per m³ |
| (\$60 per GJ) for the delivery. 3. Storage / Balancing Service Authorized The following Overrun rates are applied to any quantities stored in excess of the Contract parameters. Overrun will be authorized by Union Gas at its sole discretion. Firm Service Rate/GJ Space Space Space Space Solo Injection / Withdrawal Maximum Solo OTHER SERVICES & CHARGES: 1. Monthly Charge In addition to the rates and charges described previously for each Point of Consumption, a Monthly Charge shall be applied as follows: Monthly Charge Space Solo Diversion of Gas The availability of the right to divert gas will be based on Union's ability to accommodate the diversion. The price to be charged for the right to divert shall be determined through negotiation. Delivery Obligations Unless otherwise authorized by Union, all other customers who are delivering gas to Union under direct purchase arrangements must obligate to deliver at point(s) specified by Union, and must acquire and maintain firm transportation on all upstream pipeline systems. Customers initiating direct purchase arrangements, who previously received Gas Supply service, must also accept, unless otherwise authorized by Union, an assignment from Union of | | Unauthorized Overrun Non-Compliance Rate: | | |
| Authorized The following Overrun rates are applied to any quantities stored in excess of the Contract parameters. Overrun will be authorized by Union Gas at its sole discretion. Space Firm Service Rate/GJ \$6.000 Injection / Withdrawal Maximum \$6.000 OTHER SERVICES & CHARGES: \$6.000 In addition to the rates and charges described previously for each Point of Consumption, a Monthly Charge shall be applied as follows: \$2,040.01 Monthly Charge \$2,040.01 In addition to the rates and charges described previously for each Point of Consumption, a Monthly Charge shall be applied as follows: \$2,040.01 Othersion of Gas \$2,040.01 \$2,040.01 In eavailability of the right to divert gas will be based on Union's ability to accommodate the diversion. The price to be charged for the right to divert shall be determined through negotiation. \$2,040.01 Diversion of Gas \$2,040.01 \$2,040.01 The availability of the right to divert gas will be based on Union's ability to accommodate the diversion. The price to be charged for the right to divert shall be determined through negotiation. \$2,040.01 Diversion of Gas \$2,040.01 \$2,040.01 \$2,040.01 Diversion of Gas \$2,040.01 \$2,040.01 \$2,040.01 \$2,040.01 Diversion of Gas \$2,040.01 \$2,040.01 | | | rate of 235.6800 ¢ pe | r m³ |
| The following Overrun rates are applied to any quantities stored in excess of the Contract parameters. Overrun will be authorized by Union Gas at its sole discretion. Firm Service Rate/GJ \$6.000 Space \$6.000 \$6.000 Injection / Withdrawal \$6.000 \$6.000 OTHER SERVICES & CHARGES: \$6.000 \$6.000 In addition to the rates and charges described previously for each Point of Consumption, a Monthly Charge shall be applied as follows: \$2.040.01 Monthly Charge \$2.040.01 \$2.040.01 I biversion of Gas \$2.040.01 \$2.040.01 Diversion of Gas The availability of the right to divert gas will be based on Union's ability to accommodate the diversion. The price to be charged for the right to divert shall be determined through negotiation. The price to be charged for the right to divert shall be determined through negotiation. Delivery Obligations Unless otherwise authorized by Union, all other customers who are delivering gas to Union under direct purchase arrangements must obligate to deliver at poin(\$) specified by Union and must acquire and maintain firm transportation on all upstream pipeline systems. Customers initiating direct purchase arrangements, who previously received Gas Supply service, must also accept, unless otherwise authorized by Union, an assignment from Union of arrangements, who previously received Gas Supply service, must also accept, unless otherwise authorized by Union, an assignment from Union of arrangements, who previously received Gas Supply s | 3. | Storage / Balancing Service | | |
| discretion. Firm Service Rate/GJ Space Space Spa | | Authorized | | |
| Space Firm Service Rate/GJ Scool Injection / Withdrawal Maximum Scool Maximum Scool OTHER SERVICES & CHARGES: Scool I Monthly Charge Scool In addition to the rates and charges described previously for each Point of Consumption, a Monthly Charge shall be applied as follows: Monthly Charge Monthly Charge \$2,040.01 I Diversion of Gas The availability of the right to divert gas will be based on Union's ability to accommodate the diversion. The price to be charged for the right to divert shall be determined through negotiation. J Delivery Obligations Unless otherwise authorized by Union, all other customers who are delivering gas to Union under direct purchase arrangements must obligate to deliver at arrangements, who previously received Gas Supply service, must also accept, unless otherwise authorized by Union, an assignment from Union of | | | horized by Union Gas | at its sole |
| Injection / Withdrawal Maximum \$6.000 OTHER SERVICES & CHARGES: I Monthly Charge In addition to the rates and charges described previously for each Point of Consumption, a Monthly Charge shall be applied as follows: Monthly Charge \$2,040.01 2 Diversion of Gas It eavailability of the right to divert gas will be based on Union's ability to accommodate the diversion. The price to be charged for the right to divert shall be determined through negotiation. Jelivery Obligations Unless otherwise authorized by Union, all other customers who are delivering gas to Union under direct purchase arrangements must obligate to deliver at point(s) specified by Union and must acquire and maintain firm transportation on all upstream pipeline systems. Customers initiating direct purchase arrangements, who previously received Gas Supply service, must also accept, unless otherwise authorized by Union, an assignment from Union of | | | Rate/GJ | |
| Maximum \$6.000 OTHER SERVICES & CHARGES: | | | | |
| Monthly Charge In addition to the rates and charges described previously for each Point of Consumption, a Monthly Charge shall be applied as follows: Monthly Charge | | | \$6.000 | |
| In addition to the rates and charges described previously for each Point of Consumption, a Monthly Charge shall be applied as follows: Monthly Charge \$2,040.01 2. Diversion of Gas The availability of the right to divert gas will be based on Union's ability to accommodate the diversion. The price to be charged for the right to divert shall be determined through negotiation. 3. Delivery Obligations Unless otherwise authorized by Union, all other customers who are delivering gas to Union under direct purchase arrangements must obligate to deliver at point(s) specified by Union and must acquire and maintain firm transportation on all upstream pipeline systems. Customers initiating direct purchase arrangements, who previously received Gas Supply service, must also accept, unless otherwise authorized by Union, an assignment from Union of | ОТ | HER SERVICES & CHARGES: | | |
| Monthly Charge \$2,040.01 2. Diversion of Gas The availability of the right to divert gas will be based on Union's ability to accommodate the diversion. The price to be charged for the right to divert shall be determined through negotiation. 3. Delivery Obligations Unless otherwise authorized by Union, all other customers who are delivering gas to Union under direct purchase arrangements must obligate to deliver at point(s) specified by Union and must acquire and maintain firm transportation on all upstream pipeline systems. Customers initiating direct purchase arrangements, who previously received Gas Supply service, must also accept, unless otherwise authorized by Union, an assignment from Union of | 1. | Monthly Charge | | |
| 2. Diversion of Gas The availability of the right to divert gas will be based on Union's ability to accommodate the diversion. The price to be charged for the right to divert shall be determined through negotiation. 3. Delivery Obligations Unless otherwise authorized by Union, all other customers who are delivering gas to Union under direct purchase arrangements must obligate to deliver at point(s) specified by Union and must acquire and maintain firm transportation on all upstream pipeline systems. Customers initiating direct purchase arrangements, who previously received Gas Supply service, must also accept, unless otherwise authorized by Union, an assignment from Union of | | In addition to the rates and charges described previously for each Point of Consumption, a Monthly Charge shall be applied | ed as follows: | |
| The availability of the right to divert gas will be based on Union's ability to accommodate the diversion. The price to be charged for the right to divert shall be determined through negotiation. 3. Delivery Obligations Unless otherwise authorized by Union, all other customers who are delivering gas to Union under direct purchase arrangements must obligate to deliver at point(s) specified by Union and must acquire and maintain firm transportation on all upstream pipeline systems. Customers initiating direct purchase arrangements, who previously received Gas Supply service, must also accept, unless otherwise authorized by Union, an assignment from Union of | | | \$2,040.01 | |
| to divert shall be determined through negotiation. 3. Delivery Obligations Unless otherwise authorized by Union, all other customers who are delivering gas to Union under direct purchase arrangements must obligate to deliver at point(s) specified by Union and must acquire and maintain firm transportation on all upstream pipeline systems. Customers initiating direct purchase arrangements, who previously received Gas Supply service, must also accept, unless otherwise authorized by Union, an assignment from Union of | 2. | Diversion of Gas | | |
| Unless otherwise authorized by Union, all other customers who are delivering gas to Union under direct purchase arrangements must obligate to deliver at point(s) specified by Union and must acquire and maintain firm transportation on all upstream pipeline systems. Customers initiating direct purchase arrangements, who previously received Gas Supply service, must also accept, unless otherwise authorized by Union, an assignment from Union of | | | arged for the right | |
| point(s) specified by Union and must acquire and maintain firm transportation on all upstream pipeline systems. Customers initiating direct purchase arrangements, who previously received Gas Supply service, must also accept, unless otherwise authorized by Union, an assignment from Union of | 3. | Delivery Obligations | | |
| | | point(s) specified by Union and must acquire and maintain firm transportation on all upstream pipeline systems. Custome arrangements, who previously received Gas Supply service, must also accept, unless otherwise authorized by Union, and | rs initiating direct purc | hase |
| | | | | |
| | | | | |
| | | | | |
| | | | | |
| | | | | |

Effective 2021-01-01 **Rate T1** Page 6 of 6

4. Additional Service Information

Additional information on Union's T1 service offering can be found at: www.uniongas.com/business/account-services/unionline/contracts-rates/T1-service-features

The additional information consists of, but is not limited to, the following:

- i. Storage space and deliverability entitlement;
- ii. The determination of gas supply receipt points and delivery obligations;
- iii. The nomination schedule;
- iv. The management of multiple redelivery points by a common fuel manager; and
- v. The availability of supplemental transactional services including title transfers.

5. Parkway Delivery Commitment Incentive ("PDCI")

| For all Parkway Delivery Obligation ("PDO") volumes delivered to Union. | Rate/GJ |
|---|-----------|
| PDCI | \$(0.147) |

(D) Delayed Payment

The monthly late payment charge equal to 1.5% per month or 18% per annum (for an approximate effective rate of 19.56% per annum) multiplied by the total of all unpaid charges will be added to the bill if full payment is not received by the late payment effective date, which is 20 days after the bill has been issued.

Effective January 1, 2021 Implemented January 1, 2021 O.E.B. Order # EB-2020-0095

Effective 2021-01-01 Rate T2 Page 1 of 7

ENBRIDGE GAS INC. UNION SOUTH STORAGE AND TRANSPORTATION RATES FOR CONTRACT CARRIAGE CUSTOMERS

(A) Availability

Available to customers in Union's Southern Delivery Zone.

(B) Applicability

To a customer:

- a) who has a daily firm contracted demand of at least 140 870 m³. Firm and/or interruptible daily contracted demand of less than 140,870 m³ cannot be combined for the purposes of qualifying for this rate class; and
- b) who enters into a Carriage Service Contract with Union for the transportation or the storage and transportation of Gas for use at facilities located within Union's gas franchise area; and
- c) who has meters with electronic recording at each Point of Consumption; and
- d) who has site specific energy measuring equipment that will be used in determining energy balances; and
- e) for whom Union has determined transportation and/or storage capacity is available.

For the purposes of qualifying for a rate class, the total quantities of gas consumed or expected to be consumed on the customer's contiguous property will be used, irrespective of the number of meters installed.

(C) Rates

The following rates shall be charged for all quantities contracted or handled as appropriate. The identified rates represent maximum prices for service. These rates may change periodically. Multi-year prices may also be negotiated, which may be higher than the identified rates.

STORAGE SERVICE:

| | | | | omers Providing Compressor Fuel |
|--|---------------------------------------|---------------------------------------|----------------------|---------------------------------------|
| | Demand Charge <u>Rate/GJ/mo</u> | Commodity Charge <u>Rate/GJ</u> | Fuel <u>Ratio</u> | Commodity Charge <u>Rate/GJ</u> |
| a) Annual Firm Storage Space Applied to contracted Maximum Annual Storage Space | \$0.012 | | | |
| b) Annual Firm Injection/Withdrawal Right: Applied to the contracted Maximum Annual Firm Injection/Withdrawal Right Union provides deliverability Inventory Customer provides deliverability Inventory (4) | \$1.631 \$1.388 | | | |
| c) Incremental Firm Injection Right: Applied to the contracted Maximum Incremental Firm Injection Right | \$1.388 | | | |
| Annual Interruptible Withdrawal Right: Applied to the contracted Maximum Annual Interruptible Withdrawal Right | \$1.388 | | | |

Effective

| | | | omers Providing Compressor Fuel |
|------------------|---------------------|---|--|
| Demand Charge | Commodity Charge | Fuel | Commodity Charge |
| Rate/GJ/mo | Rate/GJ | <u>Ratio</u> | Rate/GJ |
| | | | |
| | \$0.025 | 0.424% | \$0.012 |
| | 40.005 | 0.4040/ | 40.040 |
| | \$0.025 | 0.424% | \$0.012 |
| | \$6.000 | | |
| | \$0.095 | 0.918% | \$0.066 |
| | Charge | Charge Rate/GJ/moCharge Rate/GJ\$0.025\$0.025\$0.025\$6.000 | Demand Charge Rate/GJ/moCommodity Charge Rate/GJFuel Ratio\$0.0250.424%\$0.0250.424%\$0.0250.424% |

Notes:

- 1. Demand charges for Annual Services are paid monthly during the term of the contract for not less than one year unless Union, in its sole discretion, accepts a term of less than one year. Demand charges apply whether Union or the customer provides the fuel.
- 2. Annual Firm Injection Rights are equal to 100% of their respective Annual Firm Withdrawal Rights. Injection Rights in excess of the Annual Firm Injection Rights will be charged at the Incremental Firm Injection Right.

3. Annual Firm Storage Space

The maximum storage space available to a customer at the rates specified herein is determined by one of the following storage allocation methodologies:

3.1 Aggregate Excess

Aggregate excess is the difference between the customer's total 151-day winter consumption (November 1 through March 31) and the customer's average daily consumption (Daily Contract Quantity) for the contract year multiplied by 151 days of winter. This calculation will be done using two years of historical data (with 25% weighting for each year) and one year of forecast data (with 50% weighting). If a customer is new, or an existing customer is undergoing a significant change in operations, the allocation will be based on forecast consumption only, as negotiated between Union and the customer. Once sufficient historical information is available for the customer, the standard calculation will be done. At each contract renewal, the aggregate excess calculation will be performed to set the new space allocation.

3.2 Obligated daily contract quantity multiple of 15

Obligated daily contract quantity is the firm daily quantity of gas which the customer must deliver to Union. The 15 x obligated daily contract quantity calculation will be done using the daily contract quantity for the upcoming contract year. At each contract renewal, the 15 x obligated daily contract quantity calculation will be performed to set the new space allocation.

3.3 For new, large (daily firm transportation demand requirements in excess of 1,200,000 m^3 /day) gas fired power generation customers, storage space is determined by peak hourly consumption x 24 x 4 days. Should the customer elect firm deliverability less than their maximum entitlement (see Note 4.2), the maximum storage space available at the rates specified herein is 10 x firm storage deliverability contracted, not to exceed peak hourly consumption x 24 x 4 days.

3.4 Contract Demand mulitple of 10

For customers with non-obligated supply and who are not eligible for Section 3.3 above, the maximum storage space is determined as 9 x firm daily Contract Demand and the Daily Variance Account maximum storage space is determined as 1 x firm daily Contract Demand.

Customers may contract for less than their maximum entitlement of firm storage space.

4. Annual Injection/Withdrawal Right

The maximum level of deliverability available to a customer at the rates specified herein is determined by one of the following methodologies:

4.1 The greater of obligated daily contract quantity or firm daily contract demand less obligated daily contract quantity.

4.2 For new, large (daily firm transportation demand requirements in excess of 1,200,000 m³/day) gas fired power generation customers, the maximum entitlement of firm storage deliverability is 24 times the customer's peak hourly consumption, with 1.2% firm deliverability available at the rates specified herein.

4.3 For customers with non-obligated supply and are not eligible for Section 4.2 above, the firm storage deliverability is determined as 1.2% of firm storage space, excluding the firm storage space associated with the Daily Variance Account. For the Daily Variance Account, the storage deliverability is available on an interruptible basis up to the customer's firm contracted demand.

Customers may contract for less than their maximum entitlement of deliverability. A customer may contract up to this maximum entitlement with a combination of firm and interruptible deliverability as specified in Section (C) Storage Service.

5. Additional storage space or deliverability, in excess of the allocated entitlements per Notes 3 and 4, may be available at market prices.

- 6. Storage Space and Withdrawal Rights are not assignable to any other party without the prior written consent of Union.
- 7. Deliverability Inventory being defined as 20% of annual storage space.

8. Short Term Storage / Balancing Service is:

- i) a combined space and interruptible deliverability service for short-term or off-peak storage in Union's storage facilities, or
- ii) short-term firm deliverability, or
- iii) a component of an operational balancing service offered.

In negotiating the rate to be charged for service, the matters that are to be considered include:

- i) The minimum amount of storage service to which a customer is willing to commit,
- ii) Whether the customer is contracting for firm or interruptible service during Union's peak or non-peak periods,
- iii) Utilization of facilities, and
- iv) Competition.

TRANSPORTATION CHARGES:

| | | Union Providing Compressor Fuel | For Customers Providing Their Own Compressor Fu | |
|---|-------------------------|------------------------------------|--|----------------------|
| | Demand Charge | Commodity Charge | Fuel Ratio (5) | Commodity Charge |
| | Rate/m ³ /mo | Rate/m ³ | | Rate/m ³ |
| a) Annual Firm Transportation Demand Applied to the Firm Daily Contract Demand | | | | |
| First 140,870 m ³ per month | 31.9851 ¢ | | | |
| All over 140,870 m ³ per month | 17.4560 ¢ | | | |
| b) Firm Transportation Commodity Paid on all firm quantities redelivered to the customer's Point(s) of Consumption Commodity Charge (All volumes) | | 0.0578¢ | 0.297% | 0.0210 ¢ |
| c) Interruptible Transportation Commodity Paid on all interruptible quantities redelivered to the customer's Point(s) of Consumption Maximum | | 6.2358¢ | 0.297% | 6.1990 ¢ |
| d) Carbon Charges Federal Carbon Charge (if applicable (8) Facility Carbon Charge (in addition to Transportation Comm | odity Charge(s)) | 5.8700 ¢ 0.0088 ¢ | | 5.8700 ¢ 0.0088 ¢ |

Effective 2021-01-01 **Rate T2** Page 4 of 7

Notes:

- 1. All demand charges are paid monthly during the term of the contract for not less than one year unless Union, at its sole discretion, accepts a term of less than one year. Demand charges apply whether Union or the customer provides the fuel.
- 2. Effective January 1, 2007, new customers and existing customers with incremental daily firm demand requirements in excess of 1,200,000 m³/day and who are directly connected to i) the Dawn-Trafalgar transmission system in close proximity to Parkway or ii) a third party pipeline, have the option to pay for service using a Billing Contract Demand. The Billing Contract Demand shall be determined by Union such that the annual revenues over the term of the contract will recover the invested capital, return on capital and operating and maintenance costs associated with the dedicated service in accordance with Union's system expansion policy. The firm transportation demand charge will be applied to the Billing Contract Demand. For customers choosing the Billing Contract Demand option, the authorized transportation overrun rate will apply to all volumes in excess of the Billing Contract Demand requirement.
- 3. In negotiating the rate to be charged for the transportation of gas under Interruptible Transportation, the matters that are to be considered include:
 - a) The amount of the interruptible transportation for which customer is willing to contract,
 - b) The anticipated load factor for the interruptible transportation quantities,
 - c) Interruptible or curtailment provisions, and
 - d) Competition.
- 4. In each contract year, the customer shall pay for a Minimum Interruptible Transportation Activity level as specified in the Contract. Overrun activity will not contribute to the minimum activity level.
- 5. Transportation fuel ratios do not apply to customers served from dedicated facilities directly connected to third party transmission systems with custody transfer metering at the interconnect.
- 6. Firm transportation fuel ratio does not apply to new customers or existing customers with incremental daily firm demand requirements in excess of 1,200,000 m³/day that contract for M12 Dawn to Parkway transportation service equivalent to 100% of their daily firm demand requirement. If a customer with a daily firm demand requirement in excess of 1,200,000 m³/day contracts for M12 Dawn to Parkway transportation service at less than 100% of their firm daily demand requirement, the firm transportation fuel ratio will be applicable to daily volumes not transported under the M12 transportation contract.
- 7. Either Union or a customer, or potential customer, may apply to the Ontario Energy Board to fix rates and other charges different from the rates and other charges specified herein if the changed rates and other charges are considered by either party to be necessary, desirable and in the public
- 8. The Federal Carbon Charge and 2019 balances in the Customer Variance Accounts for on-reserve First Nations customers are interim, per the Board's Decision and Order in EB-2019-0247.

SUPPLEMENTAL CHARGES:

Rates for supplemental services are provided in Schedule "A".

Notes:

1. All demand charges are paid monthly during the term of the contract for not less than one year unless Union, in its sole discretion, accepts a term of less than one year.

OVERRUN SERVICE:

1. Annual Storage Space

Authorized

Authorized Overrun is provided as Storage/Balancing Service. It is payable on all quantities on any Day in excess of the customer's contracted Maximum Storage Space. Overrun will be authorized by Union at is sole discretion. Storage Space Overrun equal to the customer's firm deliveries from TCPL: less the customer's Firm Daily Contract Demand, all multiplied by the Days of Interruption called during the period of November 1 to March 31, will be automatically authorized until the following July 1. Authorized Overrun is not applicable to the Daily Variance Account.

Rate T2

Page 5 of 7

Unauthorized

If in any month, the customer has gas in storage in excess of the contracted Maximum Storage Space, and which has not been authorized by Union or provided for under a short term supplemental storage service, such an event will constitute an occurrence of Unauthorized Overrun. The Unauthorized Overrun rate will be \$6.000 per GJ applied to the greatest excess for each occurrence.

If on any Day the gas storage balance for the account of the customer is less than zero, the Unauthorized Overrun charge will apply for each GJ of gas below a zero inventory level and this amount of gas shall be deemed not to have been withdrawn from storage. The gas shall be deemed to have been sold to the customer at the highest spot price at Dawn in the month of occurrence and the month following occurrence as identified in the Canadian Gas Price Reporter and shall not be less than Union's approved weighted average cost of gas If the customer has contracted to provide its own deliverability inventory, the zero inventory level shall be deemed to mean twenty percent (20%) of the Annual Firm Storage Space.

2. Injection, Withdrawals and Transportation

Authorized

The following Overrun rates are applied to any quantities transported, injected or withdrawn in excess of 103% of the Contract parameters. Overrun will be authorized by Union at its sole discretion. The Authorized Overrun rates are not applicable to the Daily Variance Account.

Automatic authorization of Injection Overrun will be given during all Days a customer has been interrupted.

| | Union Providing Compressor Fuel | | omers Providing Compressor Fuel |
|---|------------------------------------|---------------|------------------------------------|
| - | Commodity Charge | Fuel Ratio | Commodity Charge |
| Storage Injections | \$0.095/GJ | 0.918% | \$0.066/GJ |
| Storage Withdrawals | \$0.095/GJ | 0.918% | \$0.066/GJ |
| Transportation | 1.1094 ¢/m³ | 0.297% | 1.0726 ¢/m³ |
| <u>Carbon Charges</u> Federal Carbon Charge (if applicable) Facility Carbon Charge (in addition to Transportation Commodity Charge) | 5.8700 ¢/m³ 0.0088 ¢/m³ | | 5.8700 ¢/m³ 0.0088 ¢/m³ |

Unauthorized

For all quantities on any Day in excess of 103% of the customer's contractual rights, for which authorization has not been received, the customer will be charged the identified unauthorized overrun charge, as appropriate. For the Daily Variance Account, this unauthorized storage overrun rate will be charged on all quantities in excess of the Daily Variance Account maximum injection/withdrawal quantity.

| Unauthorized Overrun Storage Injections and Withdrawals Charge | \$1.648 | per GJ |
|---|---------|----------------------|
| Unauthorized Overrun Transportation Charge | 6.4746 | ¢ per m³ |
| Carbon Charges | | |
| Federal Carbon Charge (if applicable) | 5.8700 | ¢ per m³ |
| Facility Carbon Charge (in addition to Overrun Transportation Charge) | 0.0088 | ¢ per m ³ |

Unauthorized Overrun Non-Compliance Rate:

Unauthorized overrun gas taken any month during a period when a notice of interruption is in effect shall be paid for at the rate of 235.6800 ¢ per m³ (\$60 per GJ) for the delivery.

| | Filed: 2020-10-06 |
|---|---|
| 3. Storage / Balancing Service | EB-2020-0095 Page 65 of 273 Effective 2021-01-01 Rate T2 Page 6 of 7 |
| | |
| Authorized | |
| The following Overrun rates are applied to any quantities stored in excess of the Contract parameters. Overrus sole discretion. | un will be authorized by Union Gas at its |
| | Firm Service |
| Space | Rate/GJ |
| Space | \$6.000 |
| Injection / Withdrawal Maximum | \$6.000 |
| OTHER SERVICES & CHARGES: | |
| 1. Monthly Charge | |
| In addition to the rates and charges described previously for each Point of Consumption, a Monthly Char | ge shall be applied as follows: |
| Monthly Charge | \$6,339.15 |
| 2. Diversion of Gas | |
| The availability of the right to divert gas will be based on Union's ability to accommodate the diversion. T divert shall be determined through negotiation. | he price to be charged for the right to |
| 3. Delivery Obligations | |
| The delivery options available to customers are detailed at: www.uniongas.com/business/account-services/unionline/contracts-rates/T1-service-features | |
| Unless otherwise authorized by Union, all other customers who are delivering gas to Union under direct p deliver at a point(s) specified by Union and must acquire and maintain firm transportation on all upstream direct purchase arrangements, who previously received Gas Supply service, must also accept, unless ot assignment from Union of transportation capacity on upstream pipeline systems. | pipeline systems. Customers initiating |

4. Nominations

Effective January 1, 2007, new customers and existing customers with incremental daily firm demand requirements in excess of 1,200,000 m³/day who have non obligated deliveries may contract to use Union's 5 additional nomination windows (13 in total) for the purposes of delivering gas to Union. These windows are in addition to the standard NAESB and TCPL STS nomination windows. Customers taking the additional nomination window service will pay an additional monthly demand charge of \$0.073/GJ/day/month multiplied by the non-obligated daily contract quantity.

| | Filed: 2020-10-0 FB-2020-009 |
|--|---|
| | Page 66 of 27 Effective 2021-01-01 Rate T2 Page 7 of 7 |
| 5. Additional Service Information | |
| Additional information on Union's T2 service offering can be found at: <u>www.uniongas.com/business/account-services/unionline/contracts-rates/T1-service-features</u> | |
| The additional information consists of, but is not limited to, the following: Storage space and deliverability entitlement; The determination of gas supply receipt points and delivery obligations; The nomination schedule; The management of multiple redelivery points by a common fuel manager; and The availability of supplemental transactional services including title transfers. | |
| 6. Parkway Delivery Commitment Incentive ("PDCI") | |
| For all Parkway Delivery Obligation ("PDO") volumes delivered to Union. | Rate/GJ |
| PDCI | \$(0.147) |
| (D) Delayed Payment | |

The monthly late payment charge equal to 1.5% per month or 18% per annum (for an approximate effective rate of 19.56% per annum) multiplied by the total of all unpaid charges will be added to the bill if full payment is not received by the late payment effective date, which is 20 days after the bill has been issued.

Effective 2021-01-01 **Rate T3** Page 1 of 5

ENBRIDGE GAS INC. UNION SOUTH STORAGE AND TRANSPORTATION RATES FOR CONTRACT CARRIAGE CUSTOMERS.

(A) Availability

Available to customers in Union's Southern Delivery Zone.

(B) Applicability

To a Distributor:

- a) whose minimum annual transportation of natural gas is 700 000 m³ or greater; and
- b) who enters into a Carriage Service Contract with Union for the transportation or the storage and transportation of Gas for distribution to its customers; and
- c) who has meters with electronic recording at each Point of Redelivery; and
- d) for whom Union has determined transportation and/or storage capacity is available.
- e) who commenced and continued service under Rate T3 prior to January 1, 2019.

(C) Rates

The following rates shall be charged for all quantities contracted or handled as appropriate. The identified rates represent maximum prices for service. These rates may change periodically. Multi-year prices may also be negotiated, which may be higher than the identified rates.

STORAGE SERVICE:

| | | | | omers Providing Compressor Fuel |
|---|---------------------------------------|---------------------------------------|----------------------|---------------------------------------|
| | Demand Charge <u>Rate/GJ/mo</u> | Commodity Charge <u>Rate/GJ</u> | Fuel <u>Ratio</u> | Commodity Charge <u>Rate/GJ</u> |
| a) Annual Firm Storage Space | | | | |
| Applied to contracted Maximum Annual Storage Space | \$0.012 | | | |
| b) Annual Firm Injection/Withdrawal Right: | | | | |
| Applied to the contracted Maximum | | | | |
| Annual Firm Injection/Withdrawal Right Union provides deliverability Inventory | \$1.631 | | | |
| Customer provides deliverability Inventory (4) | \$1.388 | | | |
| c) Incremental Firm Injection Right: | | | | |
| Applied to the contracted Maximum | | | | |
| Incremental Firm Injection Right | \$1.388 | | | |
| d) Annual Interruptible Withdrawal Right: | | | | |
| Applied to the contracted Maximum | | | | |
| Annual Interruptible Withdrawal Right | \$1.388 | | | |
| e) Withdrawal Commodity | | | | |
| Paid on all quantities withdrawn from storage up to the Maximum Daily Storage Withdrawal Quantity | | \$0.025 | 0.424% | \$0.012 |
| f) Injection Commodity | | | | |
| Paid on all quantities injected into storage up to the Maximum Daily Storage Injection Quantity | | \$0.025 | 0.424% | \$0.012 |
| g) Short Term Storage / Balancing Service Maximum | | \$6.000 | | |

Effective 2021-01-01 Rate T3 Page 2 of 5

Notes:

- 1. Demand charges for Annual Services are paid monthly during the term of the contract for not less than one year unless Union, in its sole discretion, accepts a term of less than one year. Demand charges apply whether Union or the customer provides the fuel.
- Annual Firm Injection Rights are equal to 100% of their respective Annual Firm Withdrawal Rights. Injection Rights in excess of the Annual Firm 2. Injection Rights will be charged at the Incremental Firm Injection Right.
- Annual Firm Storage Space 3.

The maximum storage space available to a customer at the rates specified herein is determined by one of the following storage allocation methodologies:

3.1 Aggregate Excess

Aggregate excess is the difference between the customer's total 151-day winter consumption (November 1 through March 31) and the customer's average daily consumption (Daily Contract Quantity) for the contract year multiplied by 151 days of winter. This calculation will be done using two years of historical data (with 25% weighting for each year) and one year of forecast data (with 50% weighting). If a customer is new, or an existing customer is undergoing a significant change in operations, the allocation will be based on forecast consumption only, as negotiated between Union and the customer. Once sufficient historical information is available for the customer, the standard calculation will be done. At each contract renewal, the aggregate excess calculation will be performed to set the new space allocation.

3.2 Obligated daily contract quantity multiple of 15

Obligated daily contract quantity is the firm daily quantity of gas which the customer must deliver to Union. The 15 x obligated daily contract quantity calculation will be done using the daily contract quantity for the upcoming contract year. At each contract renewal, the 15 x obligated daily contract quantity calculation will be performed to set the new space allocation.

Customers may contract for less than their maximum entitlement of firm storage space.

Annual Injection/Withdrawal Right 4.

> The maximum level of deliverability available to a customer at the rates specified herein is determined to be the greater of obligated daily contract quantity or firm daily contract demand less obligated daily contract quantity.

> Customers may contract for less than their maximum entitlement of deliverability. A customer may contract up to this maximum entitlement with a combination of firm and interruptible deliverability as specified in Section (C) Storage Service.

- Additional storage space or deliverability, in excess of the allocated entitlements per Notes 3 and 4, may be available at market prices. 5.
- Storage Space and Withdrawal Rights are not assignable to any other party without the prior written consent of Union. 6.
- Deliverability Inventory being defined as 20% of annual storage space. 7.
- 8. Short Term Storage / Balancing Service is:
 - i) a combined space and interruptible deliverability service for short-term or off-peak storage in Union's storage facilities, OR
 - ii) short-term firm deliverability, OR
 - iii) a component of an operational balancing service offered.

In negotiating the rate to be charged for this service, the matters that are to be considered include:

- i) The minimum amount of storage service to which a customer is willing to commit,

ii) Whether the customer is contracting for firm or interruptible service during Union's peak or non-peak periods,

iii) Utilization of facilities, and

iv) Competition.

TRANSPORTATION CHARGES:

| | | Union Providing Compressor Fuel | For Customers Providing Their Own Compressor Fuel | |
|--|-------------------------|------------------------------------|--|----------------------|
| | Demand Charge | Commodity Charge | Fuel Ratio | Commodity Charge |
| | Rate/m ³ /mo | Rate/m ³ | | Rate/m ³ |
| a) Annual Firm Transportation Demand Applied to the Firm Daily Contract Demand | 18.7199 ¢ | | | |
| b) Firm Transportation Commodity Paid on all firm quantities redelivered to the Customer's Point(s) of Redelivery | | 0.1012 ¢ | 0.404% | 0.0511 ¢ |
| c) Carbon Charges Federal Carbon Charge (if applicable) (2) Facility Carbon Charge (in addition to Transportation Com | modity Charge) | 5.8700 ¢ 0.0088 ¢ | | 5.8700 ¢ 0.0088 ¢ |

Notes:

- 1. All demand charges are paid monthly during the term of the contract for not less than one year unless Union, in its sole discretion, accepts a term of less than one year. Demand charges apply whether Union or the customer provides the fuel.
- 2. The Federal Carbon Charge and 2019 balances in the Customer Variance Accounts for on-reserve First Nations customers are interim, per the Board's Decision and Order in EB-2019-0247.

SUPPLEMENTAL CHARGES

Rates for supplemental services are provided in Schedule "A".

Notes:

1. All demand charges are paid monthly during the term of the contract for not less than one year unless Union, in its sole discretion, accepts a term of less than one year.

OVERRUN SERVICE

1. Annual Storage Space

Authorized

Authorized Overrun is provided as Storage/Balancing Service. It is payable on all quantities on any Day in excess of the customer's contracted Maximum Storage Space. Overrun will be authorized by Union at is sole discretion.

<u>Unauthorized</u>

If in any month, the customer has gas in storage in excess of the contracted Maximum Storage Space, and which has not been authorized by Union or provided for under a short term supplemental storage service, such an event will constitute an occurrence of Unauthorized Overrun. The Unauthorized Overrun rate will be \$6.000 per GJ applied to the greatest excess for each occurrence.

If on any Day, the gas storage balance for the account of the customer is less than zero, the Unauthorized Overrun charge will apply for each GJ of gas below a zero inventory level and this amount of gas shall be deemed not to have been withdrawn from storage. The gas shall be deemed to have been sold to the customer at the highest spot price at Dawn in the month of occurrence and the month following occurrence as identified in the

Canadian Gas Price Reporter and shall not be less than Union's approved weighted average cost of gas. If the customer has contracted to provide its own deliverability inventory, the zero inventory level shall be deemed to mean twenty percent (20%) of the Annual Firm Storage Space.

Effective 2021-01-01 **Rate T3** Page 4 of 5

2. Injection, Withdrawals and Transportation

Authorized

The following Overrun rates are applied to any quantities transported, injected or withdrawn in excess of 103% of the Contract parameters. Overrun will be authorized by Union at its sole discretion.

| | Union Providing Compressor Fuel | For Customers Providing Their Own Compressor Fuel | |
|---|------------------------------------|--|----------------------------|
| - | Commodity Charge | Fuel Ratio | Commodity Charge |
| Storage Injections | \$0.095/GJ | 0.918% | \$0.066/GJ |
| Storage Withdrawals | \$0.095/GJ | 0.918% | \$0.066/GJ |
| Transportation | 0.7166 ¢/m³ | 0.404% | 0.6665 ¢/m³ |
| <u>Carbon Charges</u> Federal Carbon Charge (if applicable) Facility Carbon Charge (in addition to Transportation Commodity Charge) | 5.8700 ¢/m³ 0.0088 ¢/m³ | | 5.8700 ¢/m³ 0.0088 ¢/m³ |

Unauthorized

For all quantities on any Day in excess of 103% of the customer's contractual rights, for which authorization has not been received, the customer will be charged the identified unauthorized overrun charge, as appropriate.

| Unauthorized Overrun Storage Injections and Withdrawals Charge | \$9.165 | per GJ |
|---|---------|----------------------|
| Unauthorized Overrun Transportation Charge | 36.0000 | ¢ per m³ |
| Carbon Charges | | |
| Federal Carbon Charge (if applicable) | 5.8700 | ¢ per m³ |
| Facility Carbon Charge (in addition to Overrun Transportation Charge) | 0.0088 | ¢ per m ³ |

3. Short Term Storage Services

Authorized

The following Overrun rates are applied to any quantities stored in excess of the Contract parameters. Overrun will be authorized by Union Gas at its sole discretion.

| | Firm Service <u>Rate/GJ</u> |
|-----------------------------------|--------------------------------|
| Space | \$6.000 |
| Injection / Withdrawal Maximum | \$6.000 |



Effective 2021-01-01 Rate T3 Page 5 of 5

OTHER SERVICES & CHARGES

1. Monthly Charge

In addition to the rates and charges described previously for each Point of redelivery a Monthly Charge shall be applied to each specific customer as follows:

| | Monthly <u>Charge</u> |
|----------------------------|--------------------------|
| City of Kitchener | \$ 21,450.63 |
| EPCOR Natural Gas (Aylmer) | \$ 3,292.89 |
| Six Nations | \$ 1,097.63 |

If a customer combines Sales Service with Contract Carriage Service, the monthly charge will be prorated such that the customer will under both services pay no more than the above monthly charge.

2. Diversion of Gas

The availability of the right to divert gas will be based on Union's ability to accommodate the diversion. The price to be charged for the right to divert shall be determined through negotiation.

3. Unless otherwise authorized by Union, customers who are delivering gas to Union under direct purchase arrangements must obligate to deliver at a point(s) specified by Union and must acquire and maintain firm transportation on all upstream pipeline systems. Customers initiating direct purchase arrangements must also accept, unless otherwise authorized by Union, an assignment from Union of transportation capacity on upstream pipeline systems.

4. Parkway Delivery Commitment Incentive ("PDCI")

| For all Parkway Delivery Obligation ("PDO") volumes delivered to Union. | Rate/GJ |
|---|-----------|
| PDCI | \$(0.147) |

(D) Delayed Payment

The monthly late payment charge equal to 1.5% per month or 18% per annum (for an approximate effective rate of 19.56% per annum) multiplied by the total of all unpaid charges will be added to the bill if full payment is not received by the late payment effective date, which is 20 days after the bill has been issued.

Effective January 1, 2021 Implemented January 1, 2021 O.E.B. Order # EB-2020-0095

ENBRIDGE GAS INC. UNION SOUTH GAS SUPPLY CHARGES

(A) Availability:

Available to customers in Union's Southern Delivery Zone.

(B) Applicability:

To all sales customers served under Rate M1, Rate M2, Rate M4, Rate M5A, Rate M7, Rate M9, Rate M10 and storage and transportation customers taking supplemental services under Rate T1, Rate T2 and Rate T3.

| (C) | Rates: | <u>cents / m³</u> |
|-----|---|------------------------------|
| | Utility Sales | |
| | Commodity and Fuel Commodity and Fuel - Price Adjustment Transportation | 12.3205 (1) 0.5395 (2) |
| | Total Gas Supply Commodity Charge | 12.8600 |
| | Minimum Annual Gas Supply Commodity Charge | |
| | Rate M4 Firm and Rate M5A Interruptible Contract | 0.1983 |
| | Storage and Transportation Supplemental Services - Rate T1, Rate T2 & Rate T3 | <u>\$/GJ</u> |
| | Monthly demand charges: Firm gas supply service Firm backstop gas | 45.261 1.462 |
| | Commodity charges: Gas supply Backstop gas | 3.158 3.630 |
| | Reasonable Efforts Backstop Gas | 4.787 |
| | Supplemental Inventory | Note (3) |
| | Supplemental Gas Sales Service (cents / m ³) | 15.5167 |
| | Failure to Deliver: Applied to quantities not delivered to Union in the event the customer's supply fails | 2.967 |
| | Discretionary Gas Supply Service (DGSS) | Note (4) |

Notes:

(1) The Commodity and Fuel rate includes a gas supply administration charge of 0.1983 cents/m³.

(2) Prospective recovery of gas supply deferral accounts.

(3) The charge for banked gas purchases shall be the higher of the daily spot gas cost at Dawn in the month of or the month following the month in which gas is sold under this rate and shall not be less than Union's approved weighted average cost of gas.

(4) Reflects the "back to back" price plus a gas supply administration charge.

Effective January 1, 2021 Implemented January 1, 2021 O.E.B. Order # EB-2020-0095

ENBRIDGE GAS INC. UNION SOUTH STORAGE RATES FOR UNBUNDLED CUSTOMERS

(A) Availability

Available to customers in Union's Southern Delivery Zone.

(B) Applicability

To a customer, or an agent, who is authorized to service residential and non-contract commercial and industrial end-users paying for the Monthly Fixed Charge and Delivery charge under Rate M1 or Rate M2:

- a) who enters into an Unbundled Service Contract with Union for the storage of Gas for use at facilities located within Union's gas franchise area;
- b) who contracts for Standard Peaking Service (SPS) with Union unless the customer can demonstrate that it has a replacement to the deliverability available in the SPS physically tied into Union's system and an OEB approved rate to provide the SPS replacement service;
- c) who accepts daily estimates of consumption at Points of Consumption as prepared by Union so that they may nominate an equivalent amount from storage, upstream transportation, or Ontario Producers authorized to sell to third parties;
- d) who nominates injections and withdrawals from storage and deliveries on upstream pipeline systems daily or Ontario Producers authorized to sell to third parties;
- e) for whom Union has determined storage capacity is available; and
- f) who accepts a monthly bill as prepared by Union.
- (C) Rates

The following rates shall be charged for all volumes contracted or handled as appropriate. The identified rates represent maximum prices for service. These rates may change periodically. Multi-year prices may also be negotiated, which may be higher than the identified rates.

STORAGE SERVICE

| i) | Standard Storage Service (SSS) | Demand Charge <u>Rate/GJ/mo</u> | Fuel <u>Ratio</u> | Commodity Charge <u>Rate/GJ</u> |
|------|---|------------------------------------|----------------------|------------------------------------|
| · | a) Combined Storage Space & Deliverability Applied to contracted Maximum Storage Space | \$0.027 | | |
| | b) Injection Commodity | | 0.424% | \$0.030 |
| | c) Withdrawal Commodity | | 0.424% | \$0.030 |
| ii) | Standard Peaking Service (SPS) | | | |
| | a) Combined Storage Space & Deliverability Applied to contracted Maximum Storage Space | \$0.135 | | |
| | b) Injection Commodity | | 0.424% | \$0.030 |
| | c) Withdrawal Commodity | | 0.918% | \$0.030 |
| iii) | Supplemental Service | | | |
| | a) Incremental Firm Injection Right: (5) Applied to the contracted Maximum Incremental Firm Injection Right | \$1.232 | | |

| | | | Page 7 |
|---|---|---|--|
| | | | Effective 2021-01-01 |
| | | | Rate U2 Page 2 of 3 |
| | Demand Charge <u>Rate/GJ/mo</u> | Fuel <u>Ratio</u> | Commodity Charge <u>Rate/GJ</u> |
| b) Incremental Firm Withdrawal Right: (5) Applied to the contracted Maximum | | | |
| Incremental Firm Withdrawal Right | \$1.232 | | |
| c) Short Term Storage / Balancing Service Maximum | | | \$6.000 |
| Notes: | | | |
| 1. Demand charges for Annual Services are paid monthly during the sole discretion, accepts a term of less than one year. | e term of the Contract, which shall not | be less than one | e year, unless Union, in its |
| 2. Daily Firm Injection and Withdrawal Rights shall be pursuant to th | e Storage Contract. | | |
| Storage Space, Withdrawal Rights, and Injection Rights are not as where necessary, approval from the Ontario Energy Board. | ssignable to any other party without the time of the second second second second second second second second se | he prior written c | onsent of Union and |
| 4. Short Term Storage / Balancing service (less than 2 years) is: i) a combined space and interruptible deliverability service for short- ii) short-term incremental firm deliverability, OR iii) a component of an operational balancing service offered. | -term or off-peak storage in Union's s | torage facilities, | OR |
| In negotiating the rate to be charged for service, the matters that a i) The minimum amount of storage service to which a customer is w ii) Whether the customer is contracting for firm or interruptible servic iii) Utilization of facilities, iv) Competition, and v) Term. | villing to commit, | eriods, | |
| 5. Union's ability to offer incremental injection and withdrawal rights | is subject to annual asset availability. | | |
| VERRUN SERVICE | | | |
| Injection and Withdrawal | | | Commodity |
| Authorized | | Fuel <u>Ratio</u> | Charge <u>Rate/GJ</u> |
| Injection Withdrawal | | 0.918% 0.918% | \$0.071 \$0.071 |
| Unauthorized | | | |
| If in any month, the customer has gas in storage in excess of the contr the customer is less than zero or the customer has injected or withdraw not been authorized by Union or provided for under a short term storage Unauthorized Overrup. The Unauthorized Overrup rate during the Ner | wn volumes from storage which exce ge/balancing service, such an event w | eds their contractive and the second s | tual rights, and which has occurrence of |

Unauthorized Overrun. The Unauthorized Overrun rate during the November 1 to April 15 period will be \$60.00 per GJ. The Unauthorized Overrun rate during the April 16 to October 31 period will be \$6.000 per GJ.

| | Filed: 2020-10-06 EB-2020(0095 | |
|--|---|--|
| OTHER SERVICES & CHARGES | Page 75 of 273 Effective 2021-01-01 Rate U2 Page 3 of 3 | |
| Unless otherwise authorized by Union, customers who are delivering gas to Union under direct purchase a a call at Parkway, throughout the winter period, for a specified number of days. Customers initiating direct previously received Gas Supply service, must also accept, unless otherwise authorized by Union, an assig capacity on upstream pipeline systems. | purchase arrangements, who | |
| 2. Parkway Delivery Commitment Incentive ("PDCI") | | |
| For all Parkway Delivery Obligation ("PDO") volumes delivered to Union. | Rate/GJ | |
| PDCI | \$(0.147) | |
| (D) Delayed Payment | | |

The monthly late payment charge equal to 1.5% per month or 18% per annum (for an approximate effective rate of 19.56% per annum) multiplied by the total of all unpaid charges will be added to the bill if full payment is not received by the late payment effective date, which is 20 days after the bill has been issued.

Effective January 1, 2021 Implemented January 1, 2021 O.E.B. Order # EB-2020-0095

Effective 2021-01-01 **Rate M12** Page 1 of 4

ENBRIDGE GAS INC. UNION SOUTH TRANSPORTATION RATES

(A) Applicability

The charges under this schedule shall be applicable to a Shipper who enters into a Transportation Service Contract with Union.

Applicable Points

Dawn as a receipt point: Dawn (TCPL), Dawn (Facilities), Dawn (Tecumseh), Dawn (Vector) and Dawn (TSLE). Dawn as a delivery point: Dawn (Facilities).

(B) Services

Transportation Service under this rate schedule shall be for transportation on Union's Dawn - Parkway facilities.

(C) Rates

The identified rates represent maximum prices for service. These rates may change periodically. Multi-year prices may also be negotiated, which may be higher than the identified rates.

| | Monthly Demand Charges | Fuel and Commodity Charges | | |
|---|---------------------------|--|---|------------------|
| | (applied to daily | Union Supplied Fuel | Shipper Suppli | ied Fuel |
| | contract demand) | Fuel and Commodity Charge | Fuel | Commodity Charge |
| | Rate/GJ | Rate/GJ | Ratio % AND | Rate/GJ |
| Firm Transportation (1), (5) | | | | |
| Dawn to Parkway | \$3.665 | Monthly fuel and commodity | Monthly fuel ratios shall | |
| Dawn to Kirkwall | \$3.110 | rates shall be in accordance | be in accordance with | |
| Kirkwall to Parkway | \$0.555 | with schedule "C". | schedule "C". | |
| M12-X Firm Transportation Between Dawn, Kirkwall and Parkway | \$4.530 | Monthly fuel and commodity rates shall be in accordance with schedule "C". | Monthly fuel ratios shall be in accordance with schedule "C". | |
| Limited Firm/Interruptible Transportation (1) | | | | |
| Dawn to Parkway – Maximum | \$8.796 | Monthly fuel and commodity | Monthly fuel ratios shall | |
| Dawn to Kirkwall – Maximum | \$8.796 | rates shall be in accordance with schedule "C". | be in accordance with schedule "C". | |
| Parkway (TCPL / EGT) to Parkway (Cons) / | | | | |
| Lisgar (2) | n/a | n/a | 0.165% | |
| <u>Carbon Charge (applied to all quantities trans</u> Facility Carbon Charge | ported) | \$0.002 | | \$0.002 |



Effective 2021-01-01 Rate M12 Page 2 of 4

(C) Rates (Cont'd)

Authorized Overrun (3)

Authorized overrun rates will be payable on all quantities in excess of Union's obligation on any day. The overrun charges payable will be calculated at the following rates. Overrun will be authorized at Union's sole discretion.

| | Fuel and Commodity Charges | | |
|---|--|---|-------------------------|
| | Union Supplied Fuel | Shipper Sup | plied Fuel |
| | Fuel and Commodity Charge | Fuel | Commodity Charge |
| Transportation Overrun | Rate/GJ | <u>Ratio %</u> <u>ANI</u> | <u>D</u> <u>Rate/GJ</u> |
| Dawn to Parkway | Monthly fuel and commodity | Monthly fuel ratios shall | \$0.120 |
| Dawn to Kirkwall | rates shall be in accordance | be in accordance with | \$0.102 |
| Kirkwall to Parkway | with schedule "C". | schedule "C". | \$0.018 |
| Parkway (TCPL) Overrun (4) | n/a | 0.748% | n/a |
| M12-X Firm Transportation | | | |
| Between Dawn, Kirkwall and Parkway | Monthly fuel and commodity rates shall be in accordance with schedule "C". | Monthly fuel ratios shall be in accordance with schedule "C". | \$0.149 |
| Carbon Charge (applied to all quantities transported) Facility Carbon Charge | \$0.002 | | \$0.002 |

Unauthorized Overrun

Authorized Overrun rates will be payable on all quantities up to 2% in excess of Union's contractual obligation.

The Unauthorized Overrun shall be the higher of the reported daily spot price of gas at either Dawn, Parkway, Niagara or Iroquois in the month of or the month following the month in which the overrun occurred plus 25% for all usage on any day in excess of 102% of Union's contractual obligation.

Nomination Variances

Where Union and the shipper have entered into a Limited Balancing Agreement ("LBA"), the rate for unauthorized parking or drafting which results from nomination variances shall equal the "Balancing Fee" rate as described under Article XXII of TransCanada PipeLines Transportation Tariff.

Notes for Section (C) Rates:

- (1) The annual transportation commodity charge is calculated by application of the YCRR Formula, as per Section (D). The annual transportation fuel required is calculated by application of the YCR Formula, as per Section (D).
- (2) This rate is for westerly transportation within the Parkway yard, from Parkway (TCPL) or Parkway (EGT) to Parkway (Cons) or Lisgar.
- (3) For purposes of applying the YCRR Formula or YCR Formula (Section (D)) to transportation overrun quantities, the transportation commodity revenue will be deemed to be equal to the commodity charge of the applicable service as detailed in Section (B).
- (4) This ratio will be applied to all gas quantities for which Union is obligated to deliver to Parkway (Cons) or Lisgar and has agreed to deliver to Parkway (TCPL) or Parkway (EGT) on an interruptible basis. This will be in addition to any rate or ratio paid for transportation easterly to Parkway (Cons) or Lisgar.

Fuel and Commodity Charges

(5) A demand charge of \$0.073/GJ/day/month will be applicable for customers contracting for firm all day transportation service in addition to the demand charges appearing on this schedule for firm transportation service to either Kirkwall or Parkway.

Effective 2021-01-01 Rate M12 Page 3 of 4

(D) Transportation Commodity

5

The annual fuel charge in kind or in dollars for transportation service in any contract year shall be equal to the sum of the application of the following equation applied monthly for the 12 months April through March (The "YCRR" or "YCR" Formula). An appropriate adjustment in the fuel charges will be made in May for the previous 12 months ending March 31st to obtain the annual fuel charges as calculated using the applicable "YCRR" or "YCR" Formula. At Union's sole discretion Union may make more frequent adjustments than once per year. The YCRR and YCR adjustments must be paid/remitted to/from Shippers at Dawn within one billing cycle after invoicing.

YCR =
$$\sum_{1}^{4} [(0.001650 \text{ x } (QT1 + QT3)) + (DSFx(QT1 + QT3)) + F_{ST}]$$
 For June 1 to Sept. 30
plus
 $\sum_{1}^{12} [(0.001650 \text{ x } (QT1 + QT3)) + (DWFxQT1) + F_{WT}]$ For Oct. 1 to May 31

YCRR =
$$\sum_{1}^{4}$$
 [(0.001650 x (QT1 + QT3)) + (DSFx(QT1 + QT3)) + F_{ST}] x R For June 1 to Sept. 30

plus

$$\sum_{t=1}^{12} [(0.001650 \text{ x } (\text{QT1 + QT3})) + (\text{DWFxQT1}) + \text{F}_{\text{WT}}] \text{ x R For Oct. 1 to May 31}]$$

where: DSF = 0.00000 for Dawn summer fuel requirements DWF = 0.0020 for Dawn winter fuel requirements

in which:

YC Yearly Commodity Required

The sum of 12 separate monthly calculations of Commodity Quantities required for the period from April through March.

YCRR Yearly Commodity Revenue Required

The sum of 12 separate monthly calculations of Commodity Revenue required for the period April through March.

- QT1 Monthly quantities in GJ transported easterly hereunder received at Dawn at not less than 4 850 kPa but less than 5 860 kPa (compression required at Dawn).
- QT3 Monthly quantities in GJ transported westerly hereunder received at the Parkway Delivery Point.
- F_{WT} The individual Shipper's monthly share of compressor fuel used in GJ which was required at Union's Lobo, Bright, Trafalgar and Parkway Compressor Stations ("Lobo", "Bright", "Trafalgar" and "Parkway") to transport the same Shipper's QT1 monthly quantities easterly.

Lobo, Bright, Trafalgar and Parkway compressor fuel required by each Shipper will be calculated each month.

The monthly Lobo and Bright compressor fuel will be allocated to each Shipper in the same proportion as the Shipper's monthly quantities transported is to the monthly transported quantity for all users including Union.

The monthly Parkway and Trafalgar compressor fuel used will be allocated to each Shipper in the same proportion as the monthly quantity transported to Parkway (TCPL) for each user is to the total monthly quantity transported for all users including Union.

Effective 2021-01-01 Rate M12 Page 4 of 4

(D) Transportation Commodity (Cont'd)

The individual Shipper's monthly share of compressor fuel used in GJ which was required at Union's Lobo, Bright, Trafalgar and Parkway compressor F_{ST} stations to transport the same Shipper's quantity on the Trafalgar system.

Lobo, Bright, Trafalgar and Parkway compressor fuel required by each Shipper will be calculated each month.

R Union's weighted average cost of gas in \$/GJ.

Notes

(i) In the case of Easterly flow, direct deliveries by TCPL at Parkway to Union or on behalf of Union to Union's Transportation Shippers will be allocated to supply Union's markets on the Dawn-Parkway facilities starting at Parkway and proceeding westerly to successive laterals until exhausted.

(E) Provision for Compressor Fuel

For a Shipper that has elected to provide its own compressor fuel.

Transportation Fuel

On a daily basis, the Shipper will provide Union at the delivery point and delivery pressure as specified in the contract, a quantity (the "Transportation Fuel Quantity") representing the Shipper's share of compressor fuel and unaccounted for gas for transportation service on Union's system.

The Transportation Fuel Quantity will be determined on a daily basis, as follows:

Transportation Fuel Quantity = Transportation Quantity x Transportation Fuel Ratio.

In the event that the actual quantity of fuel supplied by the Shipper was different from the actual fuel quantity as calculated using the YCR formula, an adjustment will be made in May for the previous 12 months ending March 31st.

Nominations

The Shipper will be required to nominate its Transportation Fuel Quantity in addition to its normal nominations for transportation services.

(F) Terms of Service

The General Terms & Conditions applicable to this rate schedule shall be in accordance with the attached Schedule "A" for contracts in effect before October 1, 2010. The General Terms & Conditions applicable to this rate schedule shall be in accordance with the attached Schedule "A 2010" for contracts in effect on or after October 1, 2010.

(G) Nominations

Nominations under this rate schedule shall be in accordance with the attached Schedule "B" for contracts in effect before October 1, 2010. Nominations under this rate schedule shall be in accordance with the attached Schedule "B 2010" for contracts in effect on or after October 1, 2010.

(H) Monthly Fuel Rates and Ratios

Monthly fuel rates and ratios under this rate schedule shall be in accordance with Schedule "C".

(I) Receipt and Delivery Points and Pressures

Receipt and Delivery Points and Pressures under this rate schedule shall be in accordance with Schedule "D 2010" for contracts in effect on or after October 1, 2010.

> Effective January 1, 2021 Implemented January 1, 2021 O.E.B. Order # EB-2020-0095

UNION SOUTH - RATE M12 GENERAL TERMS & CONDITIONS

I. DEFINITIONS

Except where the context expressly requires or states another meaning, the following terms, when used in these General Terms & Conditions and in any contract into which these General Terms & Conditions are incorporated, shall be construed to have the following meanings:

- 1. "Contract" shall refer to the Contract to which these General Terms & Conditions shall apply, and into which they are incorporated;
- 2. "cubic metre" shall mean the volume of gas which occupies one cubic metre when such gas is at a temperature of 15 degrees Celsius, and at a pressure of 101.325 kilopascals absolute;
- 3. "day" shall mean a period of twenty-four (24) consecutive hours beginning at 9:00 a.m. Central Standard time. The reference date for any day shall be the calendar date upon which the twenty-four (24) hour period shall commence;
- 4. "delivery" shall mean any gas that is delivered by Union into Shipper's possession, or to the possession of Shipper's agent;
- 5. "firm" shall mean service not subject to curtailment or interruption except under Articles XI and XII of this Schedule "A";
- 6. "gas" shall mean gas as defined in the Ontario Energy Board Act, 1998, S.O. 1998, c.15, Sch. B, as amended, supplemented or re-enacted from time to time;
- 7. "gross heating value" shall mean the total heat expressed in megajoules per cubic metre (MJ/m³) produced by the complete combustion at constant pressure of one (1) cubic metre of gas with air, with the gas free of water vapour and the temperature of the gas, air and products of combustion at standard temperature and all water formed by the combustion reaction condensed to the liquid state;
- 8. "interruptible service" shall mean service subject to curtailment or interruption, after notice, at any time;
- 9. "Interconnecting Pipeline" shall mean a pipeline that directly connects to the Union pipeline system;
- 10. "joule" (J) shall mean the work done when the point of application of a force of one (1) newton is displaced a distance of one (1) metre in the direction of the force. The term "megajoule" (MJ) shall mean 1,000,000 joules. The term "gigajoule" (GJ) shall mean 1,000,000 joules;
- 11. "limited interruptible service" shall mean gas service subject to interruption or curtailment on a limited number of days as specified in the Contract;
- 12. "m³" shall mean cubic metre of gas and "10³m³" shall mean 1,000 cubic metres of gas;
- 13. "month" shall mean the period beginning at 9:00 a.m. Central Standard time on the first day of a calendar month and ending at 9:00 a.m. Central Standard time on the first day of the following calendar month;
- 14. "OEB" means the Ontario Energy Board;
- 15. "pascal" (Pa) shall mean the pressure produced when a force of one (1) newton is applied to an area of one (1) square metre. The term "kilopascal" (kPa) shall mean 1,000 pascals;
- 16. "receipt" shall mean any gas that is delivered into Union's possession, or the possession of Union's agent;
- 17. "Shipper" shall have the meaning as defined in the Contract and shall also include Shipper's agent(s);

- 18. "TCPL" means TransCanada PipeLines Limited;
- 19. "cricondentherm hydrocarbon dewpoint" shall mean the highest hydrocarbon dewpoint temperature on the phase envelope;
- 20. "hydrocarbon dewpoint" shall mean temperature at a specific pressure where hydrocarbon vapour condensation begins;
- 21. "specific gravity" shall mean density of the gas divided by density of air, with both at a temperature of 15 degrees Celsius, and at a pressure of 101.325 kilopascals absolute;
- 22. "Wobbe Number" shall mean gross heating value of the gas divided by the square root of its specific gravity;
- 23. "Union" shall mean Enbridge Gas Inc. operating as Union Gas.

II. GAS QUALITY

- 1. <u>Natural Gas:</u> The minimum gross heating value of the gas delivered to/by Union hereunder, shall be thirty-six (36) megajoules per cubic metre. The maximum gross heating value of the gas delivered to/by Union hereunder shall be forty point two (40.2) megajoules per cubic metre. The gas to be delivered hereunder to Union may be a commingled supply from Shipper's gas sources of supply. The gas to be delivered by Union may be a commingled supply from Union's sources of gas supply; provided, however, that helium, natural gasoline, butane, propane and other hydrocarbons, except methane, may be removed prior to delivery to Shipper. Further, Union may subject, or permit the subjection of, the gas to compression, dehydration, cooling, cleaning and other processes.
- 2. Freedom from objectionable matter: The gas to be delivered to/by Union hereunder,
 - a. shall be commercially free from bacteria, sand, dust, gums, crude oils, lubricating oils, liquids, chemicals or compounds used in the production, treatment, compression or dehydration of the gas or any other objectionable substance in sufficient quantity so as to render the gas toxic, unmerchantable or cause injury to or interference with the proper operation of the lines, regulators, meters or other appliances through which it flows,
 - b. shall not contain more than seven (7) milligrams of hydrogen sulphide per cubic metre of gas nor more than four hundred and sixty (460) milligrams of total sulphur per cubic metre of gas,
 - c. shall not contain more than five (5) milligrams of mercaptan sulphur per cubic metre of gas,
 - d. shall not contain more than two point zero (2.0) molar percent by volume of carbon dioxide in the gas,
 - e. shall not contain more than zero point four (0.4) molar percent by volume of oxygen in the gas,
 - f. shall not contain more than zero point five (0.5) molar percent by volume of carbon monoxide in the gas,
 - g. shall not contain more than four point zero (4.0) molar percent by volume of hydrogen in the gas,
 - h. shall not contain more than sixty-five (65) milligrams of water vapour per cubic metre of gas,
 - i. shall not have a cricondentherm hydrocarbon dewpoint exceeding minus eight (-8) degrees Celsius,
 - j. shall have Wobbe Number from forty seven point fifty (47.50) megajoules per cubic metre of gas to fifty one point forty six (51.46) megajoules per cubic metre of gas, maximum of one point five (1.5) mole percent by volume of butane plus (C4+) in the gas, and maximum of four point zero (4.0) mole percent by volume of total inerts in the gas in order to be interchangeable with other Interconnecting Pipeline gas.

- 3. <u>Non-conforming Gas</u>: In addition to any other right or remedy of a party, each party shall be entitled to refuse to accept delivery of any gas which does not conform to any of the specifications set out in this Article II.
- 4. <u>Quality of Gas Received</u>: The quality of the gas to be received by Union hereunder is to be of a merchantable quality and in accordance with the quality standards as set out by Union in this Article II, but, Union will also accept gas of a quality as set out in any other Interconnecting Pipeline's general terms and conditions, provided that all Interconnecting Pipelines accept such quality of gas. In addition to any other right or remedy of a party, each party shall be entitled to refuse to accept delivery of any gas which does not conform to any of the specifications set out in Union's M12 Rate Schedule.

III. MEASUREMENTS

- 1. <u>Storage, Transportation, and/or Sales Unit</u>: The unit of the gas delivered to Union shall be a megajoule or a gigajoule. The unit of gas transported or stored by Union shall be a megajoule or a gigajoule. The unit of gas delivered by Union shall be a megajoule, a gigajoule, a cubic metre (m³) or one thousand cubic metres (10³m³) at Union's discretion.
- 2. <u>Determination of Volume and Energy:</u>
 - a. The volume and energy amounts determined under the Contract shall be determined in accordance with the <u>Electricity and Gas Inspection Act (Canada)</u>, RSC 1985, c E-4- (the "Act") and the <u>Electricity and Gas</u> <u>Inspection Regulations</u>, SOR 86/131 (the "Regulations"), and any documents issued under the authority of the Act and Regulations and any amendments thereto.
 - b. The supercompressibility factor shall be determined in accordance with either the "Manual for Determination of Supercompressibility Factors for Natural Gas" (PAR Project NX-19) published in 1962 or with American Gas Association Transmission Measurement Committee Report No. 8, Nov. 1992, at Union's discretion, all as amended from time to time.
 - c. The volume and/or energy of the gas delivered to/by Union hereunder shall be determined by the measurement equipment designated in Article VII herein.
 - d. Upon request by Union, Shipper shall obtain measurement of the total quantity of gas received by Union hereunder from the Interconnecting Pipeline. Such measurement shall be done in accordance with established practices between Union and the Interconnecting Pipeline.

IV. RECEIPT POINT AND DELIVERY POINT

- 1. Unless otherwise specified in the Contract, the point or points of receipt for all gas to be covered hereunder shall be on the outlet side of the measuring stations located at or near the point or points of connection specified in the Contract, where Union takes possession of the gas.
- 2. Unless otherwise specified in the Contract, the point or points of delivery for all gas to be covered hereunder shall be on the outlet side of the measuring stations located at or near the point or points of connection as specified in the Contract where Shipper takes possession of the gas.

V. POSSESSION OF AND RESPONSIBILITY FOR GAS

Intentionally blank

VI. FACILITIES ON SHIPPER'S PROPERTY

Except under those conditions where Union is delivering to TCPL for TCPL or Shipper at Union's Parkway Point of Delivery, or to an Interconnecting Pipeline, or where otherwise specified in the Contract, the following will apply:

- 1. <u>Construction and Maintenance:</u> Union, at its own expense may construct, maintain and operate on Shipper's property at the delivery point a measuring station properly equipped with a meter or meters and any other necessary measuring equipment for properly measuring the gas redelivered under the Contract. Shipper will grant to Union a lease and/or rights-of-way over property of Shipper as required by Union to install such facilities and to connect same to Union's pipeline.
- 2. <u>Entry:</u> Union, its servants, agents and each of them may at any reasonable time on notice (except in cases of emergency) to Shipper or his duly authorized representative enter Shipper's property for the purpose of constructing, maintaining, removing, operating and/or repairing station equipment.
- 3. <u>Property:</u> The said station and equipment will be and remain the property of Union notwithstanding it is constructed on and attached to the realty of Shipper, and Union may at its own expense remove it upon termination of the Contract and will do so if so requested by Shipper.

VII. MEASURING EQUIPMENT

- 1. <u>Metering by Union</u>: Union will install and operate meters and related equipment as required and in accordance with the Act and Regulations referenced in Article III herein.
- 2. <u>Metering by Others</u>: In the event that all or any gas delivered to/by Union hereunder is measured by a meter that is owned and operated by an Interconnecting Pipeline, then Union and Shipper agree to accept that metering for the purpose of determining the volume and energy of gas delivered to/by Union on behalf of the Shipper. The standard of measurement and tests for the gas delivered to/by Union hereunder shall be in accordance with the general terms and conditions as incorporated in that Interconnecting Pipeline company's gas tariff as approved by their regulatory body.
- 3. <u>Check Measuring Equipment:</u> Shipper may install, maintain and operate, at the redelivery point, at its own expense, such check measuring equipment as desired, provided that such equipment shall be so installed as not to interfere with the operation of Union's measuring equipment at or near the delivery point, and shall be installed, maintained and operated in conformity with the same standards and specifications applicable to Union's metering facilities.
- 4. <u>Rights of Parties:</u> The measuring equipment installed by either party, together with any building erected by it for such equipment, shall be and remain its property. However, Union and Shipper shall have the right to have representatives present at the time of any installing, reading, cleaning, changing, repairing, inspecting, testing, calibrating, or adjusting done in connection with the other's measuring equipment used in measuring or checking the measurement of deliveries of gas to/by Union under the Contract. Either party will give the other party reasonable notice of its intention to carry out the acts herein specified. The records from such measuring equipment shall remain the property of their owner, but upon request each will submit to the other its records and charts, together with calculations therefrom, for inspection and verification, subject to return within ten (10) days after receipt thereof.
- 5. <u>Calibration and Test of Measuring Equipment:</u> The accuracy of Union's measuring equipment shall be verified by Union at reasonable intervals, and if requested, in the presence of representatives of Shipper, but Union shall not be required to verify the accuracy of such equipment more frequently than once in any thirty (30) day period. In the event either party notifies the other that it desires a special test of any measuring equipment, the parties shall co-operate to secure a prompt verification of the accuracy of such equipment. The expense of any such special test, if called for by Shipper, shall be borne by Shipper if the measuring equipment tested is found to be in error by not more than two per cent (2%). If, upon test, any measuring equipment is found to be in error by not more than two per cent (2%). If, upon test, any measuring equipment is found to be in error by not more than two per cent (2%), previous recordings of such equipment shall be considered accuracy as possible. If the test conducted shows a percentage of inaccuracy greater than two percent (2%), the financial adjustment, if any, shall be calculated in accordance with the Act and Regulations , as may be amended from time to time and in accordance with any successor statutes and regulations.

- 6. <u>Preservation of Metering Records:</u> Union and Shipper shall each preserve for a period of at least six (6) years all test data, and other relevant records.
- 7. <u>Error in Metering or Meter Failure</u>: In the event of an error in metering or a meter failure, (such error or failure being determined through check measurement by Union or any other available method), then Shipper shall enforce its rights as Shipper with the Interconnecting Pipeline(s) to remedy such error or failure including enforcing any inspection and/or verification rights and procedures.

VIII. BILLING

- 1. <u>Monthly Billing Date:</u> Union shall render bills on or before the 10th day of each month for all services furnished during the preceding month. Such charges may be based on estimated quantities, if actual quantities are unavailable in time to prepare the billing. Union shall provide, in a succeeding month's billing, an adjustment based on any difference between actual quantities and estimated quantities, without any interest charge. If presentation of a bill to Shipper is delayed after the 10th day of the month, then the time of payment shall be extended accordingly, unless Shipper is responsible for such delay.
- 2. <u>Right of Examination</u>: Both Union and Shipper shall have the right to examine at any reasonable time the books, records and charts of the other to the extent necessary to verify the accuracy of any statement, chart or computation made under or pursuant to the provisions of the Contract.

IX. PAYMENTS

- 1. <u>Monthly Payments</u>: Shipper shall pay the invoiced amount directly into Union's bank account as directed on the invoice on or before the twentieth (20th) day of each month. If the payment date is not a business day, then payment must be received in Union's account on the first business day preceding the twentieth (20th) day of the month.
- 2. <u>Remedies for Non-payment:</u> Should Shipper fail to pay all of the amount of any bill as herein provided when such amount is due,
 - a. Shipper shall pay to Union interest on the unpaid portion of the bill accruing at a rate per annum equal to the minimum commercial lending rate of Union's principal banker in effect from time to time from the due date until the date of payment.
 - b. If such failure to pay continues for thirty (30) days after payment is due, Union, in addition to any other remedy it may have under the Contract, may suspend service(s) until such amount is paid. Notwithstanding such suspension, all demand charges shall continue to accrue hereunder as if such suspension were not in place.

If Shipper in good faith disputes the amount of any such bill or part thereof Shipper shall pay to Union such amounts as it concedes to be correct. At any time thereafter, within twenty (20) days of a demand made by Union, Shipper shall furnish financial assurances satisfactory to Union, guaranteeing payment to Union of the amount ultimately found due upon such bill after a final determination. Such a final determination may be reached either by agreement, arbitration decision or judgement of the courts, as may be the case. Union shall not be entitled to suspend service(s) because of such non-payment unless and until default occurs in the conditions of such financial assurances or default occurs in payment of any other amount due to Union hereunder.

Notwithstanding the foregoing paragraph(s), Shipper is not relieved from the obligation to continue its deliveries of gas to Union under the terms of any agreement, where Shipper has contracted to deliver specified quantities of gas to Union.

3. <u>Billing Adjustments:</u> If it shall be found that at any time or times Shipper has been overcharged or undercharged in any form whatsoever under the provisions of the Contract and Shipper shall have actually paid the bills containing such

overcharge or undercharge, Union shall refund the amount of any such overcharge and interest shall accrue from and including the first day of such overcharge as paid to the date of refund and shall be calculated but not compounded at a rate per annum determined each day during the calculation period to be equal to the minimum commercial lending rate of Union's principal banker, and the Shipper shall pay the amount of any such undercharge, but without interest. In the event Union renders a bill to Shipper based upon measurement estimates, the required adjustment to reflect actual measurement shall be made on the bill next following the determination of such actual measurement, without any charge of interest. In the event an error is discovered in the amount billed in any statement rendered by Union, such error shall be adjusted by Union. Such overcharge, undercharge or error shall be adjusted by Union on the bill next following shall mean a bill rendered at least fourteen (14) days after the day of its determination), provided that claim therefore shall have been made within six (6) years from the date of the incorrect billing. In the event any refund is issued with Shipper's gas bill, the aforesaid date of refund shall be deemed to be the date of the issue of bill.

X. ARBITRATION

If and when any dispute, difference or question shall arise between the parties hereto touching the Contract or anything herein contained, or the construction hereof, or the rights, duties or liabilities of the parties in relation to any matter hereunder, the matter in dispute shall be submitted and referred to arbitration within ten (10) days after written request of either party. Upon such request each party shall appoint an arbitrator, and the two so appointed shall appoint a third. A majority decision of the arbitrators shall be final and binding upon both parties. In all other respects the provisions of the Arbitration Act of the Province of Ontario, or any act passed in amendment thereof or substitution therefore, shall apply to each such submission. Operations under the Contract shall continue, without prejudice, during any such arbitration and the costs attributable to such arbitration shall be shared equally by the parties hereto.

XI. FORCE MAJEURE

- 1. The term "force majeure" as used herein shall mean acts of God, strikes, lockouts or any other industrial disturbance, acts of the public enemy, sabotage, wars, blockades, insurrections, riots, epidemics, landslides, lightning, earthquakes, fires, storms, floods, washouts, arrests and restraints of governments and people, civil disturbances, explosions, breakage or accident to machinery or lines of pipe, freezing of wells or lines of pipe, inability to obtain materials, supplies, permits or labour, any laws, orders, rules, regulations, acts or restraints of any governmental body or authority (civil or military), any act or omission that is excused by any event or occurrence of the character herein defined as constituting force majeure, any act or omission by parties not controlled by the party having the difficulty and any other similar cases not within the control of the party claiming suspension and which by the exercise of due diligence such party is unable to prevent or overcome.
- 2. In the event that either the Shipper or Union is rendered unable, in whole or in part, by force majeure, to perform or comply with any obligation or condition of the Contract, such party shall give notice and full particulars of such force majeure in writing delivered by hand, fax or other direct written electronic means to the other party as soon as possible after the occurrence of the cause relied on and subject to the provision of this Article.
- 3. Neither party shall be entitled to the benefit of the provisions of force majeure hereunder if any or all of the following circumstances prevail: the failure resulting in a condition of force majeure was caused by the negligence of the party claiming suspension; the failure was caused by the party claiming suspension where such party failed to remedy the condition by making all reasonable efforts (short of litigation, if such remedy would require litigation); the party claiming suspension failed to resume the performance of such condition obligations with reasonable dispatch; the failure was caused by lack of funds; the party claiming suspension did not, as soon as possible after determining, or within a period within which it should acting reasonably have determined, that the occurrence was in the nature of force majeure and would affect its ability to observe or perform any of its conditions or obligations under the Contract, give to the other party the notice required hereunder.
- 4. The party claiming suspension shall likewise give notice as soon as possible after the force majeure condition is remedied, to the extent that the same has been remedied, and that such party has resumed or is then in a position to resume the performance of the obligations and conditions of the Contract.

- 5. An event of force majeure on Union's system will excuse the failure to deliver gas by Union or the failure to accept gas by Union hereunder, and both parties shall be excused from performance of their obligations hereunder, except for payment obligations, to the extent of and for the duration of the force majeure.
- 6. Upstream or Downstream Force Majeure: An event of force majeure upstream or downstream of Union's system shall not relieve Shipper of any payment obligations.
- 7. Delay of Firm Transportation Services: Despite Article XI herein, if Union is prevented, by reason of an event of force majeure on Union's system from delivering gas on the Day or Days upon which Union has accepted gas from Shipper, Union shall thereafter make all reasonable efforts to deliver such quantities as soon as practicable and on such Day or Days as are agreed to by Shipper and Union. If Union accepts such gas on this basis, Shipper shall not receive any demand charge relief as contemplated under Article XI herein.
- 8. Demand Charge Relief for Firm Transportation Services: Despite Article XI herein, if on any Day Union fails to accept gas from Shipper by reason of an event of force majeure on Union's system and fails to deliver the quantity of gas nominated hereunder by Shipper up to the firm Contract Demand for that Contract, then for that Day the Monthly demand charge shall be reduced by an amount equal to the applicable Daily Demand Rate, as defined in this paragraph, multiplied by the difference between the quantity of gas actually delivered by Union during such Day and the quantity of gas which Shipper in good faith nominated on such Day. The term "Daily Demand Rate" shall mean the Monthly demand charge or equivalent pursuant to the M12 Rate Schedule divided by the number of days in the month for which such rate is being calculated.
- 9. If, due to the occurrence of an event of force majeure as outlined above, the capacity for gas deliveries by Union is impaired, it will be necessary for Union to curtail Shipper's gas receipts to Union hereunder, via proration based on utilization of such facilities for the Day. This prorating shall be determined by multiplying the capability of such facilities as available downstream of the impairment on the Day, by a fraction where the numerator is Shipper's nominated firm quantity and the denominator is the total of all such nominated firm quantities for nominated services and planned consumption for in-franchise customers on the Day. For the purposes of this Article XI, firm services shall mean all firm services provided by Union to in-franchise customers and ex-franchise shippers.

XII. DEFAULT AND TERMINATION

In case of the breach or non-observance or non-performance on the part of either party hereto of any covenant, proviso, condition, restriction or stipulation contained in the Contract (but not including herein failure to take or make delivery in whole or in part of the gas delivered to/by Union hereunder occasioned by any of the reasons provided for in Article XI hereof) which has not been waived by the other party, then and in every such case and as often as the same may happen, the Non-defaulting party may give written notice to the Defaulting party requiring it to remedy such default and in the event of the Defaulting party failing to remedy the same within a period of thirty (30) days from receipt of such notice, the Non-defaulting party may at its sole option declare the Contract to be terminated and thereupon the Contract shall be terminated and be null and void for all purposes other than and except as to any liability of the parties under the same incurred before and subsisting as of termination. The right hereby conferred upon each party shall be in addition to, and not in derogation of or in substitution for, any other right or remedy which the parties respectively at law or in equity shall or may possess.

XIII. MODIFICATION

Subject to Union's M12 Rate Schedule, Schedule A, Article XV and the ability of Union to amend the M12 Rate Schedule with the approval of the OEB, no amendment or modification of the Contract shall be effective unless the same shall be in writing and signed by each of the Shipper and Union.

XIV. NON-WAIVER AND FUTURE DEFAULT

Intentionally blank

XV. LAWS, REGULATIONS AND ORDERS

The Contract and the respective rights and obligations of the parties hereto are subject to all present and future valid laws, orders, rules and regulations of any competent legislative body, or duly constituted authority now or hereafter having jurisdiction and the Contract shall be varied and amended to comply with or conform to any valid order or direction of any board, tribunal or administrative agency which affects any of the provisions of the Contract.

UNION SOUTH - RATE M12 GENERAL TERMS & CONDITIONS

I. <u>DEFINITIONS</u>

Except where the context expressly requires or states another meaning, the following terms, when used in these General Terms & Conditions and in any contract into which these General Terms & Conditions are incorporated, shall be construed to have the following meanings:

"Authorized Overrun" shall mean the amount by which Shipper's Authorized Quantity exceeds the Contract Demand;

"Available Capacity" shall mean at any time, Union's remaining available capacity to provide Transportation Services;

"Business Day" shall mean any day, other than Saturday, Sunday or any days on which national banks in the Province of Ontario are authorized to close;

"Contract" shall refer to the Contract to which these General Terms & Conditions shall apply, and into which they are incorporated;

"Contract Year" shall mean a period of three hundred and sixty-five (365) consecutive days; provided however, that any such period which contains a date of February 29 shall consist of three hundred and sixty-six (366) consecutive days, commencing on November 1 of each year; except for the first Contract Year which shall commence on the Commencement Date and end on the first October 31 that follows such date;

"cricondentherm hydrocarbon dewpoint" shall mean the highest hydrocarbon dewpoint temperature on the phase envelope;

"cubic metre" shall mean the volume of gas which occupies one cubic metre when such gas is at a temperature of 15 degrees Celsius, and at a pressure of 101.325 kilopascals absolute;

"Day" shall mean a period of twenty-four (24) consecutive hours beginning at 10:00 a.m. Eastern Clock Time. The reference date for any Day shall be the calendar date upon which the twenty-four (24) hour period shall commence;

"delivery" shall mean any gas that is delivered by Union into Shipper's possession, or to the possession of Shipper's agent;

"Eastern Clock Time" shall mean the local clock time in the Eastern Time Zone on any Day;

"Expansion Facilities" shall mean any new facilities to be constructed by Union in order to provide Transportation Services;

"firm" shall mean service not subject to curtailment or interruption except under Articles XI, XII and XVIII herein;

"gas" shall mean gas as defined in the <u>Ontario Energy Board Act, 1998</u>, S.O. 1998, c.15, Sch. B, as amended, supplemented or re-enacted from time to time;

"gross heating value" shall mean the total heat expressed in megajoules per cubic metre (MJ/m³) produced by the complete combustion at constant pressure of one (1) cubic metre of gas with air, with the gas free of water vapour and the temperature of the gas, air and products of combustion at standard temperature and all water formed by the combustion reaction condensed to the liquid state;

"hydrocarbon dewpoint" shall mean temperature at a specific pressure where hydrocarbon vapour condensation begins;

"Interruptible Service HUB Contract" shall mean a contract between Shipper and Union under which Union provides interruptible HUB service;

"interruptible service" or "Interruptible" shall mean service subject to curtailment or interruption, after notice, at any time;

"Interconnecting Pipeline" shall mean a pipeline that directly connects to the Union pipeline system;

"joule" (J) shall mean the work done when the point of application of a force of one (1) newton is displaced a distance of one (1) metre in the direction of the force. The term "megajoule" (MJ) shall mean 1,000,000 joules. The term "gigajoule" (GJ) shall mean 1,000,000,000 joules;

"Loaned Quantities" shall mean those quantities of gas loaned to Shipper under the Facilitating Agreement;

"m³" shall mean cubic metre of gas and "10³m³" shall mean 1,000 cubic metres of gas;

"Month" shall mean the period beginning at 10:00 a.m. Eastern Clock Time on the first day of a calendar month and ending at 10:00 a.m. Eastern Clock Time on the first day of the following calendar month;

"NAESB" shall mean North American Energy Standards Board;

"OEB" means the Ontario Energy Board;

"Open Season" or "open season" shall mean an open access auction or bidding process held by Union as a method of allocating capacity;

"pascal" (Pa) shall mean the pressure produced when a force of one (1) newton is applied to an area of one (1) square metre. The term "kilopascal" (kPa) shall mean 1,000 pascals;

"receipt" shall mean any gas that is delivered into Union's possession, or the possession of Union's agent;

"Shipper" shall have the meaning as defined in the Contract, and shall also include Shipper's agent(s);

"**specific gravity**" shall mean density of the gas divided by density of air, with both at a temperature of 15 degrees Celsius, and at a pressure of 101.325 kilopascals absolute;

"Taxes" shall mean any tax (other than tax on income or tax on property), duty, royalty, levy, license, fee or charge not included in the charges and rates as per the applicable rate schedule (including but not limited to charges under any form of cap and trade, carbon tax, or similar system) and that is levied, assessed or made by any governmental authority on the gas itself, or the act, right, or privilege of producing, severing, gathering, storing, transporting, handling, selling or delivering gas under the Contract;

"TCPL" means TransCanada PipeLines Limited;

"Union" shall mean Enbridge Gas Inc. operating as Union Gas;

"Wobbe Number" shall mean gross heating value of the gas divided by the square root of its specific gravity.

II. <u>GAS QUALITY</u>

- 1. <u>Natural Gas:</u> The minimum gross heating value of the gas delivered to/by Union hereunder, shall be thirty-six (36) megajoules per cubic metre. The maximum gross heating value of the gas delivered to/by Union hereunder shall be forty point two (40.2) megajoules per cubic metre. The gas to be delivered hereunder to Union may be a commingled supply from Shipper's gas sources of supply. The gas to be delivered by Union may be a commingled supply from Union's sources of gas supply; provided, however, that helium, natural gasoline, butane, propane and other hydrocarbons, except methane, may be removed prior to delivery to Shipper. Further, Union may subject, or permit the subjection of, the gas to compression, dehydration, cooling, cleaning and other processes.
- 2. <u>Freedom from objectionable matter:</u> The gas to be delivered to/by Union hereunder,
 - a. shall be commercially free from bacteria, sand, dust, gums, crude oils, lubricating oils, liquids, chemicals or compounds used in the production, treatment, compression or dehydration of the gas or any other objectionable substance in sufficient quantity so as to render the gas toxic, unmerchantable or cause injury to, or interference with, the proper operation of the lines, regulators, meters or other appliances through which it flows,

- b. shall not contain more than seven (7) milligrams of hydrogen sulphide per cubic metre of gas, nor more than four hundred and sixty (460) milligrams of total sulphur per cubic metre of gas,
- c. shall not contain more than five (5) milligrams of mercaptan sulphur per cubic metre of gas,
- d. shall not contain more than two point zero (2.0) molar percent by volume of carbon dioxide in the gas,
- e. shall not contain more than zero point four (0.4) molar percent by volume of oxygen in the gas,
- f. shall not contain more than zero point five (0.5) molar percent by volume of carbon monoxide in the gas,
- g. shall not contain more than four point zero (4.0) molar percent by volume of hydrogen in the gas,
- h. shall not contain more than sixty-five (65) milligrams of water vapour per cubic metre of gas,
- i. shall not have a cricondentherm hydrocarbon dewpoint exceeding minus eight (-8) degrees Celsius,
- j. shall have Wobbe Number from forty seven point fifty (47.50) megajoules per cubic metre of gas to fifty one point forty six (51.46) megajoules per cubic metre of gas, maximum of one point five (1.5) mole percent by volume of butane plus (C4+) in the gas, and maximum of four point zero (4.0) mole percent by volume of total inerts in the gas in order to be interchangeable with other Interconnecting Pipeline gas.
- 3. <u>Non-conforming Gas:</u> In addition to any other right or remedy of a party, each party shall be entitled to refuse to accept delivery of any gas which does not conform to any of the specifications set out in this Article II.
- 4. <u>Quality of Gas Received:</u> The quality of the gas to be received by Union hereunder is to be of a merchantable quality and in accordance with the quality standards as set out by Union in this Article II, but, Union will also accept gas of a quality as set out in any other Interconnecting Pipeline's general terms and conditions, provided that all Interconnecting Pipelines accept such quality of gas. In addition to any other right or remedy of a party, each party shall be entitled to refuse to accept delivery of any gas which does not conform to any of the specifications set out in Union's M12 Rate Schedule.

III. <u>MEASUREMENTS</u>

- 1. <u>Storage, Transportation, and/or Sales Unit</u>: The unit of the gas delivered to Union shall be a megajoule or a gigajoule. The unit of gas transported or stored by Union shall be a megajoule or a gigajoule. The unit of gas delivered by Union shall be a megajoule, a gigajoule, a cubic metre (m³) or one thousand cubic metres (10³m³) at Union's discretion.
- 2. <u>Determination of Volume and Energy:</u>
 - a. The volume and energy amounts determined under the Contract shall be determined in accordance with the <u>Electricity and Gas Inspection Act (Canada)</u>, RSC 1985, c E-4- (the "Act") and the <u>Electricity and Gas Inspection</u> <u>Regulations</u>, SOR 86/131 (the "Regulations"), and any documents issued under the authority of the Act and Regulations and any amendments thereto.
 - b. The supercompressibility factor shall be determined in accordance with either the "Manual for Determination of Supercompressibility Factors for Natural Gas" (PAR Project NX-19) published in 1962 or with American Gas Association Transmission Measurement Committee Report No. 8, Nov. 1992, at Union's discretion, all as amended from time to time.
 - c. The volume and/or energy of the gas delivered to/by Union hereunder shall be determined by the measurement equipment designated in Article VII herein.
 - d. Upon request by Union, Shipper shall obtain measurement of the total quantity of gas received by Union hereunder from the Interconnecting Pipeline. Such measurement shall be done in accordance with established practices between Union and the Interconnecting Pipeline.

IV. RECEIPT POINT AND DELIVERY POINT

1. Unless otherwise specified in the Contract, the point or points of receipt and point or points of delivery for all gas to be covered hereunder shall be on the outlet side of the measuring stations located at or near the point or points of connection specified in the Contract, where possession of the gas changes from one party to the other, and as per Schedule "D 2010".

V. POSSESSION OF AND RESPONSIBILITY FOR GAS

- 1. <u>Possession of Gas:</u> Union accepts no responsibility for any gas prior to such gas being delivered to Union at the Receipt Point or after its delivery by Union at the Delivery Point. As between the parties hereto, Union shall be deemed to be in control and possession of and responsible for all such gas from the time that such gas enters Union's system until such gas is delivered to Shipper.
- 2. <u>Liability:</u> Shipper agrees that Union is not a common carrier and is not an insurer of Shipper's gas, and that Union shall not be liable to Shipper or any third party for loss of gas in Union's possession, except to the extent such loss is caused entirely by Union's negligence or wilful misconduct.

VI. FACILITIES ON SHIPPER'S PROPERTY

Except under those conditions where Union is delivering to TCPL for TCPL or Shipper at Parkway (TCPL), or to an Interconnecting Pipeline, or where otherwise specified in the Contract, the following will apply:

- 1. <u>Construction and Maintenance:</u> Union, at its own expense may construct, maintain and operate on Shipper's property at the delivery point a measuring station properly equipped with a meter or meters and any other necessary measuring equipment for properly measuring the gas redelivered under the Contract. Shipper will grant to Union a lease and/or rights-of-way over property of Shipper as required by Union to install such facilities and to connect same to Union's pipeline.
- 2. <u>Entry:</u> Union, its servants, agents and each of them may at any reasonable time on notice (except in cases of emergency) to Shipper or his duly authorized representative enter Shipper's property for the purpose of constructing, maintaining, removing, operating and/or repairing station equipment.
- 3. <u>Property:</u> The said station and equipment will be and remain the property of Union notwithstanding it is constructed on and attached to the realty of Shipper, and Union may at its own expense remove it upon termination of the Contract and will do so if so requested by Shipper.

VII. MEASURING EQUIPMENT

- 1. <u>Metering by Union:</u> Union will install and operate meters and related equipment as required and in accordance with the Act and Regulations referenced in Article III herein.
- 2. <u>Metering by Others:</u> In the event that all or any gas delivered to/by Union hereunder is measured by a meter that is owned and operated by an Interconnecting Pipeline, then Union and Shipper agree to accept that metering for the purpose of determining the volume and energy of gas delivered to/by Union on behalf of the Shipper. The standard of measurement and tests for the gas delivered to/by Union hereunder shall be in accordance with the general terms and conditions as incorporated in that Interconnecting Pipeline company's gas tariff as approved by its regulatory body.
- 3. <u>Check Measuring Equipment:</u> Shipper may install, maintain and operate, at the redelivery point, at its own expense, such check measuring equipment as desired, provided that such equipment shall be so installed as not to interfere with the operation of Union's measuring equipment at or near the delivery point, and shall be installed, maintained and operated in conformity with the same standards and specifications applicable to Union's metering facilities.

- 4. <u>Rights of Parties:</u> The measuring equipment installed by either party, together with any building erected by it for such equipment, shall be and remain its property. However, Union and Shipper shall have the right to have representatives present at the time of any installing, reading, cleaning, changing, repairing, inspecting, testing, calibrating, or adjusting done in connection with the other's measuring equipment used in measuring or checking the measurement of deliveries of gas to/by Union under the Contract. Either party will give the other party reasonable notice of its intention to carry out the acts herein specified. The records from such measuring equipment shall remain the property of their owner, but upon request each will submit to the other its records and charts, together with calculations therefrom, for inspection and verification, subject to return within ten (10) days after receipt thereof.
- 5. <u>Calibration and Test of Measuring Equipment:</u> The accuracy of Union's measuring equipment shall be verified by Union at reasonable intervals, and if requested, in the presence of representatives of Shipper, but Union shall not be required to verify the accuracy of such equipment more frequently than once in any thirty (30) day period. In the event either party notifies the other that it desires a special test of any measuring equipment, the parties shall co-operate to secure a prompt verification of the accuracy of such equipment. The expense of any such special test, if called for by Shipper, shall be borne by Shipper if the measuring equipment tested is found to be in error by not more than two per cent (2%). If, upon test, any measuring equipment is found to be in error by not more than two per cent (2%), previous recordings of such equipment shall be considered accurate in computing receipts and deliveries of gas, but such equipment shall be adjusted at once to record as near to absolute accuracy as possible. If the test conducted shows a percentage of inaccuracy greater than two percent (2%), the financial adjustment, if any, shall be calculated in accordance with the Act and Regulations, as may be amended from time to time and in accordance with any successor statutes and regulations.
- 6. <u>Preservation of Metering Records:</u> Union and Shipper shall each preserve for a period of at least six (6) years all test data, and other relevant records.
- 7. <u>Error in Metering or Meter Failure:</u> In the event of an error in metering or a meter failure, (such error or failure being determined through check measurement by Union or any other available method), then Shipper shall enforce its rights as Shipper with the Interconnecting Pipeline(s) to remedy such error or failure including enforcing any inspection and/or verification rights and procedures.

VIII. <u>BILLING</u>

- 1. <u>Monthly Billing Date:</u> Union shall render bills on or before the tenth (10th) day of each month for all Transportation Services furnished during the preceding Month. Such charges may be based on estimated quantities, if actual quantities are unavailable in time to prepare the billing. Union shall provide, in a succeeding Month's billing, an adjustment based on any difference between actual quantities and estimated quantities, without any interest charge. If presentation of a bill to Shipper is delayed after the tenth (10th) day of the month, then the time of payment shall be extended accordingly, unless Shipper is responsible for such delay.
- 2. <u>Right of Examination:</u> Both Union and Shipper shall have the right to examine at any reasonable time the books, records and charts of the other to the extent necessary to verify the accuracy of any statement, chart or computation made under or pursuant to the provisions of the Contract.
- 3. <u>Amendment of Statements:</u> For the purpose of completing a final determination of the actual quantities of gas handled in any of the Transportation Services to Shipper, the parties shall have the right to amend their statement for a period equal to the time during which the Interconnecting Pipeline retains the right to amend their statements, which period shall not exceed three (3) years from the date of termination of the Contract.

IX. <u>PAYMENTS</u>

- 1. <u>Monthly Payments:</u> Shipper shall pay the invoiced amount directly into Union's bank account as directed on the invoice on or before the twentieth (20th) day of each month. If the payment date is not a Business Day, then payment must be received in Union's account on the first Business Day preceding the twentieth (20th) day of the month.
- 2. <u>Remedies for Non-payment:</u> Should Shipper fail to pay all of the amount of any bill as herein provided when such amount is due,

- a. Shipper shall pay to Union interest on the unpaid portion of the bill accruing at a rate per annum equal to the minimum commercial lending rate of Union's principal banker in effect from time to time from the due date until the date of payment; and,
- b. If such failure to pay continues for thirty (30) days after payment is due, Union, in addition to any other remedy it may have under the Contract, may suspend Services until such amount is paid. Notwithstanding such suspension, all demand charges shall continue to accrue hereunder as if such suspension were not in place.

If Shipper in good faith disputes the amount of any such bill or part thereof Shipper shall pay to Union such amounts as it concedes to be correct. At any time thereafter, within twenty (20) days of a demand made by Union, Shipper shall furnish financial assurances satisfactory to Union, guaranteeing payment to Union of the amount ultimately found due upon such bill after a final determination. Such a final determination may be reached either by agreement, arbitration decision or judgement of the courts, as may be the case. Union shall not be entitled to suspend Services because of such non-payment unless and until default occurs in the conditions of such financial assurances or default occurs in payment of any other amount due to Union hereunder.

Notwithstanding the foregoing, Shipper is not relieved from the obligation to continue its deliveries of gas to Union under the terms of any agreement, where Shipper has contracted to deliver specified quantities of gas to Union.

- 3. <u>Billing Adjustments:</u> If it shall be found that at any time or times Shipper has been overcharged or undercharged in any form whatsoever under the provisions of the Contract and Shipper shall have actually paid the bills containing such overcharge or undercharge, Union shall refund the amount of any such overcharge and interest shall accrue from and including the first day of such overcharge as paid to the date of refund and shall be calculated but not compounded at a rate per annum determined each day during the calculation period to be equal to the minimum commercial lending rate of Union's principal banker, and the Shipper shall pay the amount of any such undercharge, but without interest. In the event Union renders a bill to Shipper based upon measurement estimates, the required adjustment to reflect actual measurement shall be made on the bill next following the determination of such actual measurement, without any charge of interest. In the event an error is discovered in the amount billed in any statement rendered by Union, such error shall be adjusted by Union. Such overcharge, undercharge or error shall be adjusted by Union on the bill next following" shall mean a bill rendered at least fourteen (14) days after the day of its determination), provided that claim therefore shall have been made within three (3) years from the date of the incorrect billing. In the event any refund is issued with Shipper's bill, the aforesaid date of refund shall be deemed to be the date of the issue of bill.
- 4. <u>Taxes:</u> In addition to the charges and rates as per the applicable rate schedules and price schedules, Shipper shall pay all Taxes which are imposed currently or subsequent to the execution of the Contract by any legal authority having jurisdiction and any amount in lieu of such Taxes paid or payable by Union.
- 5. <u>Set Off:</u> If either party shall, at any time, be in arrears under any of its payment obligations to the other party under the Contract, then the party not in arrears shall be entitled to reduce the amount payable by it to the other party in arrears under the Contract, or any other contract, by an amount equal to the amount of such arrears or other indebtedness to the other party. In addition to the foregoing remedy, Union may, upon forty-eight (48) hours verbal notice, to be followed by written notice, take possession of any or all of Shipper's gas under the Contract or any enhancement to the Contract, which shall be deemed to have been assigned to Union, to reduce such arrears or other indebtedness to Union.

X. <u>ARBITRATION</u>

If and when any dispute, difference or question shall arise between the parties hereto touching the Contract or anything herein contained, or the construction hereof, or the rights, duties or liabilities of the parties in relation to any matter hereunder, the matter in dispute shall be submitted and referred to arbitration within ten (10) days after written request of either party. Upon such request each party shall appoint an arbitrator, and the two so appointed shall appoint a third. A majority decision of the arbitrators shall be final and binding upon both parties. In all other respects the provisions of the <u>Arbitration Act, 1991</u>, or any act passed in amendment thereof or substitution therefore, shall apply to each such submission. Operations under the Contract shall continue, without prejudice, during any such arbitration and the costs attributable to such arbitration shall be shared equally by the parties hereto.

XI. <u>FORCE MAJEURE</u>

- 1. <u>Definition:</u> The term "force majeure" as used herein shall mean acts of God, strikes, lockouts or any other industrial disturbance, acts of the public enemy, sabotage, wars, blockades, insurrections, riots, epidemics, landslides, lightning, earthquakes, fires, storms, floods, washouts, arrests and restraints of governments and people, civil disturbances, explosions, breakage or accident to machinery or lines of pipe, freezing of wells or lines of pipe, inability to obtain materials, supplies, permits or labour, any laws, orders, rules, regulations, acts or restraints of any governmental body or authority (civil or military), any act or omission that is excused by any event or occurrence of the character herein defined as constituting force majeure, any act or omission by parties not controlled by the party having the difficulty and any other similar cases not within the control of the party claiming suspension and which by the exercise of due diligence such party is unable to prevent or overcome.
- 2. <u>Notice:</u> In the event that either the Shipper or Union is rendered unable, in whole or in part, by force majeure, to perform or comply with any obligation or condition of the Contract, such party shall give notice and full particulars of such force majeure in writing delivered by hand, fax or other direct written electronic means to the other party as soon as possible after the occurrence of the cause relied on and subject to the provision of this Article.
- 3. Exclusions: Neither party shall be entitled to the benefit of the provisions of force majeure hereunder if any or all of the following circumstances prevail: the failure resulting in a condition of force majeure was caused by the negligence of the party claiming suspension; the failure was caused by the party claiming suspension where such party failed to remedy the condition by making all reasonable efforts (short of litigation, if such remedy would require litigation); the party claiming suspension failed to resume the performance of such condition obligations with reasonable dispatch; the failure was caused by lack of funds; the party claiming suspension did not, as soon as possible after determining, or within a period within which it should acting reasonably have determined, that the occurrence was in the nature of force majeure and would affect its ability to observe or perform any of its conditions or obligations under the Contract, give to the other party the notice required hereunder.
- 4. <u>Notice of Remedy:</u> The party claiming suspension shall likewise give notice as soon as possible after the force majeure condition is remedied, to the extent that the same has been remedied, and that such party has resumed or is then in a position to resume the performance of the obligations and conditions of the Contract.
- 5. <u>Obligation to Perform:</u> An event of force majeure on Union's system will excuse the failure to deliver gas by Union or the failure to accept gas by Union hereunder, and both parties shall be excused from performance of their obligations hereunder, except for payment obligations, to the extent of and for the duration of the force majeure.
- 6. <u>Upstream or Downstream Force Majeure:</u> An event of force majeure upstream or downstream of Union's system shall not relieve Shipper of any payment obligations.
- 7. <u>Delay of Firm Transportation Services</u>: Despite Article XI herein, if Union is prevented, by reason of an event of force majeure on Union's system from delivering gas on the Day or Days upon which Union has accepted gas from Shipper, Union shall thereafter make all reasonable efforts to deliver such quantities as soon as practicable and on such Day or Days as are agreed to by Shipper and Union. If Union accepts such gas on this basis, Shipper shall not receive any demand charge relief as contemplated under Article XI herein.
- 8. Demand Charge Relief for Firm Transportation Services: Despite Article XI herein, if on any Day Union fails to accept gas from Shipper by reason of an event of force majeure on Union's system and fails to deliver the quantity of gas nominated hereunder by Shipper up to the firm Contract Demand for that Contract, then for that Day the Monthly demand charge shall be reduced by an amount equal to the applicable Daily Demand Rate, as defined in this paragraph, multiplied by the difference between the quantity of gas actually delivered by Union during such Day and the quantity of gas which Shipper in good faith nominated on such Day. The term "Daily Demand Rate" shall mean the Monthly demand charge or equivalent pursuant to the M12 Rate Schedule divided by the number of days in the month for which such rate is being calculated.
- 9. <u>Proration of Firm Transportation Service:</u> If, due to the occurrence of an event of force majeure as outlined above, the capacity for gas deliveries by Union is impaired, it will be necessary for Union to curtail Shipper's gas receipts to Union hereunder, via proration based on utilization of such facilities for the Day. This prorating shall be determined by

multiplying the capability of such facilities as available downstream of the impairment on the Day, by a fraction where the numerator is Shipper's nominated firm quantity and the denominator is the total of all such nominated firm quantities for nominated services and planned consumption for in-franchise customers on the Day. For the purposes of this Article XI, firm services shall mean all firm services provided by Union to in-franchise customers and ex-franchise shippers.

XII. <u>DEFAULT AND TERMINATION</u>

In case of the breach or non-observance or non-performance on the part of either party hereto of any covenant, proviso, condition, restriction or stipulation contained in the Contract (but not including herein failure to take or make delivery in whole or in part of the gas delivered to/by Union hereunder occasioned by any of the reasons provided for in Article XI herein) which has not been waived by the other party, then and in every such case and as often as the same may happen, the non-defaulting party may give written notice to the defaulting party requiring it to remedy such default and in the event of the defaulting party failing to remedy the same within a period of thirty (30) days from receipt of such notice, the non-defaulting party may at its sole option declare the Contract to be terminated and thereupon the Contract shall be terminated and be null and void for all purposes other than and except as to any liability of the parties under the same incurred before and subsisting as of termination. The right hereby conferred upon each party shall be in addition to, and not in derogation of or in substitution for, any other right or remedy which the parties respectively at law or in equity shall or may possess.

XIII. <u>AMENDMENT</u>

Subject to Article XV herein and the ability of Union to amend the applicable rate schedules and price schedules, with the approval of the OEB (if required), no amendment or modification of the Contract shall be effective unless the same shall be in writing and signed by each of the Shipper and Union.

XIV. NON-WAIVER AND FUTURE DEFAULT

No waiver of any provision of the Contract shall be effective unless the same shall be in writing and signed by the party entitled to the benefit of such provision and then such waiver shall be effective only in the specific instance and for the specified purpose for which it was given. No failure on the part of Shipper or Union to exercise, and no course of dealing with respect to, and no delay in exercising, any right, power or remedy under the Contract shall operate as a waiver thereof.

XV. LAWS, REGULATIONS AND ORDERS

The Contract and the respective rights and obligations of the parties hereto are subject to all present and future valid laws, orders, rules and regulations of any competent legislative body, or duly constituted authority now or hereafter having jurisdiction and the Contract shall be varied and amended to comply with or conform to any valid order or direction of any board, tribunal or administrative agency which affects any of the provisions of the Contract.

XVI ALLOCATION OF CAPACITY

- <u>Requests for Transportation Service:</u> A potential shipper may request firm transportation service on Union's system at any time. Any request for firm M12 transportation service must include: potential shipper's legal name, Receipt Point(s), Delivery Point(s), Commencement Date, Initial Term, Contract Demand and proposed payment. This is applicable for M12 service requests for firm transportation service with minimum terms of ten (10) years where Expansion Facilities are required or a minimum term of five (5) years for use of existing capacity.
- 2. <u>Expansion Facilities:</u> If requests for firm transportation services cannot be met through existing capacity such that the only way to satisfy the requests for transportation service would require the construction of Expansion Facilities which create new capacity, Union shall allocate any such new capacity by open season, subject to the terms of the open season, and these General Terms and Conditions.

- 3. <u>Open Seasons:</u> If requests for long-term firm transportation service can be met through existing facilities upon which long-term capacity is becoming available, Union shall allocate such long-term capacity by open season, subject to the terms of the open season, and these General Terms and Conditions. "Long-term", for the purposes of this Article XVI, means, in the case of a transportation service, a service that has a term of one year or greater.
- 4. <u>Awarding Open Season Capacity:</u> Capacity requests received during an open season shall be awarded starting with those bids with the highest economic value. If the economic values of two or more independent bids are equal, then service shall be allocated on a pro-rata basis. The economic value shall be based on the net present value which shall be calculated based on the proposed per- unit rate and the proposed term of the contract and without regard to the proposed Contract Demand ("NPV").
- 5. <u>Available Capacity Previously Offered in Open Season:</u> Union may at any time allocate capacity to respond to any M12 transportation service request through an open season. If a potential shipper requests M12 transportation service that can be provided through Available Capacity that was previously offered by Union in an open season but was not awarded, then:
 - a. Any such request must conform to the requirements of Section 1 of this Article XVI;
 - b. Union shall allocate capacity to serve such request pursuant to this Section 5, and subject to these General Terms and Conditions and Union's standard form M12 transportation contract;
 - c. Union may reject a request for M12 transportation service for any of the following reasons:
 - i) if there is insufficient Available Capacity to fully meet the request, but if that is the only reason for rejecting the request for service, Union must offer to supply the Available Capacity to the potential shipper;
 - ii) if the proposed monthly payment is less than Union's Monthly demand charge plus fuel requirements for the applicable service;
 - iii) if prior to Union accepting the request for transportation service Union receives a request for transportation service from one or more other potential shippers and there is, as a result, insufficient Available Capacity to service all the requests for service, in which case Union shall follow the procedure in Section 5 d hereof; -
 - iv) if Union does not provide the type of transportation service requested; or
 - v) if all of the conditions precedent specified in Article XXI Sections 1 and 2 herein have not been satisfied or waived.
 - d. Union will advise the potential shipper in writing whether Union accepts or rejects the request for service, subject to Article XVI 5 c, within 5 calendar days of receiving a request for M12 transportation service. If Union rejects a request for service, Union shall inform the potential shipper of the reasons why its request is being rejected; and
 - e. If Union has insufficient Available Capacity to service all pending requests for transportation service Union may:
 - i) Reject all the pending requests for transportation service and conduct an open season; or
 - ii) Union shall inform all the potential shippers who have submitted a pending request for transportation service that it does not have sufficient capacity to service all pending requests for service, and Union shall provide all such potential shippers with an equal opportunity to submit a revised request for service. Union shall then allocate the Available Capacity to the request for transportation service with the highest economic value to Union. If the economic values of two or more requests are equal, then service shall be allocated on a pro-rata basis. The economic value of any request shall be based on the NPV.

XVII. <u>RENEWALS</u>

Contracts with an Initial Term of five (5) years or greater will continue in full force and effect beyond the Initial Term, automatically renewing for a period of one (1) year, and every one (1) year thereafter. Shipper may reduce the Contract Demand or terminate the Contract with notice in writing by Shipper at least two (2) years prior to the expiration thereof.

XVIII. <u>SERVICE CURTAILMENT</u>

1. <u>Right to Curtail:</u> Union shall have the right to curtail or not to schedule part or all of Transportation Services, in whole or in part, on all or a portion of its pipeline system at any time for reasons of Force Majeure or when, in Union sole discretion, acting reasonably, capacity or operating conditions so require or it is desirable or necessary to make modifications, repairs or operating changes to its pipeline system. Union shall provide Shipper such notice of such curtailment as is reasonable under the circumstances. If due to any cause whatsoever Union is unable to receive or deliver the quantities of Gas which Shipper has requested, then Union shall order curtailment by all Shippers affected and to the extent necessary to remove the effect of the disability. Union has a priority of service policy to determine the order of service curtailment. In order to place services on the priority of service list, Union considers the following business principles: appropriate level of access to core services, customer commitment, encouraging appropriate contracting, materiality, price and term, and promoting and enabling in-franchise consumption.

The Priority ranking for all services utilizing Union Gas' storage, transmission and distribution system as applied to both infranchise and ex-franchise services are as follows; with number 1 having the highest priority and the last interrupted.

- 1. Firm In-franchise Transportation and Distribution services and firm Ex-franchise services (Note 1)
- 2. In-franchise Interruptible Distribution services
- 3. C1/M12 IT Transport and IT Exchanges with Take or Pay rates
- 4. Balancing (Hub Activity) < = 100 GJ/d; Balancing (Direct Purchase) < = 500 GJ/d; In-franchise distribution authorized overrun (Note 3)
- 5. C1/M12 IT Transport and IT Exchanges at premium rates
- 6. C1/M12 Overrun < = 20% of CD (Note 4)
- 7. Balancing (Direct Purchase) > 500 GJ/d
- 8. Balancing (Hub Activity) > 100 GJ/d; C1/M12 IT Transport and IT Exchanges
- 9. C1/M12 Overrun > 20% of CD
- 10. C1/M12 IT Transport and IT Exchanges at a discount
- 11. Late Nominations
 - Notes:
 - 1. Nominated services must be nominated on the NAESB Timely Nomination Cycle otherwise they are considered to be late nomination and are therefore interruptible.
 - 2. Higher value or more reliable IT is contemplated in the service and contract, when purchase at market competitive prices.
 - 3. Captures the majority of customers that use Direct Purchase balancing transactions.
 - 4. Captures the majority of customers that use overrun.
- 2. <u>Capacity Procedures:</u> Union reserves the right to change its procedures for sharing interruptible capacity and will provide Shipper with two (2) months prior notice of any such change.
- 3. <u>Maintenance:</u> Union's facilities from time to time may require maintenance or construction. If such maintenance or construction is required, and in Union's sole opinion, acting reasonably, such maintenance or construction may impact Union's ability to meet Shipper's requirements, Union shall provide at least ten (10) days notice to Shipper, except in the case of an emergency. In the event the maintenance impacts Union's ability to meet Shipper's requirements, Union be leable for any damages and shall not be deemed in breach of the Contract. To the extent that Union's ability to accept and/or deliver Shipper's gas is impaired, the Monthly demand charge shall be reduced in accordance with Article XI Section 8 and available capacity allocated in accordance with Article XI Section 9 herein.

Union shall use reasonable efforts to determine a mutually acceptable period during which such maintenance or construction will occur and also to limit the extent and duration of any impairments. Union will endeavour to schedule and complete the maintenance and construction, which would normally be expected to impact on Union's ability to meet Shipper's requirements, during the period from April 1 through to November 1.

XIX. SHIPPER'S REPRESENTATIONS AND WARRANTIES

- 1. <u>Shipper's Warranty:</u> Shipper warrants that it will, if required, maintain, or have maintained on its behalf, all external approvals including the governmental, regulatory, import/export permits and other approvals or authorizations that are required from any federal, state or provincial authorities for the gas quantities to be handled under the Contract. Shipper further warrants that it shall maintain in effect the Facilitating Agreements.
- 2. <u>Financial Representations:</u> Shipper represents and warrants that the financial assurances (including the Initial Financial Assurances and Security) (if any) shall remain in place throughout the term hereof, unless Shipper and Union agree otherwise. Shipper shall notify Union in the event of any change to the financial assurances throughout the term hereof. Should Union have reasonable grounds to believe that Shipper will not be able to perform or continue to perform any of its obligations under the Contract as a result of one of the following events ("Material Event");
 - a. Shipper is in default, which default has not been remedied, of the Contract or is in default of any other material contract with Union or another party; or,
 - b. Shipper's corporate or debt rating falls below investment grade according to at least one nationally recognized rating agency; or,
 - c. Shipper ceases to be rated by a nationally recognized agency; or,
 - d. Shipper has exceeded credit available as determined by Union from time to time,

then Shipper shall within fourteen (14) days of receipt of written notice by Union, obtain and provide to Union a letter of credit or other security in the form and amount reasonably required by Union (the "Security"). The Security plus the Initial Financial Assurances shall not exceed twelve (12) months of Monthly demand charges (in accordance with Article IX herein) multiplied by Contract Demand. In the event that Shipper does not provide to Union such Security within such fourteen (14) day period, Union may deem a default under the Default and Termination provisions of Article XII herein.

In the event that Shipper in good faith, reasonably believes that it should be entitled to reduce the amount of or value of the Security previously provided, it may request such a reduction from Union and to the extent that the Material Event has been mitigated or eliminated, Union shall return all or a portion of the Security to Shipper within fourteen (14) Business Days after receipt of the request.

XX. MISCELLANEOUS PROVISIONS

- 1. <u>Permanent Assignment:</u> Shipper may assign the Contract to a third party ("Assignee"), up to the Contract Demand, (the "Capacity Assigned"). Such assignment shall require the prior written consent of Union and release of obligations by Union for the Capacity Assigned from the date of assignment. Such consent and release shall not be unreasonably withheld and shall be conditional upon the Assignee providing, amongst other things, financial assurances as per Article XXI herein. Any such assignment will be for the full rights, obligations and remaining term of the Contract as relates to the Capacity Assigned.
- 2. <u>Temporary Assignment:</u> Shipper may, upon notice to Union, assign all or a part of its service entitlement under the Contract (the "Assigned Quantity") and the corresponding rights and obligations to an Assignee on a temporary basis for not less than one calendar month. Such assignment shall not be unreasonably withheld and shall be conditional upon the Assignee executing the Facilitating Agreement as per Article XXI herein. Notwithstanding such assignment, Shipper shall remain obligated to Union to perform and observe the covenants and obligations contained herein in regard to the Assignee fails to do so.
- 3. <u>Title to Gas:</u> Shipper represents and warrants to Union that Shipper shall have good and marketable title to, or legal authority to deliver to Union, all gas delivered to Union hereunder. Furthermore, Shipper hereby agrees to indemnify and save Union harmless from all suits, actions, debts, accounts, damages, costs, losses and expenses arising from or out of claims of any or all third parties to such gas or on account of Taxes, or other charges thereon.

XXI. PRECONDITIONS TO TRANSPORTATION SERVICES

- 1. <u>Union Conditions:</u> The obligations of Union to provide Transportation Services hereunder are subject to the following conditions precedent, which are for the sole benefit of Union and which may be waived or extended in whole or in part in the manner provided in the Contract:
 - a. Union shall have obtained, in form and substance satisfactory to Union, and all conditions shall have been satisfied under, all governmental, regulatory and other third party approvals, consents, orders and authorizations, that are required to provide the Transportation Services; and,
 - b. Union shall have obtained all internal approvals that are necessary or appropriate to provide the transportation Services; and,
 - c. Union shall have received from Shipper the requisite financial assurances reasonably necessary to ensure Shipper's ability to honour the provisions of the Contract (the "Initial Financial Assurances"). The Initial Financial Assurances, if required, will be as determined solely by Union; and,
 - d. Shipper and Union shall have entered into the Interruptible Service HUB Contract or equivalent (the "Facilitating Agreement") with Union.
- 2. <u>Shipper Conditions:</u> The obligations of Shipper hereunder are subject to the following conditions precedent, which are for the sole benefit of Shipper and which may be waived or extended in whole or in part in the manner provided in the Contract:
 - a. Shipper shall, as required, have entered into the necessary contracts with Union and/or others to facilitate the Transportation Services contemplated herein, including contracts for upstream and downstream transportation, and shall specifically have an executed and valid Facilitating Agreement; and shall, as required, have entered into the necessary contracts to purchase the gas quantities handled under the Contract; and,
 - b. Shipper shall have obtained, in form and substance satisfactory to Shipper, and all conditions shall have been satisfied under, all governmental, regulatory and other third party approvals, consents, orders and authorizations, that are required from federal, state, or provincial authorities for the gas quantities handled under the Contract; and,
 - c. Shipper shall have obtained all internal approvals that are necessary or appropriate for the Shipper to execute the Contract.
- 3. <u>Satisfaction of Conditions:</u> Union and Shipper shall each use due diligence and reasonable efforts to satisfy and fulfil the conditions precedent specified in this Article XXI Section 1 a, c, and d and Section 2 a and b. Each party shall notify the other forthwith in writing of the satisfaction or waiver of each condition precedent for such party's benefit. If a party concludes that it will not be able to satisfy a condition precedent that is for its benefit, such party may, upon written notice to the other party, terminate the Contract and upon the giving of such notice, the Contract shall be of no further force and effect and each of the parties shall be released from all further obligations thereunder.
- 4. <u>Non-Satisfaction of Conditions:</u> If any of the conditions precedent in this Article XXI Section 1 c or Section 2 are not satisfied or waived by the party entitled to the benefit of that condition by the Conditions Date as such term is defined in the Contract, then either party may, upon written notice to the other party, terminate the Contract and upon the giving of such notice, the Contract shall be of no further force and effect and each of the parties shall be released from all further obligations hereunder, provided that any rights or remedies that a party may have for breaches of the Contract prior to such termination and any liability a party may have incurred before such termination shall not thereby be released.

SCHEDULE "B"

UNION SOUTH - RATE M12 NOMINATIONS

a) For Services provided either under this rate schedule or referenced to this rate schedule:

i) For Services required on any day Shipper shall provide Union with details regarding the quantity it desires to be handled at the applicable Receipt Point(s) and/or Delivery Point(s), and such additional information as Union determines to be necessary (a "Nomination").

ii) All Nominations shall be submitted by electronic means via *Unionline*. Union, in its sole discretion, may amend or modify the nominating procedures or *Unionline* at any time. Nominations shall be submitted so as to be received by Union in accordance with timelines established by Union, which reflect the NAESB standard nomination cycles. Union will accept all Nominations on each of the nomination cycles. Nominations made after the applicable deadline shall not be accepted except at the sole discretion of Union. The nomination cycle timelines are posted on Union's website and the nomination deadlines are provided in *Unionline*.

iii) For customers electing firm all day transportation service, nominations shall be provided to Union's Gas Management Services as outlined in the F24 –T Agreement.

b) Union shall determine whether or not all or any portion of the Nomination will be accepted. In the event Union determines that it will not accept such Nomination, Union shall advise Shipper of the reduced quantity (the "Quantity Available") for Services at the applicable points as outlined in each nomination cycle. After receiving such advice from Union but no later than one half hour after the Quantities Available deadline as outlined in each nomination cycle, Shipper shall provide a "Revised Nomination" to Union which shall be no greater than the Quantity Available. If such Revised Nomination is not provided within the time allowed as required above or such Revised Nomination is greater than the Quantity Available, then the Revised Nomination shall be deemed to be the Quantity Available. If the Revised Nomination (delivered within the time allowed as required above) is less than the Quantity Available, then such lesser amount shall be the Revised Nomination.

c) That portion of a Shipper's Nomination or Revised Nomination, as set out in (a) and (b), above, which Union shall accept for Services hereunder, shall be known as Shipper's "Authorized Quantity".

d) If on any day the actual quantities handled by Union, for each of the Services authorized, exceed Shipper's Authorized Quantity, and such excess was caused by either Shipper's incorrect nomination or by its delivering or receiving too much gas, then the amount by which the actual quantities handled for each of the Services exceed Shipper's Authorized Quantity, such excess shall be deemed "Unauthorized Overrun".

e) The daily quantity of gas nominated by Shipper will be delivered by Shipper at rates of flow that are as nearly constant as possible, however, Union shall use reasonable efforts to take receipt of gas on any day at an hourly rate of flow up to one twentieth (1/20) of the quantity received for that day. Union shall have the right to limit Services when on any day the cumulative hourly imbalance between receipts and deliveries exceeds one twentieth (1/20) of the quantity handled for that day, for each applicable Service.

f) A nomination for a daily quantity of gas on any day shall remain in effect and apply to subsequent days unless and until Union receives a new nomination from Shipper or unless Union gives Shipper written notice that it is not acceptable in accordance with either (a) or (b) of this schedule.

g) Except for periods of gas or quantity balancing as provided in the Contract, nominations by Shipper for deliveries to Union and redeliveries by Union shall be the same delivery of gas by Union either to Shipper or a Shipper's Account with Union.

SCHEDULE "B 2010"

UNION SOUTH - RATE M12 NOMINATIONS

- 1. For Transportation Services required on any Day under the Contract, Shipper shall provide Union with details regarding the quantity of Gas it desires to be handled at the applicable Receipt Point(s) and/or Delivery Point(s), and such additional information as Union determines to be necessary (a "Nomination").
- 2. All Nominations shall be submitted by electronic means via Unionline. Union, in its sole discretion, may amend or modify the nominating procedures or Unionline at any time. Nominations shall be submitted so as to be received by Union in accordance with timelines established by Union, which reflect the NAESB standard nomination cycles. Union will accept all Nominations on each of the nomination cycles. Nominations made after the applicable deadline shall not be accepted except at the sole discretion of Union. The nomination cycle timelines are posted on Union's website and the nomination deadlines are provided in Unionline.
- 3. Union shall determine whether or not all or any portion of the Nomination will be scheduled at each nomination cycle. With respect to each nomination cycle, in the event Union determines that it will not schedule such Nomination, Union shall advise Shipper of the reduced quantity (the "Quantities Available") for Transportation Services at the applicable points as outlined in each nomination cycle. After receiving such advice from Union, but no later than one half hour after the Quantities Available deadline as outlined in each nomination cycle, Shipper shall provide a revised nomination ("Revised Nomination") to Union which shall be no greater than the Quantity Available. If such Revised Nomination is not provided within the time allowed as required above or such Revised Nomination is greater than the Quantities Available, then the Revised Nomination shall be deemed to be the Quantities Available. If the Revised Nomination (delivered with the time allowed as required above) is less than the Quantity Available, then such lessor amount shall be the Revised Nomination.
- 4. For Shippers electing firm all day transportation service, nominations shall be provided to Union's Gas Management Services as outlined in the F24 T Agreement.
- 5. For Transportation Services requiring Shipper to provide compressor fuel in kind, the nominated fuel requirements will be calculated by rounding to the nearest whole GJ.
- 6. All Timely Nominations shall have rollover options. Specifically, Shippers shall have the ability to nominate for several days, months or years, provided the Nomination start date and end date are both within the term of the Transportation Agreement.
- 7. Nominations received after the nomination deadline shall, if accepted by Union, be scheduled after Nominations received before the nomination deadline.
- 8. All Services are required to be nominated in whole Gigajoules (GJ).
- 9. To the extent Union is unable to complete a Nomination confirmation due to inaccurate, untimely or incomplete data involving an Interconnecting Pipeline entity, Union shall undertake reasonable efforts to confirm the transaction on a non-discriminatory basis until such time that the transaction is adequately verified by the parties, or until such time that Union determines that the Nomination is invalid at which time the Union shall reject the Nomination.
- 10. That portion of a Shipper's Nomination or Revised Nomination, as set out in paragraphs 1 and 3 above, which Union shall schedule for Transportation Services hereunder, shall be known as Shipper's "Authorized Quantity".
- 11. If on any day the actual quantities handled by Union, for each of the Transportation Services authorized, exceed Shipper's Authorized Quantity, and such excess was caused by either Shipper's incorrect nomination or by its delivering or receiving too much gas, then the amount by which the actual quantities handled for each of the Transportation

SCHEDULE "B 2010"

Services exceed Shipper's Authorized Quantity shall be deemed "Unauthorized Overrun".

- 12. The daily quantity of gas nominated by Shipper will be delivered by Shipper at rates of flow that are as nearly constant as possible, however, Union shall use reasonable efforts to take receipt of gas on any day at an hourly rate of flow up to one twentieth (1/20th) of the quantity received for that day. Union shall have the right to limit Transportation Services when on any day the cumulative hourly imbalance between receipts and deliveries exceeds one twentieth (1/20th) of the quantity handled for that day, for each applicable Transportation Service.
- 13. The parties hereto recognize that with respect to Transportation Services, on any day, receipts of gas by Union and deliveries of gas by Union may not always be exactly equal, but each party shall cooperate with the other in order to balance as nearly as possible the quantities transacted on a daily basis, and any imbalances arising shall be allocated to the Facilitating Agreement and shall be subject to the respective terms and charges contained therein, and shall be resolved in a timely manner.
- 14. Shipper may designate via *Unionline* access request form, a third party as agent for purposes of providing a Nomination, and for giving and receiving notices related to Nominations, and Union shall only accept nominations from the agent. Any such designation, if acceptable to Union, shall be effective following the receipt and processing of the written notice and will remain in effect until revoked in writing by Shipper.

ENBRIDGE GAS INC. Union South M12 Monthly Transportation Fuel Ratios and Fuel Rates Firm or Interruptible Transportation Commodity Effective January 1, 2021

| | VT1 Ea | Easterly VT1 Easterly | | | | |
|-----------|--------------|-----------------------|---------------------------|------------|------------|-----------|
| | Dawn to Park | way (TCPL), | Dawn to Kirkwall, Lisgar, | | | |
| | Parkway | Parkway (EGT) | | Consumers) | M12-X \ | Vesterly |
| | With Dawn C | Compression | With Dawn Compression | | Kirkwall | to Dawn |
| | Fuel Ratio | Fuel Rate | Fuel Ratio | Fuel Rate | Fuel Ratio | Fuel Rate |
| Month | (%) | (\$/GJ) | (%) | (\$/GJ) | (%) | (\$/GJ) |
| April | 0.914 | 0.029 | 0.569 | 0.018 | 0.165 | 0.005 |
| May | 0.650 | 0.021 | 0.388 | 0.012 | 0.165 | 0.005 |
| June | 0.543 | 0.017 | 0.286 | 0.009 | 0.165 | 0.005 |
| July | 0.528 | 0.017 | 0.273 | 0.009 | 0.165 | 0.005 |
| August | 0.420 | 0.013 | 0.166 | 0.005 | 0.165 | 0.005 |
| September | 0.416 | 0.013 | 0.165 | 0.005 | 0.165 | 0.005 |
| October | 0.780 | 0.025 | 0.480 | 0.015 | 0.165 | 0.005 |
| November | 0.930 | 0.029 | 0.650 | 0.021 | 0.165 | 0.005 |
| December | 1.053 | 0.033 | 0.773 | 0.024 | 0.165 | 0.005 |
| January | 1.212 | 0.038 | 0.917 | 0.029 | 0.165 | 0.005 |
| February | 1.151 | 0.036 | 0.864 | 0.027 | 0.165 | 0.005 |
| March | 1.075 | 0.034 | 0.773 | 0.024 | 0.165 | 0.005 |

| M12-X | | 2-X Easterly M12-X Easterly | | Easterly | | | |
|-----------|-----------------------------|-----------------------------|---------------------|-----------|---------------------------|-----------|--|
| | Kirkwall to Parkway (TCPL), | | Kirkwall to Lisgar, | | M12-X Westerly | | |
| | Parkway | / (EGT) | Parkway (Consumers) | | Parkway to Kirkwall, Dawn | | |
| | Fuel Ratio | Fuel Rate | Fuel Ratio | Fuel Rate | Fuel Ratio | Fuel Rate | |
| Month | (%) | (\$/GJ) | (%) | (\$/GJ) | (%) | (\$/GJ) | |
| April | 0.509 | 0.016 | 0.165 | 0.005 | 0.312 | 0.010 | |
| May | 0.426 | 0.013 | 0.165 | 0.005 | 0.312 | 0.010 | |
| June | 0.421 | 0.013 | 0.165 | 0.005 | 0.312 | 0.010 | |
| July | 0.419 | 0.013 | 0.165 | 0.005 | 0.312 | 0.010 | |
| August | 0.419 | 0.013 | 0.165 | 0.005 | 0.312 | 0.010 | |
| September | 0.415 | 0.013 | 0.165 | 0.005 | 0.312 | 0.010 | |
| October | 0.464 | 0.015 | 0.165 | 0.005 | 0.312 | 0.010 | |
| November | 0.444 | 0.014 | 0.165 | 0.005 | 0.165 | 0.005 | |
| December | 0.445 | 0.014 | 0.165 | 0.005 | 0.165 | 0.005 | |
| January | 0.460 | 0.015 | 0.165 | 0.005 | 0.165 | 0.005 | |
| February | 0.451 | 0.014 | 0.165 | 0.005 | 0.165 | 0.005 | |
| March | 0.466 | 0.015 | 0.165 | 0.005 | 0.165 | 0.005 | |

ENBRIDGE GAS INC. Union South M12 Monthly Transportation Authorized Overrun Fuel Ratios and Fuel Rates Firm or Interruptible Transportation Commodity Effective January 1, 2021

| | VT1 Ea | asterly | VT1 Easterly | | | |
|-----------|--------------|-------------|---------------------------|-----------|------------|-----------|
| | Dawn to Park | way (TCPL), | Dawn to Kirkwall, Lisgar, | | | |
| | Parkway | y (EGT) | Parkway (Consumers) | | M12-X V | Vesterly |
| | With Dawn C | Compression | With Dawn Compression | | Kirkwall | to Dawn |
| | Fuel Ratio | Fuel Rate | Fuel Ratio | Fuel Rate | Fuel Ratio | Fuel Rate |
| Month | (%) | (\$/GJ) | (%) | (\$/GJ) | (%) | (\$/GJ) |
| April | 1.559 | 0.170 | 1.215 | 0.159 | 0.810 | 0.175 |
| May | 1.296 | 0.161 | 1.034 | 0.153 | 0.810 | 0.175 |
| June | 1.189 | 0.158 | 0.932 | 0.150 | 0.810 | 0.175 |
| July | 1.173 | 0.158 | 0.919 | 0.150 | 0.810 | 0.175 |
| August | 1.066 | 0.154 | 0.811 | 0.146 | 0.810 | 0.175 |
| September | 1.062 | 0.154 | 0.811 | 0.146 | 0.810 | 0.175 |
| October | 1.426 | 0.166 | 1.126 | 0.156 | 0.810 | 0.175 |
| November | 1.575 | 0.170 | 1.296 | 0.161 | 0.810 | 0.175 |
| December | 1.698 | 0.174 | 1.418 | 0.165 | 0.810 | 0.175 |
| January | 1.858 | 0.179 | 1.563 | 0.170 | 0.810 | 0.175 |
| February | 1.797 | 0.177 | 1.510 | 0.168 | 0.810 | 0.175 |
| March | 1.720 | 0.175 | 1.419 | 0.165 | 0.810 | 0.175 |

| | M12-X Easterly | | M12-X Easterly | | | | |
|-----------|-----------------------------|-----------|---------------------|------------|---------------------------|-----------|--|
| | Kirkwall to Parkway (TCPL), | | Kirkwall to Lisgar, | | M12-X Westerly | | |
| | Parkway | (EGT) | Parkway (0 | Consumers) | Parkway to Kirkwall, Dawn | | |
| | Fuel Ratio | Fuel Rate | Fuel Ratio | Fuel Rate | Fuel Ratio | Fuel Rate | |
| Month | (%) | (\$/GJ) | (%) | (\$/GJ) | (%) | (\$/GJ) | |
| April | 1.155 | 0.185 | 0.810 | 0.175 | 0.958 | 0.179 | |
| May | 1.072 | 0.183 | 0.810 | 0.175 | 0.958 | 0.179 | |
| June | 1.067 | 0.183 | 0.810 | 0.175 | 0.958 | 0.179 | |
| July | 1.065 | 0.183 | 0.810 | 0.175 | 0.958 | 0.179 | |
| August | 1.065 | 0.183 | 0.810 | 0.175 | 0.958 | 0.179 | |
| September | 1.061 | 0.182 | 0.810 | 0.175 | 0.958 | 0.179 | |
| October | 1.110 | 0.184 | 0.810 | 0.175 | 0.958 | 0.179 | |
| November | 1.090 | 0.183 | 0.810 | 0.175 | 0.810 | 0.175 | |
| December | 1.090 | 0.183 | 0.810 | 0.175 | 0.810 | 0.175 | |
| January | 1.105 | 0.184 | 0.810 | 0.175 | 0.810 | 0.175 | |
| February | 1.097 | 0.184 | 0.810 | 0.175 | 0.810 | 0.175 | |
| March | 1.112 | 0.184 | 0.810 | 0.175 | 0.810 | 0.175 | |

UNION SOUTH - RATE M12 RECEIPT AND DELIVERY POINTS AND PRESSURES

1. Receipt and Delivery Points:

The following defines each Receipt Point and/or Delivery Point, as indicated (R= Receipt Point; D= Delivery Point)

| R,D | <u>DAWN (FACILITIES):</u> | Union's Compressor Station site situated in the northwest corner of Lot Twenty-Five (25), Concession II, in the Township of Dawn-Euphemia, in the County of Lambton. This point is applicable for quantities of gas that have been previously transported or stored under other contracts that Shipper may have in place with Union. |
|-----|------------------------------|--|
| R | DAWN (TCPL): | At the junction of Union's and TCPL's facilities, at or adjacent to Dawn (Facilities). |
| R | DAWN (TECUMSEH): | At the junction of Union's and Enbridge Gas Inc.'s (Enbridge) Tecumseh Gas Storage's facilities, at or adjacent to Dawn (Facilities). |
| R | <u>DAWN (TSLE):</u> | At the junction of Union's and Enbridge's NPS 16 Tecumseh Sombra Line Extension facilities; at or adjacent to Dawn (Facilities). |
| R | DAWN (VECTOR): | At the junction of Union's and Vector Pipeline Limited Partnership ("Vector") facilities, at or adjacent to Dawn (Facilities). |
| R,D | <u>PARKWAY (TCPL):</u> | At the junction of Union's and TCPL's facilities, at or adjacent to Union's facilities situated in the Part Lot 9 and Part Lot 10, Concession IX, New Survey, Town of Milton, Regional Municipality of Halton (now part of City of Mississauga). |
| R,D | <u>KIRKWALL:</u> | At the junction of Union's and TCPL's facilities at or adjacent to Union's facilities situated in Part Lot Twenty-Five (25), Concession 7, Town of Flamborough. |
| D | <u>Parkway (Consumers)</u> : | At the junction of Union's and Enbridge's facilities, at or adjacent to Union's facilities situated in Part Lot 9 and Part Lot 10, Concession IX, New Survey, Town of Milton, Regional Municipality of Halton (now part of City of Mississauga). |
| D | <u>PARKWAY (EGT)</u> : | At the junction of Union's and Enbridge's facilities, at or adjacent to Union's facilities situated in Part Lot 9 and Part Lot 10, Concession IX, New Survey, Town of Milton, Regional Municipality of Halton (now part of City of Mississauga). |
| D | LISGAR: | At the junction of the facilities of Union and Enbridge situated at 6620 Winston Churchill Boulevard, City of Mississauga. |

2. Receipt and Delivery Pressures:

(a) All Gas tendered by or on behalf of Shipper to Union shall be tendered at the Receipt Point(s) at Union's prevailing pressure at that Receipt Point, or at such pressure as per operating agreements between Union and the applicable Interconnecting Pipeline as amended or restated from time to time.

(b) All Gas tendered by or on behalf of Union to Shipper shall be tendered at the Delivery Point(s) at Union's prevailing pressure at that Delivery Point or at such pressure as per agreements between Union and the applicable Interconnecting Pipeline as amended or restated from time to time.

(c) Under no circumstances shall Union be obligated to receive or deliver gas hereunder at pressures exceeding the maximum allowable operating pressures prescribed under any applicable governmental regulations; nor shall Union be required to make any physical deliveries or to accept any physical receipts which its existing facilities cannot accommodate.

ENBRIDGE GAS INC. UNION SOUTH TRANSPORTATION OF LOCALLY PRODUCED GAS

(A) Applicability

The charges under this rate schedule shall be applicable to a customer who enters into a contract with Union for gas received at a local production point to be transported to Dawn.

Applicable Points

Dawn as a delivery point: Dawn (Facilities).

(B) Rates

The identified rates (excluding gas supply charges, if applicable) represent maximum prices for service. These rates may change periodically. Multi-year prices may also be negotiated, which may be higher than the identified rates.

Demand Commodity

| | | | Union Supplied Fuel | Shipper Supplied Fuel | | |
|----|---|---------------------------------------|--|------------------------|-----|---------------------------------------|
| | Demand Charge <u>Rate/Month</u> | Commodity Charge <u>Rate/GJ</u> | Fuel and Commodity Charge <u>Rate/GJ</u> | Fuel <u>Ratio %</u> | AND | Commodity Charge <u>Rate/GJ</u> |
| 1. | Monthly fixed charge per Customer Station \$997.17 | | | | | |
| 2. | Transmission Commodity Charge | \$0.036 | | | | |
| 3. | Delivery Commodity Charge | | \$0.005 | 0.165% | | |
| 4. | Facility Carbon Charge (in addition to the Delivery Commodity Charge) |) | \$0.002 | | | \$0.002 |

These charges are in addition to the transportation, storage and/or balancing charges which shall be paid for under Rate M12 or Rate C1, or other services that may be negotiated.

5. Overrun Services

Authorized Overrun

Authorized overrun will be payable on all quantities transported in excess of Union's obligation on any day. The overrun charges payable will be calculated at the identified authorized overrun charge plus the facility carbon charge. Overrun will be authorized at Union's sole discretion.

| | Union Supplied Fuel | Shipper Supplied | | ed Fuel | |
|--|--|------------------------|------------|---------------------------------------|--|
| | Fuel and Commodity Charge <u>Rate/GJ</u> | Fuel <u>Ratio %</u> | <u>AND</u> | Commodity Charge <u>Rate/GJ</u> | |
| Authorized Overrun Charge Facility Carbon Charge (in addition to the Authorized Overrun Charge) | \$0.125 \$0.002 | 0.165% | | \$0.120 \$0.002 | |

Unauthorized Overrun

Authorized Overrun rates payable on all volumes up to 2% in excess of Union's contractual obligation.

The Unauthorized Overrun rate during the November 1 to April 15 period will be \$50 per GJ for all usage on any day in excess of 102% of Union's contractual obligation. The Unauthorized Overrun rate during the April 16 to October 31 period will be \$9.373 per GJ for all usage on any day in excess of 102% of Union's contractual obligation.

(C) Terms of Service

The General Terms & Conditions applicable to this rate schedule shall be in accordance with the attached Schedule "A 2013" for contracts in effect on or after January 1, 2013.

Effective January 1, 2021 Implemented January 1, 2021 O.E.B. Order # EB-2020-0095

Supersedes EB-2020-0195 Rate Schedule effective October 1, 2020.

UNION SOUTH - RATE M13 GENERAL TERMS & CONDITIONS

I. DEFINITIONS

Except where the context expressly requires or states another meaning, the following terms, when used in these General Terms & Conditions and in any contract into which these General Terms & Conditions are incorporated, shall be construed to have the following meanings:

"Aid to Construction" shall include any and all costs, expenses, amounts, damages, obligations, or other liabilities (whether of a capital or operating nature, and whether incurred before or after the date of the Contract) actually paid by Union (including amounts paid to affiliates for services rendered in accordance with the Affiliate Relationships Code as established by the OEB) in connection with or in respect of satisfying the conditions precedent set out in Article XXI herein (including without limitation the cost of construction, installation and connection of any required meter station as described in Article IX, Section 6, the obtaining of all governmental, regulatory and other third party approvals, and the obtaining of rights of way) whether resulting from Union's negligence or not, except for any costs that have arisen from the gross negligence, fraud, or wilful misconduct of Union;

"Average Local Producer Heat" ("ALPH") shall mean the heat content value as set by Union, and shall be determined by volumetrically averaging the gross heat content of all produced gas delivered to the Union system by Ontario Local Producers. The ALPH shall be expressed in GJ/10³m³ and may be adjusted from time to time by Union;

"Business Day" shall mean any day, other than Saturday, Sunday or any days on which national banks in the Province of Ontario are authorized to close;

"Contract" shall refer to the Contract to which these General Terms & Conditions shall apply, and into which they are incorporated;

"Contract Year" shall mean a period of three hundred and sixty-five (365) consecutive days; provided however, that any such period which contains a date of February 29 shall consist of three hundred and sixty-six (366) consecutive days, commencing on November 1 of each year; except for the first Contract Year which shall commence on the Commencement Date and end on the first October 31 that follows such date;

"cricondentherm hydrocarbon dewpoint" shall mean the highest hydrocarbon dewpoint temperature on the phase envelope;

"cubic metre" shall mean the volume of gas which occupies one cubic metre when such gas is at a temperature of 15 degrees Celsius, and at a pressure of 101.325 kilopascals absolute;

"**Dawn Quantity**" shall mean the total daily quantity of gas in GJ delivered at Dawn (Facilities), which is equal to the total energy of all gas supplied daily to Union at the Receipt Point(s). The Dawn Quantity shall be calculated utilizing the following factor equation: Dawn Quantity = Produced Volume x ALPH;

"Day" shall mean a period of twenty-four (24) consecutive hours beginning at 10:00 a.m. Eastern Clock Time. The reference date for any Day shall be the calendar date upon which the twenty-four (24) hour period shall commence;

"Delivery Point" shall mean the point where Union shall deliver the Dawn Quantity and/or Market Quantity to Shipper and as further defined in Schedule 1 of the Contract;

"Distribution Demand" shall mean the varying demand for the supply of gas, as determined by Union, on Union's pipeline and distribution system for users of gas who are supplied or delivered gas by Union's pipeline and distribution system;

"Eastern Clock Time" shall mean the local clock time in the Eastern Time Zone on any Day;

"firm" shall mean service not subject to curtailment or interruption except under Articles XI, XII and XVIII herein;

"Firm Daily Variability Demand" shall mean the established quantity set forth in Schedule 2 of the Contract, which is the

permitted difference between the Dawn Quantity and the Market Quantity;

"gas" shall mean gas as defined in the <u>Ontario Energy Board Act, 1998</u>, S.O. 1998, c.15, Sch. B, as amended, supplemented or re-enacted from time to time;

"gross heating value" shall mean the total heat expressed in megajoules per cubic metre (MJ/m³) produced by the complete combustion at constant pressure of one (1) cubic metre of gas with air, with the gas free of water vapour and the temperature of the gas, air and products of combustion at standard temperature and all water formed by the combustion reaction condensed to the liquid state;

"hydrocarbon dewpoint" shall mean temperature at a specific pressure where hydrocarbon vapour condensation begins;

"Interruptible Service HUB Contract" shall mean a contract between Shipper and Union under which Union provides interruptible HUB service;

"Interconnecting Pipeline" shall mean a pipeline that directly connects to the Union pipeline and distribution system;

"joule" (J) shall mean the work done when the point of application of a force of one (1) newton is displaced a distance of one (1) metre in the direction of the force. The term "megajoule" (MJ) shall mean 1,000,000 joules. The term "gigajoule" (GJ) shall mean 1,000,000,000 joules;

"m³" shall mean cubic metre of gas and "10³m³" shall mean 1,000 cubic metres of gas;

"MAOP" shall mean the maximum allowable operating pressure of Union's pipeline and distribution system and as further defined in Schedule 1 of the Contract;

"Market Quantity" shall mean the daily quantity in GJ nominated for Name Change Service that Day by Shipper at Dawn (Facilities);

"Maximum Daily Quantity" shall mean the maximum quantity of gas Shipper may deliver to Union at a Receipt Point on any Day, as further defined in Schedule 1;

"Month" shall mean the period beginning at 10:00 a.m. Eastern Clock Time on the first day of a calendar month and ending at 10:00 a.m. Eastern Clock Time on the first day of the following calendar month;

"Name Change Service" shall mean an interruptible administrative service whereby Union acknowledges for Shipper a change in title of a gas quantity from Shipper to a third party at the Delivery Point;

"OEB" means the Ontario Energy Board;

"pascal" "(Pa)" shall mean the pressure produced when a force of one (1) newton is applied to an area of one (1) square metre. The term "kilopascal" "(kPa)" shall mean 1,000 pascals;

"Produced Volume" shall mean the aggregate of all actual volumes of gas in 10³m³, delivered by Shipper to Union at all Receipt Points on any Day;

"Producer Balancing Account" shall mean the gas balance held by Union for Shipper, or owed by Shipper to Union, at the Delivery Point. Where the Producer Balancing Account is zero or a positive number, the account is in a credit position, and where the Producer Balancing Account is less than zero, the account is in a debit position;

"Producer Balancing Service" shall mean a Service whereby Union either calculates a credit or debit to the Producer Balancing Account by subtracting the Market Quantity from the Dawn Quantity. Where such amount is greater than zero, Union will credit the Producer Balancing Account, or where such amount is less than zero, Union will debit the Producer Balancing Account. This Service shall be performed on a retroactive basis on the terms and conditions contained in Schedule 2 of the Contract, as may be revised from time to time by Union;

"Receipt Point" shall mean the point(s) where Union shall receive gas from Shipper;

"Sales Agreement" shall mean the Ontario Gas Purchase Agreement(s) entered into between Shipper and Union;

"Shipper" shall have the meaning as defined in the Contract, and shall also include Shipper's agent(s);

"**specific gravity**" shall mean density of the gas divided by density of air, with both at a temperature of 15 degrees Celsius, and at a pressure of 101.325 kilopascals absolute;

"System Capacity" shall mean the volumetric capacity that exists from time to time within Union's pipeline and distribution system which determines Union's ability to accept volumes of gas into Union's pipeline and distribution system hereunder. System Capacity shall be determined by Union and such determination, in addition to the physical characteristics of Union's pipeline and distribution system Distribution Demand, shall also include consideration of Union's local Distribution Demand, Union's total system Distribution Demand, availability of Union's gas storage capacity, and other gas being purchased and/or delivered into Union's pipeline and distribution system;

"Taxes" shall mean any tax (other than tax on income or tax on property), duty, royalty, levy, license, fee or charge not included in the charges and rates as per the applicable rate schedule (including but not limited to charges under any form of cap and trade, carbon tax, or similar system) and that is levied, assessed or made by any governmental authority on the gas itself, or the act, right, or privilege of producing, severing, gathering, storing, transporting, handling, selling or delivering gas under the Contract;

"Union" shall mean Enbridge Gas Inc. operating as Union Gas;

"Wobbe Number" shall mean gross heating value of the gas divided by the square root of its specific gravity.

II. GAS QUALITY

- 1. <u>Natural Gas:</u> The minimum gross heating value of the gas delivered to/by Union hereunder, shall be thirty-six (36) megajoules per cubic metre. The maximum gross heating value of the gas delivered to/by Union hereunder shall be forty point two (40.2) megajoules per cubic metre. The gas to be delivered hereunder to Union may be a commingled supply from Shipper's gas sources of supply. The gas to be delivered by Union may be a commingled supply from Union's sources of gas supply; provided, however, that helium, natural gasoline, butane, propane and other hydrocarbons, except methane, may be removed prior to delivery to Shipper. Further, Union may subject, or permit the subjection of, the gas to compression, dehydration, cooling, cleaning and other processes.
- 2. Freedom from objectionable matter: The gas to be delivered to Union at the Receipt Point(s) hereunder,
 - a. shall be commercially free from bacteria, sand, dust, gums, crude oils, lubricating oils, liquids, chemicals or compounds used in the production, treatment, compression or dehydration of the gas or any other objectionable substance in sufficient quantity so as to render the gas toxic, unmerchantable or cause injury to, or interference with, the proper operation of the lines, regulators, meters or other appliances through which it flows,
 - b. shall not contain more than seven (7) milligrams of hydrogen sulphide per cubic metre of gas, nor more than one hundred (100) milligrams of total sulphur per cubic metre of gas,
 - c. shall not contain more than five (5) milligrams of mercaptan sulphur per cubic metre of gas,
 - d. shall not contain more than two point zero (2.0) molar percent by volume of carbon dioxide in the gas,
 - e. shall not contain more than zero point four (0.4) molar percent by volume of oxygen in the gas,
 - f. shall not contain more than zero point five (0.5) molar percent by volume of carbon monoxide in the gas,
 - g. shall not contain more than four point zero (4.0) molar percent by volume of hydrogen in the gas,
 - h. shall not contain more than sixty-five (65) milligrams of water vapour per cubic metre of gas,
 - i. shall not have a cricondentherm hydrocarbon dewpoint exceeding minus eight (-8) degrees Celsius,

- j. shall have Wobbe Number from forty seven point fifty (47.50) megajoules per cubic metre of gas to fifty one point forty six (51.46) megajoules per cubic metre of gas, maximum of one point five (1.5) mole percent by volume of butane plus (C4+) in the gas, and maximum of four point zero (4.0) mole percent by volume of total inerts in the gas in order to be interchangeable with other Interconnecting Pipeline gas,
- k. shall not exceed forty-three degrees Celsius (43°C), and,
- I. shall not be odourized by Shipper.

3. <u>Non-conforming Gas:</u>

- a. In the event that the quality of the gas does not conform or if Union, acting reasonably, suspects the quality of the gas may not conform to the specifications herein, then Shipper shall, if so directed by Union acting reasonably, forthwith carry out, at Shipper's cost, whatever field testing of the gas quality as may be required to ensure that the quality requirements set out herein are met, and to provide Union with a certified copy of such tests. If Shipper does not carry out such tests forthwith, Union may conduct such test and Shipper shall reimburse Union for all costs incurred by Union for such testing.
- b. If Shipper's gas fails at any time to conform to the requirements of this Article II, Union, in addition to its other remedies, may refuse to accept delivery of gas at the Receipt Points hereunder until such deficiency has been remedied by Shipper. Each Party agrees to notify the other verbally, followed by written notification, of any such deficiency of quality.
- 4. <u>Quality of Gas Received:</u> The quality of the gas to be received by Union at the Receipt Point(s) hereunder is to be of a merchantable quality and in accordance with the quality standards as set out by Union in this Article II, but, Union will use reasonable efforts to accept gas of a quality that may deviate from the quality standards set out therein.
- 5. <u>Quality of Gas at Dawn:</u> The quality of the gas to be delivered to Union at Dawn (Facilities) or the gas to be delivered by Union to Shipper at Dawn (Facilities) hereunder is to be of a merchantable quality and in accordance with the quality standards and measurement standards as set out by Union in this Article II, except that total sulphur limit shall be not more than four hundred and sixty (460) milligrams per cubic metre of gas. In addition to any other right or remedy of a party, each party shall be entitled to refuse to accept delivery of any gas which does not conform to any of the specifications set out in this Article II.

III. <u>MEASUREMENTS</u>

- 1. <u>Service Unit:</u> The unit of the gas delivered to Union shall be a quantity of 10³m³. The unit of gas delivered by Union shall be a megajoule, a gigajoule, a cubic metre (m³) or one thousand cubic metres (10³m³) at Union's discretion.
- 2. <u>Determination of Volume and Energy:</u>
 - a. The volume and energy amounts determined under the Contract shall be determined in accordance with the <u>Electricity and Gas Inspection Act (Canada)</u>, RSC 1985, c E-4- (the "Act") and the <u>Electricity and Gas Inspection</u> <u>Regulations</u>, SOR 86/131 (the "Regulations"), and any documents issued under the authority of the Act and Regulations and any amendments thereto.
 - b. The supercompressibility factor shall be determined in accordance with either the "Manual for Determination of Supercompressibility Factors for Natural Gas" (PAR Project NX-19) published in 1962 or with American Gas Association Transmission Measurement Committee Report No. 8, Nov. 1992, at Union's discretion, all as amended from time to time.
 - c. The volume and/or energy of the gas delivered to/by Union hereunder shall be determined by the measurement equipment designated in Article VII herein.

IV. <u>RECEIPT POINT AND DELIVERY POINT</u>

The point(s) of receipt and point of delivery for all gas to be covered hereunder shall be on the outlet side of the measuring stations located at or near the point or points of connection specified in Schedule 1 of the Contract, where possession of the gas changes from one party to the other.

V. POSSESSION OF AND RESPONSIBILITY FOR GAS

- 1. <u>Possession of Gas:</u> Union accepts no responsibility for any gas prior to such gas being delivered to Union at the Receipt Point or after its delivery by Union at the Delivery Point. As between the parties hereto, Union shall be deemed to be in control and possession of and responsible for all such gas from the time that such gas enters Union's system until such gas is delivered to Shipper.
- Liability: Shipper agrees that Union is not a common carrier and is not an insurer of Shipper's gas, and that Union shall not be liable to Shipper or any third party for loss of gas in Union's possession, except to the extent such loss is caused entirely by Union's negligence or wilful misconduct.

VI. FACILITIES ON SHIPPER'S PROPERTY

- 1. <u>Meter Station:</u> Union shall provide, at the Receipt Point(s), according to the terms hereunder, the meter station required to receive and measure the Produced Volume of gas received by Union from Shipper. Shipper agrees, if requested by Union, to provide Union with sufficient detailed information regarding Shipper's current and expected operations in order to aid Union in Union's design of the meter station.
- 2. <u>Union Obligations:</u> Pursuant to Article VI. Section 1 herein, Union shall purchase, install and maintain, at the Receipt Point(s):
 - a. a meter and any associated recording gauges as are necessary; and,
 - b. a suitable gas odourizing injection facility where Union deems such facility to be necessary.
- 3. <u>Union Equipment:</u> All equipment installed by Union at the Receipt Point(s) shall remain the property of Union at all times, notwithstanding the fact that it may be affixed to Shipper's property. Union shall be entitled to remove said equipment at any time within a period of sixty (60) days from any termination or expiry of the Contract. Shipper shall take all necessary steps to ensure Union may enter onto the Receipt Point(s) to remove such equipment for a period of sixty (60) days after termination or expiry of the Contract or the Sales Agreement.
- 4. <u>Shipper Obligations:</u> Upon Union's request Shipper shall, at Shipper's own cost and expense:
 - a. obtain a registered lease or freehold ownership at the Receipt Point(s) sufficient to provide Union with free uninterrupted access to, from, under and above the Receipt Point(s), for a term (and extended terms) identical to the Contract, plus sixty (60) days, and shall provide Union with a bona fide copy of such lease agreement prior to Union commencing the construction of the meter station;
 - b. furnish, install, set, and maintain suitable pressure and volume control equipment and such additional equipment as required on Shipper's delivery system, to protect against the overpressuring of Union's facilities, and to limit the daily flow of gas to the corresponding Maximum Daily Quantity applicable to the Receipt Point(s);
 - c. supply, install and maintain a gravel or cut stone covering on each Receipt Point and shall maintain such Receipt Point(s) in a safe and workmanlike manner; and,
 - d. install and maintain a fence satisfactory to Union around the perimeter of each Receipt Point which will adequately secure and protect Union's equipment therein.
- 5. <u>Maintenance Costs:</u> Shipper shall within thirty (30) days of the delivery of an invoice by Union, reimburse Union for any actual costs reasonably incurred by Union for any repair, replacement, relocation, or upgrading of any meter station

requested by Shipper, or as required by law, or by duly constituted regulatory body, or through good engineering practice. Union shall be responsible for any costs incurred by Union to correct an error made by Union.

VII. <u>MEASURING EQUIPMENT</u>

- 1. <u>Metering by Union:</u> Union will install and operate meters and related equipment as required and in accordance with the Act and Regulations referenced in Article III herein.
- 2. <u>Metering by Others:</u> In the event that all or any gas received or delivered hereunder is measured by a meter that is owned and operated by an upstream or downstream transporter (the "Transporter") whose facilities may or may not interconnect with Union's, then Union and Shipper agree to accept that metering for the purpose of determining the volume and energy of gas received or delivered on behalf of the Shipper. The standard of measurement and tests for the gas delivered to/by Union pursuant to this Article VII, Section 2 shall be in accordance with the general terms and conditions as incorporated in that Transporter's gas tariff as approved by Transporter's regulatory body.
- 3. <u>Check Measuring Equipment:</u> Shipper may install, maintain and operate, at the Receipt Point, at its own expense, such check measuring equipment as desired, provided that such equipment shall be so installed as not to interfere with the operation of Union's measuring equipment at or near the Receipt Point, and shall be installed, maintained and operated in conformity with the same standards and specifications applicable to Union's metering facilities.
- 4. <u>Calibration and Test of Measuring Equipment:</u> The accuracy of Union's measuring equipment shall be verified by Union at reasonable intervals, and if requested, in the presence of representatives of Shipper, but Union shall not be required to verify the accuracy of such equipment more frequently than once in any thirty (30) day period. In the event either party notifies the other that it desires a special test of any measuring equipment, the parties shall co-operate to secure a prompt verification of the accuracy of such equipment. The expense of any such special test, if called for by Shipper, shall be borne by Shipper if the measuring equipment tested is found to be in error by not more than two per cent (2%). If, upon test, any measuring equipment is found to be in error by not more than two per cent (2%), previous recordings of such equipment shall be considered accurate in computing receipts of gas, but such equipment shall be adjusted at once to record as near to absolute accuracy as possible. If the test conducted shows a percentage of inaccuracy greater than two percent (2%), the financial adjustment, if any, shall be calculated in accordance with the Act and Regulations, as may be amended from time to time and in accordance with any successor statutes and regulations.
- 5. <u>Preservation of Metering Records:</u> Union and Shipper shall each preserve for a period of at least six (6) years all test data, and other relevant records.

VIII. BILLING

- 1. <u>Monthly Billing Date:</u> Union shall render bills on or before the tenth (10th) day of each month for all Services furnished during the preceding Month. Such charges may be based on estimated quantities, if actual quantities are unavailable in time to prepare the billing. Union shall provide, in a succeeding Month's billing, an adjustment based on any difference between actual quantities and estimated quantities, without any interest charge. If presentation of a bill to Shipper is delayed after the tenth (10th) day of the month, then the time of payment shall be extended accordingly, unless Shipper is responsible for such delay.
- 2. <u>Right of Examination:</u> Both Union and Shipper shall have the right to examine at any reasonable time the books, records and charts of the other to the extent necessary to verify the accuracy of any statement, chart or computation made under or pursuant to the provisions of the Contract.
- 3. <u>Amendment of Statements:</u> For the purpose of completing a final determination of the actual quantities of gas handled in any of the Services to Shipper, the parties shall have the right to amend their statement for a period equal to the time during which the companies, that transport the gas contemplated herein for Union and Shipper, retain the right to amend their statements, which period shall not exceed three (3) years from the date of termination of the Contract.

IX. <u>PAYMENTS</u>

- 1. <u>Monthly Payments:</u> Shipper shall pay the invoiced amount directly into Union's bank account as directed on the invoice on or before the twentieth (20th) day of each month. If the payment date is not a Business Day, then payment must be received in Union's account on the first Business Day preceding the twentieth (20th) day of the month.
- 2. <u>Remedies for Non-payment:</u> Should Shipper fail to pay all of the amount of any bill as herein provided when such amount is due,
 - a. Shipper shall pay to Union interest on the unpaid portion of the bill accruing at a rate per annum equal to the minimum commercial lending rate of Union's principal banker in effect from time to time from the due date until the date of payment; and,
 - b. If such failure to pay continues for thirty (30) days after payment is due, Union, in addition to any other remedy it may have under the Contract, may suspend Services until such amount is paid. Notwithstanding such suspension, all demand charges shall continue to accrue hereunder as if such suspension were not in place.

If Shipper in good faith disputes the amount of any such bill or part thereof Shipper shall pay to Union such amounts as it concedes to be correct. At any time thereafter, within twenty (20) days of a demand made by Union, Shipper shall furnish financial assurances satisfactory to Union, guaranteeing payment to Union of the amount ultimately found due upon such bill after a final determination. Such a final determination may be reached either by agreement, arbitration decision or judgement of the courts, as may be the case. Union shall not be entitled to suspend Services because of such non-payment unless and until default occurs in the conditions of such financial assurances or default occurs in payment of any other amount due to Union hereunder.

Notwithstanding the foregoing, Shipper is not relieved from the obligation to continue its deliveries of gas to Union under the terms of any agreement, where Shipper has contracted to deliver specified quantities of gas to Union.

- 3. <u>Billing Adjustments:</u> If it shall be found that at any time or times Shipper has been overcharged or undercharged in any form whatsoever under the provisions of the Contract and Shipper shall have actually paid the bills containing such overcharge or undercharge, Union shall refund the amount of any such overcharge and interest shall accrue from and including the first day of such overcharge as paid to the date of refund and shall be calculated but not compounded at a rate per annum determined each day during the calculation period to be equal to the minimum commercial lending rate of Union's principal banker, and the Shipper shall pay the amount of any such undercharge, but without interest. In the event Union renders a bill to Shipper based upon measurement estimates, the required adjustment to reflect actual measurement shall be made on the bill next following the determination of such actual measurement, without any charge of interest. In the event an error is discovered in the amount billed in any statement rendered by Union, such error shall be adjusted by Union. Such overcharge, undercharge or error shall be adjusted by Union on the bill next following" shall mean a bill rendered at least fourteen (14) days after the day of its determination), provided that claim therefore shall have been made within three (3) years from the date of the incorrect billing. In the event any refund is issued with Shipper's bill, the aforesaid date of refund shall be deemed to be the date of the issue of bill.
- 4. <u>Taxes:</u> In addition to the charges and rates as per the applicable rate schedules and price schedules, Shipper shall pay all Taxes which are imposed currently or subsequent to the execution of the Contract by any legal authority having jurisdiction and any amount in lieu of such Taxes paid or payable by Union.
- 5. Set Off: If either party shall, at any time, be in arrears under any of its payment obligations to the other party under the Contract, then the party not in arrears shall be entitled to reduce the amount payable by it to the other party in arrears under the Contract, or any other contract, by an amount equal to the amount of such arrears or other indebtedness to the other party. In addition to the foregoing remedy, Union may, upon forty-eight (48) hours verbal notice, to be followed by written notice, take possession of any or all of Shipper's gas under the Contract, which shall be deemed to have been assigned to Union, to reduce such arrears or other indebtedness to Union.
- 6. <u>Station and Connection Costs:</u> In the event that a meter station must be constructed and/or installed in order to give effect to the Contract, Shipper agrees to pay Union for a portion, as determined by Union, of Union's actual cost, as hereinafter defined, for constructing and installing such station. Shipper also agrees to pay the actual costs to connect such station to Union's pipeline and distribution system. Union shall advise Shipper as to the need for a meter station and shall provide Shipper with an estimate of the Aid to Construction. Such Aid to Construction shall include the costs of all pipe, fittings and materials, third party labour costs and Union's direct labour, labour saving devices, vehicles and

mobile equipment, but shall exclude the purchase costs of gas pressure control equipment and gas meters installed by Union.

X. <u>ARBITRATION</u>

If and when any dispute, difference or question shall arise between the parties hereto touching the Contract or anything herein contained, or the construction hereof, or the rights, duties or liabilities of the parties in relation to any matter hereunder, the matter in dispute shall be submitted and referred to arbitration within ten (10) days after written request of either party. Upon such request each party shall appoint an arbitrator, and the two so appointed shall appoint a third. A majority decision of the arbitrators shall be final and binding upon both parties. In all other respects the provisions of the <u>Arbitration Act</u>, 1991, or any act passed in amendment thereof or substitution therefore, shall apply to each such submission. Operations under the Contract shall continue, without prejudice, during any such arbitration and the costs attributable to such arbitration shall be shared equally by the parties hereto.

XI. FORCE MAJEURE

- 1. <u>Definition:</u> The term "force majeure" as used herein shall mean acts of God, strikes, lockouts or any other industrial disturbance, acts of the public enemy, sabotage, wars, blockades, insurrections, riots, epidemics, landslides, lightning, earthquakes, fires, storms, floods, washouts, arrests and restraints of governments and people, civil disturbances, explosions, breakage or accident to machinery or lines of pipe, freezing of wells or lines of pipe, inability to obtain materials, supplies, permits or labour, any laws, orders, rules, regulations, acts or restraints of any governmental body or authority (civil or military), any act or omission that is excused by any event or occurrence of the character herein defined as constituting force majeure, any act or omission by parties not controlled by the party having the difficulty and any other similar cases not within the control of the party claiming suspension and which by the exercise of due diligence such party is unable to prevent or overcome.
- 2. <u>Notice:</u> In the event that either the Shipper or Union is rendered unable, in whole or in part, by force majeure, to perform or comply with any obligation or condition of the Contract, such party shall give notice and full particulars of such force majeure in writing delivered by hand, fax or other direct written electronic means to the other party as soon as possible after the occurrence of the cause relied on and subject to the provision of this Article.
- 3. <u>Exclusions:</u> Neither party shall be entitled to the benefit of the provisions of force majeure hereunder if any or all of the following circumstances prevail: the failure resulting in a condition of force majeure was caused by the negligence of the party claiming suspension; the failure was caused by the party claiming suspension where such party failed to remedy the condition by making all reasonable efforts (short of litigation, if such remedy would require litigation); the party claiming suspension failed to resume the performance of such condition obligations with reasonable dispatch; the failure was caused by lack of funds; the party claiming suspension did not, as soon as possible after determining, or within a period within which it should acting reasonably have determined, that the occurrence was in the nature of force majeure and would affect its ability to observe or perform any of its conditions or obligations under the Contract, give to the other party the notice required hereunder.
- 4. <u>Notice of Remedy:</u> The party claiming suspension shall likewise give notice as soon as possible after the force majeure condition is remedied, to the extent that the same has been remedied, and that such party has resumed or is then in a position to resume the performance of the obligations and conditions of the Contract.
- 5. <u>Obligation to Perform:</u> An event of force majeure on Union's system will excuse the failure to deliver gas by Union or the failure to accept gas by Union hereunder, and both parties shall be excused from performance of their obligations hereunder, except for payment obligations, to the extent of and for the duration of the force majeure.
- 6. <u>Upstream or Downstream Force Majeure:</u> An event of force majeure upstream or downstream of Union's system shall not relieve Shipper of any payment obligations.
- 7. <u>Delay of Services:</u> Despite Article XI herein, if Union is prevented, by reason of an event of force majeure on Union's system from delivering gas on the Day or Days upon which Union has accepted gas from Shipper, Union shall thereafter make all reasonable efforts to deliver such quantities as soon as practicable and on such Day or Days as are agreed to

by Shipper and Union. If Union accepts such gas on this basis, Shipper shall not receive any demand charge relief as contemplated under Article XI herein.

8. <u>Firm Daily Variability Demand Charge Relief:</u> Despite Article XI herein, if on any Day Union fails to accept gas from Shipper by reason of an event of force majeure on Union's system and fails to deliver the quantity of gas nominated hereunder by Shipper up to the Firm Daily Variability Demand for that Contract, then for that Day the Monthly charge shall be reduced by an amount equal to the applicable Firm Daily Variability Demand Rate, as defined in this paragraph, multiplied by the difference between the quantity of gas actually delivered by Union during such Day and the quantity of gas which Shipper in good faith nominated on such Day. The term "Firm Daily Variability Demand Rate" shall mean the monthly Firm Daily Variability Demand charge as provided in Schedule 2 of the Contract, divided by the number of days in the month for which such rate is being calculated.

XII. DEFAULT AND TERMINATION

In case of the breach or non-observance or non-performance on the part of either party hereto of any covenant, proviso, condition, restriction or stipulation contained in the Contract (but not including herein failure to take or make delivery in whole or in part of the gas delivered to/by Union hereunder occasioned by any of the reasons provided for in Article XI herein) which has not been waived by the other party, then and in every such case and as often as the same may happen, the non-defaulting party may give written notice to the defaulting party requiring it to remedy such default and in the event of the defaulting party failing to remedy the same within a period of thirty (30) days from receipt of such notice, the non-defaulting party may at its sole option declare the Contract to be terminated and thereupon the Contract shall be terminated and be null and void for all purposes other than and except as to any liability of the parties under the same incurred before and subsisting as of termination. The right hereby conferred upon each party shall be in addition to, and not in derogation of or in substitution for, any other right or remedy which the parties respectively at law or in equity shall or may possess.

In the event that the Contract is terminated pursuant to this Article XII, the parties hereto agree that they shall continue to be bound only by the terms and conditions set forth in the Contract but only for the purpose of determining the actual quantities in Shipper's Producer Balancing Account with such determination being subject to Article X. Such extended period of time shall not exceed one (1) year from the date of termination of the Contract.

XIII. AMENDMENT

Subject to Article XV herein and the ability of Union to amend the applicable rate schedules and price schedules, with the approval of the OEB (if required), no amendment or modification of the Contract shall be effective unless the same shall be in writing and signed by each of the Shipper and Union.

XIV. NON-WAIVER AND FUTURE DEFAULT

No waiver of any provision of the Contract shall be effective unless the same shall be in writing and signed by the party entitled to the benefit of such provision and then such waiver shall be effective only in the specific instance and for the specified purpose for which it was given. No failure on the part of Shipper or Union to exercise, and no course of dealing with respect to, and no delay in exercising, any right, power or remedy under the Contract shall operate as a waiver thereof.

XV. LAWS, REGULATIONS AND ORDERS

The Contract and the respective rights and obligations of the parties hereto are subject to all present and future valid laws, orders, rules and regulations of any competent legislative body, or duly constituted authority now or hereafter having jurisdiction and the Contract shall be varied and amended to comply with or conform to any valid order or direction of any board, tribunal or administrative agency which affects any of the provisions of the Contract.

XVI. <u>RESERVED FOR FUTURE USE</u>

N/A

XVII. <u>RENEWALS</u>

The Contract will continue in full force and effect beyond the Initial Term, automatically renewing for a period of one (1) year, and every one (1) year thereafter, subject to notice in writing by either party of termination at least three (3) months prior to the expiration thereof.

XVIII. SERVICE CURTAILMENT

- 1. <u>Verbal Notice</u>: Excepting instances of emergency, Shipper and Union agree to give at least twenty-four (24) hours verbal notice before a planned curtailment of receipt or delivery, shut-down or start-up.
- 2. <u>Emergency:</u> Shipper shall complete and maintain a plan which depicts all of the Shipper's gas production facilities including all emergency shut off valves and emergency equipment and provide a copy to Union upon Union's request. Shipper shall provide to Union the names and telephone numbers of those persons whom Union may contact in the event of an emergency situation arising within the Shipper's facilities.
- 3. <u>Emergency Notice:</u> In the event that Union is notified by a third party or if Union becomes aware of an emergency situation in which Shipper's gas production site, pipeline or associated equipment is involved, Union shall immediately notify Shipper or Shipper's representative of such emergency condition.
- 4. <u>Right to Modify:</u> Union shall have the right, at all times, to reconstruct or modify Union's pipeline and distribution system and the pressure carried therein, notwithstanding that such reconstruction or modification may reduce the System Capacity available to receive Shipper's gas, or Shipper's ability to deliver gas to Union. Should Union expect any such reconstruction or modification to reduce the delivery or receipt of gas by either party, Union will, where able, provide Shipper with six (6) months' notice or as much notice as is reasonably practical in the circumstances. Union shall use reasonable efforts to assist the Shipper in meeting its Market Quantity in these circumstances.

XIX. SHIPPER'S REPRESENTATIONS AND WARRANTIES

- 1. <u>Shipper's Warranty:</u> Shipper warrants that it will, if required, maintain, or have maintained on its behalf, all external approvals including the governmental, regulatory, import/export permits and other approvals or authorizations that are required from any federal, state or provincial authorities for the gas quantities to be handled under the Contract. Shipper further warrants that it shall maintain in effect the Facilitating Agreements.
- 2. <u>Financial Representations:</u> Shipper represents and warrants that the financial assurances (including the Initial Financial Assurances and Security), if any, shall remain in place throughout the term hereof unless Shipper and Union agree otherwise. Shipper shall notify Union in the event of any change to the financial assurances (including the Initial Financial Assurances and Security), if any, throughout the term hereof. Should Union have reasonable grounds to believe that Shipper will not be able to perform or continue to perform any of its obligations under the Contract for any reason (a "Material Event"), then Shipper shall within fourteen (14) days of receipt of written notice by Union, obtain and provide to Union a letter of credit or other security in the form and amount reasonably required by Union (the "Security"). In the event that Shipper does not provide to Union such Security, Union may deem a default in accordance with the provisions of Article XII herein.

In the event that Shipper in good faith, reasonably believes that it should be entitled to reduce the amount of or value of the Security previously provided, it may request such a reduction from Union and to the extent that the Material Event has been mitigated or eliminated, Union shall return all or a portion of the Security to Shipper within fourteen (14) Business Days after receipt of the request.

3. <u>Licence:</u> Shipper represents and warrants to Union that Shipper possesses a licence to produce gas in the Province of Ontario.

XX. <u>MISCELLANEOUS PROVISIONS</u>

- 1. <u>Assignment:</u> Shipper may assign the Contract to a third party ("Assignee"), up to the Maximum Daily Quantity, (the "Capacity Assigned"). Such assignment shall require the prior written consent of Union and release of obligations by Union for the Capacity Assigned from the date of assignment. Such consent and release shall not be unreasonably withheld and shall be conditional upon the Assignee providing, amongst other things, financial assurances as per Article XXI herein. Any such assignment will be for the full rights, obligations and remaining term of the Contract as relates to the Capacity Assigned.
- 2. <u>Title to Gas:</u> Shipper represents and warrants to Union that Shipper shall have good and marketable title to, or legal authority to deliver to Union, all gas delivered to Union hereunder. Furthermore, Shipper hereby agrees to indemnify and save Union harmless from all suits, actions, debts, accounts, damages, costs, losses and expenses arising from or out of claims of any or all third parties to such gas or on account of Taxes, or other charges thereon.

XXI. <u>PRECONDITIONS TO SERVICES</u>

- 1. <u>Union Conditions:</u> The obligations of Union to provide Services hereunder are subject to the following conditions precedent, which are for the sole benefit of Union and which may be waived or extended in whole or in part in the manner provided in the Contract:
 - a. Union shall have obtained, in form and substance satisfactory to Union, and all conditions shall have been satisfied under, all governmental, regulatory and other third party approvals, consents, orders and authorizations, that are required to provide the Services; and,
 - b. Union shall have obtained all internal approvals that are necessary or appropriate to provide the Services; and,
 - c. Union shall have received from Shipper the requisite financial assurances reasonably necessary to ensure Shipper's ability to honour the provisions of the Contract (the "Initial Financial Assurances"). The Initial Financial Assurances, if required, will be as determined solely by Union; and,
 - d. Shipper and Union shall have entered into the Interruptible Service HUB Contract or equivalent (the "Facilitating Agreement") with Union; and,
 - e. Union shall, where applicable, have obtained all internal and external approvals including the governmental, regulatory and other approvals or authorizations required to construct any facilities necessary to provide the Services hereunder, which approvals and authorizations, if granted upon conditions, shall be conditions satisfactory to Union; and,
 - f. Union shall, where applicable, have completed and placed into service those facilities necessary to provide the Services hereunder; and,
 - g. Further to Article IX Section 6 herein, Shipper shall pay to Union a payment ("First Prepayment") towards the Aid to Construction at the time of the execution of this Agreement. Shipper shall pay a payment prior to installation of the meter station ("Second Prepayment"). The foregoing payments are specified in the attached Schedule 1 for the first meter station ("Receipt Point #1") to be installed under the Contract. Payments for additional meter stations will be handled by written mutual agreement between the parties. Shipper shall pay Union the difference if the actual Aid to Construction is more than the Prepayments, within thirty (30) days of the delivery of an invoice from Union on which the actual costs for construction and installation of facilities are stated. Union shall pay Shipper the difference if the actual Aid to Construction is less than the Prepayments. In the event Shipper terminates this Agreement prior to Union incurring any costs related to the construction, installation or connection of the meter station, Shipper's Prepayments shall be returned to Seller, without interest, within fifteen (15) days notice to Union of such termination by Shipper. In the event Union has incurred costs, as set out herein, relative to the construction, installation or connection of the meter station to terminate the Agreement, Union shall deduct such actual costs from Union's return of Shipper's Prepayments. "Prepayments" shall mean the sum of the First Prepayment and the Second

Prepayment.

- 2. <u>Shipper Conditions:</u> The obligations of Shipper hereunder are subject to the following conditions precedent, which are for the sole benefit of Shipper and which may be waived or extended in whole or in part in the manner provided in the Contract:
 - a. Shipper shall, as required, have entered into the necessary contracts with Union and/or others to facilitate the Services contemplated herein, including contracts for upstream and downstream transportation, and shall specifically have an executed and valid Facilitating Agreement; and,
 - b. Shipper shall have obtained, in form and substance satisfactory to Shipper, and all conditions shall have been satisfied under, all governmental, regulatory and other third party approvals, consents, orders and authorizations, that are required from federal, state, or provincial authorities for the gas quantities handled under the Contract; and,
 - c. Shipper shall have obtained all internal approvals that are necessary or appropriate for the Shipper to execute the Contract; and,
 - d. Shipper shall have cancelled or renegotiated its Sales Agreement, on terms satisfactory to Union, as applicable.
- 3. <u>Satisfaction of Conditions:</u> Union and Shipper shall each use due diligence and reasonable efforts to satisfy and fulfil the conditions precedent specified in this Article XXI Section 1 a, c, d, e, f, g, and Section 2 a, b, and d. Each party shall notify the other forthwith in writing of the satisfaction or waiver of each condition precedent for such party's benefit. If a party concludes that it will not be able to satisfy a condition precedent that is for its benefit, such party may, upon written notice to the other party, terminate the Contract and upon the giving of such notice, the Contract shall be of no further force and effect and each of the parties shall be released from all further obligations thereunder.
- 4. <u>Non-Satisfaction of Conditions:</u> If any of the conditions precedent in this Article XXI Section 1 c or Section 2 are not satisfied or waived by the party entitled to the benefit of that condition by the Conditions Date as such term is defined in the Contract, or if any of the Shipper payments required under the condition precedent in this Article XXI Section 1 g have not been paid as required in such section, then either party may, upon written notice to the other party, terminate the Contract and upon the giving of such notice, the Contract shall be of no further force and effect and each of the parties shall be released from all further obligations hereunder, provided that any rights or remedies that a party may have for breaches of the Contract prior to such termination and any liability a party may have incurred before such termination shall not thereby be released.

Effective 2021-01-01 Rate M16 Page 1 of 2

ENBRIDGE GAS INC. UNION SOUTH STORAGE AND TRANSPORTATION SERVICES TRANSPORTATION CHARGES

(A) Availability

The charges under this rate schedule shall be applicable for transportation service rendered by Union for all quantities transported to and from embedded storage pools located within Union's franchise area and served using Union's distribution and transmission assets.

Applicable Points

Dawn as a receipt point: Dawn (Facilities). Dawn as a delivery point: Dawn (Facilities).

(B) Rates

The identified rates (excluding gas supply charges, if applicable) represent maximum prices for service. These rates may change periodically. Multi-year prices may also be negotiated, which may be higher than the identified rates.

a) Charges Applicable to both Firm and/or Interruptible Transportation Services:

Monthly Fixed Charge per customer station (\$ per month) (1)

Transmission Commodity Charge to Dawn (\$ per GJ)

| | Transportation Fuel: | Customers located East <u>of Dawn</u> | Customers located West <u>of Dawn</u> |
|----|--|---|---|
| | Fuel Charges to Dawn | | |
| | Commodity Rate - Union supplied fuel (\$ per GJ) | \$0.005 | \$0.005 |
| | Fuel Ratio - Shipper supplied fuel (%) | 0.165% | 0.165% |
| | Fuel Charges to the Pool Commodity Rate - Union supplied fuel (\$ per GJ) Fuel Ratio - Shipper supplied fuel (%) | \$0.006 0.192% | \$0.015 0.468% |
| b) | Firm Transportation Demand Charges: (2) | | |
| | Monthly Demand Charge applied to contract demand (\$ per GJ) | \$0.801 | \$2.534 |
| c) | Facility Carbon Charge (in addition to Transportation Fuel Charges) | \$0.002 | \$0.002 |

\$1,586.39



Effective 2021-01-01 Rate M16 Page 2 of 2

(B) Rates (Cont'd)

Authorized Overrun:

The authorized overrun rate payable on all quantities transported in excess of Union's obligation any day shall be:

| | Customers located East <u>of Dawn</u> | Customers located West <u>of Dawn</u> |
|---|---|---|
| Firm Transportation: | | |
| Charges to Dawn | | |
| Commodity Rate - Union supplied fuel (\$ per GJ) | \$0.068 | \$0.125 |
| Commodity Rate - Shipper supplied fuel (\$ per GJ) | \$0.062 | \$0.119 |
| Fuel Ratio - Shipper supplied fuel (%) | 0.165% | 0.165% |
| Charges to the Pool | | |
| Commodity Rate - Union supplied fuel (\$ per GJ) | \$0.032 | \$0.098 |
| Commodity Rate - Shipper supplied fuel (\$ per GJ) | \$0.026 | \$0.083 |
| Fuel Ratio - Shipper supplied fuel (%) | 0.192% | 0.468% |
| Facility Carbon Charge (in addition to Transportation Fuel Charges) | \$0.002 | \$0.002 |

Overrun will be authorized at Union's sole discretion.

Unauthorized Overrun

Authorized Overrun rates payable on all transported quantities up to 2% in excess of Union's contractual obligation.

The Unauthorized Overrun rate during the November 1 to April 15 period will be \$50 per GJ for all usage on any day in excess of 102% of Union's contractual obligation. The Unauthorized Overrun rate during the April 16 to October 31 period will be \$9.373 per GJ for all usage on any day in excess of 102% of Union's contractual obligation.

Charges aforesaid in respect of any given month in accordance with General Terms & Conditions shall be payable no later than the twenty-fifth day of the succeeding month.

Notes for Section (B) Rates:

- (1) The monthly fixed charge will be applied once per month per customer station regardless of service being firm, interruptible or a combination thereof.
- (2) Demand charges will be applicable to customers firm daily contracted demand or the firm portion of a combined firm and interruptible service.

(C) Terms of Service

The General Terms & Conditions applicable to this rate schedule shall be in accordance with the attached Schedule "A" for contracts in effect before October 1, 2010. The General Terms & Conditions applicable to this rate schedule shall be in accordance with the attached Schedule "A 2013" for contracts in effect on or after January 1, 2013.

Effective January 1, 2021 Implemented January 1, 2021 O.E.B. Order # EB-2020-0095

Supersedes EB-2020-0195 Rate Schedule effective October 1, 2020.

Filed: 2020-10-06 EB-2020-0095 Page 122 of 273

SCHEDULE "A"

GENERAL TERMS & CONDITIONS UNION SOUTH - M16 TRANSPORTATION AGREEMENT

I. DEFINITIONS

Except where the context expressly requires or states another meaning, the following terms, when used in these General Terms & Conditions and in any contract into which these General Terms & Conditions are incorporated, shall be construed to have the following meanings:

- 1. "Banking Day" shall mean a day on which the general offices of the Canadian Imperial Bank of Commerce, 99 King St. W., Chatham, Ontario are open for business;
- 2. "business day" shall mean a day on which the general offices of Union in Chatham, Ontario are open for business;
- 3. "Contract" shall refer to the Contract to which these General Terms & Conditions shall apply, and into which they are incorporated;
- 4. "contract year" shall mean a period of three hundred and sixty-five (365) consecutive days, beginning on the day agreed upon by Union and Shipper as set forth in the Contract, or on any anniversary of such date; provided, however, that any such period which contains a date of February 29 shall consist of three hundred and sixty-six (366) consecutive days;
- 5. "day" shall mean a period of twenty-four (24) consecutive hours beginning at 9:00 a.m. Central Standard time. The reference date for any day shall be the calendar date upon which the twenty-four (24) hour period shall commence;
- 6. "month" shall mean the period beginning at 9:00 a.m. Central Standard time on the first day of a calendar month and ending at 9:00 a.m. Central Standard time on the first day of the following calendar month;
- 7. "firm" shall mean service not subject to curtailment or interruption except under Articles XI and XII of this Schedule "B";
- 8. "interruptible service" shall mean service subject to curtailment or interruption, after notice, at any time;
- 9. "gas" shall mean gas as defined in the Ontario Energy Board Act, R.S.O. 1980, c. 332, as amended, supplemented or reenacted from time to time;
- 10. "cubic metre" shall mean the volume of gas which occupies one cubic metre when such gas is at a temperature of 15 degrees Celsius, and at a pressure of 101.325 kilopascals absolute;
- 11. "m³" shall mean cubic metre of gas and "10³m³" shall mean 1,000 cubic metres of gas;
- 12. "pascal" (Pa) shall mean the pressure produced when a force of one (1) newton is applied to an area of one (1) square metre. The term "kilopascal" (kPa) shall mean 1,000 pascals;
- 13. "joule" (J) shall mean the work done when the point of application of a force of one (1) newton is displaced a distance of one (1) metre in the direction of the force. The term "megajoule" (MJ) shall mean 1,000,000 joules. The term "gigajoule" (GJ) shall mean 1,000,000 joules;
- 14. "gross heating value" shall mean the total heat expressed in megajoules per cubic metre (MJ/m³) produced by the complete combustion at constant pressure of one (1) cubic metre of gas with air, with the gas free of water vapour and the temperature of the gas, air and products of combustion at standard temperature and all water formed by the combustion reaction condensed to the liquid state;
- 15. "Shipper" shall have the meaning as defined in the Contract, and shall also include Shipper's agent(s);
- 16. "subsidiary" means a company in which more than fifty (50) per cent of the issued share capital (having full voting

rights under all circumstances) is owned or controlled directly or indirectly by another company, by one or more subsidiaries of such other company, or by such other company and one or more of its subsidiaries;

- 17. "TCPL" means TransCanada PipeLines Limited;
- 18. "NOVA" means Gas Transmission Ltd.;
- 19. "Panhandle" means CMS Panhandle Eastern Pipeline Company;
- 20. "MichCon" means Michigan Consolidated Gas Company;
- 21. "SCPL" means St. Clair Pipelines (1996) Ltd.;
- 22. "OEB" means the Ontario Energy Board;
- 23. "NEB" means the National Energy Board (Canada);
- 24. "GLGT" means Great Lakes Gas Transmission Company;
- 25. "CMS" means CMS Gas Transmission and Storage Company;
- 26. "Consumers" means The Consumers' Gas Company, Limited;
- 27. "cricondentherm hydrocarbon dewpoint" shall mean the highest hydrocarbon dewpoint temperature on the phase envelope;
- 28. "hydrocarbon dewpoint" shall mean temperature at a specific pressure where hydrocarbon vapour condensation begins;
- 29. "specific gravity" shall mean density of the gas divided by density of air, with both at a temperature of 15 degrees Celsius, and at a pressure of 101.325 kilopascals absolute;
- 30. "Wobbe Number" shall mean gross heating value of the gas divided by the square root of its specific gravity; and,
- 31. "Union" shall mean Enbridge Gas Inc. operating as Union Gas.

II. GAS QUALITY

- 1. <u>Natural Gas:</u> The minimum gross heating value of the gas delivered to/by Union hereunder, shall be thirty-six (36) megajoules per cubic metre. The maximum gross heating value of the gas delivered to/by Union hereunder shall be forty point two (40.2) megajoules per cubic metre. The gas to be delivered hereunder to Union may be a commingled supply from Shipper's gas sources of supply. The gas to be delivered by Union may be a commingled supply from Union's sources of gas supply; provided, however, that helium, natural gasoline, butane, propane and other hydrocarbons, except methane, may be removed prior to delivery to Shipper. Further, Union may subject, or permit the subjection of, the gas to compression, dehydration, cooling, cleaning and other processes.
- 2. <u>Freedom from objectionable matter</u>: The gas to be delivered to Union at the Receipt Point(s) hereunder,
 - a. shall be commercially free from bacteria, sand, dust, gums, crude oils, lubricating oils, liquids, chemicals or compounds used in the production, treatment, compression or dehydration of the gas or any other objectionable substance in sufficient quantity so as to render the gas toxic, unmerchantable or cause injury to, or interference with, the proper operation of the lines, regulators, meters or other appliances through which it flows,
 - b. shall not contain more than seven (7) milligrams of hydrogen sulphide per cubic metre of gas, nor more than one hundred (100) milligrams of total sulphur per cubic metre of gas,
 - c. shall not contain more than five (5) milligrams of mercaptan sulphur per cubic metre of gas,

- d. shall not contain more than two point zero (2.0) molar percent by volume of carbon dioxide in the gas,
- e. shall not contain more than zero point four (0.4) molar percent by volume of oxygen in the gas,
- f. shall not contain more than zero point five (0.5) molar percent by volume of carbon monoxide in the gas,
- g. shall not contain more than four point zero (4.0) molar percent by volume of hydrogen in the gas,
- h. shall not contain more than sixty-five (65) milligrams of water vapour per cubic metre of gas,
- i. shall not have a cricondentherm hydrocarbon dewpoint exceeding minus eight (-8) degrees Celsius,
- j. shall have Wobbe Number from forty seven point fifty (47.50) megajoules per cubic metre of gas to fifty one point forty six (51.46) megajoules per cubic metre of gas, maximum of one point five (1.5) mole percent by volume of butane plus (C4+) in the gas, and maximum of four point zero (4.0) mole percent by volume of total inerts in the gas in order to be interchangeable with other Interconnecting Pipeline gas,
- k. shall not exceed forty-three degrees Celsius (43°C), and,
- I. shall not be odourized by Shipper.

3. <u>Non-conforming Gas</u>:

- a. In the event that the quality of the gas does not conform or if Union, acting reasonably, suspects the quality of the gas may not conform to the specifications herein, then Shipper shall, if so directed by Union acting reasonably, forthwith carry out, at Shipper's cost, whatever field testing of the gas quality as may be required to ensure that the quality requirements set out herein are met, and to provide Union with a certified copy of such tests. If Shipper does not carry out such tests forthwith, Union may conduct such test and Shipper shall reimburse Union for all costs incurred by Union for such testing.
- b. If Shipper's gas fails at any time to conform to the requirements of this Article II, Union, in addition to its other remedies, may refuse to accept delivery of gas at the Receipt Points hereunder until such deficiency has been remedied by Shipper. Each Party agrees to notify the other verbally, followed by written notification, of any such deficiency of quality.
- c. With respect to Article II 2. h. herein, Union may accept the gas subject to Shipper's obligations under the Dehydration Contract, if applicable.
- 4. <u>Quality of Gas Received:</u> The quality of the gas to be received by Union at the Receipt Point(s) hereunder is to be of a merchantable quality and in accordance with the quality standards as set out by Union in this Article II.
- 5. <u>Quality of Gas at Dawn:</u> The quality of the gas to be delivered to Union at Dawn (Facilities) or the gas to be delivered by Union to Shipper at Dawn (Facilities) hereunder is to be of a merchantable quality and in accordance with the quality standards and measurement standards as set out by Union in this Article II, except that total sulphur limit shall be not more than four hundred and sixty (460) milligrams per cubic metre of gas. In addition to any other right or remedy of a party, each party shall be entitled to refuse to accept delivery of any gas which does not conform to any of the specifications set out in this Article II.

6. <u>Odourization of Gas</u>:

- a. Union may odourize or deliver odourized gas under the Contract,
- b. Shipper shall if requested by Union monitor the mercaptan sulphur content of the gas delivered to Union under the Contract and shall provide at no cost to Union a continuous signal quantifying the mercaptan sulphur content in milligrams per cubic metre.

III. MEASUREMENTS

- 1. <u>Storage, Transportation, and/or Sales Unit:</u> The unit of the gas delivered to Union shall be a megajoule or a gigajoule. The unit of gas transported or stored by Union shall be a megajoule or a gigajoule. The unit of gas delivered by Union shall be a megajoule, a gigajoule, a cubic metre (m³) or one thousand cubic metres (10³m³) at Union's discretion.
- 2. Determination of Volume and Energy:
 - a. The volume and energy amounts determined under the Contract shall be determined in accordance with the <u>Electricity and Gas Inspection Act (Canada</u>), RSC 1985, c E-4- (the "Act") and the <u>Electricity and Gas</u> <u>Inspection Regulations</u>, SOR 86/131 (the "**Regulations**"), and any documents issued under the authority of the Act and Regulations and any amendments thereto.
 - b. The supercompressibility factor shall be determined in accordance with either the "Manual for Determination of Supercompressibility Factors for Natural Gas" (PAR Project NX-19) published in 1962 or with American Gas Association Transmission Measurement Committee Report No. 8, Nov. 1992, at Union's discretion, all as amended from time to time.
 - c. The volume and/or energy of the gas delivered to/by Union hereunder shall be determined by the measurement equipment designated in Article VII herein.
 - d. Upon request by Union, Shipper shall obtain measurement of the total quantity of gas received by Union hereunder from the Interconnecting Pipeline. Such measurement shall be done in accordance with established practices between Union and the Interconnecting Pipeline.

IV. POINT OF RECEIPT AND POINT OF DELIVERY

- 1. Unless otherwise specified in the Contract, the point or points of receipt for all gas to be covered thereunder shall be on the outlet side of the measuring stations located at or near the point or points of connection specified in the Contract, where Union takes possession of the gas. Whenever the phrase "receipt point" appears herein, it shall mean Point of Receipt as defined in this Article IV.
- 2. Unless otherwise specified in the Contract, the point or points of delivery for all gas to be covered hereunder shall be on the outlet side of the measuring stations located at or near the point or points of connection as specified in the Contract, where Shipper takes possession of the gas. Whenever the phrase "delivery point" shall appear hereon, it shall mean Point of Delivery as defined in this Article IV.

V. POSSESSION OF AND RESPONSIBILITY FOR GAS

N/A

VI. FACILITIES ON SHIPPER'S PROPERTY

N/A

VII. MEASURING EQUIPMENT

- 1. <u>Metering by Union</u>: Union will install and operate meters and related equipment as required and in accordance with the Act and Regulations referenced in Article III herein.
- 2. <u>Metering by Others</u>: In the event that all or any gas delivered to/by Union hereunder is measured by a meter that is owned and operated by an Interconnecting Pipeline, then Union and Shipper agree to accept that metering for the purpose of determining the volume and energy of gas delivered to/by Union on behalf of the Shipper. The standard of

measurement and tests for the gas delivered to/by Union hereunder shall be in accordance with the general terms and conditions as incorporated in that Interconnecting Pipeline company's gas tariff as approved by its regulatory body.

- 3. <u>Check Measuring Equipment:</u> Shipper may install, maintain and operate, at the Custody Transfer Point, at its own expense, such check measuring equipment as desired, provided that such equipment shall be so installed as not to interfere with the operation of Union's measuring equipment at or near the Custody Transfer Point, and shall be installed, maintained and operated in conformity with the same standards and specifications applicable to Union's metering facilities.
- 4. <u>Rights of Parties:</u> The measuring equipment installed by either party, together with any building erected by it for such equipment, shall be and remain its property. However, Union and Shipper shall have the right to have representatives present at the time of any installing, reading, cleaning, changing, repairing, inspecting, testing, calibrating, or adjusting done in connection with the other's measuring equipment used in measuring or checking the measurement of deliveries of gas to/by Union under the Contract. Either party will give the other party reasonable notice of its intention to carry out the acts herein specified. The records from such measuring equipment shall remain the property of their owner, but upon request each will submit to the other its records and charts, together with calculations therefrom, for inspection and verification, subject to return within ten (10) days after receipt thereof.
- 5. <u>Calibration and Test of Measuring Equipment:</u> The accuracy of Union's measuring equipment shall be verified by Union at reasonable intervals, and if requested, in the presence of representatives of Shipper, but Union shall not be required to verify the accuracy of such equipment more frequently than once in any thirty (30) day period. In the event either party notifies the other that it desires a special test of any measuring equipment, the parties shall co-operate to secure a prompt verification of the accuracy of such equipment. The expense of any such special test, if called for by Shipper, shall be borne by Shipper if the measuring equipment tested is found to be in error by not more than two per cent (2%). If, upon test, any measuring equipment is found to be in error by not more than two per cent (2%). If, upon test, any measuring equipment is found to be in error by not more than two per cent (2%). If upon test, any measuring equipment is found to be in error by not more than two per cent (2%), previous recordings of such equipment shall be considered accurate in computing receipts and deliveries of gas, but such equipment shall be adjusted at once to record as near to absolute accuracy as possible. If the test conducted shows a percentage of inaccuracy greater than two percent (2%), the financial adjustment, if any, shall be calculated in accordance with the Act and Regulations, as may be amended from time to time and in accordance with any successor statutes and regulations.
- 6. <u>Preservation of Metering Records:</u> Union and Shipper shall each preserve for a period of at least six (6) years all test data, and other relevant records.
- 7. <u>Error in Metering or Meter Failure</u>: In the event of an error in metering or a meter failure (such error or failure being determined through check measurement by Union or any other available method), then Shipper shall enforce its rights as Shipper with the Interconnecting Pipeline(s) to remedy such error or failure including enforcing any inspection and/or verification rights and procedures.

VIII. BILLING

- 1. <u>Monthly Billing Date:</u> Union shall render bills on or before the 10th day of each month for all services furnished during the preceding month. Such charges may be based on estimated quantities, if actual quantities are unavailable in time to prepare the billing. Union shall provide, in a succeeding month's billing, an adjustment based on any difference between actual quantities and estimated quantities. If presentation of a bill to Shipper is delayed after the 10th day of the month, then the time of payment shall be extended accordingly, unless Shipper is responsible for such delay.
- 2. <u>Right of Examination:</u> Both Union and Shipper shall have the right to examine at any reasonable time the books, records and charts of the other to the extent necessary to verify the accuracy of any statement, chart or computation made under or pursuant to the provisions of the Contract.

IX. PAYMENTS

- 1. <u>Monthly Payments:</u> Shipper shall pay the invoiced amount directly into Union's bank account as directed on the invoice on or before the twentieth (20th) day of each month. If the payment date is not a business day, then payment must be received in Union's account on the first business day preceding the twentieth (20th) day of the month.
- 2. <u>Remedies for Non-payment:</u> Should Shipper fail to pay all of the amount of any bill as herein provided when such amount is due, Shipper shall pay to Union interest on the unpaid portion of the bill accruing at a rate per annum equal to the minimum commercial lending rate of Union's principal banker in effect from time to time from the due date until the date of payment. If such failure to pay continues for thirty (30) days after payment is due, Union, in addition to any other remedy it may have under the Contract may suspend service(s) until such amount is paid, provided however, that if Shipper, in good faith shall dispute the amount of any such bill or part thereof and shall pay to Union such amounts as it concedes to be correct and at any time thereafter within twenty (20) days of a demand made by Union shall furnish good and sufficient surety bond satisfactory to Union, guaranteeing payment to Union of the amount ultimately found due upon such bill after a final determination which may be reached either by agreement, arbitration decision or judgement of the courts, as may be the case, then Union shall not be entitled to suspend service(s) because of such non-payment unless and until default be made in the conditions of such bond or in payment for any further service(s) to Shipper hereunder.

Notwithstanding the foregoing paragraph, this does not relieve Shipper from the obligation to continue its deliveries of gas under the terms of any agreement, where Shipper has contracted to deliver specified quantities of gas to Union.

3. <u>Billing Adjustments:</u> If it shall be found that at any time or times Shipper has been overcharged or undercharged in any form whatsoever under the provisions of the Contract and Shipper shall have actually paid the bills containing such overcharge or undercharge, Union shall refund the amount of any such overcharge and interest shall accrue from and including the first day of such overcharge as paid to the date of refund and shall be calculated but not compounded at a rate per annum determined each day during the calculation period to be equal to the minimum commercial lending rate of Union's principal banker, and the Shipper shall pay the amount of any such undercharge, but without interest. In the event Union renders a bill to Shipper based upon measurement estimates, the required adjustment to reflect actual measurement shall be made on the bill next following the determination of such actual measurement, without any charge of interest. In the event an error is discovered in the amount billed in any statement rendered by Union, such error shall be adjusted by Union. Such overcharge, undercharge or error shall be adjusted by Union on the bill next following its determination (where the term "bill" next following shall mean a bill rendered at least fourteen (14) days after the day of its determination), provided that claim therefore shall have been made within six (6) years from the date of the incorrect billing. In the event any refund is issued with Shipper's bill, the aforesaid date of refund shall be deemed to be the date of the issue of invoice.

X. ARBITRATION

If and when any dispute, difference or question shall arise between the parties hereto touching the Contract or anything herein contained, or the construction hereof, or the rights, duties or liabilities of the parties in relation to any matter hereunder, the matter in dispute shall be submitted and referred to arbitration within ten (10) days after written request of either party. Upon such request each party shall appoint an arbitrator, and the two so appointed shall appoint a third. A majority decision of the arbitrators shall be final and binding upon both parties. In all other respects the provisions of the Arbitration Act of the Province of Ontario, or any act passed in amendment thereof or substitution therefore, shall apply to each such submission. Operations under the Contract shall continue, without prejudice, during any such arbitration and the costs attributable to such arbitration shall be shared equally by the parties hereto.

XI. FORCE MAJEURE

N/A

XII. DEFAULT AND TERMINATION

N/A

XIII. MODIFICATION

N/A

XIV. NONWAIVER AND FUTURE DEFAULT

N/A

XV. LAWS, REGULATIONS AND ORDERS

The Contract and the respective rights and obligations of the parties hereto are subject to all present and future valid laws, orders, rules and regulations of any competent legislative body, or duly constituted authority now or hereafter having jurisdiction and the Contract shall be varied and amended to comply with or conform to any valid order or direction of any board, tribunal or administrative agency which affects any of the provisions of the Contract.

UNION SOUTH - RATE M16 GENERAL TERMS & CONDITIONS

I. DEFINITIONS

Except where the context expressly requires or states another meaning, the following terms, when used in these General Terms & Conditions and in any contract into which these General Terms & Conditions are incorporated, shall be construed to have the following meanings:

"Aid to Construction" shall include any and all costs, expenses, amounts, damages, obligations, or other liabilities (whether of a capital or operating nature, and whether incurred before or after the date of the Contract) actually paid by Union (including amounts paid to affiliates for services rendered in accordance with the Affiliate Relationships Code as established by the OEB) in connection with or in respect of satisfying the conditions precedent set out in Article XXI herein (including without limitation the construction and placing into service of the Union Expansion Facilities, the obtaining of all governmental, regulatory and other third party approvals, and the obtaining of rights of way) whether resulting from Union's negligence or not, except for any costs that have arisen from the gross negligence, fraud, or wilful misconduct of Union;

"Authorized Overrun" shall mean the amount by which Shipper's Authorized Quantity exceeds the firm and interruptible contract demands;

"Authorized Quantity" shall have the meaning given thereto in Schedule "B 2010" of the C1 Rate Schedule;

"Business Day" shall mean any day, other than Saturday, Sunday or any days on which national banks in the Province of Ontario are authorized to close;

"Contract" shall refer to the Contract to which these General Terms & Conditions shall apply, and into which they are incorporated;

"Contract Year" shall mean a period of three hundred and sixty-five (365) consecutive days, beginning on the Commencement Date or on any anniversary of such date; provided, however, that any such period which contains a date of February 29 shall consist of three hundred and sixty-six (366) consecutive days;

"cricondentherm hydrocarbon dewpoint" shall mean the highest hydrocarbon dewpoint temperature on the phase envelope;

"cubic metre" shall mean the volume of gas which occupies one cubic metre when such gas is at a temperature of 15 degrees Celsius, and at a pressure of 101.325 kilopascals absolute;

"Custody Transfer Point" That point on the piping system at the Pool Station which is at the Shipper side of the insulating flange on the Union Expansion Facilities, and which point shall serve as the point of custody transfer;

"Day" shall mean a period of twenty-four (24) consecutive hours beginning at 10:00 a.m. Eastern Clock Time. The reference date for any Day shall be the calendar date upon which the twenty-four (24) hour period shall commence;

"Dehydration Contract" shall mean the contract for Dehydration Service between Union and the Shipper as detailed in Schedule 1 of the Contract;

"Delivery Point" shall mean the point(s) where Union shall deliver gas to Shipper as defined in Schedule 1 of the Contract;

"Eastern Clock Time" shall mean the local clock time in the Eastern Time Zone on any Day;

"firm" shall mean service not subject to curtailment or interruption except under Articles XI, XII and XVIII herein;

"gas" shall mean gas as defined in the Ontario Energy Board Act, 1998, S.O. 1998, c. 15, Sch. B, as amended, supplemented or re-enacted from time to time;

"gross heating value" shall mean the total heat expressed in megajoules per cubic metre (MJ/m³) produced by the complete combustion at constant pressure of one (1) cubic metre of gas with air, with the gas free of water vapour and the temperature of the gas, air and products of combustion at standard temperature and all water formed by the combustion reaction condensed to the liquid state;

"hydrocarbon dewpoint" shall mean temperature at a specific pressure where hydrocarbon vapour condensation begins;

"Interconnecting Pipeline" shall mean a pipeline that directly connects to the Union pipeline system;

"Interruptible Service HUB Contract" shall mean a contract between Shipper and Union under which Union provides interruptible HUB service;

"interruptible" shall mean service subject to curtailment or interruption, after notice, at any time;

"joule" (J) shall mean the work done when the point of application of a force of one (1) newton is displaced a distance of one (1) metre in the direction of the force. The term "megajoule" (MJ) shall mean 1,000,000 joules. The term "gigajoule" (GJ) shall mean 1,000,000,000 joules;

"m³" shall mean cubic metre of gas and "10³m³" shall mean 1,000 cubic metres of gas;

"Month" shall mean the period beginning at 10:00 a.m. Eastern Clock Time on the first day of a calendar month and ending at 10:00 a.m. Eastern Clock Time on the first day of the following calendar month;

"OEB" means the Ontario Energy Board;

"pascal" "(Pa)" shall mean the pressure produced when a force of one (1) newton is applied to an area of one (1) square metre. The term "kilopascal" "(kPa) " shall mean 1,000 pascals;

"Pool Quantity" shall mean the actual daily quantity of gas delivered to or received from Shipper at the Custody Transfer Point;

"Pool Station" shall mean the physical location of Union's measurement and control facilities to the pool; the pool name as detailed in Schedule 1 of the Contract;

"Receipt Point" shall mean any one of the points where Union shall receive gas from Shipper as detailed in Schedule 1 of the Contract;

"Shipper" shall have the meaning as defined in the Contract, and shall also include Shipper's agent(s);

"Shipper Quantity" shall, on any Day, be equal to the greater of: (i) the Authorized Quantity for that Day; and (ii) the nomination duly made by Shipper in good faith prior to the nomination deadline for the first nomination window applicable for that Day; provided that in no event shall the Shipper Quantity exceed the firm contract demand;

"**specific gravity**" shall mean density of the gas divided by density of air, with both at a temperature of 15 degrees Celsius, and at a pressure of 101.325 kilopascals absolute;

"Taxes" shall mean any tax (other than tax on income or tax on property), duty, royalty, levy, license, fee or charge not included in the charges and rates as per the applicable rate schedule (including but not limited to charges under any form of cap and trade, carbon tax, or similar system) and that is levied, assessed or made by any governmental authority on the gas itself, or the act, right, or privilege of producing, severing, gathering, storing, transporting, handling, selling or delivering gas under the Contract;

"TCPL" means TransCanada PipeLines Limited;

"Union" shall mean Enbridge Gas Inc. operating as Union Gas;

"Union Expansion Facilities" shall mean any facilities necessary for Union to provide the Services, including without limiting the generality of the foregoing:

- a. a meter and any associated recording gauges as are necessary;
- b. pressure and/or flow control devices, over pressure protection and telemetry equipment as are necessary;
- c. a suitable gas odourizing injection facility if Union deems such a facility to be necessary
- d. piping, fittings, material, filtration facilities, cathodic protection and insulating flanges;
- e. gas chromatograph, moisture analyzer, piping, fittings, material, filtration facilities, cathodic protection and insulating flanges;

"Wobbe Number" shall mean gross heating value of the gas divided by the square root of its specific gravity.

II. <u>GAS QUALITY</u>

- 1. <u>Natural Gas:</u> The minimum gross heating value of the gas delivered to/by Union hereunder, shall be thirty-six (36) megajoules per cubic metre. The maximum gross heating value of the gas delivered to/by Union hereunder shall be forty point two (40.2) megajoules per cubic metre. The gas to be delivered hereunder to Union may be a commingled supply from Shipper's gas sources of supply. The gas to be delivered by Union may be a commingled supply from Union's sources of gas supply; provided, however, that helium, natural gasoline, butane, propane and other hydrocarbons, except methane, may be removed prior to delivery to Shipper. Further, Union may subject, or permit the subjection of, the gas to compression, dehydration, cooling, cleaning and other processes.
- 2. <u>Freedom from objectionable matter:</u> The gas to be delivered to Union at the Receipt Point(s) hereunder,
 - a. shall be commercially free from bacteria, sand, dust, gums, crude oils, lubricating oils, liquids, chemicals or compounds used in the production, treatment, compression or dehydration of the gas or any other objectionable substance in sufficient quantity so as to render the gas toxic, unmerchantable or cause injury to, or interference with, the proper operation of the lines, regulators, meters or other appliances through which it flows,
 - b. shall not contain more than seven (7) milligrams of hydrogen sulphide per cubic metre of gas, nor more than one hundred (100) milligrams of total sulphur per cubic metre of gas,
 - c. shall not contain more than five (5) milligrams of mercaptan sulphur per cubic metre of gas,
 - d. shall not contain more than two point zero (2.0) molar percent by volume of carbon dioxide in the gas,
 - e. shall not contain more than zero point four (0.4) molar percent by volume of oxygen in the gas,
 - f. shall not contain more than zero point five (0.5) molar percent by volume of carbon monoxide in the gas,
 - g. shall not contain more than four point zero (4.0) molar percent by volume of hydrogen in the gas,
 - h. shall not contain more than sixty-five (65) milligrams of water vapour per cubic metre of gas,
 - i. shall not have a cricondentherm hydrocarbon dewpoint exceeding minus eight (-8) degrees Celsius,
 - j. shall have Wobbe Number from forty seven point fifty (47.50) megajoules per cubic metre of gas to fifty one

point forty six (51.46) megajoules per cubic metre of gas, maximum of one point five (1.5) mole percent by volume of butane plus (C4+) in the gas, and maximum of four point zero (4.0) mole percent by volume of total inerts in the gas in order to be interchangeable with other Interconnecting Pipeline gas,

- k. shall not exceed forty-three degrees Celsius (43°C), and,
- I. shall not be odourized by Shipper.

3. <u>Non-conforming Gas:</u>

- a. In the event that the quality of the gas does not conform or if Union, acting reasonably, suspects the quality of the gas may not conform to the specifications herein, then Shipper shall, if so directed by Union acting reasonably, forthwith carry out, at Shipper's cost, whatever field testing of the gas quality as may be required to ensure that the quality requirements set out herein are met, and to provide Union with a certified copy of such tests. If Shipper does not carry out such tests forthwith, Union may conduct such test and Shipper shall reimburse Union for all costs incurred by Union for such testing.
- b. If Shipper's gas fails at any time to conform to the requirements of this Article II, Union, in addition to its other remedies, may refuse to accept delivery of gas at the Receipt Points hereunder until such deficiency has been remedied by Shipper. Each Party agrees to notify the other verbally, followed by written notification, of any such deficiency of quality.
- c. With respect to Article II 2. h. herein, Union may accept the gas subject to Shipper's obligations under the Dehydration Contract, if applicable.
- 4. <u>Quality of Gas Received:</u> The quality of the gas to be received by Union at the Receipt Point(s) hereunder is to be of a merchantable quality and in accordance with the quality standards as set out by Union in this Article II.
- 5. <u>Quality of Gas at Dawn:</u> The quality of the gas to be delivered to Union at Dawn (Facilities) or the gas to be delivered by Union to Shipper at Dawn (Facilities) hereunder is to be of a merchantable quality and in accordance with the quality standards and measurement standards as set out by Union in this Article II, except that total sulphur limit shall be not more than four hundred and sixty (460) milligrams per cubic metre of gas. In addition to any other right or remedy of a party, each party shall be entitled to refuse to accept delivery of any gas which does not conform to any of the specifications set out in this Article II.
- 6. <u>Odourization of Gas:</u>
 - a. Union may odourize or deliver odourized gas under the Contract,
 - b. Shipper shall if requested by Union monitor the mercaptan sulphur content of the gas delivered to Union under the Contract and shall provide at no cost to Union a continuous signal quantifying the mercaptan sulphur content in milligrams per cubic metre.

III. <u>MEASUREMENTS</u>

- 1. <u>Storage, Transportation, and/or Sales Unit:</u> The unit of the gas delivered to Union shall be a megajoule or a gigajoule. The unit of gas transported or stored by Union shall be a megajoule or a gigajoule. The unit of gas delivered by Union shall be a megajoule, a gigajoule, a cubic metre (m³) or one thousand cubic metres (10³m³) at Union's discretion.
- 2. <u>Determination of Volume and Energy:</u>
 - a. The volume and energy amounts determined under the Contract shall be determined in accordance with the <u>Electricity and Gas Inspection Act (Canada)</u>, RSC 1985, c E-4- (the "Act") and the <u>Electricity and Gas Inspection Regulations</u>, SOR 86/131 (the "Regulations"), and any documents issued under the authority of the Act and Regulations and any amendments thereto.

- b. The supercompressibility factor shall be determined in accordance with either the "Manual for Determination of Supercompressibility Factors for Natural Gas" (PAR Project NX-19) published in 1962 or with American Gas Association Transmission Measurement Committee Report No. 8, Nov. 1992, at Union's discretion, all as amended from time to time.
- c. The volume and/or energy of the gas delivered to/by Union hereunder shall be determined by the measurement equipment designated in Article VII herein.
- d. Upon request by Union, Shipper shall obtain measurement of the total quantity of gas received by Union hereunder from the Interconnecting Pipeline. Such measurement shall be done in accordance with established practices between Union and the Interconnecting Pipeline.

IV. <u>RECEIPT POINT AND DELIVERY POINT</u>

The point or points of receipt and point or points of delivery for all gas to be covered hereunder shall be on the outlet side of the measuring stations located at or near the point or points of connection specified in Schedule 1 of the Contract, where possession of the gas changes from one party to the other.

V. <u>POSSESSION OF AND RESPONSIBILITY FOR GAS</u>

- 1. <u>Possession of Gas:</u> Union accepts no responsibility for any gas prior to such gas being delivered to Union at the Receipt Point or after its delivery by Union at the Delivery Point. As between the parties hereto, Union shall be deemed to be in control and possession of and responsible for all such gas from the time that such gas enters Union's system until such gas is delivered to Shipper.
- 2. <u>Liability:</u> Shipper agrees that Union is not a common carrier and is not an insurer of Shipper's gas, and that Union shall not be liable to Shipper or any third party for loss of gas in Union's possession, except to the extent such loss is caused entirely by Union's negligence or wilful misconduct.

VI. FACILITIES ON SHIPPER'S PROPERTY

- 1. <u>Union Equipment:</u> All of the Union Expansion Facilities shall remain the property of Union. Union shall be entitled to remove said equipment at any time within a period of sixty (60) days from any termination or expiry of the Contract. Shipper shall take all necessary steps to ensure Union may enter the Pool Station to remove such equipment for a period of sixty (60) days after termination or expiry of the Contract.
- 2. <u>Shipper Obligations:</u> Shipper shall, at Shipper's own cost and expense:
 - a. obtain the Pool Station Land Rights; and
 - b. furnish, install, set, and maintain suitable pressure and quantity control equipment and such additional equipment as required on Shipper's delivery system, to protect against the over pressuring of Union's facilities as set out in Article VI of the Contract and Schedule 1 of the Contract, protect Union from receiving gas not meeting the quality specification as set out in Article II herein, and to limit the daily flow of gas to the corresponding parameters as set out in the Article II of the Contract.
- 3. <u>Maintenance Costs:</u> Shipper shall within thirty (30) days of the delivery of an invoice by Union, reimburse Union for any actual costs reasonably incurred by Union for any repair, replacement, relocation, or upgrading of any meter station or any Union Expansion Facilities requested by Shipper, or as required by law or by duly constituted regulatory body, or through good engineering practice. Union shall be responsible for any costs incurred by Union to correct an error made by Union.

- 4. <u>Operation and Maintenance:</u> Subject to this Article VI Section 3, each party shall be fully responsible for the continued operation, maintenance, repair and replacement of its respective facilities. Both parties agree to maintain cathodic protection on their respective facilities.
- 5. <u>Inspection:</u> Each party shall inspect its facilities as required by industry standards or by the appropriate regulatory body.
- 6. <u>Repair or Replacement:</u> Each party shall decide, in its sole discretion, whether its facilities need to be repaired or replaced. In the event that repair or replacement is needed, the party undertaking such work will, to the extent possible, give the other party sixty (60) days' notice and will ensure that the work be done in a manner so as to minimize the amount of time the pipeline has restricted flows.

VII. MEASURING EQUIPMENT

- 1. <u>Metering by Union</u>: Union will install and operate meters and related equipment as required and in accordance with the Act and Regulations referenced in Article III herein.
- 2. <u>Metering by Others:</u> In the event that all or any gas delivered to/by Union hereunder is measured by a meter that is owned and operated by an Interconnecting Pipeline, then Union and Shipper agree to accept that metering for the purpose of determining the volume and energy of gas delivered to/by Union on behalf of the Shipper. The standard of measurement and tests for the gas delivered to/by Union hereunder shall be in accordance with the general terms and conditions as incorporated in that Interconnecting Pipeline company's gas tariff as approved by its regulatory body.
- 3. <u>Check Measuring Equipment:</u> Shipper may install, maintain and operate, at the Custody Transfer Point, at its own expense, such check measuring equipment as desired, provided that such equipment shall be so installed as not to interfere with the operation of Union's measuring equipment at or near the Custody Transfer Point, and shall be installed, maintained and operated in conformity with the same standards and specifications applicable to Union's metering facilities.
- 4. <u>Rights of Parties:</u> The measuring equipment installed by either party, together with any building erected by it for such equipment, shall be and remain its property. However, Union and Shipper shall have the right to have representatives present at the time of any installing, reading, cleaning, changing, repairing, inspecting, testing, calibrating, or adjusting done in connection with the other's measuring equipment used in measuring or checking the measurement of deliveries of gas to/by Union under the Contract. Either party will give the other party reasonable notice of its intention to carry out the acts herein specified. The records from such measuring equipment shall remain the property of their owner, but upon request each will submit to the other its records and charts, together with calculations therefrom, for inspection and verification, subject to return within ten (10) days after receipt thereof.
- 5. <u>Calibration and Test of Measuring Equipment:</u> The accuracy of Union's measuring equipment shall be verified by Union at reasonable intervals, and if requested, in the presence of representatives of Shipper, but Union shall not be required to verify the accuracy of such equipment more frequently than once in any thirty (30) day period. In the event either party notifies the other that it desires a special test of any measuring equipment, the parties shall co-operate to secure a prompt verification of the accuracy of such equipment. The expense of any such special test, if called for by Shipper, shall be borne by Shipper if the measuring equipment tested is found to be in error by not more than two per cent (2%). If, upon test, any measuring equipment is found to be in error by not more than two per cent (2%). If, upon test, any measuring equipment is found to be in error by not more than two per cent (2%). If upon test, any measuring equipment is found to be in error by not more than two per cent (2%), previous recordings of such equipment shall be considered accurate in computing receipts and deliveries of gas, but such equipment shall be adjusted at once to record as near to absolute accuracy as possible. If the test conducted shows a percentage of inaccuracy greater than two percent (2%), the financial adjustment, if any, shall be calculated in accordance with the Act and Regulations, as may be amended from time to time and in accordance with any successor statutes and regulations.
- 6. <u>Preservation of Metering Records:</u> Union and Shipper shall each preserve for a period of at least six (6) years all test data, and other relevant records.

7. <u>Error in Metering or Meter Failure:</u> In the event of an error in metering or a meter failure, (such error or failure being determined through check measurement by Union or any other available method), then Shipper shall enforce its rights as Shipper with the Interconnecting Pipeline(s) to remedy such error or failure including enforcing any inspection and/or verification rights and procedures.

VIII. <u>BILLING</u>

- 1. <u>Monthly Billing Date:</u> Union shall render bills on or before the tenth (10th) day of each month for all Services furnished during the preceding Month. Such charges may be based on estimated quantities, if actual quantities are unavailable in time to prepare the billing. Union shall provide, in a succeeding Month's billing, an adjustment based on any difference between actual quantities and estimated quantities, without any interest charge. If presentation of a bill to Shipper is delayed after the tenth (10th) day of the month, then the time of payment shall be extended accordingly, unless Shipper is responsible for such delay.
- 2. <u>Right of Examination:</u> Both Union and Shipper shall have the right to examine at any reasonable time the books, records and charts of the other to the extent necessary to verify the accuracy of any statement, chart or computation made under or pursuant to the provisions of the Contract.
- 3. <u>Amendment of Statements:</u> For the purpose of completing a final determination of the actual quantities of gas handled under the Contract, Union shall have the right to amend its statements for a period equal to the time during which the Interconnecting Pipeline retains the right to amend their statements, which period shall not exceed three (3) years from the date of termination of the Contract.

IX. <u>PAYMENTS</u>

- 1. <u>Monthly Payments:</u> Shipper shall pay the invoiced amount directly into Union's bank account as directed on the invoice on or before the twentieth (20th) day of each month. If the payment date is not a Business Day, then payment must be received in Union's account on the first Business Day preceding the twentieth (20th) day of the month.
- 2. <u>Remedies for Non-payment:</u> Should Shipper fail to pay all of the amount of any bill as herein provided when such amount is due,
 - a. Shipper shall pay to Union interest on the unpaid portion of the bill accruing at a rate per annum equal to the minimum commercial lending rate of Union's principal banker in effect from time to time from the due date until the date of payment; and,
 - b. If such failure to pay continues for thirty (30) days after payment is due, Union, in addition to any other remedy it may have under the Contract, may suspend Services until such amount is paid. Notwithstanding such suspension, all demand charges shall continue to accrue hereunder as if such suspension were not in place.

If Shipper in good faith disputes the amount of any such bill or part thereof Shipper shall pay to Union such amounts as it concedes to be correct. At any time thereafter, within twenty (20) days of a demand made by Union, Shipper shall furnish financial assurances satisfactory to Union, guaranteeing payment to Union of the amount ultimately found due upon such bill after a final determination. Such a final determination may be reached either by agreement, arbitration decision or judgement of the courts, as may be the case. Union shall not be entitled to suspend Services because of such non-payment unless and until default occurs in the conditions of such financial assurances or default occurs in payment of any other amount due to Union hereunder.

Notwithstanding the foregoing, Shipper is not relieved from the obligation to continue its deliveries of gas to Union under the terms of any agreement, where Shipper has contracted to deliver specified quantities of gas to Union.

3. <u>Billing Adjustments:</u> If it shall be found that at any time or times Shipper has been overcharged or undercharged in any form whatsoever under the provisions of the Contract and Shipper shall have actually paid the bills containing such

overcharge or undercharge, Union shall refund the amount of any such overcharge and interest shall accrue from and including the first day of such overcharge as paid to the date of refund and shall be calculated but not compounded at a rate per annum determined each day during the calculation period to be equal to the minimum commercial lending rate of Union's principal banker, and the Shipper shall pay the amount of any such undercharge, but without interest. In the event Union renders a bill to Shipper based upon measurement estimates, the required adjustment to reflect actual measurement shall be made on the bill next following the determination of such actual measurement, without any charge of interest. In the event an error is discovered in the amount billed in any statement rendered by Union, such error shall be adjusted by Union. Such overcharge, undercharge or error shall be adjusted by Union on the bill next following" shall mean a bill rendered at least fourteen (14) days after the day of its determination), provided that claim therefore shall have been made within three (3) years from the date of the incorrect billing. In the event any refund is issued with Shipper's bill, the aforesaid date of refund shall be deemed to be the date of the issue of bill.

- 4. <u>Taxes:</u> In addition to the charges and rates as per the applicable rate schedules and price schedules, Shipper shall pay all Taxes which are imposed currently or subsequent to the execution of the Contract by any legal authority having jurisdiction and any amount in lieu of such Taxes paid or payable by Union.
- 5. Set Off: If Shipper shall, at any time, be in arrears under any of its payment obligations to Union under the Contract, then Union shall be entitled to reduce the amount payable by Union to Shipper under the Contract or any other contract by an amount equal to the amount of such arrears or other indebtedness to Union. In addition to the foregoing remedy, Union may, upon forty-eight (48) hours verbal notice, to be followed by written notice, take possession of any or all of Shipper's gas under the Contract, which shall be deemed to have been assigned to Union, to reduce such arrears or other indebtedness to Union.
- 6. <u>Aid to Construction:</u> Shipper agrees to reimburse Union for the Aid to Construction.

In the event Union has incurred costs, as set out herein, relative to the construction, installation or connection of the gas metering station prior to being notified by Shipper of Shipper's intention to terminate the Contract, Shipper shall promptly remit to Union such actual costs on presentation to Shipper of an invoice for same from Union.

All applicable Taxes will be applied to all amounts to be paid under this Section. Shipper warrants and represents that no payment to be made by Shipper under the Contract is subject to any withholding tax.

X. <u>ARBITRATION</u>

If and when any dispute, difference or question shall arise between the parties hereto touching the Contract or anything herein contained, or the construction hereof, or the rights, duties or liabilities of the parties in relation to any matter hereunder, the matter in dispute shall be submitted and referred to arbitration within ten (10) days after written request of either party. Upon such request each party shall appoint an arbitrator, and the two so appointed shall appoint a third. A majority decision of the arbitrators shall be final and binding upon both parties. In all other respects the provisions of the <u>Arbitration Act</u>, 1991, or any act passed in amendment thereof or substitution therefore, shall apply to each such submission. Operations under the Contract shall continue, without prejudice, during any such arbitration and the costs attributable to such arbitration shall be shared equally by the parties hereto.

XI. <u>FORCE MAJEURE</u>

1. <u>Definition:</u> The term "force majeure" as used herein shall mean acts of God, strikes, lockouts or any other industrial disturbance, acts of the public enemy, sabotage, wars, blockades, insurrections, riots, epidemics, landslides, lightning, earthquakes, fires, storms, floods, washouts, arrests and restraints of governments and people, civil disturbances, explosions, breakage or accident to machinery or lines of pipe, freezing of wells or lines of pipe, inability to obtain materials, supplies, permits or labour, any laws, orders, rules, regulations, acts or restraints of any governmental body or authority (civil or military), any act or omission that is excused by any event or occurrence of the character herein defined as constituting force majeure, any act or omission by parties not controlled by the party having the difficulty and

any other similar cases not within the control of the party claiming suspension and which by the exercise of due diligence such party is unable to prevent or overcome.

- 2. <u>Notice:</u> In the event that either the Shipper or Union is rendered unable, in whole or in part, by force majeure, to perform or comply with any obligation or condition of the Contract, such party shall give notice and full particulars of such force majeure in writing delivered by hand, fax or other direct written electronic means to the other party as soon as possible after the occurrence of the cause relied on and subject to the provision of this Article.
- 3. <u>Exclusions:</u> Neither party shall be entitled to the benefit of the provisions of force majeure hereunder if any or all of the following circumstances prevail: the failure resulting in a condition of force majeure was caused by the negligence of the party claiming suspension; the failure was caused by the party claiming suspension where such party failed to remedy the condition by making all reasonable efforts (short of litigation, if such remedy would require litigation); the party claiming suspension failed to resume the performance of such condition obligations with reasonable dispatch; the failure was caused by lack of funds; the party claiming suspension did not, as soon as possible after determining, or within a period within which it should acting reasonably have determined, that the occurrence was in the nature of force majeure and would affect its ability to observe or perform any of its conditions or obligations under the Contract, give to the other party the notice required hereunder.
- 4. <u>Notice of Remedy:</u> The party claiming suspension shall likewise give notice as soon as possible after the force majeure condition is remedied, to the extent that the same has been remedied, and that such party has resumed or is then in a position to resume the performance of the obligations and conditions of the Contract.
- 5. <u>Obligation to Perform:</u> An event of force majeure on Union's system will excuse the failure to deliver gas by Union or the failure to accept gas by Union hereunder, and both parties shall be excused from performance of their obligations hereunder, except for payment obligations, to the extent of and for the duration of the force majeure.
- 6. <u>Upstream or Downstream Force Majeure:</u> An event of force majeure upstream or downstream of Union's system shall not relieve Shipper of any payment obligations.
- 7. <u>Delay of Firm Transportation Services:</u> Despite Article XI herein, if Union is prevented, by reason of an event of force majeure on Union's system from delivering gas on the Day or Days upon which Union has accepted gas from Shipper, Union shall thereafter make all reasonable efforts to deliver such quantities as soon as practicable and on such Day or Days as are agreed to by Shipper and Union. If Union accepts such gas on this basis, Shipper shall not receive any demand charge relief as contemplated under Article XI herein.
- 8. <u>Demand Charge Relief for Firm Transportation Services:</u> Despite Article XI herein, if on any Day Union fails to accept gas from Shipper by reason of an event of force majeure on Union's system and fails to deliver the quantity of gas nominated hereunder by Shipper up to the firm contract demand for the Contract, then for that Day the Monthly demand charge shall be reduced by an amount equal to the applicable Daily Demand Rate, as defined in this paragraph, multiplied by the difference between the quantity of gas actually delivered by Union during such Day and the quantity of gas which Shipper in good faith nominated on such Day. The term "Daily Demand Rate" shall mean the Monthly demand charge or equivalent pursuant to the C1 Rate Schedule divided by the number of days in the month for which such rate is being calculated.
- 9. <u>Unforeseen Reduction:</u> In addition to the definition of force majeure in Article XI, Section 1 herein, for the purposes of the Contract, it shall also include the unforeseen reduction in natural gas usage and/or capacity of the local transmission system as described in Schedule 1 of the Contract, regardless of the duration of such unforeseen reduction, or any other cause, whether of the kind herein enumerated or otherwise, not within the reasonable control of the party claiming relief hereunder and which, by the exercise of due diligence, such party is unable to prevent or overcome.

XII. DEFAULT AND TERMINATION

In case of the breach or non-observance or non-performance on the part of either party hereto of any covenant, proviso, condition, restriction or stipulation contained in the Contract (but not including herein failure to take or make

delivery in whole or in part of the gas delivered to/by Union hereunder occasioned by any of the reasons provided for in Article XI herein) which has not been waived by the other party, then and in every such case and as often as the same may happen, the non-defaulting party may give written notice to the defaulting party requiring it to remedy such default and in the event of the defaulting party failing to remedy the same within a period of thirty (30) days from receipt of such notice, the non-defaulting party may at its sole option declare the Contract to be terminated and thereupon the Contract shall be terminated and be null and void for all purposes other than and except as to any liability of the parties under the same incurred before and subsisting as of termination. The right hereby conferred upon each party shall be in addition to, and not in derogation of or in substitution for, any other right or remedy which the parties respectively at law or in equity shall or may possess.

XIII. <u>AMENDMENT</u>

Subject to Article XV herein and the ability of Union to amend the applicable rate schedules and price schedules, with the approval of the OEB (if required), no amendment or modification of the Contract shall be effective unless the same shall be in writing and signed by each of the Shipper and Union.

XIV. NON-WAIVER AND FUTURE DEFAULT

No waiver of any provision of the Contract shall be effective unless the same shall be in writing and signed by the party entitled to the benefit of such provision and then such waiver shall be effective only in the specific instance and for the specified purpose for which it was given. No failure on the part of Shipper or Union to exercise, and no course of dealing with respect to, and no delay in exercising, any right, power or remedy under the Contract shall operate as a waiver thereof.

XV. LAWS, REGULATIONS AND ORDERS

The Contract and the respective rights and obligations of the parties hereto are subject to all present and future valid laws, orders, rules and regulations of any competent legislative body, or duly constituted authority now or hereafter having jurisdiction and the Contract shall be varied and amended to comply with or conform to any valid order or direction of any board, tribunal or administrative agency which affects any of the provisions of the Contract.

XVI. <u>RESERVED FOR FUTURE USE</u>

N/A

XVII. <u>RENEWALS</u>

The Contract will continue in full force and effect beyond the Initial Term, automatically renewing for a period of one (1) year, and every one (1) year thereafter. Shipper or Union may reduce the contract demands or terminate the Contract, with notice in writing to the other party, at least two (2) years prior to the expiration thereof.

XVIII. SERVICE CURTAILMENT

- 1. <u>Capacity Sharing:</u> Where requests for interruptible service hereunder exceed the capacity available for such Service, Union will authorize nominations from shippers and allocate capacity as per Union's procedures and policies and shippers shall be so advised. Any interruptible service provided herein are subordinate to any and all firm service supplied by Union, and subordinate to Union's own operational or system requirements.
- 2. <u>Capacity Procedures:</u> Union reserves the right to change its procedures and policies for sharing interruptible capacity and will provide Shipper with two (2) months' notice of any such change.

- 3. <u>Maintenance:</u> Union's facilities from time to time may require maintenance or construction. In the event that such event occurs and in Union's sole opinion, acting reasonably, may impact its ability to meet Shipper's requirements, Union shall provide at least ten (10) days' notice to the Shipper, except in the case of emergencies. In the event the maintenance impacts Union's ability to meet Shipper's requirements, Union shall not be liable for any damages and shall not be deemed to be in breach of the Contract. To the extent that Union's ability to receive or deliver gas is impaired, Demand Charge Relief shall be calculated and credited to Shipper's invoice in accordance with Article XI, Section 8 herein. Union shall use reasonable efforts to determine a mutually acceptable period during which such maintenance or construction will occur and also to limit the extent and duration of any impairments. Union will endeavour to schedule and complete the maintenance and construction, that can be scheduled and completed, and which would normally be expected to impact on Union's ability to meet its obligations of any Contract Year, during the period from April 1 through to October 31.
- 4. <u>Shipper's Facilities:</u> Shipper shall complete and maintain a plan which depicts all of Shipper's production storage facilities including all emergency shut off valves and emergency equipment and provide a copy to Union upon Union's request. Shipper shall provide to Union the names and telephone numbers of those persons whom Union may contact in the event of an emergency situation arising within the Shipper's facilities.

XIX. <u>SHIPPER'S REPRESENTATIONS AND WARRANTIES</u>

- 1. <u>Shipper's Warranty:</u> Shipper warrants that it will, if required, maintain, or have maintained on its behalf, all external approvals including the governmental, regulatory, import/export permits and other approvals or authorizations that are required from any federal, state or provincial authorities for the gas quantities to be handled under the Contract. Shipper further warrants that it shall maintain in effect the Facilitating Agreements.
- 2. <u>Financial Representations:</u> Shipper represents and warrants that the financial assurances (including the Initial Financial Assurances and Security), if any, shall remain in place throughout the term hereof unless Shipper and Union agree otherwise. Shipper shall notify Union in the event of any change to the financial assurances (including the Initial Financial Assurances and Security), if any, throughout the term hereof. Should Union have reasonable grounds to believe that Shipper will not be able to perform or continue to perform any of its obligations under the Contract for any reason (a "Material Event"), then Shipper shall within fourteen (14) days of receipt of written notice by Union, obtain and provide to Union a letter of credit or other security in the form and amount reasonably required by Union (the "Security"). In the event that Shipper does not provide to Union such Security, Union may deem a default in accordance with the provisions of Article XII herein.

In the event that Shipper in good faith, reasonably believes that it should be entitled to reduce the amount of or value of the Security previously provided, it may request such a reduction from Union and to the extent that the Material Event has been mitigated or eliminated, Union shall return all or a portion of the Security to Shipper within fourteen (14) Business Days after receipt of the request.

3. <u>License:</u> Shipper represents and warrants to Union that Shipper possesses all licenses and permits needed to inject gas into, store gas in, and remove gas from the pool.

XX. <u>MISCELLANEOUS PROVISIONS</u>

- 1. <u>Assignment:</u> Shipper may not assign the Contract without the written consent of Union and, if required, the approval of the OEB. Should Union consent to the assignment, and if OEB approval is needed, Union will apply for OEB approval with all costs of the application to be paid by Shipper.
- 2. <u>Title to Gas:</u> Shipper represents and warrants to Union that Shipper shall have good and marketable title to, or legal authority to deliver to Union, all gas delivered to Union hereunder. Furthermore, Shipper hereby agrees to indemnify and save Union harmless from all suits, actions, debts, accounts, damages, costs, losses and expenses arising from or out of claims of any or all third parties to such gas or on account of Taxes, or other charges thereon.

XXI. <u>PRECONDITIONS TO TRANSPORTATION SERVICES</u>

- 1. <u>Union Conditions:</u> The obligations of Union to provide Services hereunder are subject to the following conditions precedent, which are for the sole benefit of Union and which may be waived or extended in whole or in part in the manner provided in the Contract:
 - a. Union shall have obtained, in form and substance satisfactory to Union, and all conditions shall have been satisfied under, all governmental, regulatory and other third party approvals, consents, orders and authorizations, that are required to provide the Services; and,
 - b. Union shall have obtained all internal approvals that are necessary or appropriate to provide the Services; and,
 - c. Union shall have received from Shipper the requisite financial assurances reasonably necessary to ensure Shipper's ability to honour the provisions of the Contract (the "Initial Financial Assurances"). The Initial Financial Assurances, if required, will be as determined solely by Union; and,
 - d. Shipper and Union shall have entered into the Interruptible Service HUB Contract or equivalent (the "Facilitating Agreement") with Union; and,
 - e. Shipper shall have paid any amounts owing pursuant to Schedule 1 Aid to Construction; and,
 - f. With regard to the Union Expansion Facilities:
 - i. Union shall have obtained, in form and substance satisfactory to Union, and all conditions shall have been satisfied under, all governmental, regulatory and other third party approvals, consents, orders and authorizations required to construct the Union Expansion Facilities;
 - ii. Union shall have obtained all internal approvals that are necessary or appropriate to construct the Union Expansion Facilities;
 - iii. Union shall have completed and placed into service the Union Expansion Facilities; and,
 - g. Shipper shall, at Shipper's own cost and expense, have obtained a registered lease or freehold ownership in Union's favour for the Union Expansion Facilities located at the Pool Station satisfactory to Union and sufficient to provide Union with free uninterrupted access to, from, under and above the Pool Station for a term (and extended terms) identical to the Contract, plus sixty (60) days (such land rights being referred to as the "Pool Station Land Rights"), and shall provide Union with a bona fide copy of such agreements prior to Union commencing the construction of the Union Expansion Facilities.
- 2. <u>Shipper Conditions:</u> The obligations of Shipper hereunder are subject to the following conditions precedent, which are for the sole benefit of Shipper and which may be waived or extended in whole or in part in the manner provided in the Contract:
 - a. Shipper shall, as required, have entered into the necessary contracts with Union and/or others to facilitate the Services contemplated herein, including contracts for upstream and downstream transportation, and shall specifically have an executed and valid Facilitating Agreement; and shall, as required, have entered into the necessary contracts to purchase the gas quantities handled under the Contract; and,
 - b. Shipper shall have obtained, in form and substance satisfactory to Shipper, and all conditions shall have been satisfied under, all governmental, regulatory and other third party approvals, consents, orders and authorizations, that are required from federal, state, or provincial authorities for the gas quantities handled under the Contract; and,

- c. Shipper shall have obtained all internal approvals that are necessary or appropriate for the Shipper to execute the Contract.
- 3. <u>Satisfaction of Conditions:</u> Union and Shipper shall each use due diligence and reasonable efforts to satisfy and fulfil the conditions precedent specified in this Article XXI Section 1 a, c, d, e, f i., f iii., and g and Section 2 a and b. Each party shall notify the other forthwith in writing of the satisfaction or waiver of each condition precedent for such party's benefit. If a party concludes that it will not be able to satisfy a condition precedent that is for its benefit, such party may, upon written notice to the other party, terminate the Contract and upon the giving of such notice, the Contract shall be of no further force and effect and each of the parties shall be released from all further obligations thereunder.
- 4. <u>Non-Satisfaction of Conditions:</u> If any of the conditions precedent in this Article XXI Section 1 c or Section 2 are not satisfied or waived by the party entitled to the benefit of that condition by the Conditions Date as such term is defined in the Contract, then either party may, upon written notice to the other party, terminate the Contract and upon the giving of such notice, the Contract shall be of no further force and effect and each of the parties shall be released from all further obligations hereunder, provided that any rights or remedies that a party may have for breaches of the Contract prior to such termination and any liability a party may have incurred before such termination shall not thereby be released.

Effective 2021-01-01 Rate M17 Page 1 of 2

ENBRIDGE GAS INC. UNION SOUTH TRANSPORTATION RATES

(A) Applicability

The charges under this rate schedule shall be applicable to a distributor in Union South who is located east of Dawn and who enters into a contract with Enbridge for the transportation of gas for distribution to its customers. Transportation Services under this rate schedule is transportation on Enbridge's pipeline facilities from any Applicable Receipt Point to the distributor's delivery area.

Applicable Receipt Points Dawn* Kirkwall Parkway (TCPL)

* Dawn as a receipt point: Dawn (TCPL), Dawn (Facilities) and Dawn (Vector).

(B) Rates

The identified rates represent maximum prices for service. These rates may change periodically. Multi-year prices may also be negotiated, which may be higher than the identified rates.

1. Monthly Charge

A Monthly Charge shall be applied to each distributor and is applicable to such distributor's delivery area. Should a new delivery area be served under this rate schedule, a distributor specific charge would be established at that time.

| | Monthly Charge | | |
|-------------|-------------------|--|--|
| South Bruce | \$ 2,032.69 | | |

2. Firm Transportation

| | Monthly Demand | Fuel and Commodity Charges | | | | | | |
|---|---------------------------------------|----------------------------|--------------|-----------------------|-------------|-----|---------------|--|
| | <u>Charge(s)</u> (applied to daily | Utility Sup | oplied Fuel | Shipper Supplied Fuel | | | | |
| | | Fuel and Commodity Charge | | Fuel Ratio | | | Commodity | |
| | contract demand) | Apr.1-Oct.31 | Nov.1-Mar.31 | Apr.1-Oct.31 | Nov.1-Mar.3 | 1 | <u>Charge</u> | |
| | Rate/GJ | Rate/GJ | Rate/GJ | <u>%</u> | <u>%</u> | AND | Rate/GJ | |
| | | | | | | | | |
| Dawn to Delivery Area | \$4.506 | \$0.011 | \$0.025 | 0.333% | 0.795% | | | |
| Kirkwall to Delivery Area or Dawn | \$2.764 | \$0.005 | \$0.005 | 0.165% | 0.165% | | | |
| Parkway (TCPL) to Delivery Area or Dawn | \$2.764 | \$0.010 | \$0.005 | 0.312% | 0.165% | | | |
| Facility Carbon Charge (applied to all quanities transported) | | \$0.002 | \$0.002 | | | | \$0.002 | |

3. Authorized Overrun

Authorized Overrun will be payable on all quantities transported in excess of Enbridge's contractual obligation on any day. The Authorized Overrun charges payable will be calculated at the following rates. Authorized Overrun will be authorized at Enbridge's sole discretion.

Fuel and Commodity Charges

| | Utility Supplied Fuel | | | | | |
|--|-----------------------|---------------------------|--------------|--------------|------------|---------------|
| | Fuel and Com | Fuel and Commodity Charge | | Fuel Ratio | | |
| | Apr.1-Oct.31 | Nov.1-Mar.31 | Apr.1-Oct.31 | Nov.1-Mar.31 | 1 | <u>Charge</u> |
| | Rate/GJ | Rate/GJ | <u>%</u> | <u>%</u> | <u>and</u> | Rate/GJ |
| Dawn to Delivery Area | \$0.179 | \$0.194 | 0.978% | 1.441% | | \$0.148 |
| Kirkwall to Delivery Area or Dawn | \$0.116 | \$0.116 | 0.810% | 0.810% | | \$0.091 |
| Parkway (TCPL) to Delivery Area or Dawn | \$0.121 | \$0.116 | 0.958% | 0.810% | | \$0.091 |
| Facility Carbon Charge (applied to all quanities transported) | \$0.002 | \$0.002 | | | | \$0.002 |

Effective 2021-01-01 **Rate M17** Page 2 of 2

4. Nomination Variances

Nomination variances shall be handled in accordance with the applicable Limited Balancing Agreement.

(C) Terms of Service

The General Terms & Conditions applicable to this rate schedule shall be in accordance with the attached Schedule "A".

(D) Nominations

Nominations under this rate schedule shall be in accordance with the attached Schedule "B".

(E) Receipt and Delivery Points and Pressures

Receipt and Delivery Points and Pressures under this rate schedule shall be in accordance with the attached Schedule "C".

Effective January 1, 2021 Implemented January 1, 2021 O.E.B. Order # EB-2020-0095

Supersedes EB-2020-0195 Rate Schedule effective October 1, 2020.

RATE M17 GENERAL TERMS & CONDITIONS

I. <u>DEFINITIONS</u>

Capitalized terms not defined herein shall have the meaning given to them in the associated M17 Transportation Agreement or M17 Rate Schedule, as applicable, and except where the context expressly requires or states another meaning, the following terms, when used in these General Terms & Conditions and in any contract into which these General Terms & Conditions are incorporated, shall be construed to have the following meanings:

"Authorized Overrun" shall mean the amount by which Shipper exceeds its Contract Demand; provided such exceedance is not incurred during a period of interruption;

"Available Capacity" shall mean at any time, Enbridge's remaining available capacity to provide Transportation Services;

"Average Heat Value" means the average forecasted heating value of all gas to be received by Enbridge for the applicable Delivery Area for the applicable period.

"Business Day" shall mean any day, other than Saturday, Sunday or any days on which national banks in the Province of Ontario are authorized to close;

"Contract" shall refer to the Contract to which these General Terms & Conditions shall apply, and into which they are incorporated;

"Contract Year" shall mean a period of three hundred and sixty-five (365) consecutive days; provided however, that any such period which contains a date of February 29 shall consist of three hundred and sixty-six (366) consecutive days, commencing on November 1 of each year; except for the first Contract Year which shall commence on the Commencement Date and end on the first October 31 that follows such date;

"cricondentherm hydrocarbon dewpoint" shall mean the highest hydrocarbon dewpoint temperature on the phase envelope;

"cubic metre" shall mean the volume of gas which occupies one cubic metre when such gas is at a temperature of 15 degrees Celsius, and at a pressure of 101.325 kilopascals absolute;

"Day" shall mean a period of twenty-four (24) consecutive hours beginning at 10:00 a.m. Eastern Clock Time. The reference date for any Day shall be the calendar date upon which the twenty-four (24) hour period shall commence;

"delivery" shall mean any gas that is delivered by Enbridge into Shipper's possession, or to the possession of Shipper's agent;

"Delivery Area" shall mean the area in which the applicable Shipper Delivery Point(s) is/are located;

"Eastern Clock Time" shall mean the local clock time in the Eastern Time Zone on any Day;

"Expansion Facilities" shall mean any new facilities to be constructed by Enbridge in order to provide Transportation Services;

"firm" shall mean service not subject to curtailment or interruption except under Articles XI, XII and XVIII herein;

"Firm Hourly Quantity" means the maximum quantity of gas that may flow during any hourly period;

"gas" shall mean gas as defined in the <u>Ontario Energy Board Act, 1998</u>, S.O. 1998, c.15, Sch. B, as amended, supplemented or re-enacted from time to time;

"gross heating value" shall mean the total heat expressed in megajoules per cubic metre (MJ/m³) produced by the complete combustion at constant pressure of one (1) cubic metre of gas with air, with the gas free of water vapour and the temperature of the gas, air and products of combustion at standard temperature and all water formed by the combustion reaction condensed to the liquid state;

"hydrocarbon dewpoint" shall mean temperature at a specific pressure where hydrocarbon vapour condensation begins;

"Interconnect Operating Agreement" shall mean the interconnect operating agreement between Shipper and Enbridge required to facilitate the Transportation Services;

"Interconnecting Pipeline" shall mean a transportation pipeline that directly connects to the Enbridge pipeline system; provided however, that an interconnection to Enbridge's pipeline system for the purposes of receiving Transportation Services shall not classify Shipper as having an Interconnecting Pipeline.

"Interruptible Service HUB Contract" shall mean a contract between Shipper and Enbridge under which Enbridge provides interruptible HUB service;

"interruptible service" or "Interruptible" shall mean service subject to curtailment or interruption, after notice, at any time;

"joule" (J) shall mean the work done when the point of application of a force of one (1) newton is displaced a distance of one (1) metre in the direction of the force. The term "megajoule" (MJ) shall mean 1,000,000 joules. The term "gigajoule" (GJ) shall mean 1,000,000,000 joules;

"Limited Balancing Agreement" shall mean the limited balancing agreement between Shipper and Enbridge required to facilitate the Transportation Services;

"m³" shall mean cubic metre of gas and "10³m³" shall mean 1,000 cubic metres of gas;

"Month" shall mean the period beginning at 10:00 a.m. Eastern Clock Time on the first day of a calendar month and ending at 10:00 a.m. Eastern Clock Time on the first day of the following calendar month;

"NAESB" shall mean North American Energy Standards Board;

"OEB" means the Ontario Energy Board;

"pascal" (Pa) shall mean the pressure produced when a force of one (1) newton is applied to an area of one (1) square metre. The term "kilopascal" (kPa) shall mean 1,000 pascals;

"receipt" shall mean any gas that is delivered into Enbridge's possession, or the possession of Enbridge's agent;

"Shipper" shall have the meaning as defined in the Contract, and shall also include Shipper's agent(s);

"**specific gravity**" shall mean density of the gas divided by density of air, with both at a temperature of 15 degrees Celsius, and at a pressure of 101.325 kilopascals absolute;

"Taxes" shall mean any tax (other than tax on income or tax on property), duty, royalty, levy, license, fee or charge not included in the charges and rates as per the applicable rate schedule (including but not limited to charges under any form of cap and trade, carbon tax, or similar system) and that is levied, assessed or made by any governmental authority on the gas itself, or the act, right, or privilege of producing, severing, gathering, storing, transporting, handling, selling or delivering gas under the Contract;

"TCPL" means TransCanada PipeLines Limited;

"Unauthorized Overrun" shall mean any amount in excess of the Contract Demand consumed during a period of interruption;

"Wobbe Number" shall mean gross heating value of the gas divided by the square root of its specific gravity.

II. <u>GAS QUALITY</u>

- 1. <u>Natural Gas:</u> The minimum gross heating value of the gas delivered to/by Enbridge hereunder, shall be thirty-six (36) megajoules per cubic metre. The maximum gross heating value of the gas delivered to/by Enbridge hereunder shall be forty point two (40.2) megajoules per cubic metre. The gas to be delivered hereunder to Enbridge may be a commingled supply from Shipper's gas sources of supply. The gas to be delivered by Enbridge may be a commingled supply from Shipper's gas sources of supply. The gas to be delivered by Enbridge may be a commingled supply from Enbridge's sources of gas supply; provided, however, that helium, natural gasoline, butane, propane and other hydrocarbons, except methane, may be removed prior to delivery to Shipper. Further, Enbridge may subject, or permit the subjection of, the gas to compression, dehydration, cooling, cleaning and other processes.
- 2. <u>Freedom from objectionable matter</u>: The gas to be delivered to/by Enbridge hereunder,
 - a. shall be commercially free from bacteria, sand, dust, gums, crude oils, lubricating oils, liquids, chemicals or compounds used in the production, treatment, compression or dehydration of the gas or any other objectionable substance in sufficient quantity so as to render the gas toxic, unmerchantable or cause injury to, or interference with, the proper operation of the lines, regulators, meters or other appliances through which it flows,
 - b. shall not contain more than seven (7) milligrams of hydrogen sulphide per cubic metre of gas, nor more than four hundred and sixty (460) milligrams of total sulphur per cubic metre of gas,
 - c. shall not contain more than five (5) milligrams of mercaptan sulphur per cubic metre of gas,
 - d. shall not contain more than two point zero (2.0) mole percent of carbon dioxide in the gas,
 - e. shall not contain more than zero point four (0.4) mole percent of oxygen in the gas,
 - f. shall not contain more than zero point five (0.5) mole percent of carbon monoxide in the gas,
 - g. shall not contain more than four point zero (4.0) mole percent of hydrogen in the gas,
 - h. shall not contain more than sixty-five (65) milligrams of water vapour per cubic metre of gas,
 - i. shall not have a cricondentherm hydrocarbon dewpoint exceeding minus eight (-8) degrees Celsius,
 - j. shall have Wobbe Number from forty seven point five (47.5) megajoules per cubic metre of gas to fifty one point fourty six (51.46) megajoules per cubic metre of gas, maximum of one point five (1.5) mole percent of butane plus (C4+) in the gas, and maximum of four point zero (4.0) mole percent of total inerts in the gas in order to be interchangeable with other Interconnecting Pipeline gas.
- 3. <u>Non-conforming Gas:</u> In addition to any other right or remedy of a party, each party shall be entitled to refuse to accept delivery of any gas which does not conform to any of the specifications set out in this Article II.
- 4. <u>Quality of Gas Received:</u> The quality of the gas to be received by Enbridge hereunder is to be of a merchantable quality and in accordance with the quality standards as set out by Enbridge in this Article II, but, Enbridge will also accept gas of a quality as set out in any other Interconnecting Pipeline's general terms and conditions, provided that all Interconnecting Pipelines accept such quality of gas. In addition to any other right or remedy of a party, each party shall be entitled to refuse to accept delivery of any gas which does not conform to any of the specifications set out in herein.

III. <u>MEASUREMENTS</u>

1. <u>Transportation, and/or Unit</u>: The unit of the gas delivered to Enbridge shall be a gigajoule. The unit of gas transported by Enbridge shall be a gigajoule. The unit of gas delivered by Enbridge shall be a gigajoule or a cubic metre (m³) or one thousand cubic metres (10³m³), at Enbridge's discretion.

2. Determination of Volume and Energy:

- a. The volume and energy amounts determined under the Contract shall be determined in accordance with the <u>Electricity</u> and <u>Gas Inspection Act (Canada)</u>, RSC 1985, c E-4- (the "Act") and the <u>Electricity and Gas Inspection Regulations</u>, SOR 86/131 (the "**Regulations**"), and any documents issued under the authority of the Act and Regulations and any amendments thereto.
- b. The supercompressibility factor shall be determined in accordance with either the "Manual for Determination of Supercompressibility Factors for Natural Gas" (PAR Project NX-19) published in 1962 or with American Gas Association Transmission Measurement Committee Report No. 8, Nov. 1992, at Enbridge's discretion, all as amended from time to time.
- c. The volume and/or energy of the gas delivered to/by Enbridge hereunder shall be determined by the measurement equipment designated in Article VII herein.
- d. Upon request by Enbridge, Shipper shall obtain measurement of the total quantity of gas received by Enbridge hereunder from the Interconnecting Pipeline. Such measurement shall be done in accordance with established practices between Enbridge and the Interconnecting Pipeline.
- e. Where there is no site specific energy measurement, Enbridge's Average heat Value will be used to convert volumes to energy.

IV. RECEIPT POINT AND DELIVERY POINT

1. Unless otherwise specified in the Contract, the point or points of receipt and point or points of delivery for all gas to be covered hereunder shall be on the outlet side of the measuring stations located at or near the point or points of connection specified in the Contract, where possession of the gas changes from one party to the other as per Schedule "C".

V. POSSESSION OF AND RESPONSIBILITY FOR GAS

- 1. <u>Possession of Gas:</u> Enbridge accepts no responsibility for any gas prior to such gas being delivered to Enbridge at the Receipt Point or after its delivery by Enbridge at the Delivery Point. As between the parties hereto, Enbridge shall be deemed to be in control and possession of and responsible for all such gas from the time that such gas enters Enbridge's system until such gas is delivered to Shipper.
- 2. <u>Liability:</u> Shipper agrees that Enbridge is not a common carrier and is not an insurer of Shipper's gas, and that Enbridge shall not be liable to Shipper or any third party for loss of gas in Enbridge's possession, except to the extent such loss is caused entirely by Enbridge's negligence or wilful misconduct.

VI. FACILITIES ON SHIPPER'S PROPERTY

- 1. <u>Construction and Maintenance</u>: Enbridge may construct, maintain and operate on Shipper's property at the Delivery Point a measuring station properly equipped with a meter or meters and any other necessary measuring equipment for properly measuring the gas delivered under the Contract. Shipper will grant to Enbridge a lease and/or rights-of-way over property of Shipper as required by Enbridge to install such facilities and to connect same to Enbridge's pipeline.
- 2. <u>Entry:</u> Enbridge, its servants, agents and each of them may at any reasonable time on notice (except in cases of emergency) to Shipper or his duly authorized representative enter Shipper's property for the purpose of constructing, maintaining, removing, operating and/or repairing station equipment.

3. <u>Property:</u> The said station and equipment will be and remain the property of Enbridge notwithstanding it is constructed on and attached to the realty of Shipper, and Enbridge may remove it upon termination of the Contract and will do so if so requested by Shipper.

VII. MEASURING EQUIPMENT

- 1. <u>Metering by Enbridge</u>: Enbridge will install and operate meters and related equipment as required and in accordance with the Act and Regulations referenced in Article III herein.
- 2. <u>Metering by Others:</u> In the event that all or any gas delivered to/by Enbridge hereunder is measured by a meter that is owned and operated by an Interconnecting Pipeline, then Enbridge and Shipper agree to accept that metering for the purpose of determining the volume and energy of gas delivered to/by Enbridge on behalf of the Shipper. The standard of measurement and tests for the gas delivered to/by Enbridge hereunder shall be in accordance with the general terms and conditions as incorporated in that Interconnecting Pipeline company's gas tariff as approved by its regulatory body.
- 3. <u>Check Measuring Equipment:</u> Shipper may install, maintain and operate, at the Delivery Point such check measuring equipment as desired, provided that such equipment shall be so installed as not to interfere with the operation of Enbridge's measuring equipment at or near the Delivery Point, and shall be installed, maintained and operated in conformity with the same standards and specifications applicable to Enbridge's metering facilities.
- 4. <u>Rights of Parties</u>: The measuring equipment installed by either party, together with any building erected by it for such equipment, shall be and remain its property. However, Enbridge and Shipper shall have the right to have representatives present at the time of any installing, reading, cleaning, changing, repairing, inspecting, testing, calibrating, or adjusting done in connection with the other's measuring equipment used in measuring or checking the measurement of deliveries of gas by Enbridge under the Contract. Either party will give the other party reasonable notice of its intention to carry out the acts herein specified. The records from such measuring equipment shall remain the property of its owner, but upon request each will submit to the other its records and charts, together with calculations therefrom, for inspection and verification, subject to return within ten (10) days after receipt thereof.
- 5. <u>Calibration and Test of Measuring Equipment:</u> The accuracy of Enbridge's measuring equipment shall be verified by Enbridge at reasonable intervals, and if requested, in the presence of representatives of Shipper, but Enbridge shall not be required to verify the accuracy of such equipment more frequently than once in any thirty (30) day period. In the event either party notifies the other that it desires a special test of any measuring equipment, the parties shall co-operate to secure a prompt verification of the accuracy of such equipment. The expense of any such special test, if called for by Shipper, shall be borne by Shipper if the measuring equipment tested is found to be in error by not more than two per cent (2%). If, upon test, any measuring equipment is found to be in error by not more than two per cent (2%). If, upon test, any measuring equipment is not be considered accurate in computing receipts and deliveries of gas, but such equipment shall be adjusted at once to record as near to absolute accuracy as possible. If the test conducted shows a percentage of inaccuracy greater than two percent (2%), the financial adjustment, if any, shall be calculated in accordance with the Act and Regulations, as may be amended from time to time and in accordance with any successor statutes and regulations.
- 6. <u>Preservation of Metering Records</u>: Enbridge and Shipper shall each preserve for a period of at least six (6) years all test data, and other relevant records.
- 7. Error in Metering or Meter Failure at Delivery Point

In the event Enbridge's meter is out of service, or registered inaccurately, the volume or quantity of gas shall be determined by Enbridge as follows:

a. by using the registration of any check meter or meter, if installed and accurately registering; or, in the absence of a. then;

b. by correcting the error if the percentage of error is ascertainable by calibration, tests or mathematical calculation; or in the absence of both a. and b., then;

c. by estimating the quantity of gas delivered during periods under similar conditions when the meter was registering accurately.

VIII. BILLING

- 1. <u>Monthly Billing Date:</u> Enbridge shall render bills on or before the tenth (10th) day of each month for all Transportation Services furnished during the preceding Month. Such charges may be based on estimated quantities, if actual quantities are unavailable in time to prepare the billing. Enbridge shall provide, in a succeeding Month's billing, an adjustment based on any difference between actual quantities and estimated quantities, without any interest charge. If presentation of a bill to Shipper is delayed after the tenth (10th) day of the month, then the time of payment shall be extended accordingly, unless Shipper is responsible for such delay.
- 2. <u>Right of Examination</u>: Both Enbridge and Shipper shall have the right to examine at any reasonable time the books, records and charts of the other to the extent necessary to verify the accuracy of any statement, chart or computation made under or pursuant to the provisions of the Contract.
- 3. <u>Amendment of Statements:</u> For the purpose of completing a final determination of the actual quantities of gas handled in any of the Transportation Services to Shipper, the parties shall have the right to amend their statement for a period equal to the time during which the Interconnecting Pipeline retains the right to amend its statements, which period shall not exceed three (3) years from the date of termination of the Contract.

IX. <u>PAYMENTS</u>

- 1. <u>Monthly Payments:</u> Shipper shall pay the invoiced amount directly into Enbridge's bank account as directed on the invoice on or before the twentieth (20th) day of each month. If the payment date is not a Business Day, then payment must be received in Enbridge's account on the first Business Day preceding the twentieth (20th) day of the month.
- 2. <u>Remedies for Non-payment:</u> Should Shipper fail to pay all of the amount of any bill as herein provided when such amount is due,
 - a. Shipper shall pay to Enbridge interest on the unpaid portion of the bill accruing at a rate per annum equal to the minimum commercial lending rate of Enbridge's principal banker in effect from time to time from the due date until the date of payment; and,
 - b. If such failure to pay continues for thirty (30) days after payment is due, Enbridge, in addition to any other remedy it may have under the Contract, may suspend Services until such amount is paid. Notwithstanding such suspension, all demand charges shall continue to accrue hereunder as if such suspension were not in place.

If Shipper in good faith disputes the amount of any such bill or part thereof Shipper shall pay to Enbridge such amounts as it concedes to be correct. At any time thereafter, within twenty (20) days of a demand made by Enbridge, Shipper shall furnish financial assurances satisfactory to Enbridge, guaranteeing payment to Enbridge of the amount ultimately found due upon such bill after a final determination. Such a final determination may be reached either by agreement, arbitration decision or judgement of the courts, as may be the case. Enbridge shall not be entitled to suspend Services because of such non-payment unless and until default occurs in the conditions of such financial assurances or default occurs in payment of any other amount due to Enbridge hereunder.

Notwithstanding the foregoing, Shipper is not relieved from the obligation to continue its deliveries of gas to Enbridge under the terms of any agreement, where Shipper has contracted to deliver specified quantities of gas to Enbridge.

3. <u>Billing Adjustments:</u> If it shall be found that at any time or times Shipper has been overcharged or undercharged in any form whatsoever under the provisions of the Contract and Shipper shall have actually paid the bills containing such overcharge or undercharge, Enbridge shall refund the amount of any such overcharge and interest shall accrue from and including the first day of such overcharge as paid to the date of refund and shall be calculated but not compounded at a rate per annum determined each day during the calculation period to be equal to the minimum commercial lending rate of Enbridge's principal banker, and the Shipper shall pay the amount of any such undercharge, but without interest. In the event Enbridge renders

a bill to Shipper based upon measurement estimates, the required adjustment to reflect actual measurement shall be made on the bill next following the determination of such actual measurement, without any charge of interest. In the event an error is discovered in the amount billed in any statement rendered by Enbridge, such error shall be adjusted by Enbridge. Such overcharge, undercharge or error shall be adjusted by Enbridge on the bill next following its determination (where the term "bill next following" shall mean a bill rendered at least fourteen (14) days after the day of its determination), provided that claim therefore shall have been made within three (3) years from the date of the incorrect billing. In the event any refund is issued with Shipper's bill, the aforesaid date of refund shall be deemed to be the date of the issue of bill.

- 4. <u>Taxes:</u> In addition to the charges and rates as per the applicable rate schedules and price schedules, Shipper shall pay all Taxes which are imposed currently or subsequent to the execution of the Contract by any legal authority having jurisdiction and any amount in lieu of such Taxes paid or payable by Enbridge.
- 5. Set Off: If Shipper shall, at any time, be in arrears under any of its payment obligations to Enbridge under the Contract, then Enbridge shall be entitled to reduce the amount payable by it to Shipper under the Contract, or any other contract, by an amount equal to the amount of such arrears or other indebtedness to Enbridge. In addition to the foregoing remedy, Enbridge may, upon forty-eight (48) hours verbal notice, to be followed by written notice, take possession of any or all of Shipper's gas in Enbridge's possession, which shall be deemed to have been assigned to Enbridge, to reduce such arrears or other indebtedness to Enbridge. Such gas shall be valued at the Day price for gas at Dawn as listed in Canadian Gas Price Reporter (or equivalent) for the Day of set off.

X. <u>ARBITRATION</u>

If and when any dispute, difference or question shall arise between the parties hereto touching the Contract or anything herein contained, or the construction hereof, or the rights, duties or liabilities of the parties in relation to any matter hereunder, the matter in dispute shall be submitted and referred to arbitration within ten (10) days after written request of either party. Upon such request each party shall appoint an arbitrator, and the two so appointed shall appoint a third. A majority decision of the arbitrators shall be final and binding upon both parties. In all other respects the provisions of the <u>Arbitration Act, 1991</u>, or any act passed in amendment thereof or substitution therefore, shall apply to each such submission. Operations under the Contract shall continue, without prejudice, during any such arbitration and the costs attributable to such arbitration shall be shared equally by the parties hereto.

XI. FORCE MAJEURE

- 1. <u>Definition</u>: The term "force majeure" as used herein shall mean acts of God, strikes, lockouts or any other industrial disturbance, acts of the public enemy, sabotage, wars, blockades, insurrections, riots, epidemics, landslides, lightning, earthquakes, fires, storms, floods, washouts, arrests and restraints of governments and people, civil disturbances, explosions, breakage or accident to machinery or lines of pipe, freezing of wells or lines of pipe, inability to obtain materials, supplies, permits or labour, any laws, orders, rules, regulations, acts or restraints of any governmental body or authority (civil or military), any act or omission that is excused by any event or occurrence of the character herein defined as constituting force majeure, any act or omission by parties not controlled by the party having the difficulty and any other similar cases not within the control of the party claiming suspension and which by the exercise of due diligence such party is unable to prevent or overcome.
- 2. <u>Notice:</u> In the event that either the Shipper or Enbridge is rendered unable, in whole or in part, by force majeure, to perform or comply with any obligation or condition of the Contract, such party shall give notice and full particulars of such force majeure in writing delivered by hand, fax or other direct written electronic means to the other party as soon as possible after the occurrence of the cause relied on and subject to the provision of this Article.
- 3. <u>Exclusions:</u> Neither party shall be entitled to the benefit of the provisions of force majeure hereunder if any or all of the following circumstances prevail: the failure resulting in a condition of force majeure was caused by the negligence of the party claiming suspension; the failure was caused by the party claiming suspension where such party failed to remedy the condition by making all reasonable efforts (short of litigation, if such remedy would require litigation); the party claiming suspension failed to resume the performance of such condition obligations with reasonable dispatch; the failure was caused by lack of funds; the party claiming suspension did not, as soon as possible after determining, or within a period within which

it should acting reasonably have determined, that the occurrence was in the nature of force majeure and would affect its ability to observe or perform any of its conditions or obligations under the Contract, give to the other party the notice required hereunder.

- 4. <u>Notice of Remedy:</u> The party claiming suspension shall likewise give notice as soon as possible after the force majeure condition is remedied, to the extent that the same has been remedied, and that such party has resumed or is then in a position to resume the performance of the obligations and conditions of the Contract.
- 5. <u>Obligation to Perform</u>: An event of force majeure on Enbridge's system will excuse the failure to deliver gas by Enbridge or the failure to accept gas by Enbridge hereunder, and both parties shall be excused from performance of their obligations hereunder, except for payment obligations, to the extent of and for the duration of the force majeure.
- 6. <u>Upstream or Downstream Force Majeure:</u> An event of force majeure upstream or downstream of Enbridge's system shall not relieve Shipper of any payment obligations.
- 7. <u>Delay of Firm Transportation Services:</u> Despite Article XI herein, if Enbridge is prevented, by reason of an event of force majeure on Enbridge's system from delivering gas on the Day or Days upon which Enbridge has accepted gas from Shipper, Enbridge shall thereafter make all reasonable efforts to deliver such quantities as soon as practicable and on such Day or Days as are agreed to by Shipper and Enbridge. If Enbridge accepts such gas on this basis, Shipper shall not receive any demand charge relief as contemplated under Article XI herein.
- 8. Demand Charge Relief for Firm Transportation Services: Despite Article XI herein, if on any Day Enbridge fails to accept gas from Shipper by reason of an event of force majeure on Enbridge's system and fails to deliver the quantity of gas nominated hereunder by Shipper up to the firm Contract Demand for that Contract, then for that Day the Monthly Demand Charge shall be reduced by an amount equal to the applicable Daily Demand Rate, as defined in this paragraph, multiplied by the difference between the quantity of gas actually delivered by Enbridge during such Day and the quantity of gas which Shipper in good faith nominated on such Day. The term "Daily Demand Rate" shall mean the Monthly Demand Charge or equivalent pursuant to the M17 Rate Schedule divided by the number of days in the month for which such rate is being calculated.
- 9. <u>Proration of Firm Transportation Services:</u> If, due to the occurrence of an event of force majeure as outlined above, the capacity for gas deliveries by Enbridge is impaired, it will be necessary for Enbridge to curtail Shipper's gas receipts to Enbridge hereunder, via proration based on utilization of such facilities for the Day. This prorating shall be determined by multiplying the capability of such facilities as available downstream of the impairment on the Day, by a fraction where the numerator is Shipper's nominated firm quantity and the denominator is the total of all such nominated firm quantities for nominated services and planned consumption for in-franchise customers on the Day. For the purposes of this Article XI, firm services shall mean all firm services provided by Enbridge to in-franchise customers and ex-franchise shippers.

XII. DEFAULT AND TERMINATION

In case of the breach or non-observance or non-performance on the part of either party hereto of any covenant, proviso, condition, restriction or stipulation contained in the Contract (but not including herein failure to take or make delivery in whole or in part of the gas delivered to/by Enbridge hereunder occasioned by any of the reasons provided for in Article XI herein) which has not been waived by the other party, then and in every such case and as often as the same may happen, the non-defaulting party may give written notice to the defaulting party requiring it to remedy such default and in the event of the defaulting party failing to remedy the same within a period of thirty (30) days from receipt of such notice, the non-defaulting party may at its sole option declare the Contract to be terminated and thereupon the Contract shall be terminated and be null and void for all purposes other than and except as to any liability of the parties under the same incurred before and subsisting as of termination. The right hereby conferred upon each party shall be in addition to, and not in derogation of or in substitution for, any other right or remedy which the parties respectively at law or in equity shall or may possess.

XIII. <u>AMENDMENT</u>

Subject to Article XV herein and the ability of Enbridge to amend the applicable rate schedules and price schedules, with the approval of the OEB (if required), no amendment or modification of the Contract shall be effective unless the same shall be in writing and signed by each of the Shipper and Enbridge.

XIV. NON-WAIVER AND FUTURE DEFAULT

No waiver of any provision of the Contract shall be effective unless the same shall be in writing and signed by the party entitled to the benefit of such provision and then such waiver shall be effective only in the specific instance and for the specified purpose for which it was given. No failure on the part of Shipper or Enbridge to exercise, and no course of dealing with respect to, and no delay in exercising, any right, power or remedy under the Contract shall operate as a waiver thereof.

XV. LAWS, REGULATIONS AND ORDERS

The Contract and the respective rights and obligations of the parties hereto are subject to all present and future valid laws, orders, rules and regulations of any competent legislative body, or duly constituted authority now or hereafter having jurisdiction and the Contract shall be varied and amended to comply with or conform to any valid order or direction of any board, tribunal or administrative agency which affects any of the provisions of the Contract.

XVI. intentionally blank

XVII. <u>RENEWALS</u>

Contracts with an Initial Term of five (5) years or greater will continue in full force and effect beyond the Initial Term, automatically renewing for a period of one (1) year, and every one (1) year thereafter. Shipper may reduce the Contract Demand or terminate the Contract with notice in writing by Shipper at least two (2) years prior to the expiration thereof.

XVIII. <u>SERVICE CURTAILMENT</u>

1. <u>Right to Curtail:</u> Enbridge shall have the right to curtail or not to schedule part or all of Transportation Services, in whole or in part, on all or a portion of its pipeline system at any time for reasons of force majeure or when, in Enbridge sole discretion, acting reasonably, capacity or operating conditions so require or it is desirable or necessary to make modifications, repairs or operating changes to its pipeline system. Enbridge shall provide Shipper such notice of such curtailment as is reasonable under the circumstances. If due to any cause whatsoever Enbridge is unable to receive or deliver the quantities of Gas which Shipper has requested, then Enbridge shall order curtailment by all Shippers affected and to the extent necessary to remove the effect of the disability. Enbridge has a priority of service policy to determine the order of service curtailment. In order to place services on the priority of service list, Enbridge considers the following business principles: appropriate level of access to core services, customer commitment, encouraging appropriate contracting, materiality, price and term, and promoting and enabling in-franchise consumption.

The Priority ranking for all services utilizing Enbridge's storage, transmission and distribution system as applied to both infranchise and ex-franchise services are as follows; with number 1 having the highest priority and the last interrupted.

- 1. Firm In-franchise Transportation and Distribution services and firm Ex-franchise services (Note 1)
- 2. In-franchise Interruptible Distribution services
- 3. C1/M12 IT Transport and IT Exchanges with Take or Pay rates
- 4. Balancing (Hub Activity) < = 100 GJ/d; Balancing (Direct Purchase) < = 500 GJ/d; In-franchise distribution authorized overrun (Note 3)
- 5. C1/M12 IT Transport and IT Exchanges at premium rates
- 6. C1/M12/M17 Overrun < = 20% of CD (Note 4)
- 7. Balancing (Direct Purchase) > 500 GJ/d
- 8. Balancing (Hub Activity) > 100 GJ/d; C1/M12 IT Transport and IT Exchanges

- 9. C1/M12/M17 Overrun > 20% of CD
- 10. C1/M12 IT Transport and IT Exchanges at a discount
- 11. Late Nominations
 - Notes:
 - 1. Nominated services must be nominated on the NAESB Timely Nomination Cycle otherwise they are considered to be late nomination and are therefore interruptible.
 - 2. Higher value or more reliable IT is contemplated in the service and contract, when purchase at market competitive prices.
 - 3. Captures the majority of customers that use Direct Purchase balancing transactions.
 - 4. Captures the majority of customers that use overrun.
- 2. <u>Capacity Procedures:</u> Enbridge reserves the right to change its procedures for sharing interruptible capacity and will provide Shipper with two (2) months prior notice of any such change.
- 3. <u>Maintenance</u>: Enbridge's facilities from time to time may require maintenance or construction. If such maintenance or construction is required, and in Enbridge's sole opinion, acting reasonably, such maintenance or construction may impact Enbridge's ability to meet Shipper's requirements, Enbridge shall provide at least ten (10) days' notice to Shipper, except in the case of an emergency. In the event the maintenance impacts Enbridge's ability to meet Shipper's requirements, Enbridge shall not be liable for any damages and shall not be deemed in breach of the Contract. To the extent that Enbridge's ability to accept and/or deliver Shipper's gas is impaired, the Monthly Demand Charge shall be reduced in accordance with Article XI Section 8 and available capacity allocated in accordance with Article XI Section 9 herein.

Enbridge shall use reasonable efforts to determine a mutually acceptable period during which such maintenance or construction will occur and also to limit the extent and duration of any impairments. Enbridge will endeavour to schedule and complete the maintenance and construction, which would normally be expected to impact on Enbridge's ability to meet Shipper's requirements, during the period from April 1 through to November 1.

XIX. SHIPPER'S REPRESENTATIONS AND WARRANTIES

- 1. <u>Shipper's Warranty:</u> Shipper warrants that it will, if required, maintain, or have maintained on its behalf, all external approvals including the governmental, regulatory, import/export permits and other approvals or authorizations that are required from any federal, state or provincial authorities for the gas quantities to be handled under the Contract. Shipper further warrants that it shall maintain in effect the Facilitating Agreement, Interconnect Operating Agreement and Limited Balancing Agreement.
- 2. <u>Financial Representations:</u> Shipper represents and warrants that the financial assurances (including the Initial Financial Assurances and Security) (if any) shall remain in place throughout the term hereof, unless Shipper and Enbridge agree otherwise. Shipper shall notify Enbridge in the event of any change to the financial assurances throughout the term hereof. Should Enbridge have reasonable grounds to believe that Shipper will not be able to perform or continue to perform any of its obligations under the Contract as a result of one of the following events ("Material Event");
 - a. Shipper is in default, which default has not been remedied, of the Contract or is in default of any other material contract with Enbridge or another party; or,
 - b. Shipper's corporate or debt rating falls below investment grade according to at least one nationally recognized rating agency; or,
 - c. Shipper ceases to be rated by a nationally recognized agency; or,
 - d. Shipper has exceeded credit available as determined by Enbridge from time to time,

then Shipper shall within fourteen (14) days of receipt of written notice by Enbridge, obtain and provide to Enbridge a letter of credit or other security in the form and amount reasonably required by Enbridge (the "Security"). The Security plus the Initial Financial Assurances shall not exceed twelve (12) months of Monthly Demand Charges (in accordance with Article IX

herein) multiplied by Contract Demand. In the event that Shipper does not provide to Enbridge such Security within such fourteen (14) day period, Enbridge may deem a default under the Default and Termination provisions of Article XII herein.

In the event that Shipper in good faith, reasonably believes that it should be entitled to reduce the amount of or value of the Security previously provided, it may request such a reduction from Enbridge and to the extent that the Material Event has been mitigated or eliminated, Enbridge shall return all or a portion of the Security to Shipper within fourteen (14) Business Days after receipt of the request.

XX. MISCELLANEOUS PROVISIONS

- 1. Permanent Assignment: Shipper may assign the Contract to a third party ("Assignee"), up to the Contract Demand, (the "Capacity Assigned"). Such assignment shall require the prior written consent of Enbridge and release of obligations by Enbridge for the Capacity Assigned from the date of assignment. Such consent and release shall not be unreasonably withheld and shall be conditional upon the Assignee providing, amongst other things, financial assurances as per Article XXI herein. Any such assignment will be for the full rights, obligations and remaining term of the Contract as relates to the Capacity Assigned.
- 2. Temporary Assignment: Shipper may, upon notice to Enbridge, assign all or a part of its service entitlement under the Contract (the "Assigned Quantity") and the corresponding rights and obligations to an Assignee on a temporary basis for not less than one calendar month. Such assignment shall not be unreasonably withheld and shall be conditional upon the Assignee executing a Facilitating Agreement. Notwithstanding such assignment, Shipper shall remain obligated to Enbridge to perform and observe the covenants and obligations contained herein in regard to the Assigned Quantity to the extent that Assignee fails to do so.
- 3. Title to Gas: Shipper represents and warrants to Enbridge that Shipper shall have good and marketable title to, or legal authority to deliver to Enbridge, all gas delivered to Enbridge hereunder. Furthermore, Shipper hereby agrees to indemnify and save Enbridge harmless from all suits, actions, debts, accounts, damages, costs, losses and expenses arising from or out of claims of any or all third parties to such gas or on account of Taxes, or other charges thereon.
- 4. Limited Balancing Agreement and Interconnect Operating Agreement: Shipper shall be required to have a Limited Balancing Agreement and Interconnect Operating Agreement with Enbridge to enable the provision of Transportation Services, such agreement to expire no earlier than the day the Contract expires.

XXI. PRECONDITIONS TO TRANSPORTATION SERVICES

This Article XXI is only applicable if Enbridge and Shipper have <u>not</u> entered into a precedent agreement related to the Transportation Services.

- 1. <u>Enbridge Conditions</u>: The obligations of Enbridge to provide Transportation Services hereunder are subject to the following conditions precedent, which are for the sole benefit of Enbridge and which may be waived or extended in whole or in part in the manner provided in the Contract:
 - a. Enbridge shall have obtained, in form and substance satisfactory to Enbridge, and all conditions shall have been satisfied under, all governmental, regulatory and other third party approvals, consents, orders and authorizations, that are required to provide the Transportation Services;
 - b. Enbridge shall have obtained all internal approvals that are necessary or appropriate to provide the transportation Services;
 - c. Enbridge shall have received from Shipper the requisite financial assurances reasonably necessary to ensure Shipper's ability to honour the provisions of the Contract (the "Initial Financial Assurances"). The Initial Financial Assurances, if required, will be as determined solely by Enbridge; and,

- d. Shipper and Enbridge shall have entered into the Interruptible Service HUB Contract or equivalent (the "Facilitating Agreement"), a Limited Balancing Agreement and an Interconnect Operating Agreement.
- 2. <u>Shipper Conditions:</u> The obligations of Shipper hereunder are subject to the following conditions precedent, which are for the sole benefit of Shipper and which may be waived or extended in whole or in part in the manner provided in the Contract:
 - a. Shipper shall, as required, have entered into the necessary contracts with Enbridge and/or others to facilitate the Transportation Services contemplated herein, including contracts for upstream and downstream transportation, and shall specifically have an executed and valid Facilitating Agreement, Interconnect Operating Agreement and Limited Balancing Agreement; and shall, as required, have entered into the necessary contracts to purchase the gas quantities handled under the Contract;
 - b. Shipper shall have obtained, in form and substance satisfactory to Shipper, and all conditions shall have been satisfied under, all governmental, regulatory and other third party approvals, consents, orders and authorizations, that are required from federal, state, or provincial authorities for the gas quantities handled under the Contract; and,
 - c. Shipper shall have obtained all internal approvals that are necessary or appropriate for the Shipper to execute the Contract.
- 3. <u>Satisfaction of Conditions:</u> Enbridge and Shipper shall each use due diligence and reasonable efforts to satisfy and fulfil the conditions precedent specified in this Article XXI Section 1 a, c, and d and Section 2 a and b. Each party shall notify the other forthwith in writing of the satisfaction or waiver of each condition precedent for such party's benefit. If a party concludes that it will not be able to satisfy a condition precedent that is for its benefit, such party may, upon written notice to the other party, terminate the Contract and upon the giving of such notice, the Contract shall be of no further force and effect and each of the parties shall be released from all further obligations thereunder.
- 4. <u>Non-Satisfaction of Conditions:</u> If any of the conditions precedent in this Article XXI Section 1 c or Section 2 are not satisfied or waived by the party entitled to the benefit of that condition by the Conditions Date as such term is defined in the Contract, then either party may, upon written notice to the other party, terminate the Contract and upon the giving of such notice, the Contract shall be of no further force and effect and each of the parties shall be released from all further obligations hereunder, provided that any rights or remedies that a party may have for breaches of the Contract prior to such termination and any liability a party may have incurred before such termination shall not thereby be released.

SCHEDULE "B"

RATE M17 NOMINATIONS

- 1. For Transportation Services required on any Day under the Contract, Shipper shall provide Enbridge with details regarding the quantity of gas it desires to be handled at the applicable Receipt Point(s) and/or Delivery Point(s), and such additional information as Enbridge determines to be necessary (a "Nomination").
- 2. All Nominations shall be submitted by electronic means via Unionline. Enbridge, in its sole discretion, may amend or modify the nominating procedures or Unionline at any time. Nominations shall be submitted so as to be received by Enbridge in accordance with timelines established by Enbridge, which reflect the NAESB standard nomination cycles. Enbridge will accept all Nominations on each of the nomination cycles. Nominations made after the applicable deadline shall not be accepted except at the sole discretion of Enbridge. The nomination cycle timelines are posted on Enbridge's website and the nomination deadlines are provided in Unionline.
- 3. Enbridge shall determine whether or not all or any portion of the Nomination will be scheduled at each nomination cycle. With respect to each nomination cycle, in the event Enbridge determines that it will not schedule such Nomination, Enbridge shall advise Shipper of the reduced quantity (the "Quantities Available") for Transportation Services at the applicable points as outlined in each nomination cycle. After receiving such advice from Enbridge, but no later than one half hour after the Quantities Available deadline as outlined in each nomination cycle, Shipper shall provide a revised nomination ("Revised Nomination") to Enbridge which shall be no greater than the Quantity Available. If such Revised Nomination is not provided within the time allowed as required above or such Revised Nomination is greater than the Quantities Available, then the Revised Nomination shall be deemed to be the Quantity Available. If the Revised Nomination (delivered with the time allowed as required above) is less than the Quantity Available, then such lesser amount shall be the Revised Nomination.
- 4. For Transportation Services requiring Shipper to provide compressor fuel in kind, the nominated fuel requirements will be calculated by rounding to the nearest whole GJ.
- All Timely Nominations shall have rollover options. Specifically, Shippers shall have the ability to nominate for several days, months or years, provided the Nomination start date and end date are within the term of the Transportation Agreement.
- 6. Nominations received after the nomination deadline shall, if accepted by Enbridge, be scheduled after Nominations received before the nomination deadline.
- 7. All Transportation Services are required to be nominated in whole Gigajoules (GJ).
- 8. To the extent Enbridge is unable to complete a Nomination confirmation due to inaccurate, untimely or incomplete data involving an Interconnecting Pipeline entity, Enbridge shall undertake reasonable efforts to confirm the transaction on a non-discriminatory basis until such time that the transaction is adequately verified by the parties, or until such time that Enbridge determines that the Nomination is invalid at which time the Enbridge shall reject the Nomination.
- 9. The daily quantity of gas nominated by Shipper will be delivered by Shipper at rates of flow that are as nearly constant as possible, however, Enbridge shall use reasonable efforts to take receipt of gas on any Day at an hourly rate of flow up to one twentieth (1/20th) of the quantity received for that Day. Enbridge shall have the right to limit Transportation Services when on any Day the cumulative hourly imbalance between receipts and deliveries exceeds one twentieth (1/20th) of the quantity handled for that Day, for each applicable Transportation Service.
- 10. The parties hereto recognize that with respect to Transportation Services, on any day, receipts of gas by Enbridge and deliveries of gas by Enbridge may not always be exactly equal, but each party shall cooperate with the other in order to balance as nearly as possible the quantities transacted on a daily basis, and any imbalances arising shall be allocated

SCHEDULE "B"

to the Limited Balancing Agreement and shall be subject to the respective terms and charges contained therein, and shall be resolved in a timely manner.

11. Shipper may designate via *Unionline* access request form, a third party as agent for purposes of providing a Nomination, and for giving and receiving notices related to Nominations, and Enbridge shall only accept nominations from the agent. Any such designation, if acceptable to Enbridge, shall be effective following the receipt and processing of the written notice and will remain in effect until revoked in writing by Shipper.

SCHEDULE "C"

RATE M17 RECEIPT AND DELIVERY POINTS AND PRESSURES

1. Receipt Points

The following defines each Receipt Point:

| DAWN (FACILITIES): | Enbridge's Compressor Station site situated in the northwest corner of Lot Twenty-Five (25), Concession II, in the Township of Dawn-Euphemia, in the County of Lambton. |
|------------------------|---|
| DAWN (TCPL): | At the junction of Enbridge's and TCPL's facilities, at or adjacent to Dawn (Facilities). |
| DAWN (VECTOR): | At the junction of Enbridge's and Vector Pipeline Limited Partnership's ("Vector") facilities, at or adjacent to Dawn (Facilities) |
| <u>PARKWAY (TCPL):</u> | At the junction of Enbridge's and TCPL's facilities, at or adjacent to Enbridge's facilities situated in the Part Lot 9 and Part Lot 10, Concession IX, New Survey, Town of Milton, Regional Municipality of Halton (now part of City of Mississauga) |
| <u>KIRKWALL:</u> | At the junction of Enbridge's and TCPL's facilities at or adjacent to Enbridge's facilities situated in Part Lot Twenty-Five (25), Concession 7, Town of Flamborough. |

2. Delivery Points:

Delivery Points will be as set out in Schedule 1 of the Contract.

3. Receipt and Delivery Pressures:

(a) All gas tendered by or on behalf of Shipper to Enbridge shall be tendered at the Receipt Point at Enbridge's prevailing pressure at that Receipt Point, or at such pressure as per operating agreements between Enbridge and the applicable Interconnecting Pipeline, as amended or restated from time to time.

(b) All gas tendered by or on behalf of Enbridge to Shipper shall be tendered at the Delivery Point at such pressure as per the Interconnect Agreement between Enbridge and Shipper, as amended or restated from time to time.

(c) Under no circumstances shall Enbridge be obligated to receive gas hereunder at pressures exceeding the maximum allowable operating pressures prescribed under any applicable governmental regulations; nor shall Enbridge be required to make any physical deliveries or to accept any physical receipts which its existing facilities cannot accommodate.

\$0.002

Effective 2021-01-01 Rate C1 Page 1 of 2

ENBRIDGE GAS INC. UNION SOUTH CROSS FRANCHISE TRANSPORTATION RATES

(A) Applicability

To a Shipper who enters into a Contract with Union for delivery by Shipper of gas to Union at one of Union's points listed below for redelivery by Union to Shipper at one of Union's points.

| Applicable Points | (1) | (2) |
|-------------------|-----------|-------|
| | Ojibway | WDA |
| | St. Clair | NDA |
| | Dawn* | SSMDA |
| | Parkway | SWDA |
| | Kirkwall | CDA |
| | Bluewater | EDA |

*Dawn as a receipt point: Dawn (TCPL), Dawn (Facilities), Dawn (Tecumseh), Dawn (Vector) and Dawn (TSLE). *Dawn as a delivery point: Dawn (Facilities).

(B) Services

Transportation Service under this rate schedule is transportation on Union's pipeline facilities between any two Points as specified in Section (A), column 1.

(C) Rates

The identified rates (excluding gas supply charges, if applicable) represent maximum prices for service. These rates may change periodically. Multi-year prices may also be negotiated, which may be higher than the identified rates.

Transportation Service (1):

| | | Monthly Demand | Fuel and Commodity Charges | | | | | |
|----|---------------------------------------|-------------------|----------------------------|---------------------------|-----------------------|--------------|------------|-----------|
| | | Charges | Union Su | oplied Fuel | Shipper Supplied Fuel | | | |
| | | (applied to daily | Fuel and Com | Fuel and Commodity Charge | | Ratio | | Commodity |
| | | contract demand) | Apr.1-Oct.31 | Nov.1-Mar.31 | Apr.1-Oct.31 | Nov.1-Mar.31 | | Charge |
| | | Rate/GJ | Rate/GJ | Rate/GJ | <u>%</u> | <u>%</u> | <u>AND</u> | Rate/GJ |
| a) | Firm Transportation | | | | _ | _ | | |
| | Between: | | | | | | | |
| | St.Clair & Dawn | \$2.534 | \$0.007 | \$0.009 | 0.216% | 0.278% | | |
| | Ojibway & Dawn | \$2.534 | \$0.015 | \$0.010 | 0.468% | 0.317% | | |
| | Bluewater & Dawn | \$2.534 | \$0.007 | \$0.009 | 0.216% | 0.278% | | |
| | From: | | | | | | | |
| | Parkway to Kirkwall | \$0.865 | \$0.010 | \$0.005 | 0.312% | 0.165% | | |
| | Parkway to Dawn | \$0.865 | \$0.010 | \$0.005 | 0.312% | 0.165% | | |
| | Kirkwall to Dawn | \$1.525 | \$0.005 | \$0.005 | 0.165% | 0.165% | | |
| | Dawn to Kirkwall | \$3.110 | \$0.011 | \$0.025 | 0.333% | 0.795% | | |
| | Dawn to Parkway | \$3.665 | \$0.019 | \$0.034 | 0.607% | 1.084% | | |
| | Kirkwall to Parkway | \$0.555 | \$0.014 | \$0.014 | 0.439% | 0.453% | | |
| b) | Firm Transportation between two point | nts within Dawn | | | | | | |
| | Dawn to Dawn-Vector | \$0.031 | n/a | n/a | 0.355% | 0.165% | | |

 Dawn to Dawn-TCPL
 \$0.144
 n/a
 n/a
 0.165%
 0.368%

\$0.002

\$0.002

- c) Interruptible Transportation between two points within Dawn* *includes Dawn (TCPL), Dawn Facilities, Dawn (Tecumseh), Dawn (Vector) and Dawn (TSLE) 0.165% 0.165%
- Carbon Charge (applied to all quantities transported) Facility Carbon Charge
- e) Interruptible and Short Term (1 year or less) Firm Transportation: \$75.00

Effective 2021-01-01 **Rate C1** <u>Page 2 of 2</u>

Authorized Overrun:

The following Overrun rates are applied to any quantities transported in excess of the Contract parameters. Overrun will be authorized at Union's sole discretion. Authorized overrun for short-term firm transportation is available at negotiated rates.

| | | Union Supplied Fuel | | Shipper Supplied Fuel | | | | |
|----|---|---------------------------|--------------|-----------------------|--------------|------------|---------------|--|
| | | Fuel and Commodity Charge | | Fuel Ratio | | | Commodity | |
| | | Apr.1-Oct.31 | Nov.1-Mar.31 | Apr.1-Oct.31 | Nov.1-Mar.31 | | <u>Charge</u> | |
| | | Rate/GJ | Rate/GJ | <u>%</u> | <u>%</u> | <u>AND</u> | Rate/GJ | |
| a) | Firm Transportation | | | | | | | |
| | Between: | | | | | | | |
| | St.Clair & Dawn | \$0.090 | \$0.092 | 0.216% | 0.278% | | \$0.083 | |
| | Ojibway & Dawn | \$0.098 | \$0.093 | 0.468% | 0.317% | | \$0.083 | |
| | Bluewater & Dawn | \$0.090 | \$0.092 | 0.216% | 0.278% | | \$0.083 | |
| | From: | | | | | | | |
| | Parkway to Kirkwall | \$0.151 | \$0.146 | 0.958% | 0.810% | | \$0.120 | |
| | Parkway to Dawn | \$0.151 | \$0.146 | 0.958% | 0.810% | | \$0.120 | |
| | Kirkwall to Dawn | \$0.076 | \$0.076 | 0.810% | 0.810% | | \$0.050 | |
| | Dawn to Kirkwall | \$0.133 | \$0.148 | 0.978% | 1.441% | | \$0.102 | |
| | Dawn to Parkway | \$0.160 | \$0.175 | 1.253% | 1.730% | | \$0.120 | |
| | Kirkwall to Parkway | \$0.053 | \$0.053 | 1.085% | 1.099% | | \$0.018 | |
| b) | Firm Transportation between two points within Dawn | | | | | | | |
| , | Dawn to Dawn-Vector | n/a | n/a | 0.355% | 0.165% | | \$0.001 | |
| | Dawn to Dawn-TCPL | n/a | n/a | 0.165% | 0.368% | | \$0.005 | |
| c) | Carbon Charge (applied to all quantities transported) | | | | | | | |
| · | Facility Carbon Charge | \$0.002 | \$0.002 | | | | \$0.002 | |

Unauthorized Overrun:

The Unauthorized Overrun rate shall be the higher of the reported daily spot price of gas at either, Dawn, Parkway, Niagara, Iroquois or Chicago in the month of or the month following the month in which the overrun occurred plus 25% for all usage on any day in excess of 102% of Union's contractual obligation.

Notes for Section (C) Rates:

(1) A demand charge of \$0.073/GJ/day/month will be applicable to customers contracting for firm all day transportation service in addition to the demand charges appearing on this schedule for all firm transportation service paths.

(D) Terms of Service

The General Terms & Conditions applicable to this rate schedule shall be in accordance with the attached Schedule "A" for contracts in effect before October 1, 2010. The General Terms & Conditions applicable to this rate schedule shall be in accordance with the attached Schedule "A 2010" for contracts in effect on or after October 1, 2010.

(E) Nominations

Nominations under this rate schedule shall be in accordance with the attached Schedule "B" for contracts in effect before October 1, 2010. Nominations under this rate schedule shall be in accordance with the attached Schedule "B 2010" for contracts in effect on or after October 1, 2010.

(F) Receipt and Delivery Points and Pressures

Receipt and Delivery Points and Pressures under this rate schedule shall be in accordance with Schedule "C 2010" for contracts in effect on or after October 1, 2010.

Effective January 1, 2021 Implemented January 1, 2021 O.E.B. Order # EB-2020-0095

Supersedes EB-2020-0195 Rate Schedule effective October 1, 2020.

UNION SOUTH - RATE C1 GENERAL TERMS & CONDITIONS

<u>I.</u> <u>DEFINITIONS</u>

Except where the context expressly requires or states another meaning, the following terms, when used in these General Terms & Conditions and in any contract into which these General Terms & Conditions are incorporated, shall be construed to have the following meanings:

- 1. "Contract" shall refer to the Contract to which these General Terms & Conditions shall apply, and into which they are incorporated;
- 2. "cubic metre" shall mean the volume of gas which occupies one cubic metre when such gas is at a temperature of 15 degrees Celsius, and at a pressure of 101.325 kilopascals absolute;
- 3. "day" shall mean a period of twenty-four (24) consecutive hours beginning at 9:00 a.m. Central Standard time. The reference date for any day shall be the calendar date upon which the twenty-four (24) hour period shall commence;
- 4. "delivery" shall mean any gas that is delivered by Union into Shipper's possession, or to the possession of Shipper's agent;
- 5. "firm" shall mean service not subject to curtailment or interruption except under Articles XI and XII of this Schedule "A";
- 6. "gas" shall mean gas as defined in the Ontario Energy Board Act, 1998, S.O. 1998, c.15, Sch. B, as amended, supplemented or re-enacted from time to time;
- 7. "gross heating value" shall mean the total heat expressed in megajoules per cubic metre (MJ/m³) produced by the complete combustion at constant pressure of one (1) cubic metre of gas with air, with the gas free of water vapour and the temperature of the gas, air and products of combustion at standard temperature and all water formed by the combustion reaction condensed to the liquid state;
- 8. "interruptible service" shall mean service subject to curtailment or interruption, after notice, at any time;
- 9. "Interconnecting Pipeline" shall mean a pipeline that directly connects to the Union pipeline system;
- 10. "joule" (J) shall mean the work done when the point of application of a force of one (1) newton is displaced a distance of one (1) metre in the direction of the force. The term "megajoule" (MJ) shall mean 1,000,000 joules. The term "gigajoule" (GJ) shall mean 1,000,000 joules;
- 11. "limited interruptible service" shall mean gas service subject to interruption or curtailment on a limited number of days as specified in the Contract;
- 12. "m³" shall mean cubic metre of gas and "10³m³" shall mean 1,000 cubic metres of gas;
- 13. "month" shall mean the period beginning at 9:00 a.m. Central Standard time on the first day of a calendar month and ending at 9:00 a.m. Central Standard time on the first day of the following calendar month;
- 14. "OEB" means the Ontario Energy Board;
- 15. "pascal" (Pa) shall mean the pressure produced when a force of one (1) newton is applied to an area of one (1) square metre. The term "kilopascal" (kPa) shall mean 1,000 pascals;
- 16. "receipt" shall mean any gas that is delivered into Union's possession, or the possession of Union's agent;
- 17. "Shipper" shall have the meaning as defined in the Contract and shall also include Shipper's agent(s);

- 18. "TCPL" means TransCanada PipeLines Limited;
- 19. "cricondentherm hydrocarbon dewpoint" shall mean the highest hydrocarbon dewpoint temperature on the phase envelope;
- 20. "hydrocarbon dewpoint" shall mean temperature at a specific pressure where hydrocarbon vapour condensation begins;
- 21. "specific gravity" shall mean density of the gas divided by density of air, with both at a temperature of 15 degrees Celsius, and at a pressure of 101.325 kilopascals absolute;
- 22. "Wobbe Number" shall mean gross heating value of the gas divided by the square root of its specific gravity;
- 23. "Union" shall mean Enbridge Gas Inc. operating as Union Gas.

II. GAS QUALITY

- 1. <u>Natural Gas:</u> The minimum gross heating value of the gas delivered to/by Union hereunder, shall be thirty-six (36) megajoules per cubic metre. The maximum gross heating value of the gas delivered to/by Union hereunder shall be forty point two (40.2) megajoules per cubic metre. The gas to be delivered hereunder to Union may be a commingled supply from Shipper's gas sources of supply. The gas to be delivered by Union may be a commingled supply from Union's sources of gas supply; provided, however, that helium, natural gasoline, butane, propane and other hydrocarbons, except methane, may be removed prior to delivery to Shipper. Further, Union may subject, or permit the subjection of, the gas to compression, dehydration, cooling, cleaning and other processes.
- 2. Freedom from objectionable matter: The gas to be delivered to/by Union hereunder,
 - a. shall be commercially free from bacteria, sand, dust, gums, crude oils, lubricating oils, liquids, chemicals or compounds used in the production, treatment, compression or dehydration of the gas or any other objectionable substance in sufficient quantity so as to render the gas toxic, unmerchantable or cause injury to, or interference with, the proper operation of the lines, regulators, meters or other appliances through which it flows,
 - b. shall not contain more than seven (7) milligrams of hydrogen sulphide per cubic metre of gas, nor more than four hundred and sixty (460) milligrams of total sulphur per cubic metre of gas,
 - c. shall not contain more than five (5) milligrams of mercaptan sulphur per cubic metre of gas,
 - d. shall not contain more than two point zero (2.0) molar percent by volume of carbon dioxide in the gas,
 - e. shall not contain more than zero point four (0.4) molar percent by volume of oxygen in the gas,
 - f. shall not contain more than zero point five (0.5) molar percent by volume of carbon monoxide in the gas,
 - g. shall not contain more than four point zero (4.0) molar percent by volume of hydrogen in the gas,
 - h. shall not contain more than sixty-five (65) milligrams of water vapour per cubic metre of gas,
 - i. shall not have a cricondentherm hydrocarbon dewpoint exceeding minus eight (-8) degrees Celsius,
 - j. shall have Wobbe Number from forty seven point fifty (47.50) megajoules per cubic metre of gas to fifty one point forty six (51.46) megajoules per cubic metre of gas, maximum of one point five (1.5) mole percent by volume of butane plus (C4+) in the gas, and maximum of four point zero (4.0) mole percent by volume of total inerts in the gas in order to be interchangeable with other Interconnecting Pipeline gas.

- 3. <u>Non-conforming Gas:</u> In addition to any other right or remedy of a party, each party shall be entitled to refuse to accept delivery of any gas which does not conform to any of the specifications set out in this Article II.
- 4. <u>Quality of Gas Received</u>: The quality of the gas to be received by Union hereunder is to be of a merchantable quality and in accordance with the quality standards as set out by Union in this Article II, but, Union will also accept gas of a quality as set out in any other Interconnecting Pipeline's general terms and conditions, provided that all Interconnecting Pipelines accept such quality of gas. In addition to any other right or remedy of a party, each party shall be entitled to refuse to accept delivery of any gas which does not conform to any of the specifications set out in Union's C1 Rate Schedule.

III. MEASUREMENTS

- 1. <u>Storage, Transportation, and/or Sales Unit</u>: The unit of the gas delivered to Union shall be a megajoule or a gigajoule. The unit of gas transported or stored by Union shall be a megajoule or a gigajoule. The unit of gas delivered by Union shall be a megajoule, a gigajoule, a cubic metre (m³) or one thousand cubic metres (10³m³) at Union's discretion.
- 2. <u>Determination of Volume and Energy:</u>
 - a. The volume and energy amounts determined under the Contract shall be determined in accordance with the <u>Electricity and Gas Inspection Act (Canada)</u>, RSC 1985, c E-4- (the "Act") and the <u>Electricity and Gas</u> <u>Inspection Regulations</u>, SOR 86/131 (the "**Regulations**"), and any documents issued under the authority of the Act and Regulations and any amendments thereto.
 - b. The supercompressibility factor shall be determined in accordance with either the "Manual for Determination of Supercompressibility Factors for Natural Gas" (PAR Project NX-19) published in 1962 or with American Gas Association Transmission Measurement Committee Report No. 8, Nov. 1992, at Union's discretion, all as amended from time to time.
 - c. The volume and/or energy of the gas delivered to/by Union hereunder shall be determined by the measurement equipment designated in Article VII herein.
 - d. Upon request by Union, Shipper shall obtain measurement of the total quantity of gas received by Union hereunder from the Interconnecting Pipeline. Such measurement shall be done in accordance with established practices between Union and the Interconnecting Pipeline.

IV. RECEIPT POINT AND DELIVERY POINT

- 1. Unless otherwise specified in the Contract, the point or points of receipt for all gas to be covered hereunder shall be on the outlet side of the measuring stations located at or near the point or points of connection specified in the Contract, where Union takes possession of the gas.
- 2. Unless otherwise specified in the Contract, the point or points of delivery for all gas to be covered hereunder shall be on the outlet side of the measuring stations located at or near the point or points of connection as specified in the Contract where Shipper takes possession of the gas.

V. POSSESSION OF AND RESPONSIBILITY FOR GAS

Intentionally blank

VI. FACILITIES ON SHIPPER'S PROPERTY

Except under those conditions where Union is delivering to TCPL for TCPL or Shipper at Union's Parkway Point of Delivery, or to an Interconnecting Pipeline, or where otherwise specified in the Contract, the following will apply:

- 1. <u>Construction and Maintenance:</u> Union, at its own expense may construct, maintain and operate on Shipper's property at the delivery point a measuring station properly equipped with a meter or meters and any other necessary measuring equipment for properly measuring the gas redelivered under the Contract. Shipper will grant to Union a lease and/or rights-of-way over property of Shipper as required by Union to install such facilities and to connect same to Union's pipeline.
- 2. <u>Entry:</u> Union, its servants, agents and each of them may at any reasonable time on notice (except in cases of emergency) to Shipper or his duly authorized representative enter Shipper's property for the purpose of constructing, maintaining, removing, operating and/or repairing station equipment.
- 3. <u>Property:</u> The said station and equipment will be and remain the property of Union notwithstanding it is constructed on and attached to the realty of Shipper, and Union may at its own expense remove it upon termination of the Contract and will do so if so requested by Shipper.

VII. MEASURING EQUIPMENT

- 1. <u>Metering by Union</u>: Union will install and operate meters and related equipment as required and in accordance with the Act and Regulations referenced in Article III herein.
- 2. <u>Metering by Others</u>: In the event that all or any gas delivered to/by Union hereunder is measured by a meter that is owned and operated by an Interconnecting Pipeline, then Union and Shipper agree to accept that metering for the purpose of determining the volume and energy of gas delivered to/by Union on behalf of the Shipper. The standard of measurement and tests for the gas delivered to/by Union hereunder shall be in accordance with the general terms and conditions as incorporated in that Interconnecting Pipeline company's gas tariff as approved by their regulatory body.
- 3. <u>Check Measuring Equipment:</u> Shipper may install, maintain and operate, at the redelivery point, at its own expense, such check measuring equipment as desired, provided that such equipment shall be so installed as not to interfere with the operation of Union's measuring equipment at or near the delivery point, and shall be installed, maintained and operated in conformity with the same standards and specifications applicable to Union's metering facilities.
- 4. <u>Rights of Parties:</u> The measuring equipment installed by either party, together with any building erected by it for such equipment, shall be and remain its property. However, Union and Shipper shall have the right to have representatives present at the time of any installing, reading, cleaning, changing, repairing, inspecting, testing, calibrating, or adjusting done in connection with the other's measuring equipment used in measuring or checking the measurement of deliveries of gas to/by Union under the Contract. Either party will give the other party reasonable notice of its intention to carry out the acts herein specified. The records from such measuring equipment shall remain the property of their owner, but upon request each will submit to the other its records and charts, together with calculations therefrom, for inspection and verification, subject to return within ten (10) days after receipt thereof.
- 5. <u>Calibration and Test of Measuring Equipment:</u> The accuracy of Union's measuring equipment shall be verified by Union at reasonable intervals, and if requested, in the presence of representatives of Shipper, but Union shall not be required to verify the accuracy of such equipment more frequently than once in any thirty (30) day period. In the event either party notifies the other that it desires a special test of any measuring equipment, the parties shall co-operate to secure a prompt verification of the accuracy of such equipment. The expense of any such special test, if called for by Shipper, shall be borne by Shipper if the measuring equipment tested is found to be in error by not more than two per cent (2%). If, upon test, any measuring equipment is found to be in error by not more than two per cerdings of such equipment shall be considered accurate in computing receipts and deliveries of gas, but such equipment shall be adjusted at once to record as near to absolute accuracy as possible. If the test conducted shows a percentage of inaccuracy greater than two percent (2%), the financial adjustment, if any, shall be calculated in accordance with the Act and Regulations, as may be amended from time to time and in accordance with any successor statutes and regulations.

- 6. <u>Preservation of Metering Records:</u> Union and Shipper shall each preserve for a period of at least six (6) years all test data, and other relevant records.
- 7. <u>Error in Metering or Meter Failure</u>: In the event of an error in metering or a meter failure, (such error or failure being determined through check measurement by Union or any other available method), then Shipper shall enforce its rights as Shipper with the Interconnecting Pipeline(s) to remedy such error or failure including enforcing any inspection and/or verification rights and procedures.

VIII. BILLING

- 1. <u>Monthly Billing Date:</u> Union shall render bills on or before the 10th day of each month for all services furnished during the preceding month. Such charges may be based on estimated quantities, if actual quantities are unavailable in time to prepare the billing. Union shall provide, in a succeeding month's billing, an adjustment based on any difference between actual quantities and estimated quantities, without any interest charge. If presentation of a bill to Shipper is delayed after the 10th day of the month, then the time of payment shall be extended accordingly, unless Shipper is responsible for such delay.
- 2. <u>Right of Examination</u>: Both Union and Shipper shall have the right to examine at any reasonable time the books, records and charts of the other to the extent necessary to verify the accuracy of any statement, chart or computation made under or pursuant to the provisions of the Contract.

IX. PAYMENTS

- 1. <u>Monthly Payments</u>: Shipper shall pay the invoiced amount directly into Union's bank account as directed on the invoice on or before the twentieth (20th) day of each month. If the payment date is not a business day, then payment must be received in Union's account on the first business day preceding the twentieth (20th) day of the month.
- 2. <u>Remedies for Non-payment:</u> Should Shipper fail to pay all of the amount of any bill as herein provided when such amount is due,
 - a. Shipper shall pay to Union interest on the unpaid portion of the bill accruing at a rate per annum equal to the minimum commercial lending rate of Union's principal banker in effect from time to time from the due date until the date of payment.
 - b. If such failure to pay continues for thirty (30) days after payment is due, Union, in addition to any other remedy it may have under the Contract, may suspend service(s) until such amount is paid. Notwithstanding such suspension, all demand charges shall continue to accrue hereunder as if such suspension were not in place.

If Shipper in good faith disputes the amount of any such bill or part thereof Shipper shall pay to Union such amounts as it concedes to be correct. At any time thereafter, within twenty (20) days of a demand made by Union, Shipper shall furnish financial assurances satisfactory to Union, guaranteeing payment to Union of the amount ultimately found due upon such bill after a final determination. Such a final determination may be reached either by agreement, arbitration decision or judgement of the courts, as may be the case. Union shall not be entitled to suspend service(s) because of such non-payment unless and until default occurs in the conditions of such financial assurances or default occurs in payment of any other amount due to Union hereunder.

Notwithstanding the foregoing paragraph(s), Shipper is not relieved from the obligation to continue its deliveries of gas to Union under the terms of any agreement, where Shipper has contracted to deliver specified quantities of gas to Union.

3. <u>Billing Adjustments:</u> If it shall be found that at any time or times Shipper has been overcharged or undercharged in any form whatsoever under the provisions of the Contract and Shipper shall have actually paid the bills containing such

overcharge or undercharge, Union shall refund the amount of any such overcharge and interest shall accrue from and including the first day of such overcharge as paid to the date of refund and shall be calculated but not compounded at a rate per annum determined each day during the calculation period to be equal to the minimum commercial lending rate of Union's principal banker, and the Shipper shall pay the amount of any such undercharge, but without interest. In the event Union renders a bill to Shipper based upon measurement estimates, the required adjustment to reflect actual measurement shall be made on the bill next following the determination of such actual measurement, without any charge of interest. In the event an error is discovered in the amount billed in any statement rendered by Union, such error shall be adjusted by Union. Such overcharge, undercharge or error shall be adjusted by Union on the bill next following shall mean a bill rendered at least fourteen (14) days after the day of its determination), provided that claim therefore shall have been made within six (6) years from the date of the incorrect billing. In the event any refund is issued with Shipper's gas bill, the aforesaid date of refund shall be deemed to be the date of the issue of bill.

X. ARBITRATION

If and when any dispute, difference or question shall arise between the parties hereto touching the Contract or anything herein contained, or the construction hereof, or the rights, duties or liabilities of the parties in relation to any matter hereunder, the matter in dispute shall be submitted and referred to arbitration within ten (10) days after written request of either party. Upon such request each party shall appoint an arbitrator, and the two so appointed shall appoint a third. A majority decision of the arbitrators shall be final and binding upon both parties. In all other respects the provisions of the Arbitration Act of the Province of Ontario, or any act passed in amendment thereof or substitution therefore, shall apply to each such submission. Operations under the Contract shall continue, without prejudice, during any such arbitration and the costs attributable to such arbitration shall be shared equally by the parties hereto.

XI. FORCE MAJEURE

- 1. The term "force majeure" as used herein shall mean acts of God, strikes, lockouts or any other industrial disturbance, acts of the public enemy, sabotage, wars, blockades, insurrections, riots, epidemics, landslides, lightning, earthquakes, fires, storms, floods, washouts, arrests and restraints of governments and people, civil disturbances, explosions, breakage or accident to machinery or lines of pipe, freezing of wells or lines of pipe, inability to obtain materials, supplies, permits or labour, any laws, orders, rules, regulations, acts or restraints of any governmental body or authority (civil or military), any act or omission that is excused by any event or occurrence of the character herein defined as constituting force majeure, any act or omission by parties not controlled by the party having the difficulty and any other similar cases not within the control of the party claiming suspension and which by the exercise of due diligence such party is unable to prevent or overcome.
- 2. In the event that either the Shipper or Union is rendered unable, in whole or in part, by force majeure, to perform or comply with any obligation or condition of the Contract, such party shall give notice and full particulars of such force majeure in writing delivered by hand, fax or other direct written electronic means to the other party as soon as possible after the occurrence of the cause relied on and subject to the provision of this Article.
- 3. Neither party shall be entitled to the benefit of the provisions of force majeure hereunder if any or all of the following circumstances prevail: the failure resulting in a condition of force majeure was caused by the negligence of the party claiming suspension; the failure was caused by the party claiming suspension where such party failed to remedy the condition by making all reasonable efforts (short of litigation, if such remedy would require litigation); the party claiming suspension failed to resume the performance of such condition obligations with reasonable dispatch; the failure was caused by lack of funds; the party claiming suspension did not, as soon as possible after determining, or within a period within which it should acting reasonably have determined, that the occurrence was in the nature of force majeure and would affect its ability to observe or perform any of its conditions or obligations under the Contract, give to the other party the notice required hereunder.
- 4. The party claiming suspension shall likewise give notice as soon as possible after the force majeure condition is remedied, to the extent that the same has been remedied, and that such party has resumed or is then in a position to resume the performance of the obligations and conditions of the Contract.

- 5. An event of force majeure on Union's system will excuse the failure to deliver gas by Union or the failure to accept gas by Union hereunder, and both parties shall be excused from performance of their obligations hereunder, except for payment obligations, to the extent of and for the duration of the force majeure.
- 6. Upstream or Downstream Force Majeure: An event of force majeure upstream or downstream of Union's system shall not relieve Shipper of any payment obligations.
- 7. Delay of Firm Transportation Services: Despite Article XI herein, if Union is prevented, by reason of an event of force majeure on Union's system from delivering gas on the Day or Days upon which Union has accepted gas from Shipper, Union shall thereafter make all reasonable efforts to deliver such quantities as soon as practicable and on such Day or Days as are agreed to by Shipper and Union. If Union accepts such gas on this basis, Shipper shall not receive any demand charge relief as contemplated under Article XI herein.
- 8. Demand Charge Relief for Firm Transportation Services: Despite Article XI herein, if on any Day Union fails to accept gas from Shipper by reason of an event of force majeure on Union's system and fails to deliver the quantity of gas nominated hereunder by Shipper up to the firm Contract Demand for that Contract, then for that Day the Monthly demand charge shall be reduced by an amount equal to the applicable Daily Demand Rate, as defined in this paragraph, multiplied by the difference between the quantity of gas actually delivered by Union during such Day and the quantity of gas which Shipper in good faith nominated on such Day. The term "Daily Demand Rate" shall mean the Monthly demand charge or equivalent pursuant to the C1 Rate Schedule divided by the number of days in the month for which such rate is being calculated.
- 9. If, due to the occurrence of an event of force majeure as outlined above, the capacity for gas deliveries by Union is impaired, it will be necessary for Union to curtail Shipper's gas receipts to Union hereunder, via proration based on utilization of such facilities for the Day. This prorating shall be determined by multiplying the capability of such facilities as available downstream of the impairment on the Day, by a fraction where the numerator is Shipper's nominated firm quantity and the denominator is the total of all such nominated firm quantities for nominated services and planned consumption for in-franchise customers on the Day. For the purposes of this Article XI, firm services shall mean all firm services provided by Union to in-franchise customers and ex-franchise shippers.

XII. DEFAULT AND TERMINATION

In case of the breach or non-observance or non-performance on the part of either party hereto of any covenant, proviso, condition, restriction or stipulation contained in the Contract (but not including herein failure to take or make delivery in whole or in part of the gas delivered to/by Union hereunder occasioned by any of the reasons provided for in Article XI hereof) which has not been waived by the other party, then and in every such case and as often as the same may happen, the Non-defaulting party may give written notice to the Defaulting party requiring it to remedy such default and in the event of the Defaulting party failing to remedy the same within a period of thirty (30) days from receipt of such notice, the Non-defaulting party may at its sole option declare the Contract to be terminated and thereupon the Contract shall be terminated and be null and void for all purposes other than and except as to any liability of the parties under the same incurred before and subsisting as of termination. The right hereby conferred upon each party shall be in addition to, and not in derogation of or in substitution for, any other right or remedy which the parties respectively at law or in equity shall or may possess.

XIII. MODIFICATION

Subject to Union's C1 Rate Schedule, Schedule A, Article XV and the ability of Union to amend the C1 Rate Schedule with the approval of the OEB, no amendment or modification of the Contract shall be effective unless the same shall be in writing and signed by each of the Shipper and Union.

XIV. NON-WAIVER AND FUTURE DEFAULT

Intentionally blank

XV. LAWS, REGULATIONS AND ORDERS

The Contract and the respective rights and obligations of the parties hereto are subject to all present and future valid laws, orders, rules and regulations of any competent legislative body, or duly constituted authority now or hereafter having jurisdiction and the Contract shall be varied and amended to comply with or conform to any valid order or direction of any board, tribunal or administrative agency which affects any of the provisions of the Contract.

UNION SOUTH - RATE C1 GENERAL TERMS & CONDITIONS

I. DEFINITIONS

Except where the context expressly requires or states another meaning, the following terms, when used in these General Terms & Conditions and in any contract into which these General Terms & Conditions are incorporated, shall be construed to have the following meanings:

"Authorized Overrun" shall mean the amount by which Shipper's Authorized Quantity exceeds the Contract Demand;

"Available Capacity" shall mean at any time, Union's remaining available capacity to provide Transportation Services;

"Business Day" shall mean any day, other than Saturday, Sunday or any days on which national banks in the Province of Ontario are authorized to close;

"Contract" shall refer to the Contract to which these General Terms & Conditions shall apply, and into which they are incorporated;

"Contract Year" shall mean a period of three hundred and sixty-five (365) consecutive days; provided however, that any such period which contains a date of February 29 shall consist of three hundred and sixty-six (366) consecutive days, commencing on November 1 of each year; except for the first Contract Year which shall commence on the Commencement Date and end on the first October 31 that follows such date;

"cricondentherm hydrocarbon dewpoint" shall mean the highest hydrocarbon dewpoint temperature on the phase envelope;

"cubic metre" shall mean the volume of gas which occupies one cubic metre when such gas is at a temperature of 15 degrees Celsius, and at a pressure of 101.325 kilopascals absolute;

"Day" shall mean a period of twenty-four (24) consecutive hours beginning at 10:00 a.m. Eastern Clock Time. The reference date for any Day shall be the calendar date upon which the twenty-four (24) hour period shall commence;

"delivery" shall mean any gas that is delivered by Union into Shipper's possession, or to the possession of Shipper's agent;

"Eastern Clock Time" shall mean the local clock time in the Eastern Time Zone on any Day;

"Expansion Facilities" shall mean any new facilities to be constructed by Union in order to provide Transportation Services;

"firm" shall mean service not subject to curtailment or interruption except under Articles XI, XII and XVIII herein;

"gas" shall mean gas as defined in the <u>Ontario Energy Board Act, 1998</u>, S.O. 1998, c.15, Sch. B, as amended, supplemented or re-enacted from time to time;

"gross heating value" shall mean the total heat expressed in megajoules per cubic metre (MJ/m³) produced by the complete combustion at constant pressure of one (1) cubic metre of gas with air, with the gas free of water vapour and the temperature of the gas, air and products of combustion at standard temperature and all water formed by the combustion reaction condensed to the liquid state;

"hydrocarbon dewpoint" shall mean temperature at a specific pressure where hydrocarbon vapour condensation begins;

"Interruptible Service HUB Contract" shall mean a contract between Shipper and Union under which Union provides interruptible HUB service;

"interruptible service" or "Interruptible" shall mean service subject to curtailment or interruption, after notice, at any time;

"Interconnecting Pipeline" shall mean a pipeline that directly connects to the Union pipeline system;

"joule" (J) shall mean the work done when the point of application of a force of one (1) newton is displaced a distance of one (1) metre in the direction of the force. The term "megajoule" (MJ) shall mean 1,000,000 joules. The term "gigajoule" (GJ) shall mean 1,000,000,000 joules;

"Limited Firm" shall mean gas service subject to interruption or curtailment on a limited number of Days as specified in the Contract;

"Loaned Quantities" shall mean those quantities of gas loaned to Shipper under the Facilitating Agreement;

"m³" shall mean cubic metre of gas and "10³m³" shall mean 1,000 cubic metres of gas;

"Month" shall mean the period beginning at 10:00 a.m. Eastern Clock Time on the first day of a calendar month and ending at 10:00 a.m. Eastern Clock Time on the first day of the following calendar month;

"NAESB" shall mean North American Energy Standards Board;

"OEB" means the Ontario Energy Board;

"Open Season" or "open season" shall mean an open access auction or bidding process held by Union as a method of allocating capacity;

"pascal" "(Pa)" shall mean the pressure produced when a force of one (1) newton is applied to an area of one (1) square metre. The term "kilopascal" "(kPa)" shall mean 1,000 pascals;

"receipt" shall mean any gas that is delivered into Union's possession, or the possession of Union's agent;

"Shipper" shall have the meaning as defined in the Contract, and shall also include Shipper's agent(s);

"**specific gravity**" shall mean density of the gas divided by density of air, with both at a temperature of 15 degrees Celsius, and at a pressure of 101.325 kilopascals absolute;

"Taxes" shall mean any tax (other than tax on income or tax on property), duty, royalty, levy, license, fee or charge not included in the charges and rates as per the applicable rate schedule (including but not limited to charges under any form of cap and trade, carbon tax, or similar system) and that is levied, assessed or made by any governmental authority on the gas itself, or the act, right, or privilege of producing, severing, gathering, storing, transporting, handling, selling or delivering gas under the Contract;

"TCPL" means TransCanada PipeLines Limited;

"Union" shall mean Enbridge Gas Inc. operating as Union Gas;

"Wobbe Number" shall mean gross heating value of the gas divided by the square root of its specific gravity.

II. <u>GAS QUALITY</u>

1. <u>Natural Gas:</u> The minimum gross heating value of the gas delivered to/by Union hereunder, shall be thirty-six (36) megajoules per cubic metre. The maximum gross heating value of the gas delivered to/by Union hereunder shall be forty point two (40.2) megajoules per cubic metre. The gas to be delivered hereunder to Union may be a commingled supply from Shipper's gas sources of supply. The gas to be delivered by Union may be a commingled supply from Union's sources of gas supply; provided, however, that helium, natural gasoline, butane, propane and other hydrocarbons, except methane, may be removed prior to delivery to Shipper. Further, Union may subject, or permit the subjection of, the gas to

compression, dehydration, cooling, cleaning and other processes.

- 2. <u>Freedom from objectionable matter:</u> The gas to be delivered to/by Union hereunder,
 - a. shall be commercially free from bacteria, sand, dust, gums, crude oils, lubricating oils, liquids, chemicals or compounds used in the production, treatment, compression or dehydration of the gas or any other objectionable substance in sufficient quantity so as to render the gas toxic, unmerchantable or cause injury to, or interference with, the proper operation of the lines, regulators, meters or other appliances through which it flows,
 - b. shall not contain more than seven (7) milligrams of hydrogen sulphide per cubic metre of gas, nor more than four hundred and sixty (460) milligrams of total sulphur per cubic metre of gas,
 - c. shall not contain more than five (5) milligrams of mercaptan sulphur per cubic metre of gas,
 - d. shall not contain more than two point zero (2.0) molar percent by volume of carbon dioxide in the gas,
 - e. shall not contain more than zero point four (0.4) molar percent by volume of oxygen in the gas,
 - f. shall not contain more than zero point five (0.5) molar percent by volume of carbon monoxide in the gas,
 - g. shall not contain more than four point zero (4.0) molar percent by volume of hydrogen in the gas,
 - h. shall not contain more than sixty-five (65) milligrams of water vapour per cubic metre of gas,
 - i. shall not have a cricondentherm hydrocarbon dewpoint exceeding minus eight (-8) degrees Celsius,
 - j. shall have Wobbe Number from forty seven point fifty (47.50) megajoules per cubic metre of gas to fifty one point forty six (51.46) megajoules per cubic metre of gas, maximum of one point five (1.5) mole percent by volume of butane plus (C4+) in the gas, and maximum of four point zero (4.0) mole percent by volume of total inerts in the gas in order to be interchangeable with other Interconnecting Pipeline gas.
- 3. <u>Non-conforming Gas:</u> In addition to any other right or remedy of a party, each party shall be entitled to refuse to accept delivery of any gas which does not conform to any of the specifications set out in this Article II.
- 4. <u>Quality of Gas Received:</u> The quality of the gas to be received by Union hereunder is to be of a merchantable quality and in accordance with the quality standards as set out by Union in this Article II, but, Union will also accept gas of a quality as set out in any other Interconnecting Pipeline's general terms and conditions, provided that all Interconnecting Pipelines accept such quality of gas. In addition to any other right or remedy of a party, each party shall be entitled to refuse to accept delivery of any gas which does not conform to any of the specifications set out in Union's C1 Rate Schedule.

III. <u>MEASUREMENTS</u>

- 1. <u>Storage, Transportation, and/or Sales Unit</u>: The unit of the gas delivered to Union shall be a megajoule or a gigajoule. The unit of gas transported or stored by Union shall be a megajoule or a gigajoule. The unit of gas delivered by Union shall be a megajoule, a gigajoule, a cubic metre (m³) or one thousand cubic metres (10³m³) at Union's discretion.
- 2. <u>Determination of Volume and Energy</u>:
 - a. The volume and energy amounts determined under the Contract shall be determined in accordance with the <u>Electricity and Gas Inspection Act (Canada)</u>, RSC 1985, c E-4- (the "Act") and the <u>Electricity and Gas Inspection</u> <u>Regulations</u>, SOR 86/131 (the "Regulations"), and any documents issued under the authority of the Act and Regulations and any amendments thereto.
 - b. The supercompressibility factor shall be determined in accordance with either the "Manual for Determination of Supercompressibility Factors for Natural Gas" (PAR Project NX-19) published in 1962 or with American Gas

Association Transmission Measurement Committee Report No. 8, Nov. 1992, at Union's discretion, all as amended from time to time.

- c. The volume and/or energy of the gas delivered to/by Union hereunder shall be determined by the measurement equipment designated in Article VII herein.
- d. Upon request by Union, Shipper shall obtain measurement of the total quantity of gas received by Union hereunder from the Interconnecting Pipeline. Such measurement shall be done in accordance with established practices between Union and the Interconnecting Pipeline.

IV. RECEIPT POINT AND DELIVERY POINT

1. Unless otherwise specified in the Contract, the point or points of receipt and point or points of delivery for all gas to be covered hereunder shall be on the outlet side of the measuring stations located at or near the point or points of connection specified in the Contract, where possession of the gas changes from one party to the other, and as per Schedule "C 2010".

V. POSSESSION OF AND RESPONSIBILITY FOR GAS

- 1. <u>Possession of Gas:</u> Union accepts no responsibility for any gas prior to such gas being delivered to Union at the Receipt Point or after its delivery by Union at the Delivery Point. As between the parties hereto, Union shall be deemed to be in control and possession of and responsible for all such gas from the time that such gas enters Union's system until such gas is delivered to Shipper.
- 2. <u>Liability:</u> Shipper agrees that Union is not a common carrier and is not an insurer of Shipper's gas, and that Union shall not be liable to Shipper or any third party for loss of gas in Union's possession, except to the extent such loss is caused entirely by Union's negligence or wilful misconduct.

VI. FACILITIES ON SHIPPER'S PROPERTY

Except under those conditions where Union is delivering to TCPL for TCPL or Shipper at Parkway (TCPL), or to an Interconnecting Pipeline, or where otherwise specified in the Contract, the following will apply:

- 1. <u>Construction and Maintenance:</u> Union, at its own expense may construct, maintain and operate on Shipper's property at the delivery point a measuring station properly equipped with a meter or meters and any other necessary measuring equipment for properly measuring the gas redelivered under the Contract. Shipper will grant to Union a lease and/or rights-of-way over property of Shipper as required by Union to install such facilities and to connect same to Union's pipeline.
- 2. <u>Entry:</u> Union, its servants, agents and each of them may at any reasonable time on notice (except in cases of emergency) to Shipper or his duly authorized representative enter Shipper's property for the purpose of constructing, maintaining, removing, operating and/or repairing station equipment.
- 3. <u>Property:</u> The said station and equipment will be and remain the property of Union notwithstanding it is constructed on and attached to the realty of Shipper, and Union may at its own expense remove it upon termination of the Contract and will do so if so requested by Shipper.

VII. MEASURING EQUIPMENT

1. <u>Metering by Union</u>: Union will install and operate meters and related equipment as required and in accordance with the Act and Regulations referenced in Article III herein.

- 2. <u>Metering by Others:</u> In the event that all or any gas delivered to/by Union hereunder is measured by a meter that is owned and operated by an Interconnecting Pipeline, then Union and Shipper agree to accept that metering for the purpose of determining the volume and energy of gas delivered to/by Union on behalf of the Shipper. The standard of measurement and tests for the gas delivered to/by Union hereunder shall be in accordance with the general terms and conditions as incorporated in that Interconnecting Pipeline company's gas tariff as approved by its regulatory body.
- 3. <u>Check Measuring Equipment:</u> Shipper may install, maintain and operate, at the redelivery point, at its own expense, such check measuring equipment as desired, provided that such equipment shall be so installed as not to interfere with the operation of Union's measuring equipment at or near the delivery point, and shall be installed, maintained and operated in conformity with the same standards and specifications applicable to Union's metering facilities.
- 4. <u>Rights of Parties:</u> The measuring equipment installed by either party, together with any building erected by it for such equipment, shall be and remain its property. However, Union and Shipper shall have the right to have representatives present at the time of any installing, reading, cleaning, changing, repairing, inspecting, testing, calibrating, or adjusting done in connection with the other's measuring equipment used in measuring or checking the measurement of deliveries of gas to/by Union under the Contract. Either party will give the other party reasonable notice of its intention to carry out the acts herein specified. The records from such measuring equipment shall remain the property of their owner, but upon request each will submit to the other its records and charts, together with calculations therefrom, for inspection and verification, subject to return within ten (10) days after receipt thereof.
- 5. <u>Calibration and Test of Measuring Equipment:</u> The accuracy of Union's measuring equipment shall be verified by Union at reasonable intervals, and if requested, in the presence of representatives of Shipper, but Union shall not be required to verify the accuracy of such equipment more frequently than once in any thirty (30) day period. In the event either party notifies the other that it desires a special test of any measuring equipment, the parties shall co-operate to secure a prompt verification of the accuracy of such equipment. The expense of any such special test, if called for by Shipper, shall be borne by Shipper if the measuring equipment tested is found to be in error by not more than two per cent (2%). If, upon test, any measuring equipment is found to be in error by not more than two per cent (2%), previous recordings of such equipment shall be adjusted at once to record as near to absolute accuracy as possible. If the test conducted shows a percentage of inaccuracy greater than two percent (2%), the financial adjustment, if any, shall be calculated in accordance with the Act and Regulations, as may be amended from time to time and in accordance with any successor statutes and regulations.
- 6. <u>Preservation of Metering Records:</u> Union and Shipper shall each preserve for a period of at least six (6) years all test data, and other relevant records.
- 7. <u>Error in Metering or Meter Failure:</u> In the event of an error in metering or a meter failure, (such error or failure being determined through check measurement by Union or any other available method), then Shipper shall enforce its rights as Shipper with the Interconnecting Pipeline(s) to remedy such error or failure including enforcing any inspection and/or verification rights and procedures.

VIII. <u>BILLING</u>

- 1. <u>Monthly Billing Date:</u> Union shall render bills on or before the tenth (10th) day of each month for all Transportation Services furnished during the preceding Month. Such charges may be based on estimated quantities, if actual quantities are unavailable in time to prepare the billing. Union shall provide, in a succeeding Month's billing, an adjustment based on any difference between actual quantities and estimated quantities, without any interest charge. If presentation of a bill to Shipper is delayed after the tenth (10th) day of the month, then the time of payment shall be extended accordingly, unless Shipper is responsible for such delay.
- 2. <u>Right of Examination:</u> Both Union and Shipper shall have the right to examine at any reasonable time the books, records and charts of the other to the extent necessary to verify the accuracy of any statement, chart or computation made under or pursuant to the provisions of the Contract.
- 3. <u>Amendment of Statements:</u> For the purpose of completing a final determination of the actual quantities of gas handled in any of the Transportation Services to Shipper, the parties shall have the right to amend their statement for a period equal to

the time during which the Interconnecting Pipeline retains the right to amend their statements, which period shall not exceed three (3) years from the date of termination of the Contract.

IX. <u>PAYMENTS</u>

- 1. <u>Monthly Payments:</u> Shipper shall pay the invoiced amount directly into Union's bank account as directed on the invoice on or before the twentieth (20th) day of each month. If the payment date is not a Business Day, then payment must be received in Union's account on the first Business Day preceding the twentieth (20th) day of the month.
- 2. <u>Remedies for Non-payment:</u> Should Shipper fail to pay all of the amount of any bill as herein provided when such amount is due,
 - a. Shipper shall pay to Union interest on the unpaid portion of the bill accruing at a rate per annum equal to the minimum commercial lending rate of Union's principal banker in effect from time to time from the due date until the date of payment; and,
 - b. If such failure to pay continues for thirty (30) days after payment is due, Union, in addition to any other remedy it may have under the Contract, may suspend Services until such amount is paid. Notwithstanding such suspension, all demand charges shall continue to accrue hereunder as if such suspension were not in place.

If Shipper in good faith disputes the amount of any such bill or part thereof Shipper shall pay to Union such amounts as it concedes to be correct. At any time thereafter, within twenty (20) days of a demand made by Union, Shipper shall furnish financial assurances satisfactory to Union, guaranteeing payment to Union of the amount ultimately found due upon such bill after a final determination. Such a final determination may be reached either by agreement, arbitration decision or judgement of the courts, as may be the case. Union shall not be entitled to suspend Services because of such non-payment unless and until default occurs in the conditions of such financial assurances or default occurs in payment of any other amount due to Union hereunder.

Notwithstanding the foregoing, Shipper is not relieved from the obligation to continue its deliveries of gas to Union under the terms of any agreement, where Shipper has contracted to deliver specified quantities of gas to Union.

- 3. <u>Billing Adjustments:</u> If it shall be found that at any time or times Shipper has been overcharged or undercharged in any form whatsoever under the provisions of the Contract and Shipper shall have actually paid the bills containing such overcharge or undercharge, Union shall refund the amount of any such overcharge and interest shall accrue from and including the first day of such overcharge as paid to the date of refund and shall be calculated but not compounded at a rate per annum determined each day during the calculation period to be equal to the minimum commercial lending rate of Union's principal banker, and the Shipper shall pay the amount of any such undercharge, but without interest. In the event Union renders a bill to Shipper based upon measurement estimates, the required adjustment to reflect actual measurement shall be made on the bill next following the determination of such actual measurement, without any charge of interest. In the event an error is discovered in the amount billed in any statement rendered by Union, such error shall be adjusted by Union. Such overcharge, undercharge or error shall be adjusted by Union on the bill next following" shall mean a bill rendered at least fourteen (14) days after the day of its determination), provided that claim therefore shall have been made within three (3) years from the date of the incorrect billing. In the event any refund is issued with Shipper's bill, the aforesaid date of refund shall be deemed to be the date of the issue of bill.
- 4. <u>Taxes:</u> In addition to the charges and rates as per the applicable rate schedules and price schedules, Shipper shall pay all Taxes which are imposed currently or subsequent to the execution of the Contract by any legal authority having jurisdiction and any amount in lieu of such Taxes paid or payable by Union.

Shipper shall make reasonable efforts to eliminate/minimize the withholding tax related to the fees/payments paid to Union, including but not limited to requesting from Union the relevant documentation necessary to determine the appropriate withholding, if any, for tax purposes. In the event taxes are withheld from the fees/payment paid by Shipper, Shipper shall remit such withheld taxes to the applicable taxing authority and Shipper will provide Union, after the calendar year end, Union's Federal Form 1042-S and a comparable state/international form, if applicable, within the applicable statutory time frame.

5. <u>Set Off:</u> If either party shall, at any time, be in arrears under any of its payment obligations to the other party under the Contract, then the party not in arrears shall be entitled to reduce the amount payable by it to the other party in arrears under the Contract, or any other contract, by an amount equal to the amount of such arrears or other indebtedness to the other party. In addition to the foregoing remedy, Union may, upon forty-eight (48) hours verbal notice, to be followed by written notice, take possession of any or all of Shipper's gas under the Contract or any enhancement to the Contract, which shall be deemed to have been assigned to Union, to reduce such arrears or other indebtedness to Union.

X. <u>ARBITRATION</u>

If and when any dispute, difference or question shall arise between the parties hereto touching the Contract or anything herein contained, or the construction hereof, or the rights, duties or liabilities of the parties in relation to any matter hereunder, the matter in dispute shall be submitted and referred to arbitration within ten (10) days after written request of either party. Upon such request each party shall appoint an arbitrator, and the two so appointed shall appoint a third. A majority decision of the arbitrators shall be final and binding upon both parties. In all other respects the provisions of the <u>Arbitration Act, 1991</u>, or any act passed in amendment thereof or substitution therefore, shall apply to each such submission. Operations under the Contract shall continue, without prejudice, during any such arbitration and the costs attributable to such arbitration shall be shared equally by the parties hereto.

XI. <u>FORCE MAJEURE</u>

- 1. <u>Definition:</u> The term "force majeure" as used herein shall mean acts of God, strikes, lockouts or any other industrial disturbance, acts of the public enemy, sabotage, wars, blockades, insurrections, riots, epidemics, landslides, lightning, earthquakes, fires, storms, floods, washouts, arrests and restraints of governments and people, civil disturbances, explosions, breakage or accident to machinery or lines of pipe, freezing of wells or lines of pipe, inability to obtain materials, supplies, permits or labour, any laws, orders, rules, regulations, acts or restraints of any governmental body or authority (civil or military), any act or omission that is excused by any event or occurrence of the character herein defined as constituting force majeure, any act or omission by parties not controlled by the party having the difficulty and any other similar cases not within the control of the party claiming suspension and which by the exercise of due diligence such party is unable to prevent or overcome.
- 2. <u>Notice:</u> In the event that either the Shipper or Union is rendered unable, in whole or in part, by force majeure, to perform or comply with any obligation or condition of the Contract, such party shall give notice and full particulars of such force majeure in writing delivered by hand, fax or other direct written electronic means to the other party as soon as possible after the occurrence of the cause relied on and subject to the provision of this Article.
- 3. <u>Exclusions:</u> Neither party shall be entitled to the benefit of the provisions of force majeure hereunder if any or all of the following circumstances prevail: the failure resulting in a condition of force majeure was caused by the negligence of the party claiming suspension; the failure was caused by the party claiming suspension where such party failed to remedy the condition by making all reasonable efforts (short of litigation, if such remedy would require litigation); the party claiming suspension failed to resume the performance of such condition obligations with reasonable dispatch; the failure was caused by lack of funds; the party claiming suspension did not, as soon as possible after determining, or within a period within which it should acting reasonably have determined, that the occurrence was in the nature of force majeure and would affect its ability to observe or perform any of its conditions or obligations under the Contract, give to the other party the notice required hereunder.
- 4. <u>Notice of Remedy:</u> The party claiming suspension shall likewise give notice as soon as possible after the force majeure condition is remedied, to the extent that the same has been remedied, and that such party has resumed or is then in a position to resume the performance of the obligations and conditions of the Contract.
- 5. <u>Obligation to Perform:</u> An event of force majeure on Union's system will excuse the failure to deliver gas by Union or the failure to accept gas by Union hereunder, and both parties shall be excused from performance of their obligations hereunder, except for payment obligations, to the extent of and for the duration of the force majeure.

- 6. <u>Upstream or Downstream Force Majeure:</u> An event of force majeure upstream or downstream of Union's system shall not relieve Shipper of any payment obligations.
- 7. <u>Delay of Firm Transportation Services:</u> Despite Article XI herein, if Union is prevented, by reason of an event of force majeure on Union's system from delivering gas on the Day or Days upon which Union has accepted gas from Shipper, Union shall thereafter make all reasonable efforts to deliver such quantities as soon as practicable and on such Day or Days as are agreed to by Shipper and Union. If Union accepts such gas on this basis, Shipper shall not receive any demand charge relief as contemplated under Article XI herein.
- 8. Demand Charge Relief for Firm Transportation Services: Despite Article XI herein, if on any Day Union fails to accept gas from Shipper by reason of an event of force majeure on Union's system and fails to deliver the quantity of gas nominated hereunder by Shipper up to the firm Contract Demand for that Contract, then for that Day the Monthly demand charge shall be reduced by an amount equal to the applicable Daily Demand Rate, as defined in this paragraph, multiplied by the difference between the quantity of gas actually delivered by Union during such Day and the quantity of gas which Shipper in good faith nominated on such Day. The term "Daily Demand Rate" shall mean the Monthly demand charge or equivalent pursuant to the C1 Rate Schedule divided by the number of days in the month for which such rate is being calculated.
- 9. <u>Proration of Firm Transportation Service:</u> If, due to the occurrence of an event of force majeure as outlined above, the capacity for gas deliveries by Union is impaired, it will be necessary for Union to curtail Shipper's gas receipts to Union hereunder, via proration based on utilization of such facilities for the Day. This prorating shall be determined by multiplying the capability of such facilities as available downstream of the impairment on the Day, by a fraction where the numerator is Shipper's nominated firm quantity and the denominator is the total of all such nominated firm quantities for nominated services and planned consumption for in-franchise customers on the Day. For the purposes of this Article XI, firm services shall mean all firm services provided by Union to in-franchise customers and ex-franchise shippers.

XII. <u>DEFAULT AND TERMINATION</u>

In case of the breach or non-observance or non-performance on the part of either party hereto of any covenant, proviso, condition, restriction or stipulation contained in the Contract (but not including herein failure to take or make delivery in whole or in part of the gas delivered to/by Union hereunder occasioned by any of the reasons provided for in Article XI herein) which has not been waived by the other party, then and in every such case and as often as the same may happen, the non-defaulting party may give written notice to the defaulting party requiring it to remedy such default and in the event of the defaulting party failing to remedy the same within a period of thirty (30) days from receipt of such notice, the non-defaulting party may at its sole option declare the Contract to be terminated and thereupon the Contract shall be terminated and be null and void for all purposes other than and except as to any liability of the parties under the same incurred before and subsisting as of termination. The right hereby conferred upon each party shall be in addition to, and not in derogation of or in substitution for, any other right or remedy which the parties respectively at law or in equity shall or may possess.

XIII. <u>AMENDMENT</u>

Subject to Article XV herein and the ability of Union to amend the applicable rate schedules and price schedules, with the approval of the OEB (if required), no amendment or modification of the Contract shall be effective unless the same shall be in writing and signed by each of the Shipper and Union.

XIV. NON-WAIVER AND FUTURE DEFAULT

No waiver of any provision of the Contract shall be effective unless the same shall be in writing and signed by the party entitled to the benefit of such provision and then such waiver shall be effective only in the specific instance and for the specified purpose for which it was given. No failure on the part of Shipper or Union to exercise, and no course of dealing with respect to, and no delay in exercising, any right, power or remedy under the Contract shall operate as a waiver thereof.

XV. LAWS, REGULATIONS AND ORDERS

The Contract and the respective rights and obligations of the parties hereto are subject to all present and future valid laws, orders, rules and regulations of any competent legislative body, or duly constituted authority now or hereafter having jurisdiction and the Contract shall be varied and amended to comply with or conform to any valid order or direction of any board, tribunal or administrative agency which affects any of the provisions of the Contract.

XVI. ALLOCATION OF CAPACITY

- 1. <u>Requests for Transportation Service:</u> A potential shipper may request transportation service on Union's system at any time. Any request for C1 transportation service must include: potential shipper's legal name, Receipt Point(s), Delivery Point(s), Commencement Date, Initial Term, Contract Demand, proposed payment, and type of transportation service requested.
- 2. <u>Expansion Facilities:</u> If requests for firm transportation services cannot be met through existing capacity such that the only way to satisfy the requests for transportation service would require the construction of Expansion Facilities which create new capacity, Union shall allocate any such new capacity by open season, subject to the terms of the open season, and these General Terms and Conditions.
- 3. <u>Open Seasons:</u> If requests for long-term transportation service can be met through existing facilities upon which long-term capacity is becoming available, Union shall allocate such long-term capacity by open season, subject to the terms of the open season, and these General Terms and Conditions. "Long-term", for the purposes of this Article XVI, means, in the case of a transportation service, a service that has a term of one year or greater.
- 4. <u>Awarding Open Season Capacity:</u> Capacity requests received during an open season shall be awarded starting with those bids with the highest economic value. If the economic values of two or more independent bids are equal, then service shall be allocated on a pro-rata basis. The economic value shall be based on the net present value which shall be calculated based on the proposed per- unit rate and the proposed term of the contract and without regard to the proposed Contract Demand ("NPV").
- 5. <u>Available Capacity Previously Offered in Open Season:</u> Union may at any time allocate capacity to respond to any C1 transportation service request through an open season. If a potential shipper requests C1 transportation service that can be provided through Available Capacity that was previously offered by Union in an open season but was not awarded, then:
 - a. Any such request must conform to the requirements of Section 1 of this Article XVI;
 - b. Union shall allocate capacity to serve such request pursuant to this Section 5, and subject to these General Terms and Conditions and Union's standard form C1 transportation contract;
 - c. Union may reject a request for C1 transportation service for any of the following reasons:
 - i) if there is insufficient Available Capacity to fully meet the request, but if that is the only reason for rejecting the request for service, Union must offer to supply the Available Capacity to the potential shipper;
 - ii) if the proposed monthly payment is less than Union's Monthly demand charge plus fuel requirements for the applicable service;
 - iii) if prior to Union accepting the request for transportation service Union receives a request for transportation service from one or more other potential shippers and there is, as a result, insufficient Available Capacity to service all the requests for service, in which case Union shall follow the procedure in Section 5 d hereof;
 - iv) if Union does not provide the type of transportation service requested; or
 - v) if all of the conditions precedent specified in Article XXI Sections 1 and 2 herein have not been satisfied or waived.

- d. Union will advise the potential shipper in writing whether Union accepts or rejects the request for service, subject to Article XVI 5(c) within 5 calendar days of receiving a request for C1 transportation service. If Union rejects a request for service, Union shall inform the potential shipper of the reasons why its request is being rejected; and
- e. If Union has insufficient Available Capacity to service all pending requests for transportation service Union may:
 - i) Reject all the pending requests for transportation service and conduct an open season; or
 - ii) Union shall inform all the potential shippers who have submitted a pending request for transportation service that it does not have sufficient capacity to service all pending requests for service, and Union shall provide all such potential shippers with an equal opportunity to submit a revised request for service. Union shall then allocate the Available Capacity to the request for transportation service with the highest economic value to Union. If the economic values of two or more requests are equal, then service shall be allocated on a pro-rata basis. The economic value of any request shall be based on the NPV.

XVII. <u>RENEWALS</u>

1. Contracts with an Initial Term of five (5) years or greater, with Receipt Points and Delivery Points of Parkway or Kirkwall or Dawn (Facilities), will continue in full force and effect beyond the Initial Term, automatically renewing for a period of one (1) year, and every one (1) year thereafter. Shipper may reduce the Contract Demand or terminate the Contract with notice in writing by Shipper at least two (2) years prior to the expiration thereof.

For all other contracts, the Contract will continue in full force and effect until the end of the Initial Term, but shall not renew.

XVIII. SERVICE CURTAILMENT

1. <u>Right to Curtail:</u> Union shall have the right to curtail or not to schedule part or all of Transportation Services, in whole or in part, on all or a portion of its pipeline system at any time for reasons of Force Majeure or when, in Union sole discretion, acting reasonably, capacity or operating conditions so require or it is desirable or necessary to make modifications, repairs or operating changes to its pipeline system. Union shall provide Shipper such notice of such curtailment as is reasonable under the circumstances. If due to any cause whatsoever Union is unable to receive or deliver the quantities of Gas which Shipper has requested, then Union shall order curtailment by all Shippers affected and to the extent necessary to remove the effect of the disability. Union has a priority of service policy to determine the order of service curtailment. In order to place services on the priority of service list, Union considers the following business principles: appropriate level of access to core services, customer commitment, encouraging appropriate contracting, materiality, price and term, and promoting and enabling in-franchise consumption.

The Priority ranking for all services utilizing Union Gas' storage, transmission and distribution system as applied to both infranchise and ex-franchise services are as follows; with number 1 having the highest priority and the last interrupted.

- 1. Firm In-franchise Transportation and Distribution services and firm Ex-franchise services (Note 1)
- 2. In-franchise Interruptible Distribution services
- 3. C1/M12 IT Transport and IT Exchanges with Take or Pay rates
- 4. Balancing (Hub Activity) < = 100 GJ/d; Balancing (Direct Purchase) < = 500 GJ/d; In-franchise distribution authorized overrun (Note 3)
- 5. C1/M12 IT Transport and IT Exchanges at premium rates
- 6. C1/M12 Overrun < = 20% of CD (Note 4)
- 7. Balancing (Direct Purchase) > 500 GJ/d
- 8. Balancing (Hub Activity) > 100 GJ/d; C1/M12 IT Transport and IT Exchanges
- 9. C1/M12 Overrun > 20% of CD
- 10. C1/M12 IT Transport and IT Exchanges at a discount
- 11. Late Nominations
 - Notes:

- 1. Nominated services must be nominated on the NAESB Timely Nomination Cycle otherwise they are considered to be late nomination and are therefore interruptible.
- 2. Higher value or more reliable IT is contemplated in the service and contract, when purchase at market competitive prices.
- 3. Captures the majority of customers that use Direct Purchase balancing transactions.
- 4. Captures the majority of customers that use overrun.
- 2. <u>Capacity Procedures:</u> Union reserves the right to change its procedures for sharing interruptible capacity and will provide Shipper with two (2) months prior notice of any such change.
- 3. <u>Maintenance:</u> Union's facilities from time to time may require maintenance or construction. If such maintenance or construction is required, and in Union's sole opinion, acting reasonably, such maintenance or construction may impact Union's ability to meet Shipper's requirements, Union shall provide at least ten (10) days notice to Shipper, except in the case of an emergency. In the event the maintenance impacts Union's ability to meet Shipper's requirements, Union shall not be liable for any damages and shall not be deemed in breach of the Contract. To the extent that Union's ability to accept and/or deliver Shipper's gas is impaired, the Monthly demand charge shall be reduced in accordance with Article XI Section 8 and available capacity allocated in accordance with Article XI Section 9 herein.

Union shall use reasonable efforts to determine a mutually acceptable period during which such maintenance or construction will occur and also to limit the extent and duration of any impairments. Union will endeavour to schedule and complete the maintenance and construction, which would normally be expected to impact on Union's ability to meet Shipper's requirements, during the period from April 1 through to November 1.

XIX. SHIPPER'S REPRESENTATIONS AND WARRANTIES

- 1. <u>Shipper's Warranty:</u> Shipper warrants that it will, if required, maintain, or have maintained on its behalf, all external approvals including the governmental, regulatory, import/export permits and other approvals or authorizations that are required from any federal, state or provincial authorities for the gas quantities to be handled under the Contract. Shipper further warrants that it shall maintain in effect the Facilitating Agreements.
- 2. <u>Financial Representations:</u> Shipper represents and warrants that the financial assurances (including the Initial Financial Assurances and Security) (if any) shall remain in place throughout the term hereof, unless Shipper and Union agree otherwise. Shipper shall notify Union in the event of any change to the financial assurances throughout the term hereof. Should Union have reasonable grounds to believe that Shipper will not be able to perform or continue to perform any of its obligations under the Contract as a result of one of the following events ("Material Event");
 - a. Shipper is in default, which default has not been remedied, of the Contract or is in default of any other material contract with Union or another party; or,
 - b. Shipper's corporate or debt rating falls below investment grade according to at least one nationally recognized rating agency; or,
 - c. Shipper ceases to be rated by a nationally recognized agency; or,
 - d. Shipper has exceeded credit available as determined by Union from time to time,

then Shipper shall within fourteen (14) days of receipt of written notice by Union, obtain and provide to Union a letter of credit or other security in the form and amount reasonably required by Union (the "Security"). The Security plus the Initial Financial Assurances shall not exceed twelve (12) months of Monthly demand charges (in accordance with Article IX herein) multiplied by Contract Demand. In the event that Shipper does not provide to Union such Security within such fourteen (14) day period, Union may deem a default under the Default and Termination provisions of Article XII herein.

In the event that Shipper in good faith, reasonably believes that it should be entitled to reduce the amount of or value of the Security previously provided, it may request such a reduction from Union and to the extent that the Material Event has been mitigated or eliminated, Union shall return all or a portion of the Security to Shipper within fourteen (14) Business Days after

receipt of the request.

XX. <u>MISCELLANEOUS PROVISIONS</u>

- 1. <u>Permanent Assignment:</u> Shipper may assign the Contract to a third party ("Assignee"), up to the Contract Demand, (the "Capacity Assigned"). Such assignment shall require the prior written consent of Union and release of obligations by Union for the Capacity Assigned from the date of assignment. Such consent and release shall not be unreasonably withheld and shall be conditional upon the Assignee providing, amongst other things, financial assurances as per Article XXI herein. Any such assignment will be for the full rights, obligations and remaining term of the Contract as relates to the Capacity Assigned.
- 2. <u>Temporary Assignment:</u> Shipper may, upon notice to Union, assign all or a part of its service entitlement under the Contract (the "Assigned Quantity") and the corresponding rights and obligations to an Assignee on a temporary basis for not less than one calendar month. Such assignment shall not be unreasonably withheld and shall be conditional upon the Assignee executing the Facilitating Agreement as per Article XXI herein. Notwithstanding such assignment, Shipper shall remain obligated to Union to perform and observe the covenants and obligations contained herein in regard to the Assignee fails to do so.
- 3. <u>Title to Gas:</u> Shipper represents and warrants to Union that Shipper shall have good and marketable title to, or legal authority to deliver to Union, all gas delivered to Union hereunder. Furthermore, Shipper hereby agrees to indemnify and save Union harmless from all suits, actions, debts, accounts, damages, costs, losses and expenses arising from or out of claims of any or all third parties to such gas or on account of Taxes, or other charges thereon.

XXI. PRECONDITIONS TO TRANSPORTATION SERVICES

- 1. <u>Union Conditions:</u> The obligations of Union to provide Transportation Services hereunder are subject to the following conditions precedent, which are for the sole benefit of Union and which may be waived or extended in whole or in part in the manner provided in the Contract:
 - a. Union shall have obtained, in form and substance satisfactory to Union, and all conditions shall have been satisfied under, all governmental, regulatory and other third party approvals, consents, orders and authorizations, that are required to provide the Transportation Services; and,
 - b. Union shall have obtained all internal approvals that are necessary or appropriate to provide the Transportation Services; and,
 - c. Union shall have received from Shipper the requisite financial assurances reasonably necessary to ensure Shipper's ability to honour the provisions of the Contract (the "Initial Financial Assurances"). The Initial Financial Assurances, if required, will be as determined solely by Union; and,
 - d. Shipper and Union shall have entered into the Interruptible Service HUB Contract or equivalent (the "Facilitating Agreement") with Union.
- 2. <u>Shipper Conditions:</u> The obligations of Shipper hereunder are subject to the following conditions precedent, which are for the sole benefit of Shipper and which may be waived or extended in whole or in part in the manner provided in the Contract:
 - a. Shipper shall, as required, have entered into the necessary contracts with Union and/or others to facilitate the Transportation Services contemplated herein, including contracts for upstream and downstream transportation, and shall specifically have an executed and valid Facilitating Agreement; and shall, as required, have entered into the necessary contracts to purchase the gas quantities handled under the Contract; and,

- b. Shipper shall have obtained, in form and substance satisfactory to Shipper, and all conditions shall have been satisfied under, all governmental, regulatory and other third party approvals, consents, orders and authorizations, that are required from federal, state, or provincial authorities for the gas quantities handled under the Contract; and,
- c. Shipper shall have obtained all internal approvals that are necessary or appropriate for the Shipper to execute the Contract.
- 3. <u>Satisfaction of Conditions:</u> Union and Shipper shall each use due diligence and reasonable efforts to satisfy and fulfil the conditions precedent specified in this Article XXI Section 1 a, c, and d and Section 2 a and b. Each party shall notify the other forthwith in writing of the satisfaction or waiver of each condition precedent for such party's benefit. If a party concludes that it will not be able to satisfy a condition precedent that is for its benefit, such party may, upon written notice to the other party, terminate the Contract and upon the giving of such notice, the Contract shall be of no further force and effect and each of the parties shall be released from all further obligations thereunder.
- 4. <u>Non-Satisfaction of Conditions:</u> If any of the conditions precedent in this Article XXI Section 1 c or Section 2 are not satisfied or waived by the party entitled to the benefit of that condition by the Conditions Date as such term is defined in the Contract, then either party may, upon written notice to the other party, terminate the Contract and upon the giving of such notice, the Contract shall be of no further force and effect and each of the parties shall be released from all further obligations hereunder, provided that any rights or remedies that a party may have for breaches of the Contract prior to such termination and any liability a party may have incurred before such termination shall not thereby be released.

SCHEDULE "B"

UNION SOUTH - RATE C1 NOMINATIONS

a) For Services provided either under this rate schedule or referenced to this rate schedule:

i) For Services required on any day Shipper shall provide Union with details regarding the quantity it desires to be handled at the applicable Receipt Point(s) and/or Delivery Point(s), and such additional information as Union determines to be necessary (a "Nomination").

ii) All Nominations shall be submitted by electronic means via *Unionline*. Union, in its sole discretion, may amend or modify the nominating procedures or *Unionline* at any time. Nominations shall be submitted so as to be received by Union in accordance with timelines established by Union, which reflect the NAESB standard nomination cycles. Union will accept all Nominations on each of the nomination cycles. Nominations made after the applicable deadline shall not be accepted except at the sole discretion of Union. The nomination cycle timelines are posted on Union's website and the nomination deadlines are provided in *Unionline*.

iii) For customers electing firm all day transportation, nominations shall be provided to Union's Gas Management Services as outlined in the F24 – T Agreement.

b) Union shall determine whether or not all or any portion of the Nomination will be accepted. In the event Union determines that it will not accept such Nomination, Union shall advise Shipper of the reduced quantity (the "Quantity Available") for Services at the applicable points as outlined in each nomination cycle. After receiving such advice from Union but no later than one half hour after the Quantities Available deadline as outlined in each nomination cycle, Shipper shall provide a "Revised Nomination" to Union which shall be no greater than the Quantity Available. If such Revised Nomination is not provided within the time allowed as required above or such Revised Nomination is greater than the Quantity Available, then the Revised Nomination shall be deemed to be the Quantity Available. If the Revised Nomination (delivered within the time allowed as required above) is less than the Quantity Available, then such lesser amount shall be the Revised Nomination.

c) That portion of a Shipper's Nomination or Revised Nomination, as set out in (a) and (b), above, which Union shall accept for Services hereunder, shall be known as Shipper's "Authorized Quantity".

d) If on any day the actual quantities handled by Union, for each of the Services authorized, exceed Shipper's Authorized Quantity, and such excess was caused by either Shipper's incorrect nomination or by its delivering or receiving too much gas, then the amount by which the actual quantities handled for each of the Services exceed Shipper's Authorized Quantity, such excess shall be deemed "Unauthorized Overrun".

e) The daily quantity of gas nominated by Shipper will be delivered by Shipper at rates of flow that are as nearly constant as possible, however, Union shall use reasonable efforts to take receipt of gas on any day at an hourly rate of flow up to one twentieth (1/20) of the quantity received for that day. Union shall have the right to limit Services when on any day the cumulative hourly imbalance between receipts and deliveries exceeds one twentieth (1/20) of the quantity handled for that day, for each applicable Service.

f) A nomination for a daily quantity of gas on any day shall remain in effect and apply to subsequent days unless and until Union receives a new nomination from the Shipper or unless Union gives Shipper written notice that it is not acceptable in accordance with either (a) or (b) of this schedule.

g) Except for periods of gas or quantity balancing as provided in the Contract, nominations by Shipper for deliveries to Union and redeliveries by Union shall be the same delivery of gas by Union either to Shipper or a Shipper's Account with Union.

SCHEDULE "B 2010"

UNION SOUTH - RATE C1 NOMINATIONS

- 1. For Transportation Services required on any Day under the Contract, Shipper shall provide Union with details regarding the quantity of Gas it desires to be handled at the applicable Receipt Points(s) and/or Delivery Point(s), and such additional information as Union determines to be necessary (a "Nomination").
- 2. All Nominations shall be submitted by electronic means via Unionline. Union, in its sole discretion, may amend or modify the nominating procedures or Unionline at any time. Nominations shall be submitted so as to be received by Union in accordance with timelines established by Union, which reflect the NAESB standard nomination cycles. Union will accept all Nominations on each of the nomination cycles. Nominations made after the applicable deadline shall not be accepted except at the sole discretion of Union. The nomination cycle timelines are posted on Union's website and the nomination deadlines are provided in Unionline.
- 3. Union shall determine whether or not all or any portion of the Nomination will be scheduled at each nomination cycle. With respect to each nomination cycle, in the event Union determines that it will not schedule such Nomination, Union shall advise Shipper of the reduced quantity (the "Quantities Available") for Transportation Services at the applicable points as outlined in each nomination cycle. After receiving such advice from Union, but no later than one half hour after the Quantities Available deadline as outlined in each nomination cycle, Shipper shall provide a revised nomination ("Revised Nomination") to Union which shall be no greater than the Quantity Available. If such Revised Nomination is not provided within the time allowed as required above or such Revised Nomination is greater than the Quantities Available, then the Revised Nomination shall be deemed to be the Quantity Available. If the Revised Nomination (delivered with the time allowed as required above) is less than the Quantity Available, then such lessor amount shall be the Revised Nomination.
- 4. For Shippers electing firm all day transportation service, nominations shall be provided to Union's Gas Management Services as outlined in the F24 T Agreement.
- 5. For Transportation Services requiring Shipper to provide compressor fuel in kind, the nominated fuel requirements will be calculated by rounding to the nearest whole GJ.
- All Timely Nominations shall have rollover options. Specifically, Shippers shall have the ability to nominate for several days, months or years, provided the Nomination start date and end date are both within the term of the Transportation Agreement.
- 7. Nominations received after the nomination deadline shall, if accepted by Union, be scheduled after Nominations received before the nomination deadline.
- 8. All Services are required to be nominated in whole Gigajoules (GJ).
- 9. To the extent Union is unable to complete a Nomination confirmation due to inaccurate, untimely or incomplete data involving an Interconnecting Pipeline entity, Union shall undertake reasonable efforts to confirm the transaction on a non-discriminatory basis until such time that the transaction is adequately verified by the parties, or until such time that Union determines that the Nomination is invalid at which time the Union shall reject the Nomination.
- 10. That portion of a Shipper's Nomination or Revised Nomination, as set out in paragraphs 1 and 3 above, which Union shall schedule for Transportation Services hereunder, shall be known as Shipper's "Authorized Quantity".
- 11. If on any day the actual quantities handled by Union, for each of the Transportation Services authorized, exceed Shipper's Authorized Quantity, and such excess was caused by either Shipper's incorrect nomination or by its delivering or receiving too much gas, then the amount by which the actual quantities handled for each of the Transportation

SCHEDULE "B 2010"

Services exceed Shipper's Authorized Quantity shall be deemed "Unauthorized Overrun".

- 12. The daily quantity of gas nominated by Shipper will be delivered by Shipper at rates of flow that are as nearly constant as possible, however, Union shall use reasonable efforts to take receipt of gas on any day at an hourly rate of flow up to one twentieth (1/20th) of the quantity received for that day. Union shall have the right to limit Transportation Services when on any day the cumulative hourly imbalance between receipts and deliveries exceeds one twentieth (1/20th) of the quantity handled for that day, for each applicable Transportation Service.
- 13. The parties hereto recognize that with respect to Transportation Services, on any day, receipts of gas by Union and deliveries of gas by Union may not always be exactly equal, but each party shall cooperate with the other in order to balance as nearly as possible the quantities transacted on a daily basis, and any imbalances arising shall be allocated to the Facilitating Agreement and shall be subject to the respective terms and charges contained therein, and shall be resolved in a timely manner.
- 14. Shipper may designate via *Unionline* access request form, a third party as agent for purposes of providing a Nomination, and for giving and receiving notices related to Nominations, and Union shall only accept nominations from the agent. Any such designation, if acceptable to Union, shall be effective following the receipt and processing of the written notice and will remain in effect until revoked in writing by Shipper.

SCHEDULE "C 2010"

UNION SOUTH - RATE C1 RECEIPT AND DELIVERY POINTS AND PRESSURES

1. Receipt and Delivery Points:

The following defines each Receipt Point and/or Delivery Point, as indicated (R= Receipt Point; D= Delivery Point)

| R, D | <u>DAWN (FACILITIES):</u> | Union's Compressor Station site situated in the northwest corner of Lot Twenty-Five (25), Concession II, in the Township of Dawn-Euphemia, in the County of Lambton. This point is applicable for quantities of gas that have been previously transported or stored under other contracts that Shipper may have in place with Union. |
|------|------------------------------|--|
| R, D | DAWN (TCPL): | At the junction of Union's and TCPL's facilities, at or adjacent to Dawn (Facilities). |
| R, D | <u>DAWN (TECUMSEH):</u> | At the junction of Union's and Enbridge Gas Inc.'s (Enbridge) Tecumseh Gas Storage's facilities, at or adjacent to Dawn (Facilities). |
| R, D | <u>DAWN (TSLE):</u> | At the junction of Union's and Enbridge's NPS 16 Tecumseh Sombra Line Extension facilities; at or adjacent to Dawn (Facilities) |
| R, D | DAWN (VECTOR): | At the junction of Union's and Vector Pipeline Limited Partnership ("Vector") facilities, at or adjacent to Dawn (Facilities). |
| R, D | PARKWAY (TCPL): | At the junction of Union's and TCPL's facilities, at or adjacent to Union's facilities situated in the Part Lot 9 and Part Lot 10, Concession IX, New Survey, Town of Milton, Regional Municipality of Halton (now part of City of Mississauga) |
| R, D | <u>KIRKWALL:</u> | At the junction of Union's and TCPL's facilities at or adjacent to Union's facilities situated in Part Lot Twenty-Five (25), Concession 7, Town of Flamborough. |
| D | <u>Parkway (Consumers)</u> : | At the junction of Union's and Enbridge's facilities, at or adjacent to Union's facilities situated in Part Lot 9 and Part Lot 10, Concession IX, New Survey, Town of Milton, Regional Municipality of Halton (now part of City of Mississauga) |
| D | LISGAR: | At the junction of the facilities of Union and Enbridge situated at 6620 Winston Churchill Boulevard, City of Mississauga. |
| R, D | <u>ojibway:</u> | At the junction of Union's and Panhandle Eastern Pipe Line Company, LP's ("Panhandle") facilities, located at the International Border between Canada and the United States in the St. Clair River. |
| R, D | ST.CLAIR (MICHCON): | At the junction of Michigan Consolidated Gas Company's ("MichCon") and St. Clair Pipelines L.P.'s facilities, located at the International Border between Canada and the United States in the St. Clair River. |

R, D BLUEWATER: At the junction of Bluewater Gas Storage, LLC ("Bluewater") and St. Clair Pipelines L.P.'s facilities, located at the International Border between Canada and the United States in the St. Clair River.

2. Receipt and Delivery Pressures:

(a) All Gas tendered by or on behalf of Shipper to Union shall be tendered at the Receipt Point(s) at Union's prevailing pressure at that Receipt Point, or at such pressure as per operating agreements between Union and the applicable Interconnecting Pipeline as amended or restated from time to time.

(b) All Gas tendered by or on behalf of Union to Shipper shall be tendered at the Delivery Point(s) at Union's prevailing pressure at that Delivery Point or at such pressure as per agreements between Union and the applicable Interconnecting Pipeline as amended or restated from time to time.

(c) Under no circumstances shall Union be obligated to receive or deliver gas hereunder at pressures exceeding the maximum allowable operating pressures prescribed under any applicable governmental regulations; nor shall Union be required to make any physical deliveries or to accept any physical receipts which its existing facilities cannot accommodate.

Filed: 2020-10-06 EB-2020-0095 Exhibit D Tab 2 Rate Order Appendix C Page 1 of 1

ENBRIDGE GAS INC. Union North and Union South Summary of Average Interruptible Rate and Price Adjustment Changes for Rates 25, M4, M5A, M7, T1 and T2 Effective January 1, 2021

| Line No. | Particulars (cents / m³) | Monthly Charge Increase / (Decrease) (a) | Delivery Commodity Charge Increase / (Decrease) (b) | Delivery - Price Adjustment Increase / (Decrease) (c) | Carbon Charges Increase / (Decrease) (d) | Gas Commodity Price Adjustment Rate (1) (e) |
|-------------|--|--|--|--|---|--|
| 1 | Federal Carbon Charge (if applicable) | | | | - | |
| 2 | Facility Carbon Charge (in addition to Interruptible C | Charge) | | | - | |
| | | | | | | |
| 0 | Rate 25 | ¢10.00 | 0.0550 | | | (0.0700) |
| 3 | All Zones | \$12.09 | 0.0550 | | | (0.2720) |
| | Rate M4 | | | | | |
| 4 | Interruptible | \$16.67 | 0.1811 | | | |
| | | | | | | |
| | Rate M5A | | | | | |
| 5 | Interruptible | \$16.67 | 0.1811 | | | |
| | Rate M7 | | | | | |
| 6 | | | 0.0250 | | | |
| 6 7 | Interruptible Seasonal | | 0.0250 | | | |
| 1 | Seasonal | | 0.0250 | | | |
| | Rate T1 - Interruptible | | | | | |
| 8 | Transportation - Union supplies fuel | | 0.0549 | | | |
| 9 | Transportation - Customer supplies fuel | | 0.0545 | | | |
| | | | | | | |
| | Rate T2 - Interruptible | | | | | |
| 10 | Transportation - Union supplies fuel | | 0.0322 | | | |
| 11 | Transportation - Customer supplies fuel | | 0.0317 | | | |
| | | | | | | |

Notes: (1) Applies to sales service customers only.

(2) Changes in the Carbon Charges apply to Rate 25, M4, M5A, M7, T1 and T2.

Filed: 2020-10-06 EB-2020-0095 Exhibit D Tab 2 Rate Order Appendix E Page 1 of 1

ENBRIDGE GAS INC. Union Rate Zones Miscellaneous Non-Energy Charges

| Service | Fee |
|---|---|
| Residential Customer Class Service | |
| Connection Charge | \$35 |
| Temporary Seal - Turn-off (Seasonal) | \$22 |
| Temporary Seal - Turn-on (Seasonal) | \$35 |
| Landlord Turn-on | \$35 |
| Disconnect/Reconnect for Non-Payment | \$65 |
| Commercial/Industrial Customer Class Service | |
| Connection Charge | \$38 |
| Temporary Seal - Turn-off (Seasonal) | \$22 |
| Temporary Seal - Turn-on (Seasonal) | \$38 |
| Landlord Turn-on | \$38 |
| Disconnect/Reconnect for Non-Payment | \$65 |
| Statement of Account/History Statements | |
| History Statement (previous year) | \$15/statement |
| History Statement (beyond previous year) | \$40/hour |
| Duplicate Bills * (if processed by system) | No charge |
| Duplicate Bills * (if manually processed) | \$15/statement |
| Dispute Meter Test Charges | |
| Meter Test - Residential Meter | \$50 flat fee for removal and test |
| Meter Test - Commercial/Industrial Meter | Hourly charge based on actual costs |
| Direct Purchase Administration Charges (if applicable) | |
| Monthly fee per contract | \$77.73 |
| Monthly per customer fee | \$0.20 |
| Distributor Consolidated Billing Fee (per customer/month) | \$0.59 |
| Invoice Vendor Adjustment (IVA) fee | \$1.13 |
| (for each successfully submitted IVA transaction) Notice of Switch Letter Service Charge | \$2.07 |

Notes:

Duplicate bill charges only apply when customer wants two copies of a bill. Lost bills from the last billing period will be replaced free of charge.

Filed: 2020-10-06 Filed: 2020-10-06 EB-2020-0095^{189 of 273} Exhibit D Tab 2 Rate Order Working Papers

UNION RATE ZONES 2021 Rates Overview of Working Papers

- **Schedule 1** Summary of 2021 Proposed Revenue Change This schedule summarizes the changes in total revenue.
- Schedule 2 Summary of Revenue Change by Rate Class This schedule provides the rate class-specific 2021 revenue adjustments to arrive at the final proposed 2021 revenue.
- Schedule 3 General Service Customer Bill Impacts This schedule provides illustrative customer bill impacts for general service customers in Rate M1, Rate M2, Rate 01, and Rate 10.
- Schedule 4 Calculation of Sales Service and Direct Purchase Bill Impacts for Typical Small and Large Customers – This schedule provides illustrative customer bill impacts for all Union North and Union South in-franchise rate classes based on typical small and large customers within each rate class.
- Schedule 5 Derivation of 2021 Base Rates This schedule provides detailed support for the proposed 2021 base rate adjustments inclusive of price cap index (PCI), 2021 capital pass-through adjustment and NAC and LRAM volume adjustments.
- Schedule 6 Total Proposed 2021 In-Franchise Rates This schedule provides for the derivation of total 2021 proposed rates which includes 2021 base rates from Schedule 5 plus proposed Y-factor rates (Demand Side Management, Parkway Delivery Obligation), Incremental Capital Module rates, and Bill 32 rates.
- Schedule 7 In-Franchise and Ex-Franchise Transportation Fuel Ratios This schedule calculates the fuel ratios including adjustments related to PCI and the PDO compressor fuel, as shown at Exhibit D, Tab 2, Rate Order, Working Papers, Schedule 11.
- **Schedule 8** Calculation of Supplemental Service Charges This schedule provides the calculation of Union's supplemental service charges.

Filed: 2020-10-06 Filed: 2020-10-06 EB-2020-0095^{190 of 273} Exhibit D Tab 2 Rate Order Working Papers

- Schedule 9 Summary of Approved Revenue Changes This schedule summarizes the approved revenue changes that occurred during 2020.
- Schedule 10 DSM Budget Allocation by Rate Class This schedule provides the 2020 and 2021 DSM budget and the calculation of 2021 DSM unit rates.
- Schedule 11 Parkway Delivery Obligation (PDO) Rate Adjustments This schedule provides the 2020 and 2021 costs related to the PDO and the Parkway Delivery Commitment Incentive (PDCI) and the calculation of 2021 PDO unit rates.
- Schedule 12 Total Upstream Transportation Costs in Union North Rates This schedule summarizes the approved changes to upstream transportation costs that occurred during 2020 through the QRAM process that are not subject to the price cap adjustment.
- Schedule 13 Calculation of 2021 NAC Target Percentage Change This schedule provides the calculation of the NAC target percentage change used to adjust billing units for general service classes (Rate M1, Rate M2, Rate 01 and Rate 10).
- Schedule 14 Summary of Capital Pass-Through Adjustments This schedule summarizes the 2021 cost adjustments by rate class related to the Union rate zone capital pass-through projects.
- **Schedule 15** LRAM Volume Adjustment This schedule provides the LRAMrelated volume adjustments by contract rate class included in the 2021 rate calculations.

Filed: 2020-10-06 EB-2020-0095 Page 191 of 273 Filed: 2020-10-06 EB-2020-0095 Exhibit D Tab 2 Rate Order Working Papers Schedule 1 Page 1 of 1

UNION RATE ZONES Union North and Union South Proposed Changes in Revenue - Excluding 2021 ICM Effective January 1, 2021

| Line No. | Particulars | (\$000's) |
|-------------|--|--|
| | Summary Change in Revenue: | |
| 1 2 3 | 2021 Proposed in EB-2020-0095 2020 Approved in EB-2019-0194 Net Change (line 1 - line 2) | 1,315,241 (1) 1,295,703 (1) 19,538 |
| 4 5 | <u>Detail Change in Revenue:</u> 2021 Price Cap Index (1.7%) 2021 DSM Budget Change | 16,302 (1) - (1) |
| 6 7 | 2021 Capital Pass-through Change 2021 Parkway Delivery Obligation Change | 2,250 (1) 985 (1) |
| 8 | Total Excluding 2021 Incremental Capital Module ("ICM") (lines 4 through 7) | 19,538 |
| 9 | 2021 ICM Funding Request | Note (2) |
| 10 | Total (line 8 + line 9) | 19,538 |

Notes:

- (1) Exhibit D, Tab 2, Rate Order, Working Papers, Schedule 2.
- (2) Phase 2 of this application will address matters related to 2021 ICM funding.

UNION RATE ZONES Summary of Revenue Change by Rate Class - Excluding 2021 ICM Effective January 1, 2021

| Line No. | Particulars (\$000s) | Total Current Approved Revenue (1) (a) | Price Cap Index (2) (b) | Upstream Transportation (2) (c) | Capital Pass-Throughs (3) (d) | DSM (4)(e) | Parkway Delivery Obligation (5) (f) |
|-------------|--------------------------------|---|-------------------------------|---------------------------------------|-------------------------------------|------------|---|
| | North Delivery | | | | | | |
| 1 | R01 | 167,333 | 2,745 | - | 763 | - | - |
| 2 | R10 | 22,861 | 316 | - | 87 | - | - |
| 3 | R20 | 16,494 | 218 | - | 53 | - | - |
| 4 | R25 | 5,114 | 80 | - | 18 | - | - |
| 5 | R100 | 18,000 | 245 | - | 28 | - | - |
| 6 | Total | 229,802 | 3,604 | - | 950 | - | - |
| | South Delivery & Storage | | | | | | |
| 7 | M1 | 447,186 | 6,839 | - | 1,674 | - | 376 |
| 8 | M2 | 68,768 | 828 | - | 203 | - | 186 |
| 9 | M4 | 20,106 | 189 | - | 76 | - | 18 |
| 10 | M5 | 10,881 | 183 | - | 66 | - | 2 |
| 11 | M7 | 7,403 | 57 | - | (4) | - | 99 |
| 12 | M9 | 1,159 | 12 | - | 3 | - | 37 |
| 13 | M10 | 15 | 0 | - | 0 | - | 0 |
| 14 | T1 | 13,408 | 161 | - | (29) | - | (2) |
| 15 | T2 | 63,098 | 729 | - | (379) | - | 172 |
| 16 | T3 | 7,241 | 83 | - | 15 | - | 38 |
| 17 | Total | 639,265 | 9,082 | | 1,625 | | 926 |
| | North Transportation & Storage | | | | | | |
| 18 | R01 | 66,764 | 277 | - | 50 | - | 1 |
| 19 | R10 | 19,429 | 79 | - | 17 | - | 0 |
| 20 | R20 | 6,158 | 24 | - | 5 | - | 0 |
| 21 | R25 | 450 | 0 | - | 0 | - | - |
| 22 | R100 | 278 | 2 | - | 0 | - | |
| 23 | Total | 93,080 | 381 | | 72 | | 1 |
| | Ex-Franchise | | | | | | |
| 24 | M12 | 274,193 | 2,957 | - | (266) | - | 45 |
| 25 | M13 | 418 | 7 | - | 1 | - | - |
| 26 | M16 | 1,056 | 13 | - | (28) | - | 0 |
| 27 | M17 | - | - | - | - | - | - |
| 28 | C1 | 51,002 | 140 | - | (105) | | 14 |
| 29 | Total | 326,669 | 3,116 | | (398) | - | 59 |
| 30 | Gas Supply Admin | 6,887 | 118 | | 2 | - | <u> </u> |
| 31 | Total | 1,295,703 | 16,302 | | 2,250 | | 985 |
| 01 | | 1,200,100 | 10,002 | | 2,200 | | |

Notes: (1) Exhibit D, Tab 2, Rate Order, Working Papers, Schedule 9. (2) Exhibit D, Tab 2, Rate Order, Working Papers, Schedule 5.

(3) Exhibit D, Tab 2, Rate Order, Working Papers, Schedule 14.
(4) Exhibit D, Tab 2, Rate Order, Working Papers, Schedule 10, column (c).

(5) Exhibit D, Tab 2, Rate Order, Working Papers, Schedule 11, column (i).

(6) 2021 ICM funding request will be implemented on a subsequent date as part of this application subject to the Board's approval.

Filed: 2020-10-06 EB-2020-0095 Page 192 of 273

Filed: 2020-10-06 EB-2020-0095 Exhibit D Tab 2 Rate Order Working Papers Schedule 2 Page 1 of 1

| ICM (6) (g) | Total Proposed Revenue (h) = (sum (a:g) |
|----------------|---|
| | 170,842 23,264 16,765 5,212 18,273 234,355 |
| | 456,075 69,985 20,389 11,131 7,555 1,212 16 13,538 63,620 7,377 650,897 |
| | 67,091 19,525 6,187 451 280 93,534 |
| | 276,930 426 1,040 - 51,050 329,446 |
| | 7,008 |

Filed: 2020-10-06 EB-2020-0095 Page 193 of 273

Filed: 2020-10-06 EB-2020-0095 Exhibit D Tab 2 Rate Order Working Papers Schedule 3 Page 1 of 3

UNION RATE ZONES Union South General Service Customer Bill Impacts

| | | | Rate M1 - Residential al Consumption of 2,20 | 10 m³) | Rate M2 - Commercial (Annual Consumption of 73,000 m ³) | | | |
|-------------|--|--|--|-----------------|--|--|-----------------|--|
| Line No. | Particulars | EB-2020-0195 Approved 1-Oct-20 Total Bill (\$) (1) | EB-2020-0095 Proposed 1-Jan-21 Total Bill (\$) (1) | Impact (\$) | EB-2020-0195 Approved 1-Oct-20 Total Bill (\$) (1) | EB-2020-0095 Proposed 1-Jan-21 Total Bill (\$) (1) | Impact (\$) | |
| | | (a) | (b) | (c) = (b) - (a) | (d) | (e) | (f) = (e) - (d) | |
| | Delivery Charges | | | | | | | |
| 1 | Monthly Charge | 270.00 | 274.44 | 4.44 | 872.16 | 886.80 | 14.64 | |
| 2 | Delivery Commodity Charge | 114.72 | 118.56 | 3.84 | 3,518.73 | 3,620.08 | 101.35 | |
| 3 | Storage Services | 16.93 | 17.65 | 0.72 | 489.78 | 512.24 | 22.46 | |
| 4 | Total Delivery Charge | 401.65 | 410.65 | 9.00 | 4,880.67 | 5,019.12 | 138.45 | |
| 5 | Federal Carbon Charge | 129.14 | 129.14 | - | 4,285.08 | 4,285.08 | - | |
| | Supply Charges | | | | | | | |
| 6 | Transportation to Union | - | - | - | - | - | - | |
| 7 | Commodity | 270.98 | 271.04 | 0.06 | 8,991.49 | 8,993.97 | 2.48 | |
| 9 | Total Gas Supply Charge | 270.98 | 271.04 | 0.06 | 8,991.49 | 8,993.97 | 2.48 | |
| 10 | Total Bill | 801.77 | 810.83 | 9.06 | 18,157.24 | 18,298.17 | 140.93 | |
| 11 | Total Bill Excluding Federal Carbon Charge | 672.63 | 681.69 | 9.06 | 13,872.16 | 14,013.09 | 140.93 | |
| | Impacts | | | | | | | |
| 12 | Sales Service | | | 9.06 | | | 140.93 | |
| 13 | Direct Purchase | | | 9.00 | | | 138.45 | |
| 14 | Total Bill Impact | | | 1.1% | | | 0.8% | |
| 15 | Commodity Bill Impact | | | 0.0% (2) | | | 0.0% (2) | |
| | | | | | | | | |

Notes:

(1) Excludes temporary charges/(credits).

(2) Commodity bill impact reflects the impact of the gas commodity bill change divided by the current approved gas commodity bill shown at line 9.

Filed: 2020-10-06 EB-2020-0095 Exhibit D Tab 2 Rate Order Working Papers Schedule 3 Page 2 of 3

UNION RATE ZONES Union North General Service Customer Bill Impacts

| | | (Annu | Union North West Rate 01 - Residential al Consumption of 2,200 |) m³) | Union North East Rate 01 - Residential (Annual Consumption of 2,200 m ³) | | | | |
|-------------|--|--|--|-----------------------------------|--|--|-----------------------------------|--|--|
| Line No. | Particulars | EB-2020-0195 Approved 1-Oct-20 Total Bill (\$) (1) (a) | EB-2020-0095 Proposed 1-Jan-21 Total Bill (\$) (1) (b) | Impact (\$) (c) = (b) - (a) | EB-2020-0195 Approved 1-Oct-20 Total Bill (\$) (1) (d) | EB-2020-0095 Proposed 1-Jan-21 Total Bill (\$) (1) (e) | Impact (\$) (f) = (e) - (d) | | |
| | | (d) | (0) | (c) = (b) - (a) | (u) | (6) | (1) = (e) - (u) | | |
| | Delivery Charges | | | | | | | | |
| 1 | Monthly Charge | 270.00 | 274.44 | 4.44 | 270.00 | 274.44 | 4.44 | | |
| 2 | Delivery Commodity Charge | 206.11 | 211.37 | 5.26 | 206.11 | 211.37 | 5.26 | | |
| 3 | Total Delivery Charge | 476.11 | 485.81 | 9.70 | 476.11 | 485.81 | 9.70 | | |
| 4 | Federal Carbon Charge | 129.14 | 129.14 | - | 129.14 | 129.14 | - | | |
| | Supply Charges | | | | | | | | |
| 5 | Transportation to Union | 120.64 | 120.64 | - | 45.75 | 45.81 | 0.06 | | |
| 6 | Storage Services | 44.58 | 45.25 | 0.67 | 110.17 | 111.11 | 0.94 | | |
| 7 | Subtotal | 165.22 | 165.89 | 0.67 | 155.92 | 156.92 | 1.00 | | |
| 8 | Commodity | 234.68 | 234.75 | 0.07 | 277.20 | 277.26 | 0.06 | | |
| 9 | Total Gas Supply Charge | 399.90 | 400.64 | 0.74 | 433.12 | 434.18 | 1.06 | | |
| 10 | Total Bill | 1,005.15 | 1,015.59 | 10.44 | 1,038.37 | 1,049.13 | 10.76 | | |
| 11 | Total Bill Excluding Federal Carbon Charge | 876.01 | 886.45 | 10.44 | 909.23 | 919.99 | 10.76 | | |
| | Impacts | | | | | | | | |
| 12 | Sales Service | | | 10.44 | | | 10.76 | | |
| 13 | Direct Purchase | | | 10.37 | | | 10.70 | | |
| 14 | Total Bill Impact | | | 1.0% | | | 1.0% | | |
| 15 | Commodity Bill Impact | | | 0.2% (2) | | | 0.2% (2) | | |
| | | | | | | | | | |

Notes:

(1) Excludes temporary charges/(credits).

(2) Commodity bill impact reflects the impact of the gas commodity bill change divided by the current approved gas commodity bill shown at line 12.

Filed: 2020-10-06 EB-2020-0095 Exhibit D Tab 2 Rate Order Working Papers Schedule 3 Page 3 of 3

UNION RATE ZONES Union North General Service Customer Bill Impacts

| | | | Union North West 10 - Commercial / Indus al Consumption of 93,000 | | Union North East Rate 10 - Commercial / Industrial (Annual Consumption of 93,000 m³) | | | | |
|-------------|--|---|---|-----------------|--|---|-----------------|--|--|
| Line No. | Particulars | EB-2020-0195 Approved 1-Oct-20 Total Bill (\$) (1) | EB-2020-0095 Proposed 1-Jan-21 Total Bill (\$) (1) | Impact (\$) | EB-2020-0195 Approved 1-Oct-20 Total Bill (\$) (1) | EB-2020-0095 Proposed 1-Jan-21 Total Bill (\$) (1) | Impact (\$) | | |
| | | (a) | (b) | (c) = (b) - (a) | (d) | (e) | (f) = (e) - (d) | | |
| | Delivery Charges | | | | | | | | |
| 1 | Monthly Charge | 872.16 | 886.80 | 14.64 | 872.16 | 886.80 | 14.64 | | |
| 2 | Delivery Commodity Charge | 6,390.29 | 6,435.54 | 45.25 | 6,390.29 | 6,435.54 | 45.25 | | |
| 3 | Total Delivery Charge | 7,262.45 | 7,322.34 | 59.89 | 7,262.45 | 7,322.34 | 59.89 | | |
| 4 | Federal Carbon Charge | 5,459.09 | 5,459.09 | - | 5,459.09 | 5,459.09 | - | | |
| | Supply Charges | | | | | | | | |
| 5 | Transportation to Union | 4,465.23 | 4,465.32 | 0.09 | 1,768.86 | 1,772.76 | 3.90 | | |
| 6 | Storage Services | 1,395.65 | 1,392.67 | (2.98) | 3,268.77 | 3,243.57 | (25.20) | | |
| 7 | Subtotal | 5,860.88 | 5,857.99 | (2.89) | 5,037.63 | 5,016.33 | (21.30) | | |
| 8 | Commodity | 9,920.22 | 9,923.37 | 3.15 | 11,717.52 | 11,720.70 | 3.18 | | |
| 9 | Total Gas Supply Charge | 15,781.10 | 15,781.36 | 0.26 | 16,755.15 | 16,737.03 | (18.12) | | |
| 10 | Total Bill | 28,502.64 | 28,562.79 | 60.15 | 29,476.69 | 29,518.46 | 41.77 | | |
| 11 | Total Bill Excluding Federal Carbon Charge | 23,043.55 | 23,103.70 | 60.15 | 24,017.60 | 24,059.37 | 41.77 | | |
| | Impacts | | | | | | | | |
| 12 | Sales Service | | | 60.15 | | | 41.77 | | |
| 13 | Direct Purchase | | | 57.00 | | | 38.59 | | |
| 14 | Total Bill Impact | | | 0.2% | | | 0.1% | | |
| 15 | Commodity Bill Impact | | | 0.0% (2) | | | (0.1%) (2) | | |

Notes:

(1) Excludes temporary charges/(credits).

(2) Commodity bill impact reflects the impact of the gas commodity bill change divided by the current approved gas commodity bill shown at line 12.

Filed: 2020-10-06 EB-2020-0095 Exhibit D Tab 2 Rate Order Working Papers Schedule 4 Page 1 of 3

UNION RATE ZONES Union North In-Franchise Calculation of 2021 Sales Service and Direct Purchase Bill Impacts for Typical Small and Large Customers

| | | Approved - EB-2 | 2020-0195 (1) | Prop | osed - EB-2020-0 | 0095 | Bill Impact | | |
|----------|------------------------------------|-----------------|-------------------------|------------|-------------------------|------------------------|-------------------|-------------------|--|
| | | Total | | Total | | Total Bill | Including Federal | Excluding Federal | |
| Line | | Bill | Unit Rate | Bill | Unit Rate | Change | Carbon Charge | Carbon Charge | |
| No. | Particulars | (\$) | (cents/m ³) | (\$) | (cents/m ³) | (\$) | (%) | (%) | |
| 110. | T atticulars | (\$) (a) | (b) | (¢) | (d) | (ϕ) (e) = (c - a) | (f) = (e / a) | (g) | |
| | | | | | | | | | |
| | Small Rate 01 | 470 | 04.0444 | 400 | 00.0000 | 0.70 | 0.00/ | 0.00/ | |
| 1 | Delivery Charges | 476 | 21.6414 | 486 | 22.0823 | 9.70 | 2.0% | 2.0% | |
| 2 | Federal Carbon Charge | 129 | 5.8700 | 129 | 5.8700 | - | 0.0% | 0.0% | |
| 3 | Gas Supply Charges (2) | 433 | 19.6873 | 434 | 19.7355 | 1.06 | 0.2% | 0.2% | |
| 4 | Total Bill | 1,038 | 47.1986 | 1,049 | 47.6877 | 10.76 | 1.0% | 1.2% | |
| 5 | Sales Service Impact | | | | | 10.76 | 1.0% | 1.2% | |
| 6 | Bundled-T (Direct Purchase) Impact | | | | | 10.70 | 1.4% | 1.7% | |
| | Small Rate 10 | | | | | | | | |
| 7 | Delivery Charges | 5,127 | 8.5451 | 5,173 | 8.6223 | 46 | 0.9% | 0.9% | |
| 8 | Federal Carbon Charge | 3,522 | 5.8700 | 3,522 | 5.8700 | - | 0.0% | 0.0% | |
| 9 | Gas Supply Charges (2) | 10,810 | 18.0163 | 10,798 | 17.9968 | (12) | -0.1% | -0.1% | |
| 10 | Total Bill | 19,459 | 32.4314 | 19,493 | 32.4891 | 35 | 0.2% | 0.2% | |
| 11 | Sales Service Impact | | | | | 35 | 0.2% | 0.2% | |
| 12 | Bundled-T (Direct Purchase) Impact | | | | | 33 | 0.2% | 0.2% | |
| | | | | | | | | | |
| 40 | Large Rate 10 | 40 747 | 0.0007 | 40.050 | 0 7444 | 400 | 0.00/ | 0.00/ | |
| 13 | Delivery Charges | 16,747 | 6.6987 | 16,853 | 6.7411 | 106 | 0.6% | 0.6% | |
| 14 | Federal Carbon Charge | 14,675 | 5.8700 | 14,675 | 5.8700 | - | 0.0% | 0.0% | |
| 15 | Gas Supply Charges (2) | 45,041 | 18.0163 | 44,992 | 17.9968 | (49) | -0.1% | -0.1% | |
| 16 | Total Bill | 76,463 | 30.5850 | 76,520 | 30.6079 | 57 | 0.1% | 0.1% | |
| 17 | Sales Service Impact | | | | | 57 | 0.1% | 0.1% | |
| 18 | Bundled-T (Direct Purchase) Impact | | | | | 49 | 0.1% | 0.2% | |
| | Small Rate 20 | | | | | | | | |
| 19 | Delivery Charges | 88,314 | 2.9438 | 90,209 | 3.0070 | 1,896 | 2.1% | 2.1% | |
| 20 | Federal Carbon Charge | 176,100 | 5.8700 | 176,100 | 5.8700 | - | 0.0% | 0.0% | |
| 21 | Gas Supply Charges (2) | 433,788 | 14.4596 | 434,137 | 14.4712 | 349 | 0.1% | 0.1% | |
| 22 | Total Bill | 698,202 | 23.2734 | 700,447 | 23.3482 | 2,245 | 0.3% | 0.4% | |
| 23 | Sales Service Impact | | | | | 2,245 | 0.3% | 0.4% | |
| 24 | Bundled-T (Direct Purchase) Impact | | | | | 2,143 | 0.6% | 1.4% | |
| | Large Rate 20 | | | | | | | | |
| 25 | Delivery Charges | 345,103 | 2.3007 | 352,156 | 2.3477 | 7,053 | 2.0% | 2.0% | |
| 26 | Federal Carbon Charge | 880,500 | 5.8700 | 880,500 | 5.8700 | 7,000 | 0.0% | 0.0% | |
| 20 27 | Gas Supply Charges (2) | 2,119,676 | 14.1312 | 2,121,246 | 14.1416 | - 1,570 | 0.0% | 0.0% | |
| 28 | Total Bill | 3,345,279 | 22.3019 | 3,353,902 | 22.3593 | 8,622 | 0.3% | 0.3% | |
| | | | | <i>, ,</i> | | | | | |
| 29 | Sales Service Impact | | | | | 8,622 | 0.3% | 0.3% | |
| 30 | Bundled-T (Direct Purchase) Impact | | | | | 8,112 | 0.5% | 1.3% | |
| | Average Rate 25 | | | | | | | | |
| 31 | Delivery Charges | 72,996 | 3.2086 | 74,392 | 3.2700 | 1,396 | 1.9% | 1.9% | |
| 32 | Federal Carbon Charge | 133,543 | 5.8700 | 133,543 | 5.8700 | - | 0.0% | 0.0% | |
| 33 | Gas Supply Charges (2) | 300,530 | 13.2101 | 300,628 | 13.2144 | 98 | 0.0% | 0.0% | |
| 34 | Total Bill | 507,068 | 22.2887 | 508,562 | 22.3544 | 1,494 | 0.3% | 0.4% | |

| 35 | Sales Service Impact | | | | | 1,494 | 0.3% | 0.4% |
|----|------------------------------------|------------|---------|------------|---------|--------|------|------|
| 36 | T-Service (Direct Purchase) Impact | | | | | 1,396 | 0.7% | 1.9% |
| | Small Rate 100 | | | | | | | |
| 37 | Delivery Charges | 317,310 | 1.1752 | 322,121 | 1.1930 | 4,811 | 1.5% | 1.5% |
| 38 | Federal Carbon Charge | 1,584,900 | 5.8700 | 1,584,900 | 5.8700 | - | 0.0% | 0.0% |
| 39 | Gas Supply Charges (2) | 4,859,476 | 17.9981 | 4,860,393 | 18.0015 | 917 | 0.0% | 0.0% |
| 40 | Total Bill | 6,761,686 | 25.0433 | 6,767,414 | 25.0645 | 5,728 | 0.1% | 0.1% |
| 41 | Sales Service Impact | | | | | 5,728 | 0.1% | 0.1% |
| 42 | T-Service (Direct Purchase) Impact | | | | | 4,811 | 0.3% | 1.5% |
| | Large Rate 100 | | | | | | | |
| 43 | Delivery Charges | 2,592,750 | 1.0803 | 2,630,588 | 1.0961 | 37,838 | 1.5% | 1.5% |
| 44 | Federal Carbon Charge | 14,088,000 | 5.8700 | 14,088,000 | 5.8700 | - | 0.0% | 0.0% |
| 45 | Gas Supply Charges (2) | 42,582,410 | 17.7427 | 42,590,563 | 17.7461 | 8,153 | 0.0% | 0.0% |
| 46 | Total Bill | 59,263,160 | 24.6930 | 59,309,151 | 24.7121 | 45,991 | 0.1% | 0.1% |
| 47 | Sales Service Impact | | | | | 45,991 | 0.1% | 0.1% |
| 48 | T-Service (Direct Purchase) Impact | | | | | 37,838 | 0.2% | 1.5% |

Notes: (1) EB-2020-0195 Decision and Rate Order, September 24, 2020. (2) Gas Supply charges based on Union North East Zone.

Filed: 2020-10-06 EB-2020-0095 Exhibit D Tab 2 Rate Order Working Papers Schedule 4 Page 2 of 3

UNION RATE ZONES

Union South In-Franchise Calculation of 2021 Sales Service and Direct Purchase Bill Impacts for Typical Small and Large Customers

| | | Approved - EB-2 | Prop | osed - EB-2020-(| 0095 | Bill Impact | | |
|-------------|---|------------------------|--------------------------------------|------------------------|--------------------------------------|------------------------------|---|---|
| Line No. | Particulars | Total Bill (\$) | Unit Rate (cents/m ³) | Total Bill (\$) | Unit Rate (cents/m ³) | Total Bill Change (\$) | Including Federal Carbon Charge (%) | Excluding Federal Carbon Charge (%) |
| <u> </u> | T atticulars | (a) | (b) | (¢) | (d) | (e) = (c - a) | (f) = (e / a) | ()(g) |
| | Small Rate M1 | | | | | | | |
| 1 | Delivery Charges | 402 | 18.2568 | 411 | 18.6659 | 9.00 | 2.2% | 2.2% |
| 2 | Federal Carbon Charge | 129 | 5.8700 | 129 | 5.8700 | - | 0.0% | 0.0% |
| 3 | Gas Supply Charges | 271 | 12.3171 | 271 | 12.3205 | 0.06 | 0.0% | 0.0% |
| 4 | Total Bill | 802 | 36.4441 | 811 | 36.8559 | 9.06 | 1.1% | 1.3% |
| 5 | Sales Service Impact | | | | | 9.06 | 1.1% | 1.3% |
| 6 | Direct Purchase Impact | | | | | 9.00 | 1.7% | 2.2% |
| | Small Rate M2 | | | | | | | |
| 7 | Delivery Charges | 4,182 | 6.9703 | 4,300 | 7.1663 | 118 | 2.8% | 2.8% |
| 8 | Federal Carbon Charge | 3,522 | 5.8700 | 3,522 | 5.8700 | - | 0.0% | 0.0% |
| 9 | Gas Supply Charges | 7,390 | 12.3171 | 7,392 | 12.3205 | 2 | 0.0% | 0.0% |
| 10 | Total Bill | 15,094 | 25.1574 | 15,214 | 25.3568 | 120 | 0.8% | 1.0% |
| 11 | Sales Service Impact | | | | | 120 | 0.8% | 1.0% |
| 12 | Direct Purchase Impact | | | | | 118 | 1.5% | 2.8% |
| | | | | | | | | |
| 13 | Large Rate M2 Delivery Charges | 14,014 | 5.6056 | 14,421 | 5.7682 | 407 | 2.9% | 2.9% |
| 14 | Federal Carbon Charge | 14,675 | 5.8700 | 14,675 | 5.8700 | - | 0.0% | 0.0% |
| 15 | Gas Supply Charges | 30,793 | 12.3171 | 30,801 | 12.3205 | 9 | 0.0% | 0.0% |
| 16 | Total Bill | 59,482 | 23.7927 | 59,897 | 23.9587 | 415 | 0.7% | 0.9% |
| 17 | Sales Service Impact | | | | | 415 | 0.7% | 0.9% |
| 17 | Direct Purchase Impact | | | | | 415 | 0.7% 1.4% | 2.9% |
| 10 | - | | | | | 107 | 1.170 | 2.070 |
| | Small Rate M4 | | | | | | | |
| 19 20 | Delivery Charges Federal Carbon Charge | 49,791 | 5.6904 5.8700 | 51,584 51,363 | 5.8953 5.8700 | 1,793 | 3.6% 0.0% | 3.6% 0.0% |
| 20 21 | Gas Supply Charges | 51,363 107,775 | 12.3171 | 107,804 | 12.3205 | - 30 | 0.0% | 0.0% |
| 22 | Total Bill | 208,928 | 23.8775 | 210,751 | 24.0858 | 1,823 | 0.9% | 1.2% |
| | | | | | | | | |
| 23 24 | Sales Service Impact | | | | | 1,823 1,793 | 0.9% 1.8% | 1.2% 3.6% |
| 24 | Direct Purchase Impact | | | | | 1,793 | 1.0% | 3.0% |
| | Large Rate M4 | | | | | | | |
| 25 | Delivery Charges | 380,331 | 3.1694 | 402,005 | 3.3500 | 21,674 | 5.7% | 5.7% |
| 26 | Federal Carbon Charge | 704,400 | 5.8700 | 704,400 | 5.8700 | - | 0.0% | 0.0% |
| 27 28 | Gas Supply Charges Total Bill | 1,478,052 | 12.3171 21.3565 | 1,478,460 2,584,865 | <u>12.3205</u> 21.5405 | 408 22,082 | 0.0% | 0.0% |
| 20 | | 2,302,703 | 21.0000 | 2,304,003 | 21.0400 | 22,002 | 0.370 | 1.2.70 |
| 29 | Sales Service Impact | | | | | 22,082 | 0.9% | 1.2% |
| 30 | Direct Purchase Impact | | | | | 21,674 | 2.0% | 5.7% |
| | Small Rate M5 | | | | | | | |
| 31 | Delivery Charges | 33,112 | 4.0136 | 34,806 | 4.2189 | 1,694 | 5.1% | 5.1% |
| 32 | Federal Carbon Charge | 48,428 | 5.8700 | 48,428 | 5.8700 | - | 0.0% | 0.0% |
| 33 | Gas Supply Charges | 101,616 | 12.3171 | 101,644 | 12.3205 | 28 | 0.0% | 0.0% |
| 34 | Total Bill | 183,156 | 22.2007 | 184,878 | 22.4094 | 1,722 | 0.9% | 1.3% |
| 35 | Sales Service Impact | | | | | 1,722 | 0.9% | 1.3% |
| 36 | Direct Purchase Impact | | | | | 1,694 | 2.1% | 5.1% |
| | | | | | | | | |
| 07 | Large Rate M5 | 407 450 | 2 0020 | 100 100 | 2 0004 | 11.070 | C 40/ | C 40/ |
| 37 38 | Delivery Charges Federal Carbon Charge | 187,456 381,550 | 2.8839 5.8700 | 199,428 381,550 | 3.0681 5.8700 | 11,972 | 6.4% 0.0% | 6.4% 0.0% |
| 39 | Gas Supply Charges | 800,612 | 12.3171 | 800,833 | 12.3205 | 221 | 0.0% | 0.0% |
| 40 | Total Bill | 1,369,618 | 21.0710 | 1,381,810 | 21.2586 | 12,193 | 0.9% | 1.2% |
| | | | | | | | | |
| 41 | Sales Service Impact | | | | | 12,193 | 0.9% | 1.2% |
| 42 | Direct Purchase Impact | | | | | 11,972 | 2.1% | 6.4% |
| | Small Rate M7 | | | | | | | |
| 43 | Delivery Charges | 781,733 | 2.1715 | 766,608 | 2.1295 | (15,125) | -1.9% | -1.9% |
| 44 | Federal Carbon Charge | 2,113,200 | 5.8700 | 2,113,200 | 5.8700 | - | 0.0% | 0.0% |
| 45 | Gas Supply Charges | 4,434,156 | 12.3171 | 4,435,380 | 12.3205 | 1,224 | 0.0% | 0.0% |
| 46 | Total Bill | 7,329,089 | 20.3586 | 7,315,188 | 20.3200 | (13,901) | -0.2% | -0.3% |
| 47 | Sales Service Impact | | | | | (13,901) | -0.2% | -0.3% |
| 48 | Direct Purchase Impact | | | | | (15,125) | -0.5% | -1.9% |
| | · | | | | | | | |
| | Large Rate M7 | | | | _ | | | |
| 49 50 | Delivery Charges | 3,141,008 | 6.0404 | 3,072,488 | 5.9086 | (68,520) | -2.2% | -2.2% |
| 50 51 | Federal Carbon Charge Gas Supply Charges | 3,052,400 6,404,892 | 5.8700 12.3171 | 3,052,400 6,406,660 | 5.8700 12.3205 | - 1,768 | 0.0% 0.0% | 0.0% 0.0% |
| 52 | Total Bill | 12,598,300 | 24.2275 | 12,531,548 | 24.0991 | (66,752) | -0.5% | -0.7% |
| | | , -, | | | | | | |
| 53 | Sales Service Impact | | | | | (66,752) | -0.5% | -0.7% |
| 54 | Direct Purchase Impact | | | | | (68,520) | -1.1% | -2.2% |
| | | | | | | | | |

Notes: (1) EB-2020-0195 Decision and Rate Order, September 24, 2020.

Filed: 2020-10-06 EB-2020-0095 Exhibit D Tab 2 Rate Order Working Papers Schedule 4 Page 3 of 3

UNION RATE ZONES

| | | Approved - EB-2 | 2020-0195 (1) | Prop | osed - EB-2020-(| | Bill In | |
|----------|--|----------------------|-------------------------|----------------------|---------------------------|----------------|-------------------|-------------------|
| | | Total | | Total | | Total Bill | Including Federal | Excluding Federal |
| Line | | Bill | Unit Rate | Bill | Unit Rate | Change | Carbon Charge | Carbon Charge |
| No. | Particulars | (\$) | (cents/m ³) | (\$) | (cents/m ³) | (\$) | (%) | (%) |
| | | (a) | (b) | (c) | (d) | (e) = (c - a) | (f) = (e / a) | (g) |
| | Small Rate M9 | | | | | | | |
| 1 | Delivery Charges | 174,996 | 2.5179 | 181,783 | 2.6156 | 6,787 | | 3.9% |
| 2 | Gas Supply Charges | 856,038 | 12.3171 | 856,275 | 12.3205 | 236 | | 0.0% |
| 3 | Total Bill | 1,031,035 | 14.8350 | 1,038,058 | 14.9361 | 7,023 | | 0.7% |
| 4 5 | Sales Service Impact Direct Purchase Impact | | | | | 7,023 6,787 | | 0.7% 3.9% |
| Ũ | | | | | | 0,101 | | 0.070 |
| 6 | Large Rate M9 Delivery Charges | 520,462 | 2.5794 | 540,647 | 2.6794 | 20,184 | | 3.9% |
| 7 | Gas Supply Charges | 2,485,344 | 12.3171 | 2,486,030 | 12.3205 | 686 | | 0.0% |
| 8 | Total Bill | 3,005,807 | 14.8965 | 3,026,677 | 14.9999 | 20,870 | | 0.7% |
| 9 | Sales Service Impact | | | | | 20,870 | | 0.7% |
| 10 | Direct Purchase Impact | | | | | 20,184 | | 3.9% |
| | Average Rate M10 | | | | | | | |
| 11 | Delivery Charges | 7,227 | 7.6481 | 7,342 | 7.7688 | 114 | | 1.6% |
| 12 | Gas Supply Charges | 11,640 | 12.3171 | 11,643 | 12.3205 | 3 | | 0.0% |
| 13 | Total Bill | 18,867 | 19.9652 | 18,984 | 20.0893 | 117 | | 0.6% |
| 14 | Sales Service Impact | | | | | 117 | | 0.6% |
| 15 | Direct Purchase Impact | | | | | 114 | | 1.6% |
| 40 | Small Rate T1 | 100.000 | 0.4740 | 405.000 | 0.4004 | 4 000 | 0.00/ | 0.00/ |
| 16 | Delivery Charges | 163,900 | 2.1746 | 165,220 | 2.1921 | 1,320 | 0.8% | 0.8% |
| 17 18 | Federal Carbon Charge | 442,422 | 5.8700 | 442,422 | 5.8700 | - | 0.0% | 0.0% |
| 18 | Gas Supply Charges Total Bill | 928,340 1,534,662 | 12.3171 20.3617 | 928,596 1,536,238 | <u>12.3205</u> 20.3826 | 256 1,576 | 0.0% | 0.0% |
| 20 | Sales Service Impact | | | ,, | | 1,576 | 0.1% | 0.1% |
| 20 | Direct Purchase Impact | | | | | 1,320 | 0.1% | 0.1% |
| | Average Rate T1 | | | | | | | |
| 22 | Delivery Charges | 254,878 | 2.2037 | 256,683 | 2.2193 | 1,806 | 0.7% | 0.7% |
| 23 | Federal Carbon Charge | 678,921 | 5.8700 | 678,921 | 5.8700 | - | 0.0% | 0.0% |
| 24 | Gas Supply Charges | 1,424,588 | 12.3171 | 1,424,981 | 12.3205 | 393 | 0.0% | 0.0% |
| 25 | Total Bill | 2,358,386 | 20.3908 | 2,360,585 | 20.4098 | 2,199 | 0.1% | 0.1% |
| 26 | Sales Service Impact | | | | | 2,199 | 0.1% | 0.1% |
| 27 | Direct Purchase Impact | | | | | 1,806 | 0.2% | 0.7% |
| • - | Large Rate T1 | | | | | | | _ |
| 28 | Delivery Charges | 574,140 | 2.2406 | 577,642 | 2.2543 | 3,502 | 0.6% | 0.6% |
| 29 | Federal Carbon Charge | 1,504,133 | 5.8700 | 1,504,133 | 5.8700 | - | 0.0% | 0.0% |
| 30 | Gas Supply Charges | 3,156,144 | 12.3171 | 3,157,015 | 12.3205 | 871 | 0.0% | 0.0% |
| 31 | Total Bill | 5,234,417 | 20.4277 | 5,238,790 | 20.4448 | 4,373 | 0.1% | 0.1% |
| | | | | | | | | |

Union South In-Franchise Calculation of 2021 Sales Service and Direct Purchase Bill Impacts for Typical Small and Large Customers

| | Small Rate T2 | | | | | | | |
|----|------------------------|------------|---------|------------|---------|---------|------|------|
| 34 | Delivery Charges | 736,047 | 1.2421 | 737,331 | 1.2443 | 1,284 | 0.2% | 0.2% |
| 35 | Federal Carbon Charge | 3,478,327 | 5.8700 | 3,478,327 | 5.8700 | - | 0.0% | 0.0% |
| 36 | Gas Supply Charges | 7,298,621 | 12.3171 | 7,300,635 | 12.3205 | 2,015 | 0.0% | 0.0% |
| 37 | Total Bill | 11,512,995 | 19.4292 | 11,516,293 | 19.4348 | 3,298 | 0.0% | 0.0% |
| 38 | Sales Service Impact | | | | | 3,298 | 0.0% | 0.0% |
| 39 | Direct Purchase Impact | | | | | 1,284 | 0.0% | 0.2% |
| | Average Rate T2 | | | | | | | |
| 40 | Delivery Charges | 1,781,689 | 0.9008 | 1,781,985 | 0.9009 | 296 | 0.0% | 0.0% |
| 41 | Federal Carbon Charge | 11,610,264 | 5.8700 | 11,610,264 | 5.8700 | - | 0.0% | 0.0% |
| 42 | Gas Supply Charges | 24,361,974 | 12.3171 | 24,368,698 | 12.3205 | 6,725 | 0.0% | 0.0% |
| 43 | Total Bill | 37,753,927 | 19.0879 | 37,760,947 | 19.0914 | 7,020 | 0.0% | 0.0% |
| 44 | Sales Service Impact | | | | | 7,020 | 0.0% | 0.0% |
| 45 | Direct Purchase Impact | | | | | 296 | 0.0% | 0.0% |
| | Large Rate T2 | | | | | | | |
| 46 | Delivery Charges | 2,946,220 | 0.7961 | 2,945,626 | 0.7959 | (594) | 0.0% | 0.0% |
| 47 | Federal Carbon Charge | 21,724,224 | 5.8700 | 21,724,224 | 5.8700 | - | 0.0% | 0.0% |
| 48 | Gas Supply Charges | 45,584,232 | 12.3171 | 45,596,815 | 12.3205 | 12,583 | 0.0% | 0.0% |
| 49 | Total Bill | 70,254,676 | 18.9832 | 70,266,666 | 18.9864 | 11,989 | 0.0% | 0.0% |
| 50 | Sales Service Impact | | | | | 11,989 | 0.0% | 0.0% |
| 51 | Direct Purchase Impact | | | | | (594) | 0.0% | 0.0% |
| | Large Rate T3 | | | | | | | |
| 52 | Delivery Charges | 5,605,628 | 2.0555 | 5,699,774 | 2.0900 | 94,146 | | 1.7% |
| 53 | Gas Supply Charges | 33,590,210 | 12.3171 | 33,599,482 | 12.3205 | 9,272 | | 0.0% |
| 54 | Total Bill | 39,195,838 | 14.3726 | 39,299,256 | 14.4105 | 103,418 | | 0.3% |
| 55 | Sales Service Impact | | | | | 103,418 | | 0.3% |
| 56 | Direct Purchase Impact | | | | | 94,146 | | 1.7% |

4,373 3,502

0.1% 0.2%

0.1%

0.6%

32 33

Sales Service Impact

Direct Purchase Impact

Notes: (1) EB-2020-0195 Decision and Rate Order, September 24, 2020.

| Line No. | Particulars | Billing Units | Current Approved Forecast Usage (1) (a) | Current Approved Base Revenue (2) (\$000s) (b) | Current Approved Base Rates (3) (cents / m ³) (c) | Adjustments to 2 2020 Upstream Transportation (4) (\$000's) (d) | 2020 Capital | Adjusted Base Revenue (\$000's) (f) = (b+d+e) |
|-------------|-------------------------------------|--------------------------------|--|---|--|---|--------------|--|
| | Rate 01 General Service | | | | | | | |
| 1 | Monthly Charge | bills | 3,839,732 | 82,546 | \$21.50 | - | 5,062 | 87,609 |
| | Monthly Delivery Charge - All Zones | | | | | | | |
| 2 | First 100 m ³ | 10³m³ | 272,864 | 24,142 | 8.8476 | (578) | (759) | 22,805 |
| 3 | Next 200 m ³ | 10 ³ m ³ | 309,830 | 26,709 | 8.6206 | (621) | (840) | 25,248 |
| 4 | Next 200 m ³ | 10 ³ m ³ | 135,160 | 11,166 | 8.2614 | (260) | (351) | 10,555 |
| 5 | Next 500 m ³ | 10 ³ m ³ | 92,316 | 7,322 | 7.9317 | (171) | (230) | 6,921 |
| 6 | Over 1,000 m ³ | 10 ³ m ³ | 115,194 | 8,823 | 7.6592 | (206) | (277) | 8,340 |
| 7 | Delivery Commodity charge - 01 | - | 925,363 | 78,162 | 8.4467 | (1,836) | (2,457) | 73,870 |
| 8 | Total Delivery - 01 | - | 925,363 | 160,709 | 17.3671 | (1,836) | 2,605 | 161,479 |
| | Gas Transportation | | | | | | | |
| 9 | Union North West | 10³m³ | 267,830 | 14,687 | 5.4837 | (14,642) | (1) | 44 |
| 10 | Union North East | 10 ³ m ³ | 659,134 | 13,705 | 2.0792 | (11,833) | (51) | 1,821 |
| 11 | Transportation - 01 | - | 926,963 | 28,392 | 3.0629 | (26,475) | (52) | 1,865 |
| | Storage | | | | | | | |
| 12 | Union North West | 10³m³ | 267,367 | 5,417 | 2.0262 | (807) | (1,313) | 3,298 |
| 13 | Union North East | 10³m³ | 657,996 | 32,948 | 5.0074 | (17,407) | (4,424) | 11,117 |
| 14 | Storage - 01 | - | 925,363 | 38,366 | 4.1460 | (18,214) | (5,737) | 14,415 |
| 15 | Total Rate 01 | - | 925,363 | 227,466 | 24.5813 | (46,524) | (3,183) | 177,758 |

Notes:

EB-2019-0194, Exhibit D, Tab 2, Rate Order, Working Papers, Schedule 5, column (n). Exhibit D, Tab 2, Rate Order, Working Papers, Schedule 9, column (e).

(1) (2) (3) (4) (5) EB-2019-0194, Exhibit D, Tab 2, Rate Order, Working Papers, Schedule 5, column (o).

Exhibit D, Tab 2, Rate Order, Working Papers, Schedule 12, column (e). EB-2019-0194, Exhibit D, Tab 2, Rate Order, Working Papers, Schedule 5, column (j).

Filed: 2020-10-06 EB-2020-0095 Page 199 of 273

Filed: 2020-10-06 EB-2020-0095 Exhibit D Tab 2 Rate Order Working Papers Schedule 5 Page 1 of 26

| UNION RATE ZONES |
|---------------------------|
| Derivation of Base Rates |
| Union North In-Franchise |
| Effective January 1, 2021 |

| | | | Adjustments to 2021 Base Rates | | | | | | | | | | |
|------|-------------------------------------|---------|--------------------------------|--------------------|-----------------------|--------------------------------|----------------------|-----------------|-----------------------------------|-----------------------------------|-----------------------------------|------------------------|---------------------------|
| | | | Price Cap | | 2021 Upstream | 2021 Capital | Monthly Customer | Proposed | Volume A | djustments | NAC / LRAM Usage | Proposed | Proposed |
| Line | | Billing | Index (6) 1.7% | Price Cap Index | Transportation (7) | Pass-Through Adjustment (8) | Charge Adjustment | Base Revenue | NAC Adjustment | LRAM Adjustment | Adjustment (9) | Base Rates Forecast | Base Rates (10) |
| No. | Particulars | Units | (\$000's) | (%) | (\$000's) | (\$000's) | (\$000's) | (\$000's) | (10 ³ m ³) | (10 ³ m ³) | (10 ³ m ³) | Usage | (cents / m ³) |
| | | | (g) | (h) | (i) | (j) | (k) | (I) = sum(f:k) | | | (m) | (n) = (a + m) | (o) = (I / n) |
| | Rate 01 General Service | | | | | | | | | | | | |
| 1 | Monthly Charge | bills | 1,489 | | - | (4,472) | (669) | 83,958 | - | - | - | 3,839,732 | \$21.87 |
| | Monthly Delivery Charge - All Zones | | | | | | | | | | | | |
| 2 | First 100 m ³ | 10³m³ | 388 | | 578 | 812 | 207 | 24,789 | (377) | - | (377) | 272,486 | 9.0975 |
| 3 | Next 200 m ³ | 10³m³ | 429 | | 621 | 899 | 229 | 27,426 | (428) | - | (428) | 309,401 | 8.8642 |
| 4 | Next 200 m ³ | 10³m³ | 179 | | 260 | 376 | 96 | 11,466 | (187) | - | (187) | 134,973 | 8.4948 |
| 5 | Next 500 m ³ | 10³m³ | 118 | | 171 | 246 | 63 | 7,519 | (128) | - | (128) | 92,188 | 8.1558 |
| 6 | Over 1,000 m ³ | 10³m³ | 142 | | 206 | 297 | 76 | 9,060 | (159) | - | (159) | 115,035 | 7.8756 |
| 7 | Delivery Commodity charge - 01 | | 1,256 | 1.7% | 1,836 | 2,630 | 669 | 80,260 | (1,279) | - | (1,279) | 924,083 | 8.6853 |
| 8 | Total Delivery - 01 | | 2,745 | 1.7% | 1,836 | (1,842) | - | 164,217 | (1,279) | - | (1,279) | 924,083 | 17.7708 |
| | Gas Transportation | | | | | | | | | | | | |
| 9 | Union North West | 10³m³ | 1 | | 14,642 | 1 | | 14,687 | - | - | - | 267,830 | 5.4838 |
| 10 | Union North East | 10³m³ | 31 | | 11,833 | 36 | | 13,721 | - | - | - | 659,134 | 2.0816 |
| 11 | Transportation - 01 | | 32 | 1.7% | 26,475 | 37 | | 28,408 | - | - | - | 926,963 | 3.0646 |
| | Storage | | | | | | | | | | | | |
| 12 | Union North West | 10³m³ | 56 | | 807 | 1,327 | - | 5,488 | (370) | - | (370) | 266,998 | 2.0556 |
| 13 | Union North East | 10³m³ | 189 | | 17,407 | 4,474 | | 33,188 | (910) | - | (910) | 657,086 | 5.0507 |
| 14 | Storage - 01 | | 245 | 1.7% | 18,214 | 5,802 | - | 38,676 | (1,279) | - | (1,279) | 924,083 | 4.1853 |
| 15 | Total Rate 01 | | 3,022 | 1.7% | 46,524 | 3,996 | | 231,301 | (1,279) | | (1,279) | 924,083 | 25.0303 |
| | | | | | | | | | | | | | |

Notes:

Exhibit B, Tab 1, Schedule 1, Section 1.

(6) (7) Exhibit D, Tab 2, Rate Order, Working Papers, Schedule 12, column (e).

(8) Exhibit D, Tab 2, Rate Order, Working Papers, Schedule 14, p. 2.

(9) (10) Exhibit D, Tab 2, Rate Order, Working Papers, Schedule 13, pp. 2-3, column (c); Exhibit D, Tab 2, Rate Order, Working Papers, Schedule 15, p. 1, column (c). Proposed Base Rates excluding certain pass-through, ICM, and Bill 32 unit rates (provided at Exhibit D, Tab 2, Rate Order, Working Papers, Schedule 6).

Filed: 2020-10-06 EB-2020-0095 Page 200 of 273 Filed: 2020-10-06 EB-2020-0095 Exhibit D Tab 2 Rate Order Working Papers Schedule 5 Page 2 of 26

| | | | 0 | Querrant | 0 | Adjustments to 2020 Base Rates | | | |
|-------------|-------------------------------------|--------------------------------|--|--|--|---|---|--|--|
| Line No. | Particulars | Billing Units | Current Approved Forecast Usage (1) (a) | Current Approved Base Revenue (2) (\$000's) (b) | Current Approved Base Rates (3) (cents / m ³) (c) | Upstream Transportation (4) (\$000's) (d) | 2020 Capital Pass-Through (5) (\$000's) (e) | Adjusted Base Revenue (\$000's) (f) = (b+d+e) | |
| | | | (0) | (6) | (0) | (u) | (0) | | |
| | Rate 10 General Service | | | | | | | | |
| 1 | Monthly Charge | bills | 24,629 | 1,765 | \$71.68 | - | 118 | 1,884 | |
| | Monthly Delivery Charge - All Zones | | | | | | | | |
| 2 | First 1,000 m ³ | 10 ³ m ³ | 25,422 | 1,811 | 7.1217 | (49) | (79) | 1,683 | |
| 3 | Next 9,000 m ³ | 10 ³ m ³ | 137,252 | 7,930 | 5.7777 | (214) | (346) | 7,370 | |
| 4 | Next 20,000 m ³ | 10³m³ | 87,303 | 4,401 | 5.0415 | (118) | (192) | 4,091 | |
| 5 | Next 70,000 m ³ | 10³m³ | 66,196 | 3,011 | 4.5484 | (81) | (131) | 2,798 | |
| 6 | Over 100,000 m ³ | 10 ³ m ³ | 30,447 | 816 | 2.6800 | (22) | (36) | 758 | |
| 7 | Delivery Commodity charge - 10 | | 346,621 | 17,969 | 5.1840 | (485) | (784) | 16,700 | |
| 8 | Total Delivery - 10 | | 346,621 | 19,734 | 5.6933 | (485) | (666) | 18,584 | |
| | Gas Transportation | | | | | | | | |
| 9 | Union North West | 10 ³ m ³ | 82,150 | 3,944 | 4.8013 | (3,942) | 0 | 3 | |
| 10 | Union North East | 10 ³ m ³ | 261,380 | 4,971 | 1.9020 | (4,326) | 2 | 648 | |
| 11 | Transportation - 10 | | 343,530 | 8,916 | 2.5953 | (8,268) | 2 | 650 | |
| | Storage | | | | | | | | |
| 12 | Union North West | 10³m³ | 82,889 | 1,244 | 1.5004 | (190) | (289) | 765 | |
| 13 | Union North East | 10³m³ | 263,731 | 9,268 | 3.5141 | (4,847) | (1,213) | 3,209 | |
| 14 | Storage - 10 | | 346,621 | 10,512 | 3.0326 | (5,037) | (1,502) | 3,973 | |
| 15 | Total Rate 10 | | 346,621 | 39,162 | 11.2981 | (13,789) | (2,165) | 23,208 | |

Notes:

EB-2019-0194, Exhibit D, Tab 2, Rate Order, Working Papers, Schedule 5, column (n). Exhibit D, Tab 2, Rate Order, Working Papers, Schedule 9, column (e).

EB-2019-0194, Exhibit D, Tab 2, Rate Order, Working Papers, Schedule 5, column (o).

(1) (2) (3) (4) (5) Exhibit D, Tab 2, Rate Order, Working Papers, Schedule 12, column (e).

EB-2019-0194, Exhibit D, Tab 2, Rate Order, Working Papers, Schedule 5, column (j).

Filed: 2020-10-06 EB-2020-0095 Page 201 of 273

Filed: 2020-10-06 EB-2020-0095 Exhibit D Tab 2 Rate Order Working Papers Schedule 5 Page 3 of 26

| | | | Annual Adjustments to 2021 Base Rates | | | | | | | | | | |
|-------------|---|--------------------------------|--|----------------------------------|---|--|--|--|--|---|--|--|---|
| | | | | | 2021 | | | | Volume A | djustments | NAC / LRAM | | |
| Line No. | Particulars | Billing Units | Price Cap Index (6) 1.7% (\$000's) (g) | Price Cap Index (%) (h) | Upstream Transportation (7) (\$000's) (i) | 2021 Capital Pass-Through (8) (\$000's) (j) | Customer Charge Adjustment (\$000's) (k) | Proposed Base Revenue (\$000's) (I) = sum(f:k) | NAC Adjustment (10 ³ m ³) | LRAM Adjustment (10 ³ m ³) | Usage Adjustment (9) (10 ³ m ³) (m) | Proposed Base Rates Forecast Usage (n) = (a + m) | Proposed Base Rates (10) (cents / m^3) (o) = (I / n) |
| | | | (6) | | () | 07 | | () () | | | ~ / | | |
| | Rate 10 General Service | | | | | | | | | | | | |
| 1 | Monthly Charge Monthly Delivery Charge - All Zones | bills | 32 | | - | (86) | (34) | 1,795 | - | - | - | 24,629 | \$72.90 |
| 2 | First 1,000 m ³ | 10 ³ m ³ | 29 | | 49 | 85 | 6 | 1,851 | 388 | - | 388 | 25,810 | 7.1717 |
| 3 | Next 9,000 m ³ | 10 ³ m ³ | 125 | | 214 | 370 | 28 | 8,107 | 2,093 | - | 2,093 | 139,344 | 5.8183 |
| 4 | Next 20,000 m ³ | 10 ³ m ³ | 70 | | 118 | 205 | - | 4,484 | 1,331 | - | 1,331 | 88,634 | 5.0594 |
| 5 | Next 70,000 m ³ | 10³m³ | 48 | | 81 | 141 | - | 3,068 | 1,009 | - | 1,009 | 67,205 | 4.5646 |
| 6 | Over 100,000 m ³ | 10³m³ | 13 | | 22 | 38 | - | 831 | 464 | - | 464 | 30,911 | 2.6895 |
| 7 | Delivery Commodity charge - 10 | | 284 | 1.7% | 485 | 839 | 34 | 18,342 | 5,285 | | 5,285 | 351,905 | 5.2122 |
| 8 | Total Delivery - 10 | | 316 | 1.7% | 485 | 753 | <u> </u> | 20,137 | 5,285 | - | 5,285 | 351,905 | 5.7224 |
| | Gas Transportation | | | | | | | | | | | | |
| 9 | Union North West | 10³m³ | 0 | | 3,942 | (0) | - | 3,944 | - | - | - | 82,150 | 4.8014 |
| 10 | Union North East | 10³m³ | 11 | | 4,326 | (2) | - | 4,982 | | - | - | 261,380 | 1.9062 |
| 11 | Transportation - 10 | | 11 | 1.7% | 8,268 | (2) | | 8,927 | - | | | 343,530 | 2.5985 |
| | Storage | | | | | | | | | | | | |
| 12 | Union North West | 10 ³ m ³ | 13 | | 190 | 292 | - | 1,260 | 1,264 | - | 1,264 | 84,153 | 1.4972 |
| 13 | Union North East | 10³m³ | 55 | | 4,847 | 1,226 | - | 9,336 | 4,021 | - | 4,021 | 267,752 | 3.4870 |
| 14 | Storage - 10 | | 68 | 1.7% | 5,037 | 1,519 | | 10,596 | 5,285 | - | 5,285 | 351,905 | 3.0111 |
| 15 | Total Rate 10 | | 395 | 1.7% | 13,789 | 2,269 | | 39,660 | 5,285 | - | 5,285 | 351,905 | 11.2702 |

Notes:

(6) (7) Exhibit B, Tab 1, Schedule 1, Section 1.

Exhibit D, Tab 2, Rate Order, Working Papers, Schedule 12, column (e).

(8)

Exhibit D, Tab 2, Rate Order, Working Papers, Schedule 14, p. 2. Exhibit D, Tab 2, Rate Order, Working Papers, Schedule 13, pp. 2-3, column (c); Exhibit D, Tab 2, Rate Order, Working Papers, Schedule 15, p. 1, column (c). (9)

(10) Proposed Base Rates excluding certain pass-through, ICM, and Bill 32 unit rates (provided at Exhibit D, Tab 2, Rate Order, Working Papers, Schedule 6).

Filed: 2020-10-06 EB-2020-0095 Page 202 of 273 Filed: 2020-10-06 EB-2020-0095 Exhibit D Tab 2 Rate Order Working Papers Schedule 5 Page 4 of 26

| Line No. | Particulars | Billing Units | Current Approved Forecast Usage (1) (a) | Current Approved Base Revenue (2) (\$000's) (b) | Current Approved Base Rates (3) (cents / m ³) (c) | Upstream Transportation (4) (\$000's) (d) | 2020 Capital Pass-Through (5) (\$000's) (e) | Adjusted Base Revenue (\$000's) (f) = (b+d+e) |
|-------------|------------------------------------|-----------------------------------|--|--|--|---|---|--|
| | Rate 20 Medium Volume Firm Service | | | | | | | |
| 1 | Monthly Charge | bills | 748 | 738 | \$986.42 | - | 43 | 781 |
| | Monthly Demand Charge | | | | | | | |
| 2 | First 70,000 m ³ | 10³m³/d | 23,260 | 7,180 | 30.8699 | - | (794) | 6,386 |
| 3 | All over 70,000 m ³ | 10 ³ m ³ /d | 19,701 | 3,576 | 18.1530 | - | (396) | 3,181 |
| | Monthly Commodity Charge | | | | | | | |
| 4 | First 852,000 m ³ | 10³m³ | 318,332 | 1,913 | 0.6011 | (80) | (390) | 1,443 |
| 5 | All over 852,000 m ³ | 10³m³ | 287,006 | 1,226 | 0.4272 | (52) | (250) | 924 |
| 6 | Delivery (Commodity/Demand) | - | 605,338 | 13,896 | 2.2956 | (132) | (1,831) | 11,934 |
| 7 | Transportation Account Charge | 10 ³ m ³ | 460 | 107 | \$232.19 | - | - | 107 |
| 8 | Total Delivery - 20 | - | 605,338 | 14,741 | 2.4351 | (132) | (1,788) | 12,821 |
| | Gas Supply Demand Charge | | | | | | | |
| 9 | Union North West | 10³m³ | 2,962 | 1,420 | 47.9384 | (1,130) | (99) | 191 |
| 10 | Union North East | 10³m³ | 3,911 | 1,554 | 39.7276 | (1,175) | (130) | 248 |
| 11 | Gas Supply Demand - 20 | - | 6,873 | 2,974 | 43.2662 | (2,305) | (229) | 439 |
| | Commodity Transportation 1 | | | | | | | |
| 12 | Union North West | 10³m³ | 28,383 | 831 | 2.9283 | (743) | - | 89 |
| 13 | Union North East | 10³m³ | 45,073 | 583 | 1.2942 | (469) | - | 115 |
| 14 | Commodity Transportation 1 - 20 | - | 73,456 | 1,414 | 1.9256 | (1,211) | - | 203 |
| | Commodity Transportation 2 | | | | | | | |
| 15 | Union North West | 10³m³ | 14,503 | - | - | - | - | - |
| 16 | Union North East | 10³m³ | 33,976 | - | - | - | - | - |
| 17 | Commodity Transportation 2 - 20 | - | 48,479 | - | - | - | - | |
| | Storage (GJ's) | | | | | | | |
| 18 | Demand | GJ/d | 99,288 | 1,634 | 16.456 | (842) | (151) | 641 |
| 19 | Commodity | GJ | 639,477 | 136 | 0.212 | (11) | (13) | 112 |
| 20 | Gas Supply Transportation - 20 | - | 121,935 | 6,158 | 5.0498 | (4,369) | (393) | 1,396 |
| 21 | Total Rate 20 | - | 605,338 | 20,898 | 3.4523 | (4,501) | (2,180) | 14,217 |

Notes: (1)

EB-2019-0194, Exhibit D, Tab 2, Rate Order, Working Papers, Schedule 5, column (n).

Exhibit D, Tab 2, Rate Order, Working Papers, Schedule 9, column (e).

EB-2019-0194, Exhibit D, Tab 2, Rate Order, Working Papers, Schedule 5, column (o).

(1)
(2)
(3)
(4)
(5) Exhibit D, Tab 2, Rate Order, Working Papers, Schedule 12, column (e).

EB-2019-0194, Exhibit D, Tab 2, Rate Order, Working Papers, Schedule 5, column (j).

Filed: 2020-10-06 EB-2020-0095 Page 203 of 273

Filed: 2020-10-06 EB-2020-0095 Exhibit D Tab 2 Rate Order Working Papers Schedule 5 Page 5 of 26

| | | | | Annual Adjustme | ents to 2021 Base Ra | tes | | | | | | | |
|----------------------|---|-----------------------------------|--|----------------------------------|---|--|--|--|--|---------------------------------------|--|--|--|
| Line No. | Particulars | Billing Units | Price Cap Index (6) 1.7% (\$000's) (g) | Price Cap Index (%) (h) | 2021 Upstream Transportation (7) (\$000's) (i) | 2021 Capital Pass-Through (8) (\$000's) (j) | Customer Charge Adjustment (\$000's) (k) | Proposed Base Revenue (\$000's) (I) = sum(f:k) | Volume A NAC Adjustment (10 ³ m ³) | LRAM LRAM Adjustment (10³m³) | NAC / LRAM Usage Adjustment (9) (10 ³ m ³) (m) | Proposed Base Rates Forecast Usage (n) = (a + m) | Proposed Base Rates (10) (cents / m ³) (o) = (I / n) |
| 1 | Rate 20 Medium Volume Firm Service Monthly Charge | bills | 13 | | - | (33) | | 761 | - | - | - | 748 | \$1,016.90 |
| 2 | Monthly Demand Charge First 70,000 m ³ | 10³m³/d | 109 | | - | 813 | | 7,308 | - | _ | _ | 23,260 | 31.4173 |
| 3 | All over 70,000 m ³ Monthly Commodity Charge | 10 ³ m ³ /d | 54 | | - | 405 | | 3,640 | - | - | - | 19,701 | 18.4749 |
| 4 5 6 | First 852,000 m ³ All over 852,000 m ³ Delivery (Commodity/Demand) | 10³m³ 10³m³ | 25 16 203 | 1.7% | 80 52 132 | 400 | | 1,947 1,248 14,142 | | (1,651) (1,488) (3,139) | (1,651) (1,488) (3,139) | 316,682 | 0.6149 0.4370 2.3484 |
| 7 8 | Transportation Account Charge Total Delivery - 20 | 10³m³ | 2 218 | 1.7% | - 132 | - 1,840 | | 109 15,011 | - | (3,139) | (3,139) | 460 602,199 | \$236.14 2.4928 |
| 9 10 11 | Gas Supply Demand Charge Union North West Union North East Gas Supply Demand - 20 | 10³m³ 10³m³ | 3 4 7 | 1.7% | 1,130 1,175 2,305 | 100 132 232 | - | 1,424 1,559 2,983 | | | - | 2,962 3,911 6,873 | 48.0835 39.8706 43.4101 |
| 12 13 14 | Commodity Transportation 1 Union North West Union North East Commodity Transportation 1 - 20 | 10³m³ 10³m³ | 2 2 3 | 1.7% | 743 469 1,211 | - - - | - - - | 833 585 1,418 | - | - | - - - | 28,383 45,073 73,456 | 2.9336 1.2985 1.9303 |
| 15 16 17 | Commodity Transportation 2 Union North West Union North East Commodity Transportation 2 - 20 | 10³m³ 10³m³ | - | 0.0% | - - - | - | - | - - - | - | - | - - - | 14,503 33,976 48,479 | - - - |
| 18 19 20 21 | Storage (GJ's) Demand Commodity Gas Supply Transportation - 20 Total Rate 20 | GJ/d | 11 2 24 242 | 1.7% | 842 11 4,369 4,501 | 153 13 397 2,238 | - - | 1,647 138 6,186 21,197 | - - | | - - - (3,139) | 99,288 639,477 121,935 602,199 | 16.587 0.215 5.0732 3.5200 |
| 21 | I UIAI RALE ZU | | 242 | 1.7% | 4,501 | 2,238 | | 21,197 | | (3,139) | (3,139) | 602,199 | 3.5200 |

Notes:

Exhibit B, Tab 1, Schedule 1, Section 1. (6)

(7) Exhibit D, Tab 2, Rate Order, Working Papers, Schedule 12, column (e).

(8) Exhibit D, Tab 2, Rate Order, Working Papers, Schedule 14, p. 2. (9)

Exhibit D, Tab 2, Rate Order, Working Papers, Schedule 13, pp. 2-3, column (c); Exhibit D, Tab 2, Rate Order, Working Papers, Schedule 15, p. 1, column (c). Proposed Base Rates excluding certain pass-through, ICM, and Bill 32 unit rates (provided at Exhibit D, Tab 2, Rate Order, Working Papers, Schedule 6).

(10)

Filed: 2020-10-06 EB-2020-0095 Page 204 of 273 Filed: 2020-10-06 EB-2020-0095 Exhibit D Tab 2 Rate Order Working Papers Schedule 5 Page 6 of 26

| UNION RATE ZONES |
|---------------------------|
| Derivation of Base Rates |
| Union North In-Franchise |
| Effective January 1, 2021 |

| Line No. | Particulars | Billing Units | Current Approved Forecast Usage (1) (a) | Current Approved Base Revenue (2) (\$000's) (b) | Current Approved Base Rates (3) (cents / m ³) (c) | Upstream Transportation (4) (\$000's) (d) | 2020 Base Rates 2020 Capital Pass-Through (5) (\$000's) (e) | Adjusted Base Revenue (\$000's) (f) = (b+d+e) |
|-------------|--|--------------------------------|--|--|--|---|--|--|
| | Rate 25 Large Volume Interruptible Service | | | | | | | |
| 1 | Monthly Charge | bills | 842 | 276 | \$327.82 | - | 45 | 321 |
| 2 | Monthly Delivery Charge | 10 ³ m ³ | 159,555 | 4,830 | 3.0269 | - | (444) | 4,386 |
| 3 | Transportation Account Charge | bills | 36 | 8 | \$232.19 | - | - | 8 |
| 4 | Total Delivery - 25 | | 159,555 | 5,114 | 3.2051 | - | (399) | 4,715 |
| 5 | Gas Supply Transportation | 10³m³ | 42,913 | 450 | 1.0495 | (434) | 4 | 20 |
| 6 | Total Rate 25 | : | 159,555 | 5,564 | 3.4874 | (434) | (395) | 4,735 |
| 7 | Rate 100 Large Volume Firm Service Monthly Charge | bills | 226 | 335 | \$1,482.00 | - | 18 | 353 |
| 8 | Demand | 10³m³/d | 71,975 | 12,065 | 16.7630 | - | (1,838) | 10,227 |
| 9 | Commodity | 10 ³ m ³ | 1,818,042 | 4,400 | 0.2420 | (9) | (613) | 3,778 |
| 10 | Delivery (Commodity/Demand) | | 1,818,042 | 16,800 | 0.9241 | (9) | (2,451) | 14,340 |
| 11 | Transportation Account Charge | bills | 226 | 52 | \$232.19 | - | (_,, | 52 |
| 12 | Total Delivery - 100 | | 1,818,042 | 16,852 | 0.9269 | (9) | (2,433) | 14,410 |
| | Gas Supply Demand Charge | | | | | | | |
| 13 | Union North West | 10³m³ | - | - | 91.3301 | - | - | - |
| 14 | Union North East | 10 ³ m ³ | - | - | 125.8639 | - | - | - |
| | Commodity Transportation 1 | | | | | | | |
| 15 | Union North West | 10 ³ m ³ | - | - | 5.1144 | - | - | - |
| 16 | Union North East | 10 ³ m ³ | - | - | 7.1855 | - | - | - |
| | Commodity Transportation 2 | | | | | | | |
| 17 | Union North West | 10 ³ m ³ | - | - | 1 | - | - | - |
| 18 | Union North East | 10 ³ m ³ | - | - | - | - | - | - |
| | Storage (GJ's) | | | | | | | |
| 19 | Demand | GJ/d | 15,600 | 257 | 16.456 | (132) | (24) | 101 |
| 20 | Commodity | GJ | 100,000 | 21 | 0.212 | (2) | (2) | 18 |
| 21 | Gas Supply - 100 | | - | 278 | - | (134) | (26) | 118 |
| 22 | Total Rate 100 | | 1,818,042 | 17,130 | 0.9422 | (143) | (2,459) | 14,528 |

Notes:

EB-2019-0194, Exhibit D, Tab 2, Rate Order, Working Papers, Schedule 5, column (n).

Exhibit D, Tab 2, Rate Order, Working Papers, Schedule 9, column (e). EB-2019-0194, Exhibit D, Tab 2, Rate Order, Working Papers, Schedule 5, column (o).

(1) (2) (3) (4) (5) Exhibit D, Tab 2, Rate Order, Working Papers, Schedule 12, column (e). EB-2019-0194, Exhibit D, Tab 2, Rate Order, Working Papers, Schedule 5, column (j).

Filed: 2020-10-06 EB-2020-0095 Page 205 of 273

Filed: 2020-10-06 EB-2020-0095 Exhibit D Tab 2 Rate Order Working Papers Schedule 5 Page 7 of 26

Adjustments to 2020 Base Rates

| | | Annual Adjustments to 2021 Base Rates | | | tes | | | | | | | | |
|-------------|--|---------------------------------------|---|---------------------------|--|---|---|--|--|---|---|---|---|
| | | | | | 2021 | | | | Volume A | djustments | NAC / LRAM | | |
| Line No. | Particulars | Billing Units | Price Cap Index (6) 1.7% (\$000's) | Price Cap Index (%) | Upstream Transportation (7) (\$000's) | 2021 Capital Pass-Through (8) (\$000's) | Customer Charge Adjustment (\$000's) | Proposed Base Revenue (\$000's) | NAC Adjustment (10 ³ m ³) | LRAM Adjustment (10 ³ m ³) | Usage Adjustment (9) (10 ³ m ³) | Proposed Base Rates Forecast Usage | Proposed Base Rates (10) (cents / m ³) |
| | | | (g) | (h) | (i) | (j) | (k) | (I) = sum(f:k) | | | (m) | (n) = (a + m) | (o) = (I / n) |
| | Rate 25 Large Volume Interruptible Service | | | | | | | | | | | | |
| 1 | Monthly Charge | bills | 5 | | - | (41) | | 286 | - | - | - | 842 | \$339.91 |
| 2 | Monthly Delivery Charge | 10 ³ m ³ | 75 | | - | 457 | | 4,917 | - | - | - | 159,555 | 3.0819 |
| 3 | Transportation Account Charge | bills | 0 | 4 70/ | - | - | | 9 | | | | 36 | \$236.14 |
| 4 | Total Delivery - 25 | | 80 | 1.7% | | 417 | | 5,212 | | | | 159,555 | 3.2666 |
| 5 | Gas Supply Transportation | 10³m³ | 0 | | 434 | (4) | | 451 | - | - | - | 42,913 | 1.0504 |
| 6 | Total Rate 25 | | 81 | 1.7% | 434 | (4) | - | 5,663 | - | - | - | 159,555 | 3.5492 |
| | | | | | | | | | | | | | |
| | Rate 100 Large Volume Firm Service | | | | | | | | | | | | |
| 7 | Monthly Charge | bills | 6 | | - | (15) | | 344 | - | - | - | 226 | \$1,520.96 |
| 8 | Demand | 10³m³/d | 174 | | - | 1,858 | | 12,258 | - | - | - | 71,975 | 17.0313 |
| 9 | Commodity | 10³m³ | 64 | | 9 | 619 | | 4,470 | | (2,179) | (2,179) | 1,815,864 | 0.2462 |
| 10 | Delivery (Commodity/Demand) | | 244 | 1.7% | 9 | 2,477 | - | 17,072 | - | (2,179) | (2,179) | 1,815,864 | 0.9402 |
| 11 | Transportation Account Charge | bills | 1 | | - | | | 53 | - | (0. (70)) | - | 226 | \$236.14 |
| 12 | Total Delivery - 100 | | 245 | 1.7% | 9 | 2,462 | | 17,126 | | (2,179) | (2,179) | 1,815,864 | 0.9431 |
| | Gas Supply Demand Charge | | | | | | | | | | | | |
| 13 | Union North West | 10 ³ m ³ | - | | - | - | - | - | - | - | - | - | 91.3252 |
| 14 | Union North East | 10³m³ | - | | - | - | - | - | - | - | - | - | 125.8575 |
| | Commodity Transportation 1 | | | | | | | | | | | | |
| 15 | Union North West | 10 ³ m ³ | - | | - | - | - | - | - | - | - | - | 5.1203 |
| 16 | Union North East | 10 ³ m ³ | - | | - | - | - | - | - | - | - | - | 7.1938 |
| | Commodity Transportation 2 | | | | | | | | | | | | |
| 17 | Union North West | 10³m³ | - | | - | - | - | - | - | - | - | - | - |
| 18 | Union North East | 10 ³ m ³ | - | | - | - | - | - | - | - | - | - | - |
| | Storage (GJ's) | | | | | | | | | | | | |
| 19 | Demand | GJ/d | 2 | | 132 | 24 | - | 259 | - | - | - | 15,600 | 16.587 |
| 20 | Commodity | GJ | 0 | | 2 | 2 | - | 22 | - | - | - | 100,000 | 0.215 |
| 21 | Gas Supply - 100 | | 2 | 1.7% | 134 | 26 | - | 280 | - | - | - | - | - |
| 22 | Total Rate 100 | | 247 | 1.7% | 143 | 2,488 | | 17,406 | | (2,179) | (2,179) | 1,815,864 | 0.9586 |
| 22 | | | 241 | 1.7 /0 | 143 | 2,400 | | 17,400 | | (2,179) | (2,179) | 1,010,004 | 0.9500 |

Notes:

Exhibit B, Tab 1, Schedule 1, Section 1. (6)

Exhibit D, Tab 2, Rate Order, Working Papers, Schedule 12, column (e). Exhibit D, Tab 2, Rate Order, Working Papers, Schedule 14, p. 2.

(7) (8)

Exhibit D, Tab 2, Rate Order, Working Papers, Schedule 13, pp. 2-3, column (c); Exhibit D, Tab 2, Rate Order, Working Papers, Schedule 15, p. 1, column (c). Proposed Base Rates excluding certain pass-through, ICM, and Bill 32 unit rates (provided at Exhibit D, Tab 2, Rate Order, Working Papers, Schedule 6). (9)

(10)

Filed: 2020-10-06 EB-2020-0095 Page 206 of 273 Filed: 2020-10-06 EB-2020-0095 Exhibit D Tab 2 Rate Order Working Papers Schedule 5 Page 8 of 26

| UNION RATE ZONES |
|---------------------------|
| Derivation of Base Rates |
| Union South In-Franchise |
| Effective January 1, 2021 |

| | | | | | | Adjustments to 2 | 2020 Base Rates | |
|-------------|---|--------------------------------|--|---|---|------------------|--|--|
| Line No. | Particulars | Billing Units | Current Approved Forecast Usage (1) (a) | Current Approved Base Revenue (2) (\$000's) | Current Approved Base Rates (3) (cents / m ³) | (4) (\$000's) | 2020 Capital Pass-Through (5) (\$000's) | Adjusted Base Revenue (\$000's) (f) = (b+d+e) |
| | | | (a) | (b) | (c) | (d) | (e) | (1) = (D+D+E) |
| | M1 | | | | | | | |
| 1 | Monthly Charge Monthly Delivery Commodity Charge | bills | 12,706,802 | 273,171 | \$21.50 | - | 9,332 | 282,503 |
| 2 | First 100 m ³ | 10³m³ | 897,770 | 34,844 | 3.8812 | - | (2,887) | 31,957 |
| 3 | Next 150 m ³ | 10³m³ | 797,194 | 29,322 | 3.6781 | - | (2,429) | 26,892 |
| 4 | All over 250 m ³ | 10 ³ m ³ | 1,285,807 | 40,548 | 3.1535 | - | (3,360) | 37,188 |
| 5 | Total Delivery - M1 | | 2,980,772 | 377,884 | 12.6774 | - | 656 | 378,540 |
| 6 | Storage | 10³m³ | 2,980,772 | 22,928 | 0.7692 | - | 844 | 23,772 |
| 7 | Total Rate M1 | | 2,980,772 | 400,813 | 13.4466 | - | 1,500 | 402,313 |
| | M2 | | | | | | | |
| 8 | Monthly Charge Monthly Delivery Commodity Charge | bills | 81,451 | 5,838 | \$71.68 | - | 287 | 6,126 |
| 9 | First 1,000 m ³ | 10³m³ | 63,266 | 2,219 | 3.5067 | - | (172) | 2,047 |
| 10 | Next 6,000 m ³ | 10 ³ m ³ | 307,886 | 10,591 | 3.4399 | - | (820) | 9,771 |
| 11 | Next 13,000 m ³ | 10³m³ | 347,897 | 11,265 | 3.2379 | - | (872) | 10,393 |
| 12 | All over 20,000 m ³ | 10 ³ m ³ | 444,454 | 13,327 | 2.9986 | - | (1,031) | 12,296 |
| 13 | Total Delivery - M2 | | 1,163,503 | 43,240 | 3.7164 | - | (2,607) | 40,633 |
| 14 | Storage | 10 ³ m ³ | 1,163,503 | 7,806 | 0.6709 | - | 279 | 8,085 |
| 15 | Total Rate M2 | | 1,163,503 | 51,045 | 4.3872 | - | (2,328) | 48,717 |
| | | | Notoo | | | | | |

Notes:

EB-2019-0194, Exhibit D, Tab 2, Rate Order, Working Papers, Schedule 5, column (n).

Exhibit D, Tab 2, Rate Order, Working Papers, Schedule 9, column (e). EB-2019-0194, Exhibit D, Tab 2, Rate Order, Working Papers, Schedule 5, column (o).

(1) (2) (3) (4) (5) Exhibit D, Tab 2, Rate Order, Working Papers, Schedule 12, column (e).

EB-2019-0194, Exhibit D, Tab 2, Rate Order, Working Papers, Schedule 5, column (j).

Filed: 2020-10-06 EB-2020-0095 Page 207 of 273

Filed: 2020-10-06 EB-2020-0095 Exhibit D Tab 2 Rate Order Working Papers Schedule 5 Page 9 of 26

| | | | | Annual Adjustm | ents to 2021 Base Ra | ates | | | | | | | Proposed Base Rates (10) (cents / m³) (o) = (I / n) |
|-------------|---|--------------------------------|--|----------------------------------|---|--|--|--|--|---|--|--|---|
| Line No. | Particulars | | Price Cap Index (6) 1.7% (\$000's) (g) | Price Cap Index (%) (h) | 2021 Upstream Transportation (7) (\$000's) (i) | 2021 Capital Pass-Through (8) (\$000's) (j) | Customer Charge Adjustment (\$000's) (k) | Proposed Base Revenue (\$000's) (I) = sum(f:k) | NAC Adjustment (10 ³ m ³) | LRAM LRAM Adjustment (10 ³ m ³) | NAC / LRAM Usage Adjustment (9) (10 ³ m ³) (m) | Proposed Base Rates Forecast Usage (n) = (a + m) | |
| | M1 | | | | | | | | | | | | |
| 1 | Monthly Charge Monthly Delivery Commodity Charge | bills | 4,803 | | - | (8,023) | (1,441) | 277,841 | - | - | - | 12,706,802 | \$21.87 |
| 2 | First 100 m ³ | 10³m³ | 543 | | - | 2,935 | 480 | 35,915 | (13,067) | - | (13,067) | 884,704 | 4.0596 |
| 3 | Next 150 m ³ | 10 ³ m ³ | 457 | | - | 2,470 | 404 | 30,223 | (11,603) | - | (11,603) | 785,592 | 3.8472 |
| 4 | All over 250 m ³ | 10³m³ | 632 | | - | 3,416 | 558 | 41,794 | (18,714) | - | (18,714) | 1,267,093 | 3.2985 |
| 5 | Total Delivery - M1 | | 6,435 | 1.7% | - | 798 | - | 385,773 | (43,384) | - | (43,384) | 2,937,389 | 13.1332 |
| 6 | Storage | 10 ³ m ³ | 404 | | - | (624) | | 23,552 | (43,384) | - | (43,384) | 2,937,389 | 0.8018 |
| 7 | Total Rate M1 | | 6,839 | 1.7% | | 174 | | 409,326 | (43,384) | - | (43,384) | 2,937,389 | 13.9350 |
| | M2 | | | | | | | | | | | | |
| 8 | Monthly Charge Monthly Delivery Commodity Charge | bills | 104 | | - | (255) | (38) | 5,938 | - | - | - | 81,451 | \$72.90 |
| 9 | First 1,000 m ³ | 10 ³ m ³ | 35 | | - | 178 | 7 | 2,266 | (1,201) | - | (1,201) | 62,064 | 3.6511 |
| 10 | Next 6,000 m ³ | 10³m³ | 166 | | - | 849 | 31 | 10,818 | (5,846) | - | (5,846) | 302,040 | 3.5816 |
| 11 | Next 13,000 m ³ | 10 ³ m ³ | 177 | | - | 903 | - | 11,473 | (6,606) | - | (6,606) | 341,290 | 3.3615 |
| 12 | All over 20,000 m ³ | 10³m³ | 209 | | - | 1,068 | - | 13,573 | (8,440) | - | (8,440) | 436,014 | 3.1131 |
| 13 | Total Delivery - M2 | | 691 | 1.7% | - | 2,744 | 0 | 44,068 | (22,094) | - | (22,094) | 1,141,409 | 3.8608 |
| 14 | Storage | 10 ³ m ³ | 137 | | - | (213) | | 8,010 | (22,094) | - | (22,094) | 1,141,409 | 0.7017 |
| 15 | Total Rate M2 | | 828 | 1.7% | | 2,531 | 0 | 52,077 | (22,094) | - | (22,094) | 1,141,409 | 4.5625 |
| | | | Notes: | | | | | | | | | | |

Exhibit B, Tab 1, Schedule 1, Section 1. (6)

(7) Exhibit D, Tab 2, Rate Order, Working Papers, Schedule 12, column (e).

(8) (9) Exhibit D, Tab 2, Rate Order, Working Papers, Schedule 14, p. 2.

Exhibit D, Tab 2, Rate Order, Working Papers, Schedule 13, pp. 2-3, column (c); Exhibit D, Tab 2, Rate Order, Working Papers, Schedule 15, p. 1, column (c).

(10)

Proposed Base Rates excluding certain pass-through, ICM, and Bill 32 unit rates (provided at Exhibit D, Tab 2, Rate Order, Working Papers, Schedule 6).

Filed: 2020-10-06 EB-2020-0095 Page 208 of 273 Filed: 2020-10-06 EB-2020-0095 Exhibit D Tab 2 Rate Order Working Papers Schedule 5 Page 10 of 26

| UNION RATE ZONES |
|---------------------------|
| Derivation of Base Rates |
| Union South In-Franchise |
| Effective January 1, 2021 |

| Line No. | Particulars | Billing Units | Current Approved Forecast Usage (1) (a) | Current Approved Base Revenue (2) (\$000's) (b) | Current Approved Base Rates (3) (cents / m ³) (c) | Upstream Transportation (4) (\$000's) (d) | 2020 Capital Pass-Through (5) (\$000's) (e) | Adjusted Base Revenue (\$000's) (f) = (b+d+e) |
|-------------|---|------------------|--|--|--|---|---|--|
| | M4 Firm Commercial/Industrial Contract Rate | | | | | | | |
| | Monthly Demand Charge | | | | | | | |
| 1 | First 8,450 m ³ | 10³m³/d | 12,905 | 6,569 | 50.9003 | - | (801) | 5,768 |
| 2 | Next 19,700 m ³ | 10³m³/d | 7,864 | 1,795 | 22.8224 | - | (219) | 1,576 |
| 3 | All over 28,150 m ³ Monthly Delivery Commodity Charge | 10³m³/d | 4,507 | 864 | 19.1740 | - | (105) | 759 |
| 4 | First Block | 10³m³ | 334,987 | 3,756 | 1.1212 | - | (744) | 3,012 |
| 5 | All remaining use | 10³m³ | 7,209 | 30 | 0.4098 | - | (6) | 24 |
| 6 | Total Rate M4 | - | 342,196 | 13,013 | 3.8028 | - | (1,875) | 11,138 |
| | M5A Interruptible Commercial/Industrial Contract Ra Firm contracts | te | | | | | | |
| 7 | Monthly Demand Charge | 10³m³/d | 626 | 166 | 26.5533 | - | (10) | 157 |
| 8 | Monthly Delivery Commodity Charge | 10³m³ | 14,746 | 271 | 1.8396 | - | 3 | 274 |
| 9 | Total Delivery - Firm M5A | - | 14,746 | 437 | 2.9661 | - | (6) | 431 |
| | Interruptible contracts | | | | | | | |
| 10 | Monthly Charge | bills | 1,692 | 1,175 | \$694.73 | - | 66 | 1,242 |
| 11 | Delivery Commodity Charge (Avg Price) | 10³m³ | 439,155 | 8,673 | 1.9749 | - | 405 | 9,078 |
| 12 | Total Delivery -Interruptible M5A | - | 439,155 | 9,848 | 2.2426 | - | 472 | 10,320 |
| 13 | Total Rate M5A | - | 453,901 | 10,286 | 2.2661 | - | 465 | 10,751 |

Notes:

EB-2019-0194, Exhibit D, Tab 2, Rate Order, Working Papers, Schedule 5, column (n).

Exhibit D, Tab 2, Rate Order, Working Papers, Schedule 9, column (e). EB-2019-0194, Exhibit D, Tab 2, Rate Order, Working Papers, Schedule 5, column (o).

(1) (2) (3) (4) (5)

Exhibit D, Tab 2, Rate Order, Working Papers, Schedule 12, column (e). EB-2019-0194, Exhibit D, Tab 2, Rate Order, Working Papers, Schedule 5, column (j).

Filed: 2020-10-06 EB-2020-0095 Page 209 of 273

Filed: 2020-10-06 EB-2020-0095 Exhibit D Tab 2 Rate Order Working Papers Schedule 5 Page 11 of 26

Adjustments to 2020 Base Rates

| | | | | Annual Adjustme | ents to 2021 Base Ra | ites | | | | | | | |
|-------------|---|--------------------------------|--|----------------------------------|---|--|--|--|-------------------------------|--|--|---|----------|
| | | | | | 2021 | | | | Volume A | djustments | NAC / LRAM | | _ |
| Line No. | Particulars | Billing Units | Price Cap Index (6) 1.7% (\$000's) (g) | Price Cap Index (%) (h) | Upstream Transportation (7) (\$000's) (i) | 2021 Capital Pass-Through (8) (\$000's) (i) | CustomerProposedChargeBaseAdjustmentRevenue(\$000's)(\$000's)(k)(l) = sum(f:k) | NAC Adjustment (10 ³ m ³) | LRAM Adjustment (10³m³) | Usage Adjustment (9) (10 ³ m ³) (m) | Proposed Base Rates Forecast Usage (n) = (a + m) | Proposed Base Rates (10) (cents / m^3) (o) = (I / n) | |
| | | | (9) | () | () | U/ | () | () 00() | | | () | () () | |
| | M4 Firm Commercial/Industrial Contract Rate Monthly Demand Charge | | | | | | | | | | | | |
| 1 | First 8,450 m ³ | 10³m³/d | 98 | | - | 833 | | 6,699 | - | - | - | 12,905 | 51.9105 |
| 2 | Next 19,700 m ³ | 10³m³/d | 27 | | - | 228 | | 1,830 | - | - | - | 7,864 | 23.2754 |
| 3 | All over 28,150 m ³ | 10³m³/d | 13 | | - | 110 | | 881 | - | - | - | 4,507 | 19.5545 |
| | Monthly Delivery Commodity Charge | | | | | | | | | | | | |
| 4 | First Block | 10 ³ m ³ | 51 | | - | 774 | | 3,837 | - | (38,599) | (38,599) | 296,388 | 1.2946 |
| 5 | All remaining use | 10³m³ | 0 | | - | 6 | | 30 | - | (831) | (831) | 6,378 | 0.4732 |
| 6 | Total Rate M4 | | 189 | 1.7% | <u> </u> | 1,951 | - | 13,278 | | (39,429) | (39,429) | 302,767 | 4.3856 |
| | M5A Interruptible Commercial/Industrial Contract Rate Firm contracts | | | | | | | | | | | | |
| 7 | Monthly Demand Charge | 10³m³/d | 3 | | - | 9 | | 168 | - | - | - | 626 | 26.9308 |
| 8 | Monthly Delivery Commodity Charge | 10³m³ | 5 | | - | (3) | | 276 | - | (400) | (400) | 14,347 | 1.9236 |
| 9 | Total Delivery - Firm M5A | | 7 | 1.7% | | 6 | - | 444 | - | (400) | (400) | 14,347 | 3.0979 |
| | Interruptible contracts | | | | | | | | | | | | |
| 10 | Monthly Charge | bills | 21 | | - | (59) | | 1,204 | - | - | - | 1,692 | \$711.40 |
| 11 | Delivery Commodity Charge (Avg Price) | 10 ³ m ³ | 154 | | - | (347) | | 8,886 | | (11,898) | (11,898) | 427,257 | 2.0798 |
| 12 | Total Delivery -Interruptible M5A | | 175 | 1.7% | | (406) | | 10,090 | | (11,898) | (11,898) | 427,257 | 2.3615 |
| 13 | Total Rate M5A | | 183 | 1.7% | - | (400) | - | 10,534 | | (12,297) | (12,297) | 441,604 | 2.3855 |

Notes:

(6) Exhibit B, Tab 1, Schedule 1, Section 1.

Exhibit D, Tab 2, Rate Order, Working Papers, Schedule 12, column (e). Exhibit D, Tab 2, Rate Order, Working Papers, Schedule 14, p. 2. (7)

(8)

(9)

Exhibit D, Tab 2, Rate Order, Working Papers, Schedule 13, pp. 2-3, column (c); Exhibit D, Tab 2, Rate Order, Working Papers, Schedule 15, p. 1, column (c).

(10) Proposed Base Rates excluding certain pass-through, ICM, and Bill 32 unit rates (provided at Exhibit D, Tab 2, Rate Order, Working Papers, Schedule 6).

Filed: 2020-10-06 EB-2020-0095 Page 210 of 273 Filed: 2020-10-06 EB-2020-0095 Exhibit D Tab 2 Rate Order Working Papers Schedule 5 Page 12 of 26

| | | | | | | Adjustments to 2 | 2020 Base Rates | |
|-------------|---------------------------------------|-----------------------------------|--|--|--|---|---|--|
| Line No. | Particulars | Billing Units | Current Approved Forecast Usage (1) (a) | Current Approved Base Revenue (2) (\$000's) (b) | Current Approved Base Rates (3) (cents / m ³) (c) | Upstream Transportation (4) (\$000's) (d) | 2020 Capital Pass-Through (5) (\$000's) (e) | Adjusted Base Revenue (\$000's) (f) = (b+d+e) |
| | M7 Special Large Volume Contract Rate | | | | | | | |
| | Firm Contracts | | | | | | | |
| 1 | Monthly Demand Charge | 10 ³ m ³ /d | 14,220 | 3,708 | 26.0759 | - | (618) | 3,090 |
| 2 | Monthly Delivery Commodity Charge | 10³m³ | 116,492 | 224 | 0.1921 | - | 0 | 224 |
| 3 | Total Delivery - Firm M7 | - | 116,492 | 3,932 | 3.3752 | | (618) | 3,314 |
| | Interruptible / Seasonal Contracts | | | | | | | |
| 4 | Monthly Delivery Commodity Charge | 10³m³ | 3,806 | 23 | 0.5936 | _ | 5 | 28 |
| 4 | Monthly Delivery Commonly Charge | 10-111- | 3,000 | 25 | 0.5550 | - | 5 | 20 |
| 5 | Total Rate M7 | - | 120,298 | 3,954 | 3.2871 | - | (612) | 3,342 |
| | | - | | · | | | | <u>, </u> |
| | M9 Large Wholesale Service | | | | | | | |
| 6 | Monthly Demand Charge | 10³m³/d | 3,993 | 780 | 19.5279 | - | (117) | 663 |
| 7 | Monthly Delivery Commodity Charge | 10³m³ | 60,750 | 53 | 0.0880 | - | 0 | 54 |
| 8 | Total Rate M9 | - | 60,750 | 833 | 1.3714 | - | (117) | 716 |
| | M10 Small Wholesale Service | | | | | | | |
| 9 | Monthly Delivery Commodity Charge | 10³m³ | 189 | 13 | 6.8657 | - | (3) | 10 |
| 0 | Monany Denvery Commonly Charge | | 100 | 10 | 0.0007 | | (0) | 10 |
| 10 | Total Rate M10 | - | 189 | 13 | 6.8657 | - | (3) | 10 |
| | | | (2) E (3) E (4) E | B-2019-0194, Exhibit D xhibit D, Tab 2, Rate O B-2019-0194, Exhibit D xhibit D, Tab 2, Rate O B-2019-0194, Exhibit D | rder, Working Pape), Tab 2, Rate Orde rder, Working Pape | rs, Schedule 9, c r, Working Paper rs, Schedule 12, | olumn (e). s, Schedule 5, colu column (e). | mn (o). |

Filed: 2020-10-06 EB-2020-0095 Page 211 of 273

Filed: 2020-10-06 EB-2020-0095 Exhibit D Tab 2 Rate Order Working Papers Schedule 5 Page 13 of 26

| | | | | Annual Adjustm | ents to 2021 Base Ra | ites | | | | | | | |
|-------------|---|-----------------------------------|--|----------------------------------|---|--|--|--|--|---|--|--|--|
| Line No. | Particulars | Billing Units | Price Cap Index (6) 1.7% (\$000's) (g) | Price Cap Index (%) (h) | 2021 Upstream Transportation (7) (\$000's) (i) | 2021 Capital Pass-Through (8) (\$000's) (j) | Customer Charge Adjustment (\$000's) (k) | Proposed Base Revenue (\$000's) (I) = sum(f:k) | NAC Adjustment (10 ³ m ³) | djustments LRAM Adjustment (10³m³) | NAC / LRAM Usage Adjustment (9) (10 ³ m ³) (m) | Proposed Base Rates Forecast Usage (n) = (a + m) | Proposed Base Rates (10) (cents / m ³) (o) = (I / n) |
| | M7 Special Large Volume Contract Rate Firm Contracts | | | | | | | | | | | | |
| 1 | Monthly Demand Charge | 10 ³ m ³ /d | 53 | | - | 613 | | 3,756 | - | - | - | 14,220 | 26.4129 |
| 2 | Monthly Delivery Commodity Charge | 10 ³ m ³ | 4 | | | (0) | | 228 | | (1,093) | (1,093) | 115,399 | 0.1972 |
| 3 | Total Delivery - Firm M7 | | 56 | 1.7% | - | 613 | | 3,984 | | (1,093) | (1,093) | 115,399 | 3.4519 |
| | Interruptible / Seasonal Contracts | 402 2 | <u>,</u> | | | | | 0.4 | | (00) | (00) | 0.770 | 0.0000 |
| 4 | Monthly Delivery Commodity Charge | 10 ³ m ³ | 0 | | - | (5) | | 24 | - | (36) | (36) | 3,770 | 0.6299 |
| 5 | Total Rate M7 | | 57 | 1.7% | - | 608 | - | 4,007 | | (1,129) | (1,129) | 119,169 | 3.3627 |
| | M9 Large Wholesale Service | | | | | | | | | | | | |
| 6 | Monthly Demand Charge | 10 ³ m ³ /d | 11 | | - | 120 | | 794 | - | - | - | 3,993 | 19.8784 |
| 7 8 | Monthly Delivery Commodity Charge | 10 ³ m ³ | 1 | 4 70/ | - | <u>(0)</u> 119 | | <u> </u> | | - | | 60,750 | 0.0895 |
| 8 | Total Rate M9 | | 12 | 1.7% | | 119 | | 848 | | | - | 60,750 | 1.3960 |
| | M10 Small Wholesale Service | | | | | | | | | | | | |
| 9 | Monthly Delivery Commodity Charge | 10 ³ m ³ | 0 | | - | 3 | | 13 | - | - | - | 189 | 7.0245 |
| 10 | Total Rate M10 | | 0 | 1.7% | | 3 | | 13 | | - | - | 189 | 9.1409 |
| | | | Notes: | | | | | | | | | | |

(6) Exhibit B, Tab 1, Schedule 1, Section 1.

Exhibit D, Tab 2, Rate Order, Working Papers, Schedule 12, column (e). Exhibit D, Tab 2, Rate Order, Working Papers, Schedule 14, p. 2.

(7) (8)

(9) (10) Exhibit D, Tab 2, Rate Order, Working Papers, Schedule 13, pp. 2-3, column (c); Exhibit D, Tab 2, Rate Order, Working Papers, Schedule 15, p. 1, column (c). Proposed Base Rates excluding certain pass-through, ICM, and Bill 32 unit rates (provided at Exhibit D, Tab 2, Rate Order, Working Papers, Schedule 6).

Filed: 2020-10-06 EB-2020-0095 Page 212 of 273 Filed: 2020-10-06 EB-2020-0095 Exhibit D Tab 2 Rate Order Working Papers Schedule 5 Page 14 of 26

| | | | | | | Adjustments to 2 | 2020 Base Rates | |
|-------------|--|--------------------------------------|--|--|--|---|---|--|
| Line No. | Particulars | Billing Units | Current Approved Forecast Usage (1) (a) | Current Approved Base Revenue (2) (\$000's) (b) | Current Approved Base Rates (3) (cents / m ³) (c) | Upstream Transportation (4) (\$000's) (d) | 2020 Capital Pass-Through (5) (\$000's) (e) | Adjusted Base Revenue (\$000's) (f) = (b+d+e) |
| | T1 Storage and Transportation | | | | | | | |
| | Storage (\$/GJ's) | | | | | | | |
| | Demand: | | | | | | | |
| | Firm injection / withdrawal | | | | | | | |
| 1 | Union provides deliverability inventory | GJ/d/mo. | 492,360 | 787 | 1.598 | - | 2 | 789 |
| 2 | Customer provides deliverability inventory | GJ/d/mo. | 166,800 | 226 | 1.355 | - | 1 | 227 |
| 3 | Incremental firm injection right | GJ/d/mo. | - | - | 1.355 | - | - | - |
| 4 | Interruptible | GJ/d/mo. | 62,244 | 79 | 1.355 | - | - | 79 |
| 5 | Space | GJ/d/mo. | 22,396,680 | 254 | 0.011 | - | 14 | 268 |
| 6 7 | Commodity (Customer Provides) | GJ GJ | 2,750,300 | 32 | 0.012 | - | 0 | 32 |
| 7 8 | Commodity (Union Provides) Customer supplied fuel | GJ | - 16,442 | - 55 | 0.025 | - | - | - 55 |
| 0 | Customer supplied luer | 93 | 10,442 | 55 | - | - | - | 55 |
| | Transportation (cents/m3) | | | | | | - | |
| | Demand | | | | | | - | |
| 9 | First 28,150 m ³ | 10 ³ m ³ /d/mo | 12,448 | 3,876 | 31.1394 | - | (633) | 3,243 |
| 10 | Next 112,720 m ³ | 10 ³ m ³ /d/mo | 13,002 | 2,797 | 21.5138 | - | (457) | 2,340 |
| | Commodity | | | | | | - | |
| | Firm | | | | | | - | |
| 11 | All Volumes | 10³m³ | 451,853 | 358 | 0.0793 | - | 4 | 362 |
| 12 | Interruptible | 10 ³ m ³ | 58,876 | 732 | 1.2429 | - | 24 | 755 |
| 13 | Monthly Charges | Meter/mo. | 528 | 1,055 | \$1,997.27 | - | 31 | 1,086 |
| 14 | Customer supplied fuel | 10 ³ m ³ | 2,979 | 259 | - | - | - | 259 |
| 15 | Total Rate T1 | - | 510,729 | 10,510 | 2.0579 | - | (1,013) | 9,497 |

Notes:

EB-2019-0194, Exhibit D, Tab 2, Rate Order, Working Papers, Schedule 5, column (n).

Exhibit D, Tab 2, Rate Order, Working Papers, Schedule 9, column (e).

EB-2019-0194, Exhibit D, Tab 2, Rate Order, Working Papers, Schedule 5, column (o).

Exhibit D, Tab 2, Rate Order, Working Papers, Schedule 12, column (e). EB-2019-0194, Exhibit D, Tab 2, Rate Order, Working Papers, Schedule 5, column (j).

(1) (2) (3) (4) (5)

Filed: 2020-10-06 EB-2020-0095 Page 213 of 273

Filed: 2020-10-06 EB-2020-0095 Exhibit D Tab 2 Rate Order Working Papers Schedule 5 Page 15 of 26

| | | | Annual Adjustments to 2021 Base Rates | | | | | | | | | | |
|-------------|--|--------------------------------------|---|---------------------------|--|---|---|--|--|---|---|---|--|
| | | | | | 2021 | | | | Volume A | djustments | NAC / LRAM | | |
| Line No. | Particulars | Billing Units | Price Cap Index (6) 1.7% (\$000's) | Price Cap Index (%) | Upstream Transportation (7) (\$000's) | 2021 Capital Pass-Through (8) (\$000's) | Customer Charge Adjustment (\$000's) | Proposed Base Revenue (\$000's) | NAC Adjustment (10 ³ m ³) | LRAM Adjustment (10 ³ m ³) | Usage Adjustment (9) (10 ³ m ³) | Proposed Base Rates Forecast Usage | Proposed Base Rates (10) (cents / m³) |
| | | | (g) | (h) | (i) | (j) | (k) | (I) = sum(f:k) | | | (m) | (n) = (a + m) | (o) = (l / n) |
| | T1 Storage and Transportation | | | | | | | | | | | | |
| | Storage (\$/GJ's) | | | | | | | | | | | | |
| | Demand: | | | | | | | | | | | | |
| | Firm injection / withdrawal | | | | | | | | | | | | |
| 1 | Union provides deliverability inventory | GJ/d/mo. | 13 | | - | 3 | | 805 | - | - | - | 492,360 | 1.631 |
| 2 | Customer provides deliverability inventory | GJ/d/mo. | 4 | | - | 1 | | 232 | - | - | - | 166,800 | 1.388 |
| 3 | Incremental firm injection right | GJ/d/mo. | - | | - | - | | - | - | - | - | - | 1.388 |
| 4 | Interruptible | GJ/d/mo. | 1 | | - | - | | 81 | - | - | - | 62,244 | 1.388 |
| 5 | Space | GJ/d/mo. | 5 | | - | (13) | | 260 | - | - | - | 22,396,680 | 0.012 |
| 6 | Commodity (Customer Provides) | GJ | 1 | | - | (0) | | 32 | - | - | - | 2,750,300 | 0.012 |
| 7 | Commodity (Union Provides) | GJ | - | | - | - | | - | - | - | - | - | 0.025 |
| 8 | Customer supplied fuel | GJ | 1 | | - | - | | 56 | - | - | - | 16,442 | - |
| | Transportation (cents/m3) | | | | | | | | | | | | |
| | Demand | | | | | | | - | | | | | |
| 9 | First 28,150 m ³ | 10 ³ m ³ /d/mo | 55 | | - | 608 | | 3,906 | - | - | - | 12,448 | 31.3779 |
| 10 | Next 112,720 m ³ | 10 ³ m ³ /d/mo | 40 | | - | 439 | | 2,819 | - | - | - | 13,002 | 21.6786 |
| | Commodity | | | | | | | | | | | | |
| | Firm | | | | | | | | | | | | |
| 11 | All Volumes | 10³m³ | 6 | | - | (4) | | 365 | - | (7,597) | (7,597) | 444,256 | 0.0821 |
| 12 | Interruptible | 10³m³ | 13 | | - | (21) | | 747 | - | (990) | (990) | 57,886 | 1.2912 |
| 13 | Monthly Charges | Meter/mo. | 18 | | - | (28) | | 1,077 | - | - | - | 528 | \$2,039.01 |
| 14 | Customer supplied fuel | 10 ³ m ³ | 4 | | - | - | | 263 | - | - | - | 2,979 | - |
| 15 | Total Rate T1 | | 161 | 1.7% | | 984 | | 10,642 | | (8,587) | (8,587) | 502,142 | 2.1194 |

Notes:

Exhibit B, Tab 1, Schedule 1, Section 1. (6)

Exhibit D, Tab 2, Rate Order, Working Papers, Schedule 12, column (e).

(7) (8) Exhibit D, Tab 2, Rate Order, Working Papers, Schedule 14, p. 2.

Exhibit D, Tab 2, Rate Order, Working Papers, Schedule 13, pp. 2-3, column (c); Exhibit D, Tab 2, Rate Order, Working Papers, Schedule 15, p. 1, column (c). Proposed Base Rates excluding certain pass-through, ICM, and Bill 32 unit rates (provided at Exhibit D, Tab 2, Rate Order, Working Papers, Schedule 6). (9) (10)

Filed: 2020-10-06 EB-2020-0095 Page 214 of 273 Filed: 2020-10-06 EB-2020-0095 Exhibit D Tab 2 Rate Order Working Papers Schedule 5 Page 16 of 26

| | | | | | | Adjustments to 2 | 2020 Base Rates | |
|-------------|---|--------------------------------------|--|--|--|---|---|--|
| Line No. | Particulars | Billing Units | Current Approved Forecast Usage (1) (a) | Current Approved Base Revenue (2) (\$000's) (b) | Current Approved Base Rates (3) (cents / m ³) (c) | Upstream Transportation (4) (\$000's) (d) | 2020 Capital Pass-Through (5) (\$000's) (e) | Adjusted Base Revenue (\$000's) (f) = (b+d+e) |
| | T2 Storage and Transportation | | | | | | | |
| | Storage (\$/GJ's) | | | | | | | |
| | Demand: | | | | | | | |
| | Firm injection / withdrawal | | 4 5 4 9 9 9 9 | 0.404 | 4 500 | | _ | |
| 1 | Union provides deliverability | • | 1,516,920 | 2,424 | 1.598 | - | 6 | 2,430 |
| 2 | Customer provides deliverab Incremental firm injection right | | 1,336,556 | 1,811 | 1.355 | - | 5 | 1,817 |
| 3 ⊿ | Interruptible | GJ/d/mo. | - 415,704 | - 527 | 1.355 1.355 | - | - | - 527 |
| 4 5 | Space | GJ/d/mo. | 106,645,056 | 1,210 | 0.011 | - | - 68 | 1,278 |
| 6 | Commodity (Customer Provid | | 7,869,782 | 110 | 0.011 | - | 1 | 111 |
| 7 | Commodity (Union Provides) | | - 1,003,702 | - | 0.012 | - | - | - |
| 8 | Customer supplied fuel | GJ | 47,061 | 159 | - | - | - | 159 |
| | Transportation (cents/ m3) | | | | | | - | |
| | Demand | | | | | | - | |
| 9 | First 140,870 m ³ | 10 ³ m ³ /d/mc | 49,971 | 13,113 | 26.2402 | - | (3,084) | 10,028 |
| 10 | All Over 140,870 m ³ | 10 ³ m ³ /d/mc | 167,088 | 23,191 | 13.8798 | - | (5,455) | 17,736 |
| | Commodity | | | | | | - | |
| | Firm | | | | | | - | |
| 11 | All Volumes | 10³m³ | 4,276,792 | 365 | 0.0085 | - | 4 | 369 |
| 12 | Interruptible | 10 ³ m ³ | 339,060 | 3,399 | 1.0026 | - | 123 | 3,523 |
| 13 | Monthly Charges | Meter/mo. | | 2,730 | \$6,147.68 | - | 196 | 2,926 |
| 14 | Customer supplied fuel | 10 ³ m ³ | 23,922 | 1,962 | - | - | - | 1,962 |
| 15 | Total Rate T2 | | 4,615,851 | 51,000 | 1.1049 | - | (8,135) | 42,865 |

Notes:

EB-2019-0194, Exhibit D, Tab 2, Rate Order, Working Papers, Schedule 5, column (n).

Exhibit D, Tab 2, Rate Order, Working Papers, Schedule 9, column (e).

EB-2019-0194, Exhibit D, Tab 2, Rate Order, Working Papers, Schedule 5, column (o).

Exhibit D, Tab 2, Rate Order, Working Papers, Schedule 12, column (e). EB-2019-0194, Exhibit D, Tab 2, Rate Order, Working Papers, Schedule 5, column (j).

(1) (2) (3) (4) (5)

Filed: 2020-10-06 EB-2020-0095 Page 215 of 273

Filed: 2020-10-06 EB-2020-0095 Exhibit D Tab 2 Rate Order Working Papers Schedule 5 Page 17 of 26

| | | | Annual Adjustments to 2021 Base Rates | | | | | | | | | | |
|-------------|--|--------------------------------------|---|---------------------------|--|---|---|--|--|---|---|---|---|
| | | | | | 2021 | | | | Volume A | djustments | NAC / LRAM | | |
| Line No. | Particulars | Billing Units | Price Cap Index (6) 1.7% (\$000's) | Price Cap Index (%) | Upstream Transportation (7) (\$000's) | 2021 Capital Pass-Through (8) (\$000's) | Customer Charge Adjustment (\$000's) | Proposed Base Revenue (\$000's) | NAC Adjustment (10 ³ m ³) | LRAM Adjustment (10 ³ m ³) | Usage Adjustment (9) (10 ³ m ³) | Proposed Base Rates Forecast Usage | Proposed Base Rates (10) (cents / m ³) |
| | | | (g) | (h) | (i) | (j) | (k) | (I) = sum(f:k) | | | (m) | (n) = (a + m) | (o) = (I / n) |
| | T2 Storage and Transportation Storage (\$/GJ's) Demand: Firm injection / withdrawal | | | | | | | | | | | | |
| 1 | Union provides deliverability inventory | GJ/d/mo. | 41 | | - | 8 | | 2,480 | - | - | - | 1,516,920 | 1.631 |
| 2 | Customer provides deliverability inventory | GJ/d/mo. | 31 | | - | 7 | | 1,855 | - | - | - | 1,336,556 | 1.388 |
| 3 | Incremental firm injection right | GJ/d/mo. | - | | - | - | | - | - | - | - | - | 1.388 |
| 4 | Interruptible | GJ/d/mo. | 9 | | - | - | | 535 | - | - | - | 415,704 | 1.388 |
| 5 | Space | GJ/d/mo. | 22 | | - | (59) | | 1,240 | - | - | - | 106,645,056 | 0.012 |
| 6 | Commodity (Customer Provides) | GJ | 2 | | - | (1) | | 112 | - | - | - | 7,869,782 | 0.012 |
| 7 | Commodity (Union Provides) | GJ | - | | - | - | | - | - | - | - | - | 0.025 |
| 8 | Customer supplied fuel | GJ | 3 | | - | - | | 161 | - | - | - | 47,061 | - |
| | Transportation (cents/ m3) Demand | | | | | | | | | | | | |
| 9 | First 140,870 m ³ | 10 ³ m ³ /d/mo | 170 | | - | 2,916 | | 13,115 | - | - | - | 49,971 | 26.2443 |
| 10 | All Over 140,870 m ³ Commodity Firm | 10 ³ m³/d/mo | 302 | | - | 5,157 | | 23,195 | - | - | - | 167,088 | 13.8820 |
| 11 | All Volumes | 10³m³ | 6 | | - | (4) | | 371 | - | (14,339) | (14,339) | 4,262,453 | 0.0087 |
| 12 | Interruptible | 10³m³ | 60 | | - | (105) | | 3,477 | - | (1,137) | (1,137) | 337,923 | 1.0290 |
| 13 | Monthly Charges | Meter/mo. | 50 | | - | (161) | | 2,814 | - | - | - | 444 | \$6,338.15 |
| 14 | Customer supplied fuel | 10 ³ m ³ | 33 | | - | - | | 1,995 | - | - | - | 23,922 | - |
| 15 | Total Rate T2 | | 729 | 1.7% | | 7,756 | <u> </u> | 51,351 | | (15,476) | (15,476) | 4,600,376 | 1.1162 |

Notes:

Exhibit B, Tab 1, Schedule 1, Section 1. (6)

Exhibit D, Tab 2, Rate Order, Working Papers, Schedule 12, column (e).

(7) (8) Exhibit D, Tab 2, Rate Order, Working Papers, Schedule 14, p. 2.

Exhibit D, Tab 2, Rate Order, Working Papers, Schedule 13, pp. 2-3, column (c); Exhibit D, Tab 2, Rate Order, Working Papers, Schedule 15, p. 1, column (c). Proposed Base Rates excluding certain pass-through, ICM, and Bill 32 unit rates (provided at Exhibit D, Tab 2, Rate Order, Working Papers, Schedule 6). (9) (10)

Filed: 2020-10-06 EB-2020-0095 Page 216 of 273 Filed: 2020-10-06 EB-2020-0095 Exhibit D Tab 2 Rate Order Working Papers Schedule 5 Page 18 of 26

| | | | | | • | Adjustments to 2 | 2020 Base Rates | |
|-------------|--|--------------------------------------|--|--|--|---|---|--|
| Line No. | Particulars | Billing Units | Current Approved Forecast Usage (1) (a) | Current Approved Base Revenue (2) (\$000's) (b) | Current Approved Base Rates (3) (cents / m ³) (c) | Upstream Transportation (4) (\$000's) (d) | 2020 Capital Pass-Through (5) (\$000's) (e) | Adjusted Base Revenue (\$000's) (f) = (b+d+e) |
| | ТЗ | | | | | | | |
| | Storage (\$/GJ's) | | | | | | | |
| | Demand: | | | | | | | |
| | Firm injection / withdrawal | | | | | | | |
| 1 | Union provides deliverability inventory | GJ/d/mo. | - | - | 1.598 | - | - | - |
| 2 | Customer provides deliverability inventory | GJ/d/mo. | 679,320 | 920 | 1.355 | - | 3 | 923 |
| 3 | Incremental firm injection right | GJ/d/mo. | - | - | 1.355 | - | - | - |
| 4 | Interruptible | GJ/d/mo. | - | - | 1.355 | - | - | - |
| 5 | Space | GJ/d/mo. | 36,614,256 | 432 | 0.011 | - | 23 | 456 |
| 6 | Commodity (Customer Provides) | GJ | 4,459,672 | 35 | 0.012 | - | 1 | 35 |
| 7 | Commodity (Union Provides) | GJ | - | - | 0.025 | - | - | - |
| 8 | Customer supplied fuel | GJ | 26,668 | 90 | - | - | - | 90 |
| | Transportation (cents/ m3) | | | | | | | |
| 9 | Demand | 10 ³ m ³ /d/mo | 28,200 | 3,812 | 13.5193 | - | (893) | 2,919 |
| 10 | Commodity | 10³m³ | 272,712 | 30 | 0.0111 | - | 0 | 31 |
| 11 | Monthly Charges | Meter/mo. | 12 | 252 | \$20,996.25 | - | 9 | 261 |
| 12 | Customer supplied fuel | 10 ³ m ³ | 1,972 | 150 | - | - | - | 150 |
| 13 | Total Rate T3 | - | 272,712 | 5,721 | 2.0979 | - | (857) | 4,864 |
| | Gas Supply Admin Charge | | | 6,887 | | - | 64 | 6,951 |
| 14 | Total In-franchise | | | 864,297 | | (65,391) | (23,294) | 775,611 |

| <u>s:</u> | Not |
|-----------|-----|
|-----------|-----|

EB-2019-0194, Exhibit D, Tab 2, Rate Order, Working Papers, Schedule 5, column (n).

Exhibit D, Tab 2, Rate Order, Working Papers, Schedule 9, column (e).

EB-2019-0194, Exhibit D, Tab 2, Rate Order, Working Papers, Schedule 5, column (o).

(1) (2) (3) (4) (5) Exhibit D, Tab 2, Rate Order, Working Papers, Schedule 12, column (e).

EB-2019-0194, Exhibit D, Tab 2, Rate Order, Working Papers, Schedule 5, column (j).

Filed: 2020-10-06 EB-2020-0095 Page 217 of 273

Filed: 2020-10-06 EB-2020-0095 Exhibit D Tab 2 Rate Order Working Papers Schedule 5 Page 19 of 26

| | | | | Annual Adjustm | ents to 2021 Base Ra | ates | | | | | | | |
|------|--|--------------------------------------|--------------------------------|--------------------|-----------------------------------|----------------------------------|----------------------------------|-----------------------------|-----------------------------------|-----------------------------------|-----------------------------------|------------------------------------|--|
| | | | | | 2021 | | | | Volume A | djustments | NAC / LRAM | | |
| Line | | Billing | Price Cap Index (6) 1.7% | Price Cap Index | Upstream Transportation (7) | 2021 Capital Pass-Through (8) | Customer Charge Adjustment | Proposed Base Revenue | NAC Adjustment | LRAM Adjustment | Usage Adjustment (9) | Proposed Base Rates Forecast | Proposed Base Rates (10) |
| No. | Particulars | Units | (\$000's) | (%) | (\$000's) | (\$000's) | (\$000's) | (\$000's) | (10 ³ m ³) | (10 ³ m ³) | (10 ³ m ³) | | $\frac{(\text{cents / m}^3)}{(1 + 1)}$ |
| | | | (g) | (h) | (1) | (j) | (k) | (I) = sum(f:k) | | | (m) | (n) = (a + m) | (o) = (l / n) |
| | ТЗ | | | | | | | | | | | | |
| | Storage (\$/GJ's) | | | | | | | | | | | | |
| | Demand: | | | | | | | | | | | | |
| | Firm injection / withdrawal | | | | | | | | | | | | |
| 1 | Union provides deliverability inventory | GJ/d/mo. | - | | - | - | | - | - | - | - | - | 1.631 |
| 2 | Customer provides deliverability inventory | GJ/d/mo. | 16 | | - | 4 | | 942 | - | - | - | 679,320 | 1.388 |
| 3 | Incremental firm injection right | GJ/d/mo. | - | | - | - | | - | - | - | - | - | 1.388 |
| 4 | Interruptible | GJ/d/mo. | - | | - | - | | - | - | - | - | - | 1.388 |
| 5 | Space | GJ/d/mo. | 8 | | - | (20) | | 443 | - | - | - | 36,614,256 | 0.012 |
| 6 | Commodity (Customer Provides) | GJ | 1 | | - | (1) | | 35 | - | - | - | 4,459,672 | 0.012 |
| 7 | Commodity (Union Provides) | GJ | - | | - | - | | - | - | - | - | - | 0.025 |
| 8 | Customer supplied fuel | GJ | 2 | | - | - | | 91 | - | - | - | 26,668 | - |
| | Transportation (cents/ m3) | | | | | | | | | | | | |
| 9 | Demand | 10 ³ m ³ /d/mo | 50 | | - | 898 | | 3,867 | - | - | - | 28,200 | 13.7123 |
| 10 | Commodity | 10³m³ | 1 | | - | (0) | | 31 | - | - | - | 272,712 | 0.0113 |
| 11 | Monthly Charges | Meter/mo. | 4 | | - | (8) | | 257 | - | - | - | 12 | \$21,450.63 |
| 12 | Customer supplied fuel | 10 ³ m ³ | 3 | | - | - | | 152 | - | - | - | 1,972 | - |
| 13 | Total Rate T3 | | 83 | 1.7% | <u> </u> | 873 | <u> </u> | 5,819 | | - | - | 272,712 | 2.1338 |
| | Gas Supply Admin Charge | | 118 | | - | (62) | - | 7,008 | | | | | |
| 14 | Total In-franchise | | 13,185 | | 65,391 | 25,942 | 0 | 880,131 | | | | | |

Notes:

Exhibit B, Tab 1, Schedule 1, Section 1.

(6) (7) Exhibit D, Tab 2, Rate Order, Working Papers, Schedule 12, column (e).

(8) (9)

Exhibit D, Tab 2, Rate Order, Working Papers, Schedule 14, p. 2. Exhibit D, Tab 2, Rate Order, Working Papers, Schedule 13, pp. 2-3, column (c); Exhibit D, Tab 2, Rate Order, Working Papers, Schedule 15, p. 1, column (c).

(10) Proposed Base Rates excluding certain pass-through, ICM, and Bill 32 unit rates (provided at Exhibit D, Tab 2, Rate Order, Working Papers, Schedule 6).

Filed: 2020-10-06 EB-2020-0095 Page 218 of 273 Filed: 2020-10-06 EB-2020-0095 Exhibit D Tab 2 Rate Order Working Papers Schedule 5 Page 20 of 26

| Line No. | Particulars | Billing Units | Current Approved Forecast Usage (1) (a) | Current Approved Base Revenue (2) (\$000's) (b) | Current Approved Base Rates (3) (\$/ GJ) (c) | Adjustments to 2 2020 Upstream Transportation (\$000's) (d) | 020 Base Rates 2020 Capital Pass-Throughs (4) (\$000's) (e) | Adjusted Base Revenue (\$000's) (f) = (b+d+e) |
|-------------|---|------------------|--|--|---|--|--|--|
| | M12 Transportation Service | | | | | | | |
| | Demand: | | | | | | | |
| | Dawn to Kirkwall | | | | | | | |
| 1 | - 12 months | GJ/d/mo | 419,318 | 17,342 | 3.083 | - | (4,854) | 12,488 |
| 2 | - 10 months | GJ/d/mo | 304,563 | 9,388 | 3.083 | - | (2,628) | 6,761 |
| 3 | - 2 months | GJ/d/mo | 18,365 | 113 | 3.083 | - | (32) | 82 |
| 4 | - F24-T - 12 months | GJ/d/mo | 49,500 | 43 | 0.072 | - | - | 43 |
| | Dawn to Parkway | | | | | | | |
| 5 | - 12 months | GJ/d/mo | 4,221,865 | 197,400 | 3.632 | - | (84,819) | 112,580 |
| 6 | - 10 months | GJ/d/mo | 65,000 | 2,361 | 3.632 | - | (652) | 1,709 |
| 7 | - 3 months | GJ/d/mo | 2,000 | 22 | 3.632 | - | (6) | 16 |
| 8 | - F24-T - 12 months | GJ/d/mo | 307,000 | 338 | 0.072 | - | - | 338 |
| | M12-X Easterly (between Dawn, Kirkwall and Parl | kway) | | | | | - | |
| 9 | - 12 months | GJ/d/mo | 391,011 | 17,043 | 3.632 | - | (4,703) | 12,340 |
| | M12-X Westerly (between Dawn, Kirkwall and Par | rkwav) | | | | | _ | |
| 10 | - 12 months | GJ/d/mo | 391,011 | 4,017 | 0.856 | - | (1,020) | 2,997 |
| 10 | Kirkwall to Parkway | 00/0/110 | 001,011 | 1,017 | 0.000 | | - | 2,001 |
| 11 | - 12 months | GJ/d/mo | 209,652 | 1,383 | 0.550 | - | (928) | 455 |
| 12 | - 2 months | GJ/d/mo | 174,752 | 192 | 0.550 | - | (49) | 143 |
| | Fuel and Commodity Charges: | | | | | | - | |
| | Fuel | | | | | | - | |
| 13 | Easterly - Providing Own Fuel | GJ | 705,499,899 | 23,941 | | - | - | 23,941 |
| 14 | Westerly - Providing Own Fuel | GJ | 5,936,749 | 51 | | - | - | 51 |
| 15 | Total Rate M12 | | 711,436,648 | 273,633 | | - | (99,689) | 173,944 |
| | | | <u>Notes:</u> (1) | EB-2019-0194 | , Exhibit D, Tab | 2, Rate Order, W | orking Papers, Sch | edule 5, column (n). |

(2)

(3)

(4)

Filed: 2020-10-06 EB-2020-0095 Page 219 of 273

Filed: 2020-10-06 EB-2020-0095 Exhibit D Tab 2 Rate Order Working Papers Schedule 5 Page 21 of 26

Exhibit D, Tab 2, Rate Order, Working Papers, Schedule 9, column (e).

EB-2019-0194, Exhibit D, Tab 2, Rate Order, Working Papers, Schedule 5, column (o).

EB-2019-0194, Exhibit D, Tab 2, Rate Order, Working Papers, Schedule 5, column (j).

UNION RATE ZONES

Derivation of Base Rates Union South Ex-Franchise Effective January 1, 2021

| | | | | Adjustments to | 2021 Base Rates | | |
|-------------|--|------------------|--|----------------------------------|--|---|---|
| Line No. | Particulars | Billing Units | Price Cap Index (5) 1.7% (\$000's) (g) | Price Cap Index (%) (h) | 2021 Upstream Transportation (\$000's) (i) | 2021 Capital Pass-Throughs Adjustment (6) (\$000's) (j) | Monthly Customer Charge Adjustment (\$000's) (k) |
| | M12 Transportation Service | | | | | | |
| | Demand: | | | | | | |
| | Dawn to Kirkwall | | | | | | |
| 1 | - 12 months | GJ/d/mo | 212 | | - | 4,798 | - |
| 2 | - 10 months | GJ/d/mo | 115 | | - | 2,597 | - |
| 3 | - 2 months | GJ/d/mo | 1 | | - | 31 | - |
| 4 | - F24-T - 12 months | GJ/d/mo | 1 | | - | - | - |
| | Dawn to Parkway | | | | | | |
| 5 | - 12 months | GJ/d/mo | 1,914 | | - | 84,708 | - |
| 6 | - 10 months | GJ/d/mo | 29 | | - | 644 | - |
| 7 | - 3 months | GJ/d/mo | 0 | | - | 6 | - |
| 8 | - F24-T - 12 months | GJ/d/mo | 6 | | - | - | - |
| | M12-X Easterly (between Dawn, Kirkwall and Parkway) | | | | | | |
| 9 | - 12 months | GJ/d/mo | 210 | | - | 4,649 | - |
| Ū | | | | | | .,0.10 | |
| 10 | M12-X Westerly (between Dawn, Kirkwall and Parkway) - 12 months | GJ/d/mo | F 4 | | | 4 000 | |
| 10 | - 12 months Kirkwall to Parkway | GJ/d/mo | 51 | | - | 1,009 | - |
| 11 | - 12 months | GJ/d/mo | 8 | | _ | 933 | _ |
| 12 | - 2 months | GJ/d/mo | 2 | | - | 48 | _ |
| 12 | Z monais | 00/0/110 | 2 | | _ | -0 | _ |
| | Fuel and Commodity Charges: | | | | | | |
| | Fuel | | | | | | |
| 13 | Easterly - Providing Own Fuel | GJ | 407 | | - | - | - |
| 14 | Westerly - Providing Own Fuel | GJ | 1 | | - | - | - |
| 15 | Total Rate M12 | | 2,957 | 1.7% | - | 99,423 | - |
| | | | Notes: | | | | |

<u>Notes:</u> (5)

(6)

(7)

Exhibit B, Tab 1, Schedule 1, Section 1.

Exhibit D, Tab 2, Rate Order, Working Papers, Schedule 14, p. 2.

Proposed Base Rates excluding PDO fuel adjustment, as provided at Exhibit D, Tab 2, Rate Order, Working Papers, Schedule 11.

Filed: 2020-10-06 EB-2020-0095 Exhibit D Tab 2 Rate Order Working Papers Schedule 5 Page 22 of 26

| Proposed Base Revenue (\$000's) (I) = sum(f:k) | Demand Adjustment (GJ/d/mo) (m) | Proposed Base Rates Forecast Usage (n) = (a + m) | Proposed Base Rates (7) (\$/ GJ) (o) = (I / n) |
|--|--|--|--|
| 17,498 9,473 114 43 | - - - | 419,318 304,563 18,365 49,500 | 3.110 3.110 3.110 0.073 |
| 199,202 2,383 22 344 | - - - | 4,221,865 65,000 2,000 307,000 | 3.665 3.665 3.665 0.073 |
| 17,199 | - | 391,011 | 3.665 |
| 4,056 | | 391,011 | 0.865 |
| 1,396 | - | 209,652 | 0.555 |
| 194 | | 174,752 | 0.555 |
| 24,348 | - | 705,499,899 | |
| 52 | - | 5,936,749 | |
| 276,324 | - | 711,436,648 | |

| Line No. | Particulars | Billing Units | Current Approved Forecast Usage (1) (a) | Current Approved Base Revenue (2) (\$000's) (b) | Current Approved Base Rates (3) (\$/ GJ) (c) | Adjustments to 2 2020 Upstream Transportation (\$000's) (d) | 020 Base Rates 2020 Capital Pass-Throughs (4) (\$000's) (e) | Adjusted Base Revenue (\$000's) (f) = (b+d+e) |
|-------------|--|------------------|--|--|---|--|--|--|
| | M13 Transportation of Locally Produced Gas | | | | | | | |
| 1 | Monthly Fixed Charge | monthly | 15 | 176 | \$980.50 | - | - | 176 |
| 2 | Transmission Commodity Charge | GJ | 5,934,507 | 211 | 0.036 | - | 7 | 218 |
| 3 | Commodity - Providing Own Fuel | GJ | 5,934,507 | 30 | 0.005 | - | | 30 |
| 4 | Total Rate M13 | | 5,934,507 | 418 | | | 7 | 425 |
| | M16 Transportation Service | | | | | | | |
| 5 | Monthly Fixed Charge | monthly | 4 | 75 | \$1,559.87 | - | - | 75 |
| 6 | Transmission Commodity Charge | GJ | 6,236,394 | 223 | 0.036 | - | 0 | 223 |
| | Charges West of Dawn: | | | | | | | |
| 7 | Firm Demand Charge | GJ/d | 17,846 | 567 | 2.646 | - | (319) | 247 |
| 8 | Fuel & UFG to Dawn | GJ | 4,098,775 | 21 | 0.005 | - | - | 21 |
| 9 | Fuel & UFG to Pool | GJ | 4,098,775 | 60 | 0.015 | - | - | 60 |
| | Charges East of Dawn: | | | | | | - | |
| 10 | Firm Demand Charge | GJ/d | 9,067 | 86 | 0.788 | - | - | 86 |
| 11 | Fuel & UFG to Dawn | GJ | 2,137,619 | 11 | 0.005 | - | - | 11 |
| 12 | Fuel & UFG to Pool | GJ | 2,137,619 | 13 | 0.006 | - | - | 13 |
| 13 | Total Rate M16 | | 12,472,788 | 1,054 | | - | (319) | 736 |
| | M17 Transportation Service (8) | | | | | | | |
| 14 | Monthly Fixed Charge Demand: | monthly | - | - | \$1,998.71 | - | - | - |
| 15 | Dawn to Delivery Area | GJ/d | - | - | 4.431 | - | - | - |
| 16 | Kirkwall to Delivery Area or Dawn | GJ/d | - | - | 2.718 | - | - | - |
| 17 | Parkway (TCPL) to Delivery Area or Dawn | GJ/d | - | - | 2.718 | - | - | - |
| 18 | Commodity - Providing Own Fuel | GJ | - | - | | - | - | - |
| | | | - | - | | | | <u>_</u> |

| Notes: | |
|--------|---------------------|
| (1) | EB-2019-0194, Ext |
| (2) | Exhibit D, Tab 2, R |
| (3) | EB-2019-0194, Ext |
| (4) | EB-2019-0194, Exl |
| | |

xhibit D, Tab 2, Rate Order, Working Papers, Schedule 5, column (n). Rate Order, Working Papers, Schedule 9, column (e). xhibit D, Tab 2, Rate Order, Working Papers, Schedule 5, column (o). EB-2019-0194, Exhibit D, Tab 2, Rate Order, Working Papers, Schedule 5, column (j).

Filed: 2020-10-06 EB-2020-0095 Page 221 of 273

Filed: 2020-10-06 EB-2020-0095 Exhibit D Tab 2 Rate Order Working Papers Schedule 5 Page 23 of 26

| | | | Adjustments to 2020 Base Rates | | | | | | | |
|---|------------------|---|--------------------------------|---|--|--|--|-----------------------------------|---|---|
| Line No. Particulars | Billing Units | Price Cap Index (5) 1.7% (\$000's) | Price Cap Index (%) | 2021 Upstream Transportation (\$000's) | 2021 Capital Pass-Throughs Adjustment (6) (\$000's) | Monthly Customer Charge Adjustment (\$000's) | Proposed Base Revenue (\$000's) | Demand Adjustment (GJ/d/mo) | Proposed Base Rates Forecast Usage | Proposed Base Rates (7) (\$/ GJ) |
| | | (g) | (h) | (i) | (j) | (k) | (I) = sum(f:k) | (m) | (n) = (a + m) | (o) = (I / n) |
| | | | | | | | | | | |
| M13 Transportation of Locally Produced Gas 1 Monthly Fixed Charge | monthly | 3 | | | | | 179 | | 15 | \$997.17 |
| 2 Transmission Commodity Charge | GJ | 3 | | - | - (6) | - | 216 | - | 5,934,507 | 5997.17 0.036 |
| 3 Commodity - Providing Own Fuel | GJ | 4 | | - | (0) | - | 31 | - | 5,934,507 | 0.030 |
| 4 Total Rate M13 | 65 | 7 | 1.7% | | (6) | | 426 | | 5,934,507 | |
| | | | | | | | | | | |
| M16 Transportation Service | | | | | | | | | | |
| 5 Monthly Fixed Charge | monthly | 1 | | - | - | - | 76 | - | 4 | \$1,586.39 |
| 6 Transmission Commodity Charge | GJ | 4 | | - | (0) | - | 227 | - | 6,236,394 | 0.036 |
| Charges West of Dawn: | | | | | | | | | | |
| 7 Firm Demand Charge | GJ/d | 4 | | - | 291 | - | 543 | - | 17,846 | \$2.534 |
| 8 Fuel & UFG to Dawn | GJ | 0 | | - | - | - | 21 | - | 4,098,775 | |
| 9 Fuel & UFG to Pool | GJ | 1 | | - | - | - | 61 | - | 4,098,775 | |
| Charges East of Dawn: | | | | | | | | | | |
| 10 Firm Demand Charge | GJ/d | 1 | | - | - | - | 87 | - | 9,067 | \$0.801 |
| 11 Fuel & UFG to Dawn | GJ | 0 | | - | - | | 11 | - | 2,137,619 | |
| 12 Fuel & UFG to Pool | GJ | 0 | | - | - | | 13 | | 2,137,619 | |
| 13 Total Rate M16 | | 13 | 1.7% | | 291 | | 1,039 | | 12,472,788 | |
| M17 Transportation Service (8) | | | | | | | | | | |
| 14 Monthly Fixed Charge Demand: | monthly | - | | - | - | - | - | - | - | \$2,032.69 |
| 15 Dawn to Delivery Area | GJ/d | - | | - | - | - | - | - | - | 4.506 |
| 16 Kirkwall to Delivery Area or Dawn | GJ/d | - | | - | - | - | - | - | - | 2.764 |
| 17 Parkway (TCPL) to Delivery Area or Dawn | GJ/d | - | | - | - | - | - | - | - | 2.764 |
| 18 Commodity - Providing Own Fuel | GJ | - | | - | - | - | - | - | - | - |
| | | - | | - | - | - | - | - | - | |

Notes:

(5)

(6)

Exhibit B, Tab 1, Schedule 1, Section 1.

Exhibit D, Tab 2, Rate Order, Working Papers, Schedule 14, p. 2.

(7) Proposed Base Rates excluding PDO fuel adjustment, as provided at Exhibit D, Tab 2, Rate Order, Working Papers, Schedule 11. (8) Approved Rate M17 charges per the EB-2019-0183 Rate Order, dated May 28, 2020.

Filed: 2020-10-06 EB-2020-0095 Exhibit D Tab 2 Rate Order Working Papers Schedule 5 Page 24 of 26

| | | | | | | Adjustments to 2 | 020 Base Rates | | |
|-------------|---|------------------|---|---|--|---|---|---------------------------------------|--|
| Line No. | Particulars | Billing Units | Current Approved Forecast Usage (1) | Current Approved Base Revenue (2) (\$000's) | Current Approved Base Rates (3) (\$/ GJ) | 2020 Upstream Transportation (\$000's) | 2020 Capital Pass-Throughs (4) (\$000's) | Adjusted Base Revenue (\$000's) | |
| | C1 Cross Franchise Transportation Service | | (a) | (b) | (c) | (d) | (e) | (f) = (b+d+e) | |
| | Storage Service: | | | | | | | | |
| 1 | Peak Storage (Short-term) Commodity | GJ | 22,489,337 | 7,978 | | - | 123 | 8,101 | |
| 2 | Off Peak Storage/ Balancing / Loans Transportation Service: Demand: | GJ | | 2,500 | | - | - | 2,500 | |
| 2 | St.Clair & Dawn / Ojibway & Dawn | 0.1/ | 05 400 | 5 074 | 0.040 | | | 0,400 | |
| 3 | - 12 months | GJ/mo | 85,460 | 5,974 | 2.646 | - | (2,552) | 3,422 | |
| 4 | Parkway to Dawn/Kirkwall | | 0.47.074 | 0 500 | 0.050 | | (000) | 0.000 | |
| 4 5 | - 12 months - 3 months | GJ/mo GJ/mo | 347,371 54,357 | 3,569 140 | 0.856 0.856 | - | (906) (35) | 2,662 104 | |
| 6 | Kirkwall to Dawn | GJ/mo | - | - | 1.510 | - | - | - | |
| Ū | Dawn to Parkway | 00,1110 | | | | | | | |
| 7 | - 12 months | GJ/mo | 7,065 | 437 | 3.632 | _ | - | 437 | |
| 8 | - 12 months North T-Service | GJ/mo | 35,090 | 1,529 | 3.632 | - | (1,492) | 38 | |
| 9 | Kirkwall to Parkway | GJ/mo | - | - | 0.550 | - | - | - | |
| | Dawn to Dawn-Vector | | | | | - | | | |
| 10 | - 12 months | GJ/mo | 92,845 | 34 | 0.030 | - | - | 34 | |
| | Dawn to Dawn-TCPL | | | | | | | | |
| 11 | - 12 months | GJ/mo | 500,000 | 852 | 0.142 | - | - | 852 | |
| | Firm Commodity Easterly Union Providing Fuel | | | | | | | | |
| 12 | Dawn to Parkway (TCPL / EGT) Providing Own Fuel | GJ | 2,423,295 | 89 | | - | - | 89 | |
| 13 | Dawn to Dawn-TCPL | GJ | 5,000,000 | 87 | | _ | - | 87 | |
| 14 | Dawn to Dawn-Vector | GJ | 18,280,703 | 258 | | - | - | 258 | |
| 15 | Ojibway to Dawn | GJ | 9,968,577 | 174 | | - | - | 174 | |
| | Westerly - Providing Own Fuel | | | | | | | | |
| 16 | Parkway to Kirkwall | GJ | - | - | | - | - | - | |
| 17 | Parkway to Dawn | GJ | 3,990,264 | 54 | | - | - | 54 | |
| 18 | Short-term Transportation | GJ | 177,529,686 | 11,175 | | - | (111) | 11,064 | |
| 19 | Exchanges | | | 14,918 | | - | - | 14,918 | |
| 20 | Other Transactional | | | 1,067 | | | - | 1,067 | |
| 21 | Total Rate C1 | | 217,192,525 | 50,834 | | - | (4,974) | 45,861 | |
| 22 | Total Ex-Franchise | | | 325,940 | | <u> </u> | (104,975) | 220,966 | |

Notes:

(1) (2)

(3)

(4)

EB-2019-0194, Exhibit D, Tab 2, Rate Order, Working Papers, Schedule 5, column (n). Exhibit D, Tab 2, Rate Order, Working Papers, Schedule 9, column (e). EB-2019-0194, Exhibit D, Tab 2, Rate Order, Working Papers, Schedule 5, column (o). Filed: 2020-10-06 EB-2020-0095 Page 223 of 273

Filed: 2020-10-06 EB-2020-0095 Exhibit D Tab 2 Rate Order Working Papers Schedule 5 Page 25 of 26

EB-2019-0194, Exhibit D, Tab 2, Rate Order, Working Papers, Schedule 5, column (j).

| | | | Adjustments to 2020 Base Rates | | | | | |
|-------------|---|------------------|---|---------------------------|---|--|--|--|
| Line No. | Particulars | Billing Units | Price Cap Index (5) 1.7% (\$000's) | Price Cap Index (%) | 2021 Upstream Transportation (\$000's) | 2021 Capital Pass-Throughs Adjustment (6) (\$000's) | Monthly Customer Charge Adjustment (\$000's) | |
| | C1 Cross Franchise Transportation Service | | (g) | (h) | (i) | (j) | (k) | |
| 4 | Storage Service: | 01 | - (- | | | (00) | | |
| 1 | Peak Storage (Short-term) Commodity | GJ | n/a | | - | (92) | - | |
| 2 | Off Peak Storage/ Balancing / Loans Transportation Service: Demand: St.Clair & Dawn / Ojibway & Dawn | GJ | n/a | | - | - | - | |
| 3 | - 12 months | GJ/mo | 58 | | - | 2,416 | - | |
| | Parkway to Dawn/Kirkwall | | | | | | | |
| 4 | - 12 months | GJ/mo | 45 | | - | 896 | - | |
| 5 | - 3 months | GJ/mo | 2 | | - | 35 | - | |
| 6 | Kirkwall to Dawn | GJ/mo | - | | - | - | - | |
| | Dawn to Parkway | | | | | | | |
| 7 | - 12 months | GJ/mo | 7 | | - | - | - | |
| 8 | - 12 months North T-Service | GJ/mo | 1 | | - | 1,505 | - | |
| 9 | Kirkwall to Parkway | GJ/mo | - | | - | - | - | |
| | Dawn to Dawn-Vector | | | | | | | |
| 10 | - 12 months | GJ/mo | 1 | | - | - | - | |
| | Dawn to Dawn-TCPL | | | | | | | |
| 11 | - 12 months | GJ/mo | 14 | | - | - | - | |
| | Firm Commodity Easterly Union Providing Fuel | | | | | | | |
| 12 | Dawn to Parkway (TCPL / EGT) Providing Own Fuel | GJ | 2 | | - | - | - | |
| 13 | Dawn to Dawn-TCPL | GJ | 1 | | - | - | - | |
| 14 | Dawn to Dawn-Vector | GJ | 4 | | - | - | - | |
| 15 | Ojibway to Dawn Westerly - Providing Own Fuel | GJ | 3 | | - | - | - | |
| 16 | Parkway to Kirkwall | GJ | - | | - | - | - | |
| 17 | Parkway to Dawn | GJ | 1 | | - | - | - | |
| 18 | Short-term Transportation | GJ | n/a | | - | 109 | - | |
| 19 | Exchanges | | n/a | | - | - | - | |
| 20 | Other Transactional | | n/a | | | - | - | |
| 21 | Total Rate C1 | | 140 | | | 4,869 | - | |
| 22 | Total Ex-Franchise | | 3,116 | 1.4% | | 104,577 | | |

Notes:

(5)

(6)

(7)

Exhibit B, Tab 1, Schedule 1, Section 1.

Exhibit D, Tab 2, Rate Order, Working Papers, Schedule 14, p. 2.

Proposed Base Rates excluding PDO fuel adjustment, as provided at Exhibit D, Tab 2, Rate Order, Working Papers, Schedule 11.

Filed: 2020-10-06 EB-2020-0095 Exhibit D Tab 2 Rate Order Working Papers Schedule 5 Page 26 of 26

| Proposed Base Revenue (\$000's) (I) = sum(f:k) | Demand Adjustment (GJ/d/mo) (m) | Proposed Base Rates Forecast Usage (n) = (a + m) | Proposed Base Rates (7) (\$/ GJ) (o) = (I / n) |
|--|--|--|--|
| 8,009 | - | 22,489,337 | |
| 2,500 | - | - | |
| 5,896 | - | 85,460 | 2.534 |
| 3,604 | - | 347,371 | 0.865 |
| 141 | - | 54,357 | 0.865 |
| - | - | - | 1.525 |
| 444 | - | 7,065 | 3.665 |
| 1,543 | - | 35,090 | 3.665 |
| - | - | 0 | 0.555 |
| 34 | - | 92,845 | 0.031 |
| 866 | - | 500,000 | 0.144 |
| | | | |
| 90 | - | 2,423,295 | |
| 89 | - | 5,000,000 | |
| 263 | - | 18,280,703 | |
| 177 | - | 9,968,577 | |
| - | - | - | |
| 55 | - | 3,990,264 | |
| 11,173 | - | 177,529,686 | |
| 14,918 | - | - | |
| 1,067 | | | |
| 50,870 | - | 217,192,525 | |
| 328,659 | - | | |

Filed: 2020-10-06 EB-2020-0095 Exhibit D Tab 2 Rate Order Working Papers Schedule 6 Page 1 of 4

UNION RATE ZONES Total Proposed 2021 Union North and Union South In-franchise Rates

| | | Proposed | 2021 | 2021 | | ICM | | Bill 32 | Total | |
|----------|---------------------------------------|------------|----------|----------|----------|----------|----------|---------------|-----------------------|--|
| Line | | Base | DSM | PDO | 2019 | 2020 | 2021 | - \$1 / month | Proposed | |
| No. | Particulars (cents / m ³) | Rates (1) | Rate (2) | Rate (3) | Rate (4) | Rate (5) | Rate (6) | Rate (7) | Rate | |
| | | (a) | (b) | (c) | (d) | (e) | (f) | (g) | (h) = (a+b+c+d+e+f+g) | |
| | Union North | | | | | | | | () () | |
| | Rate 01 Small Volume General Service | | | | | | | | | |
| 1 | Monthly Charge | \$21.87 | - | - | - | - | | \$1.00 | \$22.87 | |
| | Monthly Delivery Charge | | | | | | | | | |
| 2 | First 100 m ³ | 9.0975 | 0.6763 | - | - | - | | - | 9.7738 | |
| 3 | Next 200 m ³ | 8.8642 | 0.6590 | - | - | - | | - | 9.5232 | |
| 4 | Next 200 m ³ | 8.4948 | 0.6315 | - | - | - | | - | 9.1263 | |
| 5 | Next 500 m ³ | 8.1558 | 0.6063 | - | - | - | | - | 8.7621 | |
| 6 | Over 1,000 m ³ | 7.8756 | 0.5855 | - | - | - | | - | 8.4611 | |
| | Gas Transportation | | | | | | | | | |
| 7 | Union North West | 5.4838 | - | - | - | - | | - | 5.4838 | |
| 8 | Union North East | 2.0816 | - | - | - | - | | - | 2.0816 | |
| | Storage | | | | | | | | | |
| 9 | Union North West | 2.0556 | - | 0.0003 | - | - | | - | 2.0559 | |
| 10 | Union North East | 5.0507 | - | 0.0007 | - | - | | - | 5.0514 | |
| | | | | | | | | | | |
| | Rate 10 Large Volume General Service | | | | | | | | | |
| 11 | Monthly Charge | \$72.90 | - | - | - | - | | \$1.00 | \$73.90 | |
| | Monthly Delivery Charge | | | | | | | | | |
| 12 | First 1,000 m ³ | 7.1717 | 1.2327 | - | - | - | | - | 8.4044 | |
| 13 | Next 9,000 m ³ | 5.8183 | 1.0000 | - | - | - | | - | 6.8183 | |
| 14 | Next 20,000 m ³ | 5.0594 | 0.8726 | - | - | - | | - | 5.9320 | |
| 15 | Next 70,000 m ³ | 4.5646 | 0.7873 | - | - | - | | - | 5.3519 | |
| 16 | Over 100,000 m ³ | 2.6895 | 0.4639 | - | - | - | | - | 3.1534 | |
| | Gas Transportation | | | | | | | | | |
| 17 | Union North West | 4.8014 | - | - | - | - | | - | 4.8014 | |
| 18 | Union North East | 1.9062 | - | - | - | - | | - | 1.9062 | |
| 10 | Storage | 1.0002 | | | | | | | 1.0002 | |
| 19 | Union North West | 1.4972 | - | 0.0003 | - | - | | _ | 1.4975 | |
| 20 | Union North East | 3.4870 | - | 0.0007 | - | - | | - | 3.4877 | |
| 20 | | 0.1070 | | 0.0001 | | | | | 0.1017 | |
| | Rate 20 Medium Volume Firm Service | | | | | | | | | |
| 21 | Monthly Charge | \$1,016.90 | - | - | - | - | | \$1.00 | \$1,017.90 | |
| | Delivery Demand Charge | + , | | | | | | ¥ | +) | |
| 22 | First 70,000 m ³ | 31.4173 | 1.9651 | - | - | - | | - | 33.3824 | |
| 23 | All over 70,000 m ³ | 18.4749 | 1.1556 | - | - | - | | - | 19.6305 | |
| | Delivery Commodity Charge | | | | | | | | | |
| 24 | First 852,000 m ³ | 0.6149 | 0.1067 | - | - | - | | - | 0.7216 | |
| 25 | All over 852,000 m ³ | 0.4370 | 0.0758 | - | - | - | | _ | 0.5128 | |
| 26 | Transportation Account Charge | \$236.14 | - | - | - | - | | _ | \$236.14 | |
| 20 | Gas Supply Demand Charge | φ200.11 | | | | | | | φ200.11 | |
| 27 | Union North West | 48.0835 | - | 0.0122 | | - | | - | 48.0957 | |
| 28 | Union North East | 39.8706 | - | 0.0122 | _ | _ | | _ | 39.8807 | |
| 20 | Commodity Transportation 1 | 55.0700 | _ | 0.0101 | _ | _ | | _ | 55.0007 | |
| 29 | Union North West | 2.9336 | | | | | | | 2.9336 | |
| | Union North East | | - | - | - | - | | - | | |
| 30 | Commodity Transportation 2 | 1.2985 | - | - | - | - | | - | 1.2985 | |
| 24 | | | | | | | | | | |
| 31 22 | Union North West | - | - | - | - | - | | - | - | |
| 32 | Union North East | - | - | - | - | - | | - | - | |
| ~~~ | Storage (\$/GJ) | | | | | | | | | |
| 33 | Demand | 16.587 | - | - | - | - | | - | 16.587 | |
| 34 | Commodity | 0.215 | - | - | - | - | | - | 0.215 | |

Notes

(1) Exhibit D, Tab 2, Rate Order, Working Papers, Schedule 5, column (o).

(2) Exhibit D, Tab 2, Rate Order, Working Papers, Schedule 10, pp. 2-4, column (c).

(3) Exhibit D, Tab 2, Rate Order, Working Papers, Schedule 11, pp. 8-10, column (c).

(4) EB-2018-0305 Draft Rate Order, September 30, 2019, Exhibit F1, Tab 2, Rate Order, Working Papers, Schedule 6, column (d).

(5) EB-2019-0194 Decision and Rate Order, May 25, 2020, Exhibit B, Tab 2, Schedule 1, Appendix G, p. 2, column (d).

(6) The 2021 ICM funding request will be filed at a later date as part of Phase II of this application.

(7) Bill 32, the Access to Natural Gas Act, 2018, implemented as part of the July 1, 2019 QRAM (EB-2019-0155 Rate Order, June, 11, 2019, Appendix F).

Filed: 2020-10-06 EB-2020-0095 Exhibit D Tab 2 Rate Order Working Papers Schedule 6 Page 2 of 4

UNION RATE ZONES Total Proposed 2021 Union North and Union South In-franchise Rates

| Line | | Proposed Base | 2021 DSM | 2021 PDO | 2019 | ICM 2020 | 2021 | Bill 32 \$1 / month | Total Proposed |
|----------|--|------------------|-------------|-------------|----------|----------|----------|------------------------|-----------------------|
| No. | Particulars (cents / m ³) | Rates (1) | Rate (2) | Rate (3) | Rate (4) | Rate (5) | Rate (6) | Rate (6) | Rates |
| | | (a) | (b) | (c) | (d) | (e) | (f) | (g) | (h) = (a+b+c+d+e+f+g) |
| | Union North | | | | | | | | |
| | Rate 25 Large Volume Interruptible Service | | | | | | | | |
| 1 | Monthly Charge | \$339.91 | - | - | - | - | | - | \$339.91 |
| 2 | Monthly Delivery Charge | 3.0819 | - | - | - | - | | - | 3.0819 |
| 3 | Transportation Account Charge | \$236.14 | - | - | - | - | | - | \$236.14 |
| 4 | Gas Supply Transportation | 1.0504 | - | - | - | - | | - | 1.0504 |
| | Rate 100 Large Volume Firm Service | | | | | | | | |
| 5 | Monthly Charge | \$1,520.96 | - | - | - | - | | \$1.00 | \$1,521.96 |
| 6 | Delivery Demand Charge | 17.0313 | 1.9609 | - | - | - | | - | 18.9922 |
| 7 | Delivery Commodity Charge | 0.2462 | 0.0263 | - | - | - | | - | 0.2725 |
| 8 | Transportation Account Charge | \$236.14 | - | - | - | - | | - | \$236.14 |
| | Gas Supply Demand Charge | | | | | | | | |
| 9 | Union North West | 91.3252 | - | - | - | - | | - | 91.3252 |
| 10 | Union North East | 125.8575 | - | - | - | - | | - | 125.8575 |
| | Commodity Transportation 1 | | | | | | | | |
| 11 | Union North West | 5.1203 | - | - | - | - | | - | 5.1203 |
| 12 | Union North East | 7.1938 | - | - | - | - | | - | 7.1938 |
| | Commodity Transportation 2 | | | | | | | | |
| 13 | Union North West | - | - | - | - | - | | - | - |
| 14 | Union North East | - | - | - | - | - | | - | - |
| | Storage (\$ / GJ) | | | | | | | | |
| 15 | Demand | 16.587 | - | - | - | - | | - | 16.587 |
| 16 | Commodity | 0.215 | - | - | - | - | | - | 0.215 |
| | Union South | | | | | | | | |
| | Rate M1 - Small Volume General Service | | | | | | | | |
| 17 | Monthly Charge | \$21.87 | - | - | - | - | | \$1.00 | \$22.87 |
| | Monthly Delivery Commodity Charge | 4- | | | | | | \$ 1100 | ~__.. |
| 18 | First 100 m ³ | 4.0596 | 0.9578 | 0.4225 | 0.1171 | 0.1158 | | - | 5.6728 |
| 19 | Next 150 m ³ | 3.8472 | 0.9077 | 0.4004 | 0.1171 | 0.1158 | | - | 5.3882 |
| 20 | All over 250 m ³ | 3.2985 | 0.3077 | 0.3433 | 0.1171 | 0.1158 | | _ | 4.6529 |
| 21 | Storage | 0.8018 | - | - | - | - | | - | 0.8018 |
| | Rate M2 - Large Volume General Service | | | | | | | | |
| 22 | Monthly Charge | \$72.90 | - | - | - | - | | \$1.00 | \$73.90 |
| | Monthly Delivery Commodity Charge | ψ12.00 | | | | | | ψ1.00 | φ/0.00 |
| 23 | First 1,000 m ³ | 3.6511 | 0.8641 | 0.3775 | 0.1036 | 0.1033 | | _ | 5.0996 |
| 23 24 | Next 6,000 m ³ | 3.5816 | 0.8477 | 0.3703 | 0.1036 | 0.1033 | | - | 5.0065 |
| 24 25 | Next 13,000 m ³ | 3.3615 | 0.7979 | 0.3485 | 0.1036 | 0.1033 | | - | 4.7148 |
| 25 26 | All over 20,000 m ³ | 3.3015 | 0.7979 | 0.3465 | 0.1036 | 0.1033 | | - | 4.7148 |
| ∠0 | | 3.1131 | 0.7369 | 0.3220 | 0.1030 | 0.1033 | | - | 4.3817 |

| 26 | All over | 20,000 m ³ | 3.1131 | 0.7389 | 0.3228 | 0.1036 | 0.1033 | - | 4.3817 |
|----|----------|-----------------------|--------|--------|--------|--------|--------|---|--------|
| 27 | Storage | | 0.7017 | - | - | - | - | - | 0.7017 |

Notes

- (1) Exhibit D, Tab 2, Rate Order, Working Papers, Schedule 5, column (o).
- (2) Exhibit D, Tab 2, Rate Order, Working Papers, Schedule 10, pp. 2-4, column (c).
- (3) Exhibit D, Tab 2, Rate Order, Working Papers, Schedule 11, pp. 8-10, column (c).
- (4) EB-2018-0305 Draft Rate Order, September 30, 2019, Exhibit F1, Tab 2, Rate Order, Working Papers, Schedule 6, column (d).
- (5) EB-2019-0194 Decision and Rate Order, May 25, 2020, Exhibit B, Tab 2, Schedule 1, Appendix G, p. 2, column (d).
- (6) The 2021 ICM funding request will be filed at a later date as part of Phase II of this application.
- (7) Bill 32, the Access to Natural Gas Act, 2018, implemented as part of the July 1, 2019 QRAM (EB-2019-0155 Rate Order, June, 11, 2019, Appendix F).

Filed: 2020-10-06 EB-2020-0095 Exhibit D Tab 2 Rate Order Working Papers Schedule 6 Page 3 of 4

UNION RATE ZONES Total Proposed 2021 Union North and Union South In-franchise Rates

| Line No. | Particulars (cents / m ³) | Proposed Base Rates (1) | 2021 DSM Rate (2) | 2021 _ PDO Rate (3) | 2019 Rate (4) | ICM 2020 Rate (5) | 2021 Rate (6) | Bill 32 \$1 / month Rate (7) | Total Proposed Rates |
|-------------|---|-------------------------------|-------------------------|---------------------------|------------------|-------------------------|------------------|------------------------------------|----------------------------|
| | | (a) | (b) | (c) | (d) | (e) | (f) | (g) | (h) = (a+b+c+d+e+f+g) |
| | M4 Firm Commercial/Industrial Contract Rate | | | | | | | | |
| | Firm contracts | | | | | | | | |
| | Monthly Demand Charge | | | | | | | | |
| 1 | First 8,450 m ³ | 51.9105 | 8.2590 | 1.9365 | 1.3786 | 1.2430 | | - | 64.7276 |
| 2 | Next 19,700 m ³ | 23.2754 | 3.7031 | 0.8683 | 1.3786 | 1.2430 | | - | 30.4684 |
| 3 | All over 28,150 m ³ | 19.5545 | 3.1111 | 0.7295 | 1.3786 | 1.2430 | | - | 26.0167 |
| | Monthly Delivery Commodity Charge | | | | | | | | |
| 4 | First Block | 1.2946 | 0.2681 | 0.0629 | - | - | | - | 1.6256 |
| 5 | All remaining use | 0.4732 | 0.0980 | 0.0230 | - | - | | - | 0.5942 |
| | Interruptible contracts | | | | | | | | |
| 6 | Monthly Charge | \$711.40 | - | - | - | - | | \$1.00 | \$712.40 |
| 7 | Delivery Commodity Charge (Avg Price) | 2.0798 | 0.6908 | 0.0329 | - | 0.0651 | | - | 2.8686 |
| | M5A Interruptible Commercial/Industrial Contract Rate Firm contracts | <u>.</u> | | | | | | | |
| 8 | Monthly Demand Charge | 26.9308 | 9.2875 | 0.8185 | 1.2204 | 0.9728 | | - | 39.2300 |
| 9 | Monthly Delivery Commodity Charge | 1.9236 | 0.6434 | 0.0065 | - | - | | - | 2.5735 |
| | Interruptible contracts | | | | | | | | |
| 10 | Monthly Charge | \$711.40 | - | - | - | - | | \$1.00 | \$712.40 |
| 11 | Delivery Commodity Charge (Avg Price) | 2.0798 | 0.6908 | 0.0329 | - | 0.0651 | | - | 2.8686 |
| | M7 Special Large Volume Contract Rate | | | | | | | | |
| | Firm Contracts | | | | | | | | |
| 12 | Monthly Demand Charge | 26.4129 | 4.0501 | 1.7084 | 1.0818 | 0.7462 | | - | 33.9994 |
| 13 | Monthly Delivery Commodity Charge | 0.1972 | 0.0298 | 0.0237 | - | - | | - | 0.2507 |
| | Interruptible / Seasonal Contracts | | | | | | | | |
| 14 | Monthly Delivery Commodity Charge | 0.6299 | 0.0922 | 0.0323 | - | 0.0738 | | - | 0.8282 |
| | M9 Large Wholesale Service | | | | | | | | |
| 15 | Monthly Demand Charge | 19.8784 | - | 4.1269 | 1.2991 | - | | - | 25.3044 |
| 16 | Monthly Delivery Commodity Charge | 0.0895 | - | 0.0514 | - | - | | - | 0.1409 |
| | M10 Small Wholesale Service | | | | | | | | |
| 17 | Monthly Delivery Commodity Charge | 7.0245 | - | 0.5741 | 0.1614 | - | | - | 7.7600 |

Notes

(1) Exhibit D, Tab 2, Rate Order, Working Papers, Schedule 5, column (o).

(2) Exhibit D, Tab 2, Rate Order, Working Papers, Schedule 10, pp. 2-4, column (c).

(3) Exhibit D, Tab 2, Rate Order, Working Papers, Schedule 11, pp. 8-10, column (c).

(4) EB-2018-0305 Draft Rate Order, September 30, 2019, Exhibit F1, Tab 2, Rate Order, Working Papers, Schedule 6, column (d).

(5) EB-2019-0194 Decision and Rate Order, May 25, 2020, Exhibit B, Tab 2, Schedule 1, Appendix G, p. 2, column (d).

- (6) The 2021 ICM funding request will be filed at a later date as part of Phase II of this application.
- (7) Bill 32, the Access to Natural Gas Act, 2018, implemented as part of the July 1, 2019 QRAM (EB-2019-0155 Rate Order, June, 11, 2019, Appendix F).

Filed: 2020-10-06 EB-2020-0095 Exhibit D Tab 2 Rate Order Working Papers Schedule 6 Page 4 of 4

Proposed 2021 2021 ICM Bill 32 Total 2020 DSM PDO 2019 2021 Line Base \$1 / month Proposed Particulars (cents / m³) Rate (2) Rate (3) No. Rates (1) Rate (4) Rate (5) Rate (6) Rate (7) Rates (a) (b) (c) (d) (e) (f) (g) (h) = (a+b+c+d+e+f+g)Rate T1 Contract Carriage Service \$2,040.01 Monthly Charge \$2,039.01 \$1.00 1 --Monthly Demand Charge 28,150 m³ 31.3779 6.4755 2.7406 1.1130 0.9276 42.6346 2 First 3 Next 112,720 m³ 21.6786 4.4738 1.8934 1.1130 0.9276 30.0864 -Firm Commodity Charge 4 0.0821 0.0285 0.1106 --Interruptible Commodity Charge 5 1.2912 0.2585 0.0398 1.5895 -Storage (\$/GJ's) Demand: Firm injection / withdrawal 1.631 1.631 6 Union provides deliverability inventory Customer provides deliverability inventory 7 1.388 1.388 8 Incremental firm injection right 1.388 1.388 9 Interruptible 1.388 1.388 ---10 0.012 0.012 Space Commodity (Customer Provides) 11 0.012 0.012 Commodity (Union Provides) 0.025 0.025 12 13 Customer supplied fuel --Rate T2 Contract Carriage Service \$6,338.15 \$1.00 \$6,339.15 14 Monthly Charge Monthly Demand Charge 0.1761 31.9851 15 First 140,870 m³ 26.2443 2.5816 2.0182 0.9649 -16 All Over 140,870 m³ 13.8820 1.3655 1.0675 0.9649 0.1761 17.4560 -17 Firm Commodity Charge 0.0087 0.0123 -0.0210 0.0059 18 Interruptible Commodity Charge 1.0290 0.1003 1.2338 0.0986 _ -Storage (\$/GJ's) Demand: Firm injection / withdrawal Union provides deliverability inventory 19 1.631 1.631 -20 Customer provides deliverability inventory 1.388 1.388 21 Incremental firm injection right 1.388 1.388 22 Interruptible 1.388 1.388 -23 0.012 0.012 Space 24 Commodity (Customer Provides) 0.012 0.012 25 Commodity (Union Provides) 0.025 0.025 26 Customer supplied fuel --Rate T3 Contract Carriage Service 27 Monthly Charge \$21,450.63 \$21,450.63 28 Monthly Demand Charge 13.7123 4.0166 18.7199 -0.9910 --

UNION RATE ZONES Total Proposed 2021 Union North and Union South In-franchise Rates

| 29 | Firm Commodity Charge | 0.0113 | - | 0.0398 | - | - | - | 0.0511 |
|----|--|--------|---|--------|---|---|---|--------|
| | Storage (\$/GJ's) | | | | | | | |
| | Demand: | | | | | | | |
| | Firm injection / withdrawal | | | | | | | |
| 30 | Union provides deliverability inventory | 1.631 | - | - | - | - | - | 1.631 |
| 31 | Customer provides deliverability inventory | 1.388 | - | - | - | - | - | 1.388 |
| 32 | Incremental firm injection right | 1.388 | - | - | - | - | - | 1.388 |
| 33 | Interruptible | 1.388 | - | - | - | - | - | 1.388 |
| 34 | Space | 0.012 | - | - | - | - | - | 0.012 |
| 35 | Commodity (Customer Provides) | 0.012 | - | - | - | - | - | 0.012 |
| 36 | Commodity (Union Provides) | 0.025 | - | - | - | - | - | 0.025 |
| 37 | Customer supplied fuel | - | - | - | - | - | - | - |
| | | | | | | | | |

Notes

(1) Exhibit D, Tab 2, Rate Order, Working Papers, Schedule 5, column (o).

(2) Exhibit D, Tab 2, Rate Order, Working Papers, Schedule 10, pp. 2-4, column (c).

(3) Exhibit D, Tab 2, Rate Order, Working Papers, Schedule 11, pp. 8-10, column (c).

(4) EB-2018-0305 Draft Rate Order, September 30, 2019, Exhibit F1, Tab 2, Rate Order, Working Papers, Schedule 6, column (d).

(5) EB-2019-0194 Decision and Rate Order, May 25, 2020, Exhibit B, Tab 2, Schedule 1, Appendix G, p. 2, column (d).

(6) The 2021 ICM funding request will be filed at a later date as part of Phase II of this application.

(7) Bill 32, the Access to Natural Gas Act, 2018, implemented as part of the July 1, 2019 QRAM (EB-2019-0155 Rate Order, June, 11, 2019, Appendix F).

Filed: 2020-10-06 EB-2020-0095 Page 229 of 273

Filed: 2020-10-06 EB-2020-0095 Exhibit D Tab 2 Rate Order Working Papers Schedule 7 Page 1 of 6

UNION RATE ZONES Continuity of Rate T1, Rate T2, Rate T3 Firm and Interruptible Transportation Fuel Ratios Including the Parkway Delivery Obligation (PDO) Compressor Fuel Volumes Effective January 1, 2021

| | | | to 202 | PCI Adjustmen 20 Approved Fue | | | | | | | |
|-------------|-------------|--|--|--|-------------------------------------|--|--|--|--------------------------------------|--------------------------------------|---|
| Line No. | Particulars | 2020 Fuel Ratio (incl. PDO) (%) (1) | Remove PDO Adj Fuel Ratio (%) (2) | 2020 Fuel Ratio (excl. PDO) (%) | PCI Adj Fuel Ratio (%) (3) | 2021 Fuel Ratio (excl. PDO) (%) | Incremental PDO Fuel Volumes (GJ) (4) | Incremental Fuel (10 ³ m ³) (5) | Annual Delivery Volume (10³m³) | Incremental PDO Fuel Ratio (%) | Total 2021 Transportation Fuel Ratio (%) |
| | | (a) | (b) | (c) = (a + b) | (d) | (e) = (c + d) | (f) | (g) = (f) / HV | (h) | (i) = (g / h) | (j) = (e + i) |
| 1 | Rate T1 | 0.338% | -0.073% | 0.265% | 0.004% | 0.269% | 12,053 | 319 | 444,974 | 0.072% | 0.341% |
| 2 | Rate T2 | 0.293% | -0.033% | 0.260% | 0.004% | 0.265% | 50,726 | 1,344 | 4,132,544 | 0.033% | 0.297% |
| 3 | Rate T3 | 0.401% | -0.099% | 0.302% | 0.005% | 0.307% | 10,379 | 275 | 283,374 | 0.097% | 0.404% |

Notes:

(1) EB-2019-0194, Exhibit D, Tab 2, Rate Order, Working Papers, Schedule 7, p. 1, column (j).

(2) EB-2019-0194, Exhibit D, Tab 2, Rate Order, Working Papers, Schedule 7, p. 1, column (i).

(3) PCI of 1.7% shown at Exhibit B, Tab 1, Table 2 applied to column (c) above.

(4) Exhibit D, Tab 2, Rate Order, Working Papers, Schedule 11, p. 4, column (c).

(5) Conversion to 10³m³ based on a heating value (HV) of 37.75 GJ/10³m³.

UNION RATE ZONES

Continuity of M12 Monthly Transportation Fuel Ratios and Rates including Parkway Delivery Obligation (PDO) Pass-through Firm or Interruptible Transportation Commodity Effective January 1, 2021

| | | | | | | | | | | VT1 Ea | asterly | | | | | | | | |
|-------|------------|-------------|---------|---------------|-------------|-------------|-----------|-------------|---------|--------------|---------------|-------------|-----------|-------------|---------|-------------|----------|-------------|-----------|
| | | | | VT1 Ea | asterly | | | | | Dawn to Kirk | wall, Lisgar, | | | | | | | | |
| | | | Da | awn to Parkwa | y (TCPL / E | GT) | | | | Parkway (C | onsumers) | | | | | M12-X V | /esterly | | |
| | | | | With Dawn C | • | | | | | With Dawn C | , | | | | | Kirkwall t | - | | |
| | | 2020 | PCI Adj | 2021 | PDO Adj | 2021 | | 2020 | PCI Adj | 2021 | PDO Adj | 2021 | | 2020 | PCI Adj | 2021 | PDO Adj | 2021 | |
| | | Fuel Ratio | Fuel | Fuel Ratio | Fuel | Fuel Ratio | 2021 | Fuel Ratio | Fuel | Fuel Ratio | Fuel | Fuel Ratio | 2021 | Fuel Ratio | Fuel | Fuel Ratio | Fuel | Fuel Ratio | 2021 |
| Line | | (excl. PDO) | Ratio | (excl. PDO) | Ratio | (incl. PDO) | Fuel Rate | (excl. PDO) | Ratio | (excl. PDO) | Ratio | (incl. PDO) | Fuel Rate | (excl. PDO) | Ratio | (excl. PDO) | Ratio | (incl. PDO) | Fuel Rate |
| No. P | articulars | (%) | (%) | (%) | (%) | (%) | (\$/GJ) | (%) | (%) | (%) | (%) | (%) | (\$/GJ) | (%) | (%) | (%) | (%) | (%) | (\$/GJ) |
| | | (a) | (b) | (c) = (a+b) | (d) | (e) = (c+d) | (f) | (g) | (h) | (i) = (g+h) | (j) | (k) = (i+j) | (I) | (m) | (n) | (0) = (m+n) | (p) | (q) = (o+p) | (r) |
| | | | . , | | | | | | . , | | U, | | | | . , | | | | |
| 1 A | pril | 0.849 | 0.014 | 0.863 | 0.050 | 0.914 | 0.029 | 0.564 | 0.010 | 0.573 | (0.004) | 0.569 | 0.018 | 0.162 | 0.003 | 0.165 | - | 0.165 | 0.005 |
| 2 M | lay | 0.600 | 0.010 | 0.610 | 0.040 | 0.650 | 0.021 | 0.380 | 0.006 | 0.386 | 0.002 | 0.388 | 0.012 | 0.162 | 0.003 | 0.165 | - | 0.165 | 0.005 |
| | une | 0.490 | 0.008 | 0.499 | 0.044 | 0.543 | 0.017 | 0.275 | 0.005 | 0.279 | 0.007 | 0.286 | 0.009 | 0.162 | 0.003 | 0.165 | - | 0.165 | 0.005 |
| 4 Ju | uly | 0.477 | 0.008 | 0.485 | 0.042 | 0.528 | 0.017 | 0.262 | 0.004 | 0.266 | 0.007 | 0.273 | 0.009 | 0.162 | 0.003 | 0.165 | - | 0.165 | 0.005 |
| | ugust | 0.376 | 0.006 | 0.382 | 0.038 | 0.420 | 0.013 | 0.163 | 0.003 | | (0.000) | 0.166 | 0.005 | 0.162 | 0.003 | 0.165 | - | 0.165 | 0.005 |
| | eptember | 0.372 | 0.006 | 0.378 | 0.037 | 0.416 | 0.013 | 0.163 | 0.003 | 0.165 | (0.000) | 0.165 | 0.005 | 0.162 | 0.003 | 0.165 | - | 0.165 | 0.005 |
| | october | 0.737 | 0.013 | 0.750 | 0.030 | 0.780 | 0.025 | 0.490 | 0.008 | | (0.018) | | 0.015 | 0.162 | 0.003 | | - | 0.165 | 0.005 |
| | | | | | | | | | | | (0.0.0) | | | | | | | | |
| 8 N | lovember | 0.888 | 0.015 | 0.904 | 0.026 | 0.930 | 0.029 | 0.639 | 0.011 | 0.649 | 0.001 | 0.650 | 0.021 | 0.162 | 0.003 | 0.165 | - | 0.165 | 0.005 |
| 9 D | ecember | 1.000 | 0.017 | 1.017 | 0.036 | 1.053 | 0.033 | 0.743 | 0.013 | | 0.017 | 0.773 | 0.024 | 0.162 | 0.003 | | - | 0.165 | 0.005 |
| | anuary | 1.149 | 0.020 | 1.168 | 0.044 | 1.212 | 0.038 | 0.879 | 0.015 | | 0.023 | 0.917 | 0.029 | 0.162 | 0.003 | | - | 0.165 | 0.005 |
| | ebruary | 1.093 | 0.019 | 1.111 | 0.040 | 1.151 | 0.036 | 0.831 | 0.014 | | 0.019 | 0.864 | 0.027 | 0.162 | 0.003 | | - | 0.165 | 0.005 |
| | larch | 1.029 | 0.017 | 1.046 | 0.028 | 1.075 | 0.034 | 0.761 | 0.013 | | (0.001) | 0.773 | 0.024 | 0.162 | 0.003 | 0.165 | _ | 0.165 | 0.005 |
| 12 10 | | 1.020 | 5.017 | 1.040 | 0.020 | 1.070 | 0.004 | 0.701 | 0.010 | 0.114 | (0.001) | 0.170 | 0.024 | 0.102 | 0.000 | 0.100 | | 0.100 | 0.000 |

| | | | Kirl | M12-X E wall to Parkw | | EGT) | | | | M12-X E Kirkwall te Parkway (C | o Lisgar, | | | | | M12-X W Parkway to Ki | | ı | |
|----|-----------|-------------|---------|--------------------------|---------|-------------|-----------|-------------|---------|--------------------------------------|-----------|-------------|-----------|-------------|---------|--------------------------|---------|-------------|-----------|
| | | 2020 | PCI Adj | 2021 | PDO Adj | 2021 | | 2020 | PCI Adj | 2021 | PDO Adj | 2021 | | 2020 | PCI Adj | 2021 | PDO Adj | 2021 | |
| | | Fuel Ratio | Fuel | Fuel Ratio | Fuel | Fuel Ratio | 2021 | Fuel Ratio | Fuel | Fuel Ratio | Fuel | Fuel Ratio | 2021 | Fuel Ratio | Fuel | Fuel Ratio | Fuel | Fuel Ratio | 2021 |
| | | (excl. PDO) | Ratio | (excl. PDO) | Ratio | (incl. PDO) | Fuel Rate | (excl. PDO) | Ratio | (excl. PDO) | Ratio | (incl. PDO) | Fuel Rate | (excl. PDO) | Ratio | (excl. PDO) | Ratio | (incl. PDO) | Fuel Rate |
| | | (%) | (%) | (%) | (%) | (%) | (\$/GJ) | (%) | (%) | (%) | (%) | (%) | (\$/GJ) | (%) | (%) | (%) | (%) | (%) | (\$/GJ) |
| | | (a) | (b) | (c) = (a+b) | (d) | (e) = (c+d) | (f) | (g) | (h) | (i) = (g+h) | (j) | (k) = (i+j) | (I) | (m) | (n) | (o) = (m+n) | (p) | (q) = (o+p) | (r) |
| 40 | ٨٠٠٠٠٠ | 0.447 | 0.000 | 0 455 | 0.054 | 0 500 | 0.010 | 0.400 | 0.000 | 0.405 | | 0.405 | 0.005 | 0.004 | 0.005 | 0.000 | 0.004 | 0.040 | 0.040 |
| 13 | | 0.447 | 0.008 | 0.455 | 0.054 | 0.509 | 0.016 | 0.162 | 0.003 | | - | 0.165 | 0.005 | 0.284 | 0.005 | 0.288 | 0.024 | 0.312 | 0.010 |
| 14 | - | 0.382 | 0.006 | | 0.038 | 0.426 | 0.013 | 0.162 | 0.003 | | - | 0.165 | 0.005 | 0.284 | 0.005 | 0.288 | 0.024 | 0.312 | 0.010 |
| | June | 0.377 | 0.006 | 0.384 | 0.037 | 0.421 | 0.013 | 0.162 | 0.003 | | - | 0.165 | 0.005 | 0.284 | 0.005 | 0.288 | 0.024 | 0.312 | 0.010 |
| 16 | July | 0.377 | 0.006 | 0.383 | 0.036 | 0.419 | 0.013 | 0.162 | 0.003 | 0.165 | - | 0.165 | 0.005 | 0.284 | 0.005 | 0.288 | 0.024 | 0.312 | 0.010 |
| 17 | August | 0.375 | 0.006 | 0.381 | 0.038 | 0.419 | 0.013 | 0.162 | 0.003 | 0.165 | - | 0.165 | 0.005 | 0.284 | 0.005 | 0.288 | 0.024 | 0.312 | 0.010 |
| 18 | September | 0.371 | 0.006 | 0.378 | 0.037 | 0.415 | 0.013 | 0.162 | 0.003 | 0.165 | - | 0.165 | 0.005 | 0.284 | 0.005 | 0.288 | 0.024 | 0.312 | 0.010 |
| 19 | October | 0.409 | 0.007 | 0.416 | 0.048 | 0.464 | 0.015 | 0.162 | 0.003 | 0.165 | - | 0.165 | 0.005 | 0.284 | 0.005 | 0.288 | 0.024 | 0.312 | 0.010 |
| 20 | November | 0.412 | 0.007 | 0.419 | 0.025 | 0.444 | 0.014 | 0.162 | 0.003 | 0.165 | - | 0.165 | 0.005 | 0.162 | 0.003 | 0.165 | - | 0.165 | 0.005 |
| 21 | December | 0.419 | 0.007 | 0.426 | 0.019 | 0.445 | 0.014 | 0.162 | 0.003 | 0.165 | - | 0.165 | 0.005 | 0.162 | 0.003 | 0.165 | - | 0.165 | 0.005 |
| | January | 0.432 | 0.007 | 0.439 | 0.020 | 0.460 | 0.015 | 0.162 | 0.003 | | - | 0.165 | 0.005 | 0.162 | 0.003 | 0.165 | - | 0.165 | 0.005 |
| | February | 0.423 | 0.007 | 0.430 | 0.021 | 0.451 | 0.014 | 0.162 | 0.003 | | - | 0.165 | 0.005 | 0.162 | 0.003 | 0.165 | - | 0.165 | 0.005 |
| | March | 0.430 | 0.007 | 0.437 | 0.029 | 0.466 | 0.015 | 0.162 | 0.003 | | - | 0.165 | 0.005 | 0.162 | 0.003 | 0.165 | - | 0.165 | 0.005 |

Filed: 2020-10-06 EB-2020-0095 Page 230 of 273

Filed: 2020-10-06 EB-2020-0095 Exhibit D Tab 2 Rate Order Working Papers Schedule 7 Page 2 of 6

UNION RATE ZONES

Continuity of M12 Monthly Transportation Authorized Overrun Fuel Ratios and Rates including Parkway Delivery Obligation (PDO) Pass-through Firm or Interruptible Transportation Commodity

Effective January 1, 2021

| | | | | | | | | | | VT1 E | asterly | | | | | | | | |
|------|-------------|-------------|-----------|---------------|---------|-------------|-----------|-------------|---------|--------------|---------|-------------|-----------|-------------|---------|-------------|----------|-------------|-----------|
| | | | | VT1 Ea | asterly | | | | | Dawn to Kirk | | | | | | | | | |
| | | | Da | awn to Parkwa | • | GT) | | | | Parkway (C | | | | | | M12-X V | Vesterlv | | |
| | | | | With Dawn C | | , | | | | With Dawn C | , | | | | | Kirkwall | 2 | | |
| | | 2020 | PCI Adj | 2021 | PDO Adj | 2021 | | 2020 | PCI Adj | 2021 | PDO Adj | 2021 | | 2020 | PCI Adj | 2021 | PDO Adj | 2021 | |
| | | Fuel Ratio | , Fuel | Fuel Ratio | Fuel | Fuel Ratio | 2021 | Fuel Ratio | Fuel | Fuel Ratio | Fuel | Fuel Ratio | 2021 | Fuel Ratio | Fuel | Fuel Ratio | Fuel | Fuel Ratio | 2021 |
| Line | | (excl. PDO) | Ratio | (excl. PDO) | Ratio | (incl. PDO) | Fuel Rate | (excl. PDO) | Ratio | (excl. PDO) | Ratio | (incl. PDO) | Fuel Rate | (excl. PDO) | Ratio | (excl. PDO) | Ratio | (incl. PDO) | Fuel Rate |
| | Particulars | (%) | (%) | (%) | (%) | (%) | (\$/GJ) | (%) | (%) | (%) | (%) | (%) | (\$/GJ) | (%) | (%) | (%) | (%) | (%) | (\$/GJ) |
| | | (a) | (b) | (c) = (a+b) | (d) | (e) = (c+d) | (f) | (g) | (h) | (i) = (g+h) | (j) | (k) = (i+j) | (I) | (m) | (n) | (o) = (m+n) | (p) | (q) = (o+p) | |
| 1 | April | 1.484 | 0.025 | 1.509 | 0.050 | 1.559 | 0.170 | 1.199 | 0.020 | 1.219 | (0.004) | 1.215 | 0.159 | 0.797 | 0.014 | 0.810 | - | 0.810 | 0.175 |
| | May | 1.235 | 0.021 | 1.256 | 0.040 | | 0.161 | 1.015 | 0.017 | 1.032 | 0.002 | 1.034 | 0.153 | 0.797 | 0.014 | | - | 0.810 | |
| | June | 1.125 | 0.019 | | 0.044 | | 0.158 | 0.910 | 0.015 | | 0.007 | 0.932 | 0.150 | 0.797 | 0.014 | | - | 0.810 | |
| 4 | July | 1.112 | 0.019 | 1.131 | 0.042 | 1.173 | 0.158 | 0.897 | 0.015 | 0.912 | 0.007 | 0.919 | 0.150 | 0.797 | 0.014 | | - | 0.810 | 0.175 |
| 5 | August | 1.011 | 0.017 | 1.028 | 0.038 | 1.066 | 0.154 | 0.798 | 0.014 | | (0.000) | 0.811 | 0.146 | 0.797 | 0.014 | 0.810 | - | 0.810 | 0.175 |
| | September | 1.007 | 0.017 | 1.024 | 0.037 | 1.062 | 0.154 | 0.798 | 0.014 | 0.811 | (0.000) | | 0.146 | 0.797 | 0.014 | 0.810 | - | 0.810 | 0.175 |
| 7 | October | 1.372 | 0.023 | 1.396 | 0.030 | 1.426 | 0.166 | 1.125 | 0.019 | 1.144 | (0.018) | 1.126 | 0.156 | 0.797 | 0.014 | 0.810 | - | 0.810 | 0.175 |
| 8 | November | 1.523 | 0.026 | 1.549 | 0.026 | 1.575 | 0.170 | 1.274 | 0.022 | 1.295 | 0.001 | 1.296 | 0.161 | 0.797 | 0.014 | 0.810 | - | 0.810 | 0.175 |
| 9 | December | 1.635 | 0.028 | | 0.036 | | 0.174 | 1.378 | 0.023 | | 0.017 | 1.418 | 0.165 | 0.797 | 0.014 | | - | 0.810 | |
| 10 | January | 1.784 | 0.030 | 1.814 | 0.044 | | 0.179 | 1.514 | 0.026 | | 0.023 | 1.563 | 0.170 | 0.797 | 0.014 | | - | 0.810 | |
| | February | 1.728 | 0.029 | 1.757 | 0.040 | 1.797 | 0.177 | 1.466 | 0.025 | | 0.019 | 1.510 | 0.168 | 0.797 | 0.014 | | - | 0.810 | 0.175 |
| | March | 1.664 | 0.028 | 1.692 | 0.028 | | 0.175 | 1.396 | 0.024 | 1.419 | (0.001) | 1.419 | 0.165 | 0.797 | 0.014 | | - | 0.810 | 0.175 |

| | | | Kirl | M12-X E kwall to Parkw | | GT) | | | | M12-X E Kirkwall te Parkway (C | o Lisgar, | | | | | M12-X W Parkway to Ki | • | ı | |
|----|-----------|-------------|---------|---------------------------|---------|-------------|-----------|-------------|---------|--------------------------------------|-----------|-------------|-----------|-------------|---------|--------------------------|---------|-------------|-----------|
| | | 2020 | PCI Adj | 2021 | PDO Adj | 2021 | | 2020 | PCI Adj | 2021 | PDO Adj | 2021 | | 2020 | PCI Adj | 2021 | PDO Adj | 2021 | |
| | | Fuel Ratio | Fuel | Fuel Ratio | Fuel | Fuel Ratio | 2021 | Fuel Ratio | Fuel | Fuel Ratio | Fuel | Fuel Ratio | 2021 | Fuel Ratio | Fuel | Fuel Ratio | Fuel | Fuel Ratio | 2021 |
| | | (excl. PDO) | Ratio | (excl. PDO) | Ratio | (incl. PDO) | Fuel Rate | (excl. PDO) | Ratio | (excl. PDO) | Ratio | (incl. PDO) | Fuel Rate | (excl. PDO) | Ratio | (excl. PDO) | Ratio | (incl. PDO) | Fuel Rate |
| | | (%) | (%) | (%) | (%) | (%) | (\$/GJ) | (%) | (%) | (%) | (%) | (%) | (\$/GJ) | (%) | (%) | (%) | (%) | (%) | (\$/GJ) |
| | | (a) | (b) | (c) = (a+b) | (d) | (e) = (c+d) | (f) | (g) | (h) | (i) = (g+h) | (j) | (k) = (i+j) | (I) | (m) | (n) | (o) = (m+n) | (p) | (q) = (o+p) | (r) |
| 13 | April | 1.082 | 0.018 | 1.100 | 0.054 | 1.155 | 0.185 | 0.797 | 0.014 | 0.810 | - | 0.810 | 0.175 | 0.919 | 0.016 | 0.934 | 0.024 | 0.958 | 0.179 |
| | May | 1.017 | 0.017 | 1.034 | 0.038 | 1.072 | 0.183 | 0.797 | 0.014 | 0.810 | - | 0.810 | 0.175 | 0.919 | 0.016 | 0.934 | 0.024 | 0.958 | 0.179 |
| 15 | June | 1.012 | 0.017 | 1.029 | 0.037 | 1.067 | 0.183 | 0.797 | 0.014 | 0.810 | - | 0.810 | 0.175 | 0.919 | 0.016 | 0.934 | 0.024 | 0.958 | 0.179 |
| 16 | July | 1.012 | 0.017 | 1.029 | 0.036 | 1.065 | 0.183 | 0.797 | 0.014 | 0.810 | - | 0.810 | 0.175 | 0.919 | 0.016 | 0.934 | 0.024 | 0.958 | 0.179 |
| 17 | August | 1.010 | 0.017 | 1.027 | 0.038 | 1.065 | 0.183 | 0.797 | 0.014 | 0.810 | - | 0.810 | 0.175 | 0.919 | 0.016 | 0.934 | 0.024 | 0.958 | 0.179 |
| 18 | September | 1.006 | 0.017 | 1.023 | 0.037 | 1.061 | 0.182 | 0.797 | 0.014 | 0.810 | - | 0.810 | 0.175 | 0.919 | 0.016 | 0.934 | 0.024 | 0.958 | 0.179 |
| 19 | October | 1.044 | 0.018 | 1.062 | 0.048 | 1.110 | 0.184 | 0.797 | 0.014 | 0.810 | - | 0.810 | 0.175 | 0.919 | 0.016 | 0.934 | 0.024 | 0.958 | 0.179 |
| 20 | November | 1.047 | 0.018 | 1.064 | 0.025 | 1.090 | 0.183 | 0.797 | 0.014 | 0.810 | - | 0.810 | 0.175 | 0.797 | 0.014 | 0.810 | - | 0.810 | 0.175 |
| 21 | December | 1.053 | 0.018 | 1.071 | 0.019 | 1.090 | 0.183 | 0.797 | 0.014 | 0.810 | - | 0.810 | 0.175 | 0.797 | 0.014 | 0.810 | - | 0.810 | 0.175 |
| | January | 1.067 | 0.018 | 1.085 | 0.020 | 1.105 | 0.184 | 0.797 | 0.014 | 0.810 | - | 0.810 | 0.175 | 0.797 | 0.014 | 0.810 | - | 0.810 | 0.175 |
| | February | 1.058 | 0.018 | 1.076 | 0.021 | 1.097 | 0.184 | 0.797 | 0.014 | 0.810 | - | 0.810 | 0.175 | 0.797 | 0.014 | 0.810 | - | 0.810 | 0.175 |
| | March | 1.065 | 0.018 | 1.083 | 0.029 | 1.112 | 0.184 | 0.797 | 0.014 | 0.810 | - | 0.810 | 0.175 | 0.797 | 0.014 | 0.810 | - | 0.810 | 0.175 |

Filed: 2020-10-06 EB-2020-0095 Page 231 of 273

Filed: 2020-10-06 EB-2020-0095 Exhibit D Tab 2 Rate Order Working Papers Schedule 7 Page 3 of 6

UNION RATE ZONES

Continuity of M13, M16, M17 Monthly Transportation Fuel Ratios and Rates including Parkway Delivery Obligation (PDO) Pass-through Firm or Interruptible Transportation Commodity Effective January 1, 2021

| | | | M | 13 | | | | | M1 | 13 | | |
|-----------------|-------------|---------|--------------|-------------|-------------|-----------|-------------|------------|----------------|------------|--------------|-----------|
| | | | Delivery Com | modity Char | ge | | | Authorized | overrun - Deli | ivery Comm | odity Charge | |
| | 2020 | PCI Adj | 2021 | PDO Adj | 2021 | | 2020 | PCI Adj | 2021 | PDO Adj | 2021 | |
| | Fuel Ratio | Fuel | Fuel Ratio | Fuel | Fuel Ratio | 2021 | Fuel Ratio | Fuel | Fuel Ratio | Fuel | Fuel Ratio | 2021 |
| Line | (excl. PDO) | Ratio | (excl. PDO) | Ratio | (incl. PDO) | Fuel Rate | (excl. PDO) | Ratio | (excl. PDO) | Ratio | (incl. PDO) | Fuel Rate |
| No. Particulars | (%) | (%) | (%) | (%) | (%) | (\$/GJ) | (%) | (%) | (%) | (%) | (%) | (\$/GJ) |
| | (a) | (b) | (c) = (a+b) | (d) | (e) = (c+d) | (f) | (g) | (h) | (i) = (g+h) | (j) | (k) = (i+j) | (I) |
| 1 | 0.162 | 0.003 | 0.165 | - | 0.165 | 0.005 | 0.162 | 0.003 | 0.165 | - | 0.165 | 0.125 |

| | | | Ν | 116 | | | | | N | 116 | | |
|--------------|-------------------|----------------|-------------|----------------|----------------|----------------|----------------|----------------|-------------|----------------|----------------|----------------|
| | | | Fuel Charg | es to Dawn | | | | | Fuel Char | ges to Pool | | |
| | 2020 | PCI Adj | 2021 | PDO Adj | 2021 | | 2020 | PCI Adj | 2021 | PDO Adj | 2021 | |
| | Fuel Ratio | Fuel | Fuel Ratio | Fuel | Fuel Ratio | 2021 | Fuel Ratio | Fuel | Fuel Ratio | Fuel | Fuel Ratio | 2021 |
| | (excl. PDO) Ratio | | (excl. PDO) | Ratio | (incl. PDO) | Fuel Rate | (excl. PDO) | Ratio | (excl. PDO) | Ratio | (incl. PDO) | Fuel Rate |
| | (%) (%) | | (%) | (%) | (%) | (\$/GJ) | (%) | (%) | (%) | (%) | (%) | (\$/GJ) |
| | (a) (b) | | (c) = (a+b) | (d) | (e) = (c+d) | (f) | (g) | (h) | (i) = (g+h) | (j) | (k) = (i+j) | (I) |
| East West | 0.162 0.162 | 0.003 0.003 | | 0.000 0.000 | 0.165 0.165 | 0.005 0.005 | 0.162 0.460 | 0.003 0.008 | | 0.027 0.000 | 0.192 0.468 | 0.006 0.015 |

| | | | N | 116 | | | | | N | 116 | | |
|------|-------------|---------|---------------|--------------------|-------------|-----------|-------------|---------|-----------------|-------------|-------------|-----------|
| | | Authori | zed overrun - | Fuel Charge | s to Dawn | | | Autho | rized Overrun · | Fuel Charge | es to Pool | |
| | 2020 | PCI Adj | 2021 | PDO Adj | 2021 | | 2020 | PCI Adj | 2021 | PDO Adj | 2021 | |
| | Fuel Ratio | Fuel | Fuel Ratio | Fuel | Fuel Ratio | 2021 | Fuel Ratio | Fuel | Fuel Ratio | Fuel | Fuel Ratio | 2021 |
| | (excl. PDO) | Ratio | (excl. PDO) | Ratio | (incl. PDO) | Fuel Rate | (excl. PDO) | Ratio | (excl. PDO) | Ratio | (incl. PDO) | Fuel Rate |
| | (%) | (%) | (%) | (%) | (%) | (\$/GJ) | (%) | (%) | (%) | (%) | (%) | (\$/GJ) |
| | (a) | (b) | (c) = (a+b) | (d) | (e) = (c+d) | (f) | (g) | (h) | (i) = (g+h) | (j) | (k) = (i+j) | (I) |
| East | 0.162 | 0.003 | 0.165 | 0.000 | 0.165 | 0.068 | 0.162 | 0.003 | 3 0.165 | 0.027 | 0.192 | 0.032 |
| West | 0.162 | 0.003 | 0.165 | 0.000 | 0.165 | 0.125 | 0.460 | 0.008 | 3 0.468 | 0.000 | 0.468 | 0.098 |

4 5

| | | | Μ | 117 | | | | | Μ | 17 | | | | | М | 117 | | |
|----------|-------------|---------|----------------|--------------|-------------|--------------|-------------|--------------|-----------------|---------------|---------------|--------------|-------------|-------------|----------------|---------------|---------------|-----------|
| | | Fue | l Charges - Da | wn to Delive | ry Area | | | Fuel Cha | rges - Kirkwall | to Delivery A | Area or Dawn | | | Fuel Char | ges - Parkway | to Delivery A | Area or Dawn | |
| | 2020 | PCI Adj | 2021 | PDO Adj | 2021 | | 2020 | PCI Adj | 2021 | PDO Adj | 2021 | | 2020 | PCI Adj | 2021 | PDO Adj | 2021 | |
| | Fuel Ratio | Fuel | Fuel Ratio | Fuel | Fuel Ratio | 2021 | Fuel Ratio | Fuel | Fuel Ratio | Fuel | Fuel Ratio | 2021 | Fuel Ratio | Fuel | Fuel Ratio | Fuel | Fuel Ratio | 2021 |
| | (excl. PDO) | Ratio | (excl. PDO) | Ratio | (incl. PDO) | Fuel Rate | (excl. PDO) | Ratio | (excl. PDO) | Ratio | (incl. PDO) | Fuel Rate | (excl. PDO) | Ratio | (excl. PDO) | Ratio | (incl. PDO) | Fuel Rate |
| | (%) | (%) | (%) | (%) | (%) | (I) | (%) | (%) | (%) | (%) | (%) | (I) | (%) | (%) | (%) | (%) | (%) | (\$/GJ) |
| | (a) | (b) | (c) = (a+b) | (d) | (e) = (c+d) | (f) | (g) | (h) | (i) = (g+h) | (j) | (k) = (i+j) | (I) | (m) | (n) | (o) = (m+n) | (p) | (q) = (o+p) | (r) |
| 6 Summe | 0.328 | 0.006 | 0.334 | -0.001 | 0.333 | 0.011 | 0.162 | 0.003 | 0.165 | 0.000 | 0.165 | 0.005 | 0.284 | 0.005 | 0.289 | 0.024 | 0.312 | 0.010 |
| 7 Winter | 0.771 | 0.013 | 0.784 | 0.012 | 0.795 | 0.025 | 0.162 | 0.003 | 0.165 | 0.000 | 0.165 | 0.005 | 0.162 | 0.003 | 0.165 | 0.000 | 0.165 | 0.005 |
| | | | Μ | 117 | | | | | Μ | 17 | | | | | Μ | 117 | | |
| | | Author | ized overrun - | Dawn to Deli | very Area | | A | Authorized C | Dverrun - Kirkw | all to Delive | ry Area or Da | wn | A | uthorized O | verrun - Parkw | ay to Delive | ry Area or Da | wn |
| | 2020 | PCI Adj | 2021 | PDO Adj | 2021 | | 2020 | PCI Adj | 2021 | PDO Adj | 2021 | | 2020 | PCI Adj | 2021 | PDO Adj | 2021 | |
| | Fuel Ratio | Fuel | Fuel Ratio | Fuel | Fuel Ratio | 2021 | Fuel Ratio | Fuel | Fuel Ratio | Fuel | Fuel Ratio | 2021 | Fuel Ratio | Fuel | Fuel Ratio | Fuel | Fuel Ratio | 2021 |
| | (excl. PDO) | Ratio | (excl. PDO) | Ratio | (incl. PDO) | Fuel Rate | (excl. PDO) | Ratio | (excl. PDO) | Ratio | (incl. PDO) | Fuel Rate | (excl. PDO) | Ratio | (excl. PDO) | Ratio | (incl. PDO) | Fuel Rate |
| | (%) | (%) | (%) | (%) | (%) | 021Euel Rate | (%) | (%) | (%) | (%) | (%) | 021Euel Rate | (%) | (%) | (%) | (%) | (%) | (\$/GJ) |
| | (a) | (b) | (c) = (a+b) | (d) | (e) = (c+d) | (f) | (g) | (h) | (i) = (g+h) | (j) | (k) = (i+j) | (I) | (m) | (n) | (o) = (m+n) | (p) | (q) = (o+p) | (r) |
| 8 Summe | r 0.963 | 0.016 | 0.979 | (0.001) | 0.978 | 0.179 | 0.797 | 0.014 | 0.810 | 0.000 | 0.810 | 0.116 | 0.919 | 0.016 | 0.934 | 0.024 | 0.958 | 0.121 |
| 9 Winter | 1.405 | 0.024 | 1.429 | 0.012 | 1.441 | 0.194 | 0.797 | 0.014 | 0.810 | 0.000 | 0.810 | 0.116 | 0.797 | 0.014 | 0.810 | 0.000 | 0.810 | 0.116 |

Filed: 2020-10-06 EB-2020-0095 Exhibit D Tab 2 Rate Order Working Papers Schedule 7 Page 4 of 6

UNION RATE ZONES Continuity of C1 Monthly Transportation Fuel Ratios and Rates including Parkway Delivery Obligation (PDO) Pass-through Firm or Interruptible Transportation Commodity

Effective January 1, 2021

| | | | (| C1 | | | | | (| C1 | | | | | (| C1 | | |
|-----------------|-------------|---------|-------------|-----------|-------------|-----------|-------------|---------|-------------|------------|-------------|-----------|-------------|---------|-------------|-----------|-------------|-----------|
| | | | St. Cla | ir / Dawn | | | | | Ojibwa | y / Dawn | | | | | Bluewat | er / Dawn | | |
| | 2020 | PCI Adj | 2021 | PDO Adj | 2021 | | 2020 | PCI Adj | 2021 | PDO Adj | 2021 | | 2020 | PCI Adj | 2021 | PDO Adj | 2021 | |
| | Fuel Ratio | Fuel | Fuel Ratio | Fuel | Fuel Ratio | 2021 | Fuel Ratio | Fuel | Fuel Ratio | Fuel | Fuel Ratio | 2021 | Fuel Ratio | Fuel | Fuel Ratio | Fuel | Fuel Ratio | 2021 |
| Line | (excl. PDO) | Ratio | (excl. PDO) | Ratio | (incl. PDO) | Fuel Rate | (excl. PDO) | Ratio | (excl. PDO) | Ratio | (incl. PDO) | Fuel Rate | (excl. PDO) | Ratio | (excl. PDO) | Ratio | (incl. PDO) | Fuel Rate |
| No. Particulars | (%) | (%) | (%) | (%) | (%) | (\$/GJ) | (%) | (%) | (%) | (%) | (%) | (\$/GJ) | (%) | (%) | (%) | (%) | (%) | (\$/GJ) |
| | (a) | (b) | (c) = (a+b) | (d) | (e) = (c+d) | (f) | (g) | (h) | (i) = (g+h) | (j) | (k) = (i+j) | (I) | (m) | (n) | (o) = (m+n) | (p) | (q) = (o+p) | (r) |
| 1 Summer | 0.213 | 0.004 | 0.216 | 0.000 | 0.216 | 0.007 | 0.460 | 0.008 | 0.468 | 0.000 | 0.468 | 0.015 | 0.213 | 0.004 | 0.216 | 0.000 | 0.216 | 0.007 |
| 2 Winter | 0.274 | 0.005 | 0.278 | 0.000 | 0.278 | | 0.312 | 0.005 | | 0.000 | 0.317 | 0.010 | 0.274 | 0.005 | | 0.000 | 0.278 | 0.009 |
| | | | (| C1 | | | | | (| C1 | | | | | | | | |
| | | | Dawn to I | Dawn-TCPL | | | | | Dawn to D | awn-Vector | | | | | | | | |
| | 2020 | PCI Adj | 2021 | PDO Adj | 2021 | | 2020 | PCI Adj | 2021 | PDO Adj | 2021 | | | | | | | |
| | Fuel Ratio | Fuel | Fuel Ratio | Fuel | Fuel Ratio | 2021 | Fuel Ratio | Fuel | Fuel Ratio | Fuel | Fuel Ratio | 2021 | | | | | | |
| | (excl. PDO) | Ratio | (excl. PDO) | Ratio | (incl. PDO) | Fuel Rate | (excl. PDO) | Ratio | (excl. PDO) | Ratio | (incl. PDO) | Fuel Rate | | | | | | |
| | (%) | (%) | (%) | (%) | (%) | (\$/GJ) | (%) | (%) | (%) | (%) | (%) | (\$/GJ) | | | | | | |
| | (a) | (b) | (c) = (a+b) | (d) | (e) = (c+d) | (f) | (g) | (h) | (i) = (g+h) | (j) | (k) = (i+j) | (I) | | | | | | |
| 3 Summer | 0.162 | 0.003 | 0.165 | 0.000 | 0.165 | 0.005 | 0.349 | 0.006 | 0.355 | 0.000 | 0.355 | 0.011 | | | | | | |
| 4 Winter | 0.361 | 0.006 | 0.368 | 0.000 | 0.368 | 0.012 | 0.162 | 0.003 | 0.165 | 0.000 | 0.165 | 0.005 | | | | | | |

| | | | | (| C1 | | | | | (| C1 | | | | | (| C1 | | |
|---|--------|-------------|---------|-------------|-------------|-------------|-----------|-------------|---------|-------------|-----------|-------------|-----------|-------------|---------|-------------|---------|-------------|-----------|
| | | | | Parkway | to Kirkwall | | | | | Parkway | / to Dawn | | | | | Kirkwall | to Dawn | | |
| | | 2020 | PCI Adj | 2021 | PDO Adj | 2021 | | 2020 | PCI Adj | 2021 | PDO Adj | 2021 | | 2020 | PCI Adj | 2021 | PDO Adj | 2021 | |
| | | Fuel Ratio | Fuel | Fuel Ratio | Fuel | Fuel Ratio | 2021 | Fuel Ratio | Fuel | Fuel Ratio | Fuel | Fuel Ratio | 2021 | Fuel Ratio | Fuel | Fuel Ratio | Fuel | Fuel Ratio | 2021 |
| | | (excl. PDO) | Ratio | (excl. PDO) | Ratio | (incl. PDO) | Fuel Rate | (excl. PDO) | Ratio | (excl. PDO) | Ratio | (incl. PDO) | Fuel Rate | (excl. PDO) | Ratio | (excl. PDO) | Ratio | (incl. PDO) | Fuel Rate |
| | | (%) | (%) | (%) | (%) | (%) | (\$/GJ) | (%) | (%) | (%) | (%) | (%) | (\$/GJ) | (%) | (%) | (%) | (%) | (%) | (\$/GJ) |
| | | (a) | (b) | (c) = (a+b) | (d) | (e) = (c+d) | (f) | (g) | (h) | (i) = (g+h) | (j) | (k) = (i+j) | (I) | (m) | (n) | (o) = (m+n) | (p) | (q) = (o+p) | (r) |
| | Summer | 0.284 | 0.005 | | 0.024 | 0.312 | 0.010 | 0.284 | 0.005 | | 0.024 | 0.312 | 0.010 | 0.162 | 0.003 | | 0.000 | 0.165 | 0.005 |
| 6 | Winter | 0.162 | 0.003 | .165 | 0.000 | 0.165 | 0.005 | 0.162 | 0.003 | 0.165 | 0.000 | 0.165 | 0.005 | 0.162 | 0.003 | .165 | 0.000 | 0.165 | 0.005 |

| | | | (| C1 | | | | | (| C1 | | | | | (| C1 | | |
|----------------------|----------------|----------------|-------------|-----------------|----------------|----------------|----------------|----------------|----------------|----------------|----------------|----------------|----------------|----------------|-------------|----------------|-------------|----------------|
| | | | Dawn te | o Kirkwall | | | | | Dawn to Pa | rkway (TCPL | .) | | | | Kirkwall t | o Parkway | | |
| | 2020 | PCI Adj | 2021 | PDO Adj | 2021 | | 2020 | PCI Adj | 2021 | PDO Adj | 2021 | | 2020 | PCI Adj | 2021 | PDO Adj | 2021 | |
| | Fuel Ratio | Fuel | Fuel Ratio | Fuel | Fuel Ratio | 2021 | Fuel Ratio | Fuel | Fuel Ratio | Fuel | Fuel Ratio | 2021 | Fuel Ratio | Fuel | Fuel Ratio | Fuel | Fuel Ratio | 2021 |
| | (excl. PDO) | Ratio | (excl. PDO) | Ratio | (incl. PDO) | Fuel Rate | (excl. PDO) | Ratio | (excl. PDO) | Ratio | (incl. PDO) | Fuel Rate | (excl. PDO) | Ratio | (excl. PDO) | Ratio | (incl. PDO) | Fuel Rate |
| | (%) | (%) | (%) | (%) | (%) | (\$/GJ) | (%) | (%) | (%) | (%) | (%) | (\$/GJ) | (%) | (%) | (%) | (%) | (%) | (\$/GJ) |
| | (a) | (b) | (c) = (a+b) | (d) | (e) = (c+d) | (f) | (g) | (h) | (i) = (g+h) | (j) | (k) = (i+j) | (I) | (m) | (n) | (o) = (m+n) | (p) | (q) = (o+p) | (r) |
| 7 Summer 8 Winter | 0.328 0.771 | 0.006 0.013 | | -0.001 0.012 | 0.333 0.795 | 0.011 0.025 | 0.557 1.032 | 0.009 0.018 | 0.567 1.049 | 0.040 0.035 | 0.607 1.084 | 0.019 0.034 | 0.391 0.423 | 0.007 0.007 | | 0.041 0.023 | | 0.014 0.014 |

Filed: 2020-10-06 EB-2020-0095 Exhibit D Tab 2 Rate Order Working Papers Schedule 7 Page 5 of 6

UNION RATE ZONES Continuity of C1 Monthly Transportation Authorized Overrun Fuel Ratios and Rates including Parkway Delivery Obligation (PDO) Pass-through Firm or Interruptible Transportation Commodity

0.012

Effective January 1, 2021

| | | | (| C1 | | | | | (| C1 | | | | | (| C1 | | |
|-----------------|-------------|---------|----------------|----------------|-------------|-----------|-------------|---------|-----------------|----------------|-------------|-----------|-------------|---------|----------------|--------------|-------------|-----------|
| | | Auth | norized Overru | ın - St. Clair | / Dawn | | | Aut | horized Overru | ın - Ojibway i | / Dawn | | | Auth | norized Overru | n - Bluewate | r / Dawn | |
| | 2020 | PCI Adj | 2021 | PDO Adj | 2021 | | 2020 | PCI Adj | 2021 | PDO Adj | 2021 | | 2020 | PCI Adj | 2021 | PDO Adj | 2021 | |
| | Fuel Ratio | Fuel | Fuel Ratio | Fuel | Fuel Ratio | 2021 | Fuel Ratio | Fuel | Fuel Ratio | Fuel | Fuel Ratio | 2021 | Fuel Ratio | Fuel | Fuel Ratio | Fuel | Fuel Ratio | 2021 |
| Line | (excl. PDO) | Ratio | (excl. PDO) | Ratio | (incl. PDO) | Fuel Rate | (excl. PDO) | Ratio | (excl. PDO) | Ratio | (incl. PDO) | Fuel Rate | (excl. PDO) | Ratio | (excl. PDO) | Ratio | (incl. PDO) | Fuel Rate |
| No. Particulars | (%) | (%) | (%) | (%) | (%) | (\$/GJ) | (%) | (%) | (%) | (%) | (%) | (\$/GJ) | (%) | (%) | (%) | (%) | (%) | (\$/GJ) |
| | (a) | (b) | (c) = (a+b) | (d) | (e) = (c+d) | (f) | (g) | (h) | (i) = (g+h) | (j) | (k) = (i+j) | (I) | (m) | (n) | (o) = (m+n) | (p) | (q) = (o+p) | (r) |
| 1 Summer | 0.213 | 0.004 | 0.216 | 0.000 | 0.216 | 0.090 | 0.460 | 0.008 | 0.468 | 0.000 | 0.468 | 0.098 | 0.213 | 0.004 | 0.216 | 0.000 | 0.216 | 0.090 |
| 2 Winter | 0.274 | 0.005 | 0.278 | 0.000 | 0.278 | 0.092 | 0.312 | 0.005 | 0.317 | 0.000 | 0.317 | 0.093 | 0.274 | 0.005 | 0.278 | 0.000 | 0.278 | 0.092 |
| | | | (| C1 | | | | | (| C1 | | | | | | | | |
| | | Author | ized Overrun | - Dawn to Da | awn-TCPL | | | Autho | rized Overrun · | - Dawn to Da | wn-Vector | | | | | | | |
| | 2020 | PCI Adj | 2021 | PDO Adj | 2021 | | 2020 | PCI Adj | 2021 | PDO Adj | 2021 | | | | | | | |
| | Fuel Ratio | Fuel | Fuel Ratio | Fuel | Fuel Ratio | 2021 | Fuel Ratio | Fuel | Fuel Ratio | Fuel | Fuel Ratio | 2021 | | | | | | |
| | (excl. PDO) | Ratio | (excl. PDO) | Ratio | (incl. PDO) | Fuel Rate | (excl. PDO) | Ratio | (excl. PDO) | Ratio | (incl. PDO) | Fuel Rate | | | | | | |
| | (%) | (%) | (%) | (%) | (%) | (\$/GJ) | (%) | (%) | (%) | (%) | (%) | (\$/GJ) | | | | | | |
| | (a) | (b) | (c) = (a+b) | (d) | (e) = (c+d) | (f) | (g) | (h) | (i) = (g+h) | (j) | (k) = (i+j) | (I) | | | | | | |
| 3 Summer | 0.162 | 0.003 | 0.165 | 0.000 | 0.165 | 0.005 | 0.349 | 0.006 | 0.355 | 0.000 | 0.355 | 0.011 | | | | | | |

3 Summer 4 Winter

0.006

0.368

0.000

0.368

0.361

| | | C1 | | | | | C1 | | | | C1 | | | | | | | |
|----------|-------------|---------|----------------|----------------|-------------|-----------|--------------------------------------|---------|-------------|---------|---------------------------------------|-----------|-------------|---------|-------------|---------|-------------|-----------|
| | | Autho | orized Overrun | n - Parkway te | o Kirkwall | | Authorized Overrun - Parkway to Dawn | | | | Authorized Overrun - Kirkwall to Dawn | | | | | | | |
| | 2020 | PCI Adj | 2021 | PDO Adj | 2021 | | 2020 | PCI Adj | 2021 | PDO Adj | 2021 | | 2020 | PCI Adj | 2021 | PDO Adj | 2021 | |
| | Fuel Ratio | Fuel | Fuel Ratio | Fuel | Fuel Ratio | 2021 | Fuel Ratio | Fuel | Fuel Ratio | Fuel | Fuel Ratio | 2021 | Fuel Ratio | Fuel | Fuel Ratio | Fuel | Fuel Ratio | 2021 |
| | (excl. PDO) | Ratio | (excl. PDO) | Ratio | (incl. PDO) | Fuel Rate | (excl. PDO) | Ratio | (excl. PDO) | Ratio | (incl. PDO) | Fuel Rate | (excl. PDO) | Ratio | (excl. PDO) | Ratio | (incl. PDO) | Fuel Rate |
| | (%) | (%) | (%) | (%) | (%) | (\$/GJ) | (%) | (%) | (%) | (%) | (%) | (\$/GJ) | (%) | (%) | (%) | (%) | (%) | (\$/GJ) |
| | (a) | (b) | (c) = (a+b) | (d) | (e) = (c+d) | (f) | (g) | (h) | (i) = (g+h) | (j) | (k) = (i+j) | (I) | (m) | (n) | (o) = (m+n) | (p) | (q) = (o+p) | (r) |
| 5 Summer | 0.919 | 0.016 | | | | 0.151 | 0.919 | 0.016 | | 0.024 | 0.958 | 0.151 | 0.797 | 0.014 | | 0.000 | | 0.076 |
| 6 Winter | 0.797 | 0.014 | 4 0.810 | 0.000 | 0.810 | 0.146 | 0.797 | 0.014 | 0.810 | 0.000 | 0.810 | 0.146 | 0.797 | 0.014 | 0.810 | 0.000 | 0.810 | 0.076 |

0.165

0.165

0.000

0.005

0.003

0.162

| | C1 | | | | C1 | | | | C1 | | | | | | | | | |
|----------|-------------|---------|----------------|--------------|-------------|-----------|-------------|---|-------------|---------|-------------|-----------|--|---------|-------------|---------|-------------|-----------|
| | | Auth | norized Overru | ın - Dawn to | Kirkwall | | | Authorized Overrun - Dawn to Parkway (TCPL) | | | | | Authorized Overrun - Kirkwall to Parkway | | | | | |
| | 2020 | PCI Adj | 2021 | PDO Adj | 2021 | | 2020 | PCI Adj | 2021 | PDO Adj | 2021 | | 2020 | PCI Adj | 2021 | PDO Adj | 2021 | |
| | Fuel Ratio | Fuel | Fuel Ratio | Fuel | Fuel Ratio | 2021 | Fuel Ratio | Fuel | Fuel Ratio | Fuel | Fuel Ratio | 2021 | Fuel Ratio | Fuel | Fuel Ratio | Fuel | Fuel Ratio | 2021 |
| | (excl. PDO) | Ratio | (excl. PDO) | Ratio | (incl. PDO) | Fuel Rate | (excl. PDO) | Ratio | (excl. PDO) | Ratio | (incl. PDO) | Fuel Rate | (excl. PDO) | Ratio | (excl. PDO) | Ratio | (incl. PDO) | Fuel Rate |
| | (%) | (%) | (%) | (%) | (%) | (\$/GJ) | (%) | (%) | (%) | (%) | (%) | (\$/GJ) | (%) | (%) | (%) | (%) | (%) | (\$/GJ) |
| | (a) | (b) | (c) = (a+b) | (d) | (e) = (c+d) | (f) | (g) | (h) | (i) = (g+h) | (j) | (k) = (i+j) | (I) | (m) | (n) | (o) = (m+n) | (p) | (q) = (o+p) | (r) |
| 7 Summer | 0.963 | 0.016 | 0.979 | -0.001 | 0.978 | 0.133 | 1.192 | 0.020 | 1.212 | 0.040 | 1.253 | 0.160 | 1.026 | 0.017 | 7 1.043 | 0.041 | 1.085 | 0.053 |
| 8 Winter | 1.405 | 0.024 | 1.429 | 0.012 | 1.441 | 0.148 | 1.667 | 0.028 | 1.695 | 0.035 | 1.730 | 0.175 | 1.058 | 0.018 | 3 1.076 | 0.023 | 1.099 | 0.053 |

Filed: 2020-10-06 EB-2020-0095 Exhibit D Tab 2 Rate Order Working Papers Schedule 7 Page 6 of 6

Filed: 2020-10-06 EB-2020-0095 Exhibit D Tab 2 Rate Order Working Papers Schedule 8 Page 1 of 6

UNION RATE ZONES Union North Calculation of Supplemental Service Charges Commissioning and Decommissioning Rates Effective January 1, 2021

| Line No. | Particulars | Union North West | Union North East |
|-------------|---|-------------------------|-------------------------|
| | | (a) | (b) |
| | Rate 20 - At 50% Load Factor | | |
| | Delivery (cents / m ³) | | |
| 1 | Monthly Demand (1) | 33.3824 | 33.3824 |
| 2 | Line 1 x 12 months | 400.5888 | 400.5888 |
| 3 | Line 2 / 365 days | 1.0975 | 1.0975 |
| 4 | Line 3 @ 50% Load Factor | 2.1950 | 2.1950 |
| 5 | Delivery Commodity Charge (1) | 0.7216 | 0.7216 |
| 6 | Total Delivery Commissioning and Decommissioning | 2.9166 | 2.9166 |
| _ | Gas Supply (cents / m ³) | | |
| 7 | Monthly Demand (1) | 48.0957 | 39.8807 |
| 8 | Gas Supply Demand - Price Adjustment (1) | - | - |
| 9 | (Line 7 + Line 8) x 12 months | 577.1484 | 478.5684 |
| 10 | Line 9 / 365 days | 1.5812 | 1.3111 |
| 11 | Line 10 @ 50% Load Factor | 3.1625 | 2.6223 |
| 12 | Commodity Transportation 1 (1) | 2.9336 | 1.2985 |
| 13 | Commodity Transportation 1 - Price Adjustment (1) | 0.1853 | (0.9445) |
| 14 | (Line 12 + Line 13) x (4/5) | 2.4951 | 0.2832 |
| 15 | Commodity Transportation 2 (1) | | - |
| 16 | Line 15 * (1/5) | - | - |
| | Total Commodity Transportation | | |
| 17 | Charge for Commissioning and Decommissioning Rate | 5.6576 | 2.9055 |
| | Rate 100 - At 70% Load Factor | | |
| | Delivery (cents / m ³) | | |
| 18 | Monthly Demand (2) | 18.9922 | 18.9922 |
| 19 | Line 18 x 12 months | 227.9064 | 227.9064 |
| 20 | Line 19 / 365 days | 0.6244 | 0.6244 |
| 21 | Line 20 @ 70% Load Factor | 0.8920 | 0.8920 |
| 22 | Commodity Charge (2) | 0.2725 | 0.2725 |
| 23 | Total Delivery Commissioning and Decommissioning | 1.1645 | 1.1645 |
| ~ . | Gas Supply (cents / m³) | | |
| 24 | Monthly Demand (2) | 91.3252 | 125.8575 |
| 25 | Line 24 x 12 months | 1,095.9024 | 1,510.2900 |
| 26 27 | Line 25 / 365 days Line 26 @ 70% Load Factor | <u>3.0025</u> 4.2892 | <u>4.1378</u> 5.9111 |
| | | | |
| 28 | Commodity Transportation 1 (2) | 5.1203 | 7.1938 |
| 29 | Line 28 * (3/7) | 2.1944 | 3.0831 |
| 30 | Commodity Transportation 2 (2) | <u> </u> | |
| 31 | Line 30 * (4/7) | | |
| | Total Commodity Transportation | | |
| 32 | Charge for Commissioning and Decommissioning Rate | 6.4837 | 8.9942 |

Notes: (1) Appendix A, p. 3. (2) Appendix A, p. 4.

Filed: 2020-10-06 EB-2020-0095 Exhibit D Tab 2 Rate Order Working Papers Schedule 8 Page 2 of 6

UNION RATE ZONES Union South Calculation of Supplemental Service Charges Effective January 1, 2021

| Line | | | | |
|----------|--|-------------------|------------------------|------------|
| No. | Particulars | | cents / m ³ | \$ / GJ |
| | | | (a) | (b) |
| | Gas Supply Admin Charge | | | |
| 1 | EB-2019-0194 Gas Supply Administration Costs (\$000's) (1) | 6,887 | | |
| 2 | Price Cap Index 1.7% (\$000's) | 118 | | |
| 3 | 2021 Capital Pass-Throughs (\$000's) (2) | 2 | | |
| 4 | EB-2020-0095 Gas Supply Administration Costs (\$000's) | 7,008 | | |
| 5 | 2013 Approved Sales Volumes (10^3 m^3) (3) | 3,533,863 | | |
| 6 | Gas Supply Admin Charge Unit Rate (line 4 / line 5) | 5,555,665 | 0.1983 | |
| | | - | | |
| _ | Minimum Annual Gas Supply Commodity Charge - Rate M4, Rate M5A | | | |
| 7 | Compressor Fuel | | - | |
| 8 | Transportation Tolls | | - | |
| 9 | Administration Charge | _ | 0.1983 | |
| 10 | Minimum annual gas supply commodity charge | | 0.1983 | 0.050 |
| | | _ | | |
| | Gas Supply Commodity Charges | | | |
| 11 | Commodity Cost of Gas | | 12.4046 | |
| 12 | FT Transportation Commodity | | - | |
| 13 | FT Fuel | | - | |
| 14 | Total Gas Supply Commodity Charge | | 12.4046 | 3.158 |
| | Firm Gas Supply Service Monthly Demand Charge | | | |
| 15 | FT Demand Charge | - | 177.7852 | 45.261 |
| | Firm Backstop Gas: | | | |
| | Demand: | | | |
| 16 | Monthly space charge | 0.0471 | | |
| 17 | Units required (4) | 43 | | |
| 18 | Number of months | 43 12 | 24.3222 (a) | |
| 10 | | 12 | 24.3222 (a) | |
| 10 | Inventory carrying costs: Sales WACOG | 10 2205 | | |
| 19 20 | Overrun storage withdrawal | 12.3205 0.3732 | | |
| 20 21 | Overfull storage withdrawai | 12.6937 | | |
| | Unite required (m3) | | | |
| 22 | Units required (m ³) | 43 | 44 E044 (b) | |
| 23 | Pre-tax return (%) | 8.170% | <u>44.5941</u> (b) | L \ |
| 24 | Annual demand charge | | 68.9163 (a) + (| D) |
| 25 | Number of months | - | 12 | 1 100 |
| 26 | Monthly demand charge | - | 5.7430 | 1.462 |
| | Commodity: | | | |
| 27 | Sales WACOG | | 12.3205 | |
| 28 | Overrun storage withdrawal | | 0.3732 | |
| | | | 1.5546 | |
| 29 | Rate T1 - Overrun transportation | | | |
| | Rate T1 - Overrun transportation Rate T1 - Facility Carbon charge Commodity charge | _ | 0.0088 | 3.630 |

Notes:

(1) EB-2019-0194, Exhibit D, Tab 2, Rate Order, Working Papers, Schedule 8, p. 2, line 4.

(2) EB-2020-0095, Exhibit D, Tab 2, Rate Order, Working Papers, Schedule 14, p. 1, column (c), line 24.

(3) EB-2011-0210, Rate Order, Working Papers, Schedule 14, column (a).

(4) Each unit of added delivery requires 43 m³ of additional inventory.

Filed: 2020-10-06 EB-2020-0095 Exhibit D Tab 2 Rate Order Working Papers Schedule 8 Page 3 of 6

UNION RATE ZONES Union South Calculation of Supplemental Service Charges Effective January 1, 2021

| No. Particulars cents / m³ \$ / GJ Reasonable Efforts Backstop Gas: (a) (b) 1 Rate M1 - Block 1 delivery rate 5.6728 2 Rate M1 - Storage rate 0.8018 3 Rate M1 - Facility Carbon charge 0.0088 4 Sales WACOG 12.3205 5 Total 18.8039 6 Sales WACOG 0.1610 8 Space charge (p. 2, line 16 x 12) 0.56566 9 0.1610 0.15300 11 Total (line 9 + p. 2, line 23) / 2 0.5330 11 Total (line 9 + line 10) 13.5801 3.457 12 Supplemental inventory 13.5801 3.457 13 Overrun storage withdrawal 0.3732 0.3732 14 Rate T1 - Facility Carbon charge 0.0008 0.0028 15 Rate M1 - Storage rate 0.8018 1.5546 15 Rate M1 - Storde rate 5.6728 1.3546 16 Total 15.5167 1.5546 | Line | | | |
|---|------|--|------------------------|---------|
| Reasonable Efforts Backstop. Gas: 1 Rate M1 - Block 1 delivery rate 5.6728 2 Rate M1 - Storage rate 0.8018 3 Rate M1 - Facility Carbon charge 0.0098 4 Sales WACOG 12.3205 5 Total 18.8033 4.787 6 Sales WACOG 12.3205 7 Injection commodity 0.1610 8 Space charge (p. 2, line 16 x 12) 0.5656 9 0.5330 1 10 (line 9 x p. 2, line 23) / 2 0.5330 11 Total (line 9 + line 10) 13.5801 3.457 Supplemental linventory 13.5801 13 Overrun storage withdrawal 0.3732 14 Rate T1 - Facility Carbon charge 0.0088 16 Total 15.5167 17 Rate M1 - Storage rate 0.8018 18 Rate M1 - Storage rate 0.0008 19 Rate M1 - Storage rate 0.0008 19 Rate M1 - Storage rate 0.0018 | No. | Particulars | cents / m ³ | \$ / GJ |
| 1 Rate M1 - Block 1 delivery rate 5.6728 2 Rate M1 - Storage rate 0.8018 3 Rate M1 - Facility Carbon charge 0.0088 4 Sales WACOG 12.3205 5 Total 18.8039 4.787 Supplemental Inventory: 18.8039 4.787 6 Sales WACOG 12.3205 7 Injection commodity 0.1610 8 Space charge (p. 2, line 16 x 12) 0.5656 9 13.04771 3.322 Carrying costs (1/2 year) 0.5330 1.1 10 (line 9 x p. 2, line 23) / 2 0.5330 1.35801 11 Total (me 9 + line 10) 13.5801 3.457 12 Supplemental inventory 13.5801 3.457 13 Overrun storage withdrawal 0.3732 1.4 14 Rate T1 - Overrun transportation 1.5546 15 Rate T1 - Facility Carbon charge 0.0088 16 Total 15.5167 17 Rate M1 - Block 1 delivery rate 5.6728 18 Rate M1 - Storage rate 0.8018 <td></td> <td></td> <td>(a)</td> <td>(b)</td> | | | (a) | (b) |
| 2 Rate M1 - Storage rate 0.8018 3 Rate M1 - Facility Carbon charge 0.0088 4 Sales WACOG 12.3205 5 Total 18.8039 4.787 6 Sales WACOG 12.3205 7 Injection commodity 0.1610 8 Space charge (p. 2, line 16 x 12) 0.5656 9 0.0083 0.0071 10 (line 9 x p. 2, line 23) / 2 0.5330 11 Total (line 9 + line 10) 13.5801 3.457 5 Supplemental ansportation 1.5546 3.457 12 Supplemental reventory 13.5801 3.457 13 Overrun storage withdrawal 0.3732 3.457 14 Rate T1 - Overrun transportation 1.5546 5.6728 15 Rate M1 - Biock 1 delivery rate 5.6728 3.0088 16 Total 15.5167 1.316 17 Rate M1 - Bacility Carbon charge 0.0088 0.002 19 Rate M1 - Storage rate 0.8018 0.002 19 Rate M1 - Storage rate 0.8018 | | | | |
| 3 Rate M1 - Facility Carbon charge 0.0088 4 Sales WACOG 12.3205 5 Total 18.8039 4.787 6 Sales WACOG 12.3205 7 Injection commodity 0.1610 8 Space charge (p. 2, line 16 x 12) 0.5656 9 Carrying costs (1/2 year) 0.5656 10 (line 9 x p. 2, line 23) / 2 0.5330 11 Total (line 9 + line 10) 13.5801 3.457 Supplemental Gas Sales: 0.00088 0.03732 14 Rate T1 - Overrun transportation 1.5546 15 Rate T1 - Facility Carbon charge 0.00088 16 Total 15.5167 Failure to Deliver: 17 Rate M1 - Block 1 delivery rate 5.6728 18 Rate M1 - Storage rate 0.8018 19 Rate M1 - Storage rate 0.8018 19 Rate M1 - Block 1 delivery rate 5.6728 18 Rate M1 - Storage rate 0.8018 19 Rate M1 - Storage rate 0.8018 10 Rate M1 - Deliver Charge | 1 | Rate M1 - Block 1 delivery rate | 5.6728 | |
| 4 Sales WACOG 12.3205 5 Total 18.8033 4.787 6 Sales WACOG 12.3205 7 Injection commodity 0.1610 8 Space charge (p. 2, line 16 x 12) 0.5656 9 0 (line 9 x p. 2, line 23) / 2 0.5330 10 (line 9 x p. 2, line 23) / 2 0.5330 3.457 11 Total (line 9 + line 10) 13.5801 3.457 12 Supplemental inventory 13.5801 3.457 13 Overrun storage withdrawal 0.3732 0.3732 14 Rate T1 - Courrun transportation 1.5546 0.0088 15 Rate T1 - Facility Carbon charge 0.0088 0.002 16 Total 15.5167 15.5167 17 Rate M1 - Block 1 delivery rate 5.6728 0.8018 18 Rate M1 - Soirage rate 0.8018 0.002 19 Rate M1 - Soirage rate 0.4088 0.002 19 Rate M1 - Charge 11.6542 2.667 20 Failure to Deliver Charge 0.0088 0.002 </td <td>2</td> <td>Rate M1 - Storage rate</td> <td>0.8018</td> <td></td> | 2 | Rate M1 - Storage rate | 0.8018 | |
| 5 Total 18.8039 4.787 Supplemental Inventory: 12.3205 12.3205 7 Injection commodity 0.1610 8 Space charge (p. 2, line 16 x 12) 0.5656 9 13.0471 3.322 Carrying costs (1/2 year) 0.5330 1 10 (line 9 × p. 2, line 23) / 2 0.5330 1 11 Total (line 9 × p. 2, line 23) / 2 0.5330 1 12 Supplemental Gas Sales: 0.3732 3.457 Supplemental Gas Sales: 0.3732 1 13 Overrun storage withdrawal 0.3732 1 14 Rate T1 - Overrun transportation 1.5546 0.0088 16 Total 15.5167 1 1 17 Rate M1 - Biock 1 delivery rate 5.6728 1 1.316 19 Rate M1 - Soity Carbon charge 0.0088 0.002 1.316 20 Failure to Deliver Adjustment 5.1708 1.316 1.316 21 Failure to Deliver Adjustment | 3 | Rate M1 - Facility Carbon charge | 0.0088 | |
| Supplemental Inventory: 12.3205 6 Sales WACOG 12.3205 7 Injection commodity 0.1610 8 Space charge (p. 2, line 16 x 12) 0.5666 9 13.04711 3.322 10 (line 9 x p. 2, line 23) / 2 0.5330 11 Total (line 9 + line 10) 13.5801 3.457 Supplemental inventory 13.5801 3.457 12 Supplemental inventory 13.5801 3.457 13 Overrun storage withdrawal 0.3732 0.3732 14 Rate T1 - Overrun transportation 1.5546 1.5546 15 Rate T1 - Facility Carbon charge 0.0088 0.002 16 Total 15.5167 1.55167 17 Rate M1 - Block 1 delivery rate 5.6728 1.316 19 Rate M1 - Storage rate 0.0088 0.002 20 Failure to Deliver Adjustment 5.1708 1.316 21 Failure to Deliver Charge 11.6542 2.967 22 Rate M1 - Eacil | 4 | Sales WACOG | 12.3205 | |
| 6 Sales WACOG 12.3205 7 Injection commodity 0.1610 8 Space charge (p. 2, line 16 x 12) 0.5656 9 13.0471 3.322 Carrying costs (1/2 year) 0.5330 1 10 (line 9 x p. 2, line 23) / 2 0.5330 1 11 Total (line 9 + line 10) 13.5801 3.457 2 Supplemental Gas Sales: 13.5801 3.457 12 Supplemental inventory 13.5801 3.457 13 Overrun storage withdrawal 0.3732 1 14 Rate T1 - Overrun transportation 1.5546 1 15 Rate T1 - Overrun transportation 1.5546 1 16 Total 15.5167 1 Failure to Deliver: 17 Rate M1 - Storage rate 0.8018 19 Rate M1 - Storage rate 0.0088 0.002 12 Failure to Deliver Adjustment 5.1708 1.316 11 Failure to Deliver Adjustment 1.6542 | 5 | Total | 18.8039 | 4.787 |
| 6 Sales WACOG 12.3205 7 Injection commodity 0.1610 8 Space charge (p. 2, line 16 x 12) 0.5656 9 13.0471 3.322 Carrying costs (1/2 year) 0.5330 1 10 (line 9 x p. 2, line 23) / 2 0.5330 1 11 Total (line 9 + line 10) 13.5801 3.457 2 Supplemental Gas Sales: 13.5801 3.457 12 Supplemental inventory 13.5801 3.457 13 Overrun storage withdrawal 0.3732 1 14 Rate T1 - Overrun transportation 1.5546 1 15 Rate T1 - Overrun transportation 1.5546 1 16 Total 15.5167 1 Failure to Deliver: 17 Rate M1 - Storage rate 0.8018 19 Rate M1 - Storage rate 0.0088 0.002 12 Failure to Deliver Adjustment 5.1708 1.316 11 Failure to Deliver Adjustment 1.6542 | | Supplemental Inventory: | | |
| 7 Injection commodity 0.1610 8 Space charge (p. 2, line 16 x 12) 0.56566 9 13.0471 3.322 10 (line 9 x p. 2, line 23) / 2 0.5330 11 Total (line 9 + line 10) 13.5801 3.457 Supplemental Gas Sales: 13.0471 3.322 12 Supplemental inventory 13.5801 3.457 13 Overrun storage withdrawal 0.3732 14 14 Rate T1 - Overrun transportation 1.5546 15 15 Rate T1 - Facility Carbon charge 0.0088 0.0028 16 Total 15.5167 15.5167 Parkway Delivery commitment Incentive ("PDCI") 2 Rate M1 - Facility Carbon charge 0.0088 0.002 20 Failure to Deliver Adjustment 5.1708 1.316 21 Failure to Deliver Charge 11.6542 2.967 Parkway Delivery Commitment Incentive ("PDCI") 22 Rate M1 2 Dawn to Parkway demand rate 3.665 3.4665 23 Line 10 x 12 months 43.9800 43.9800 2 | 6 | | 12.3205 | |
| 8 Space charge (p. 2, line 16 x 12) 0.5656 9 13.0471 3.322 Carrying costs (1/2 year) 0.5330 1 10 (line 9 x p. 2, line 23) / 2 0.5330 1 11 Total (line 9 + line 10) 13.5801 3.457 12 Supplemental Gas Sales: 13.5801 3.457 13 Overrun storage withdrawal 0.3732 1 14 Rate T1 - Overrun transportation 1.5546 1 15 Rate T1 - Facility Carbon charge 0.0088 0.0028 16 Total 15.5167 1 17 Rate M1 - Block 1 delivery rate 5.6728 1 18 Rate M1 - Storage rate 0.8018 0.002 19 Rate M1 - Storage rate 0.8008 0.002 20 Failure to Deliver Adjustment 5.1708 1.316 21 Failure to Deliver Charge 11.6542 2.967 22 Rate M12 Dawn to Parkway demand rate 3.665 3.665 23 Line 19 x 12 months | | Injection commodity | 0.1610 | |
| 9 13.0471 3.322 Carrying costs (1/2 year) (line 9 x p. 2, line 23) / 2 0.5330 0 11 Total (line 9 + line 10) 13.5801 3.457 Supplemental Gas Sales: 13.5801 3.457 12 Supplemental inventory 13.5801 3.457 13 Overrun storage withdrawal 0.3732 14 14 Rate T1 - Overrun transportation 1.5546 15 16 Total 0.0088 15.5167 Failure to Deliver: 17 Rate M1 - Block 1 delivery rate 5.6728 18 Rate M1 - Storage rate 0.8018 19 Rate M1 - Storage rate 0.8018 19 Rate M1 - Facility Carbon charge 11.6542 10 Failure to Deliver Adjustment 5.1708 11 Failure to Deliver Charge 11.6542 2 Rate M12 Dawn to Parkway demand rate 3.665 11 Failure to Deliver Charge 0.120 2 Rate M12 Dawn to Parkway (TCPL / EGT) fuel rate (1) 0.025 2 | | | | |
| Carrying costs (1/2 year) 0 (line 9 x p. 2, line 23) / 2 0.5330 11 Total (line 9 + line 10) 13.5801 3.457 Supplemental Gas Sales: 13 0 13.5801 3.457 12 Supplemental inventory 13.5801 3.457 13 Overrun storage withdrawal 0.3732 14 14 Rate T1 - Overrun transportation 1.5546 15 Rate T1 - Facility Carbon charge 0.0088 16 Total 15.5167 Failure to Deliver: 17 Rate M1 - Block 1 delivery rate 5.6728 18 Rate M1 - Storage rate 0.8018 19 Rate M1 - Facility Carbon charge 0.0028 20 Failure to Deliver Adjustment 5.1708 1.316 21 Failure to Deliver Charge 11.6542 2.967 Parkway Delivery Commitment Incentive ("PDCI") 22 Rate M12 Dawn to Parkway demand rate 3.665 23 Line 20 / 365 days 0.120 24 Line 20 / 365 days 0.120 | | | | 3.322 |
| 10 (line 9 x p. 2, line 23) / 2 0.5330 11 Total (line 9 + line 10) 13.5801 12 Supplemental Gas Sales: 13.5801 13 Overrun storage withdrawal 0.3732 14 Rate T1 - Overrun transportation 1.5546 15 Rate T1 - Facility Carbon charge 0.0088 16 Total 15.5167 Failure to Deliver: 17 Rate M1 - Block 1 delivery rate 5.6728 18 Rate M1 - Storage rate 0.8018 19 Rate M1 - Facility Carbon charge 0.0088 0.002 20 Failure to Deliver Adjustment 5.1708 1.316 21 Failure to Deliver Charge 11.6542 2.967 Parkway Delivery Commitment Incentive ("PDCI") 22 Rate M12 Dawn to Parkway demand rate 3.665 23 Line 20 / 365 days 0.120 24 Line 20 / 365 days 0.120 25 Rate M12 Dawn to Parkway (TCPL / EGT) fuel rate (1) 0.025 26 Rate M12 Dawn to Parkway Facility Carbon Charge 0.002 | | Carrving costs (1/2 year) | | |
| 11 Total (line 9 + line 10) 13.5801 3.457 Supplemental Gas Sales: 13.5801 3.457 12 Supplemental inventory 13.5801 13 Overrun storage withdrawal 0.3732 14 Rate T1 - Overrun transportation 1.5546 15 Rate T1 - Facility Carbon charge 0.0088 16 Total 15.5167 Failure to Deliver: 17 Rate M1 - Block 1 delivery rate 5.6728 18 Rate M1 - Storage rate 0.8018 19 Rate M1 - Facility Carbon charge 0.0088 0.002 20 Failure to Deliver Adjustment 5.1708 1.316 21 Failure to Deliver Charge 11.6542 2.967 Parkway Delivery Commitment Incentive ("PDCI") 22 Rate M12 Dawn to Parkway demand rate 3.665 23 Line 20 / 365 days 43.9800 24 Line 20 / 365 days 0.120 25 Rate M12 Dawn to Parkway (TCPL / EGT) fuel rate (1) 0.025 26 Rate M12 Dawn to Parkway Facility Carbon Charge 0.002 | 10 | | 0.5330 | |
| 12 Supplemental inventory 13.5801 13 Overrun storage withdrawal 0.3732 14 Rate T1 - Overrun transportation 1.5546 15 Rate T1 - Facility Carbon charge 0.0088 16 Total 15.5167 Failure to Deliver: 17 Rate M1 - Block 1 delivery rate 5.6728 18 Rate M1 - Storage rate 0.8018 19 Rate M1 - Facility Carbon charge 0.0088 20 Failure to Deliver Adjustment 5.1708 21 Failure to Deliver Charge 11.6542 22 Rate M1 - Parkway demand rate 3.665 23 Line19 x 12 months 43.9800 24 Line 20 / 365 days 0.1225 25 Rate M12 Dawn to Parkway (TCPL / EGT) fuel rate (1) 0.025 26 Rate M12 Dawn to Parkway Facility Carbon Charge 0.002 | | | | 3.457 |
| 12 Supplemental inventory 13.5801 13 Overrun storage withdrawal 0.3732 14 Rate T1 - Overrun transportation 1.5546 15 Rate T1 - Facility Carbon charge 0.0088 16 Total 15.5167 Failure to Deliver: 17 Rate M1 - Block 1 delivery rate 5.6728 18 Rate M1 - Storage rate 0.8018 19 Rate M1 - Facility Carbon charge 0.0088 20 Failure to Deliver Adjustment 5.1708 21 Failure to Deliver Charge 11.6542 22 Rate M1 - Parkway demand rate 3.665 23 Line19 x 12 months 43.9800 24 Line 20 / 365 days 0.1225 25 Rate M12 Dawn to Parkway (TCPL / EGT) fuel rate (1) 0.025 26 Rate M12 Dawn to Parkway Facility Carbon Charge 0.002 | | Supplemental Gas Sales: | | |
| 13 Overrun storage withdrawal 0.3732 14 Rate T1 - Overrun transportation 1.5546 15 Rate T1 - Facility Carbon charge 0.0088 16 Total 15.5167 Failure to Deliver: 17 Rate M1 - Block 1 delivery rate 5.6728 18 Rate M1 - Storage rate 0.8018 19 Rate M1 - Facility Carbon charge 0.0088 0.002 20 Failure to Deliver Adjustment 5.1708 1.316 21 Failure to Deliver Charge 11.6542 2.967 Parkway Delivery Commitment Incentive ("PDCI") 22 Rate M12 Dawn to Parkway demand rate 3.665 23 Line 19 x 12 months 43.9800 24 Line 20 / 365 days 0.120 25 Rate M12 average Dawn to Parkway (TCPL / EGT) fuel rate (1) 0.025 26 Rate M12 Dawn to Parkway Facility Carbon Charge 0.002 | 12 | | 13 5801 | |
| 14Rate T1 - Overrun transportation1.554615Rate T1 - Facility Carbon charge0.008816Total15.5167Failure to Deliver:17Rate M1 - Block 1 delivery rate5.672818Rate M1 - Storage rate0.801819Rate M1 - Facility Carbon charge0.008820Failure to Deliver Adjustment5.170821Failure to Deliver Charge11.654222Rate M12 Dawn to Parkway demand rate3.66523Line 19 x 12 months43.980024Line 20 / 365 days0.12025Rate M12 Dawn to Parkway TCPL / EGT) fuel rate (1)0.02526Rate M12 Dawn to Parkway Facility Carbon Charge0.002 | | | | |
| 15Rate T1 - Facility Carbon charge0.008816Total15.516716Total15.516717Rate M1 - Block 1 delivery rate5.672818Rate M1 - Storage rate0.801819Rate M1 - Facility Carbon charge0.008820Failure to Deliver Adjustment5.170821Failure to Deliver Charge11.654222Rate M12 Dawn to Parkway demand rate3.66523Line 19 x 12 months43.980024Line 20 / 365 days0.12025Rate M12 Dawn to Parkway Facility Carbon Charge0.002 | | | | |
| 16Total15.5167Failure to Deliver:17Rate M1 - Block 1 delivery rate5.672818Rate M1 - Storage rate0.801819Rate M1 - Facility Carbon charge0.008820Failure to Deliver Adjustment5.170821Failure to Deliver Charge11.654222Rate M12 Dawn to Parkway demand rate3.66523Line 19 x 12 months43.980024Line 20 / 365 days0.12025Rate M12 Dawn to Parkway TCPL / EGT) fuel rate (1)0.02526Rate M12 Dawn to Parkway Facility Carbon Charge0.002 | | | | |
| 17Rate M1 - Block 1 delivery rate5.672818Rate M1 - Storage rate0.801819Rate M1 - Facility Carbon charge0.008820Failure to Deliver Adjustment5.170821Failure to Deliver Charge11.6542Parkway Delivery Commitment Incentive ("PDCI")22Rate M12 Dawn to Parkway demand rate3.66523Line 19 x 12 months43.980024Line 20 / 365 days0.12025Rate M12 Dawn to Parkway (TCPL / EGT) fuel rate (1)0.02526Rate M12 Dawn to Parkway Facility Carbon Charge0.002 | | | | |
| 17Rate M1 - Block 1 delivery rate5.672818Rate M1 - Storage rate0.801819Rate M1 - Facility Carbon charge0.008820Failure to Deliver Adjustment5.170821Failure to Deliver Charge11.6542Parkway Delivery Commitment Incentive ("PDCI")22Rate M12 Dawn to Parkway demand rate3.66523Line 19 x 12 months43.980024Line 20 / 365 days0.12025Rate M12 Dawn to Parkway (TCPL / EGT) fuel rate (1)0.02526Rate M12 Dawn to Parkway Facility Carbon Charge0.002 | | Failure to Deliver | | |
| 18Rate M1 - Storage rate0.801819Rate M1 - Facility Carbon charge0.00880.00220Failure to Deliver Adjustment5.17081.31621Failure to Deliver Charge11.65422.967Parkway Delivery Commitment Incentive ("PDCI")22Rate M12 Dawn to Parkway demand rate3.66523Line19 x 12 months43.980024Line 20 / 365 days0.12025Rate M12 Dawn to Parkway (TCPL / EGT) fuel rate (1)0.02526Rate M12 Dawn to Parkway Facility Carbon Charge0.002 | 47 | | E 6709 | |
| 19Rate M1 - Facility Carbon charge0.00880.00220Failure to Deliver Adjustment5.17081.31621Failure to Deliver Charge11.65422.967Parkway Delivery Commitment Incentive ("PDCI")22Rate M12 Dawn to Parkway demand rate3.66523Line19 x 12 months43.980024Line 20 / 365 days0.12025Rate M12 average Dawn to Parkway (TCPL / EGT) fuel rate (1)0.02526Rate M12 Dawn to Parkway Facility Carbon Charge0.002 | | | | |
| 20Failure to Deliver Adjustment5.17081.31621Failure to Deliver Charge11.65422.967Parkway Delivery Commitment Incentive ("PDCI")22Rate M12 Dawn to Parkway demand rate3.66523Line19 x 12 months43.980024Line 20 / 365 days0.12025Rate M12 average Dawn to Parkway (TCPL / EGT) fuel rate (1)0.02526Rate M12 Dawn to Parkway Facility Carbon Charge0.002 | | | | 0.000 |
| 21Failure to Deliver Charge11.65422.967Parkway Delivery Commitment Incentive ("PDCI")22Rate M12 Dawn to Parkway demand rate3.66523Line19 x 12 months43.980024Line 20 / 365 days0.12025Rate M12 average Dawn to Parkway (TCPL / EGT) fuel rate (1)0.02526Rate M12 Dawn to Parkway Facility Carbon Charge0.002 | | | | |
| Parkway Delivery Commitment Incentive ("PDCI")22Rate M12 Dawn to Parkway demand rate3.66523Line19 x 12 months43.980024Line 20 / 365 days0.12025Rate M12 average Dawn to Parkway (TCPL / EGT) fuel rate (1)0.02526Rate M12 Dawn to Parkway Facility Carbon Charge0.002 | | | | |
| 22Rate M12 Dawn to Parkway demand rate3.66523Line19 x 12 months43.980024Line 20 / 365 days0.12025Rate M12 average Dawn to Parkway (TCPL / EGT) fuel rate (1)0.02526Rate M12 Dawn to Parkway Facility Carbon Charge0.002 | 21 | Failure to Deliver Charge | 11.6542 | 2.967 |
| 23Line 19 x 12 months43.980024Line 20 / 365 days0.12025Rate M12 average Dawn to Parkway (TCPL / EGT) fuel rate (1)0.02526Rate M12 Dawn to Parkway Facility Carbon Charge0.002 | | | | _ |
| 24Line 20 / 365 days0.12025Rate M12 average Dawn to Parkway (TCPL / EGT) fuel rate (1)0.02526Rate M12 Dawn to Parkway Facility Carbon Charge0.002 | | • | | |
| 25Rate M12 average Dawn to Parkway (TCPL / EGT) fuel rate (1)0.02526Rate M12 Dawn to Parkway Facility Carbon Charge0.002 | | | | |
| 26 Rate M12 Dawn to Parkway Facility Carbon Charge 0.002 | | | | |
| | | | | |
| 27 Total (line 24 + line 25 + line 26) * (-1) (0.147) | | | _ | |
| | 27 | Total (line 24 + line 25 + line 26) * (-1) | | (0.147) |

Notes:

(1) Exhibit D, Tab 2, Rate Order, Appendix B, Rate M12 Rate Schedule C, p. 1, average of Dawn to Parkway (TCPL / EGT) monthly fuel ratio at October 2020 QRAM Dawn Reference WACOG.

Filed: 2020-10-06 EB-2020-0095 Exhibit D Tab 2 Rate Order Working Papers Schedule 8 Page 4 of 6

4.4403

UNION RATE ZONES Union South Calculation of Supplemental Service Charges Calculation of Minimum & Maximum Charges Effective January 1, 2021

| Particulars | | cents / m ³ |
|------------------------------------|--|------------------------|
| Minimum Charges | | (a) |
| Rate M4 (F) | Minimum annual delivery commodity charge: | |
| | Monthly delivery commodity charge (Rate M4 1st Block) | 1.6256 |
| | Gas Supply Admin Charge | 0.1983 |
| | Minimum annual delivery commodity charge | 1.8239 |
| Rate M4 (I) / M5 | Minimum annual delivery commodity charge: | |
| | Monthly delivery commodity charge (Rate M5 1st Block) | 3.1739 |
| | Gas Supply Admin Charge | 0.1983 |
| | Minimum annual delivery commodity charge | 3.3722 |
| Maximum Charges | | |
| Rate 25 Interruptible | | |
| | Average Rate 10 Firm Delivery Charge | 6.0828 |
| | Percent of Average Firm Delivery Price | 90% |
| | Rate 25 Maximum interruptible delivery commodity charge | 5.4746 |
| | | |
| Rate M7 Interruptible | Maximum interruptible delivery commodity charge: | |
| | Rate M7 firm commodity charge | 0.2507 |
| | Rate M7 firm demand charge commoditized at a Load Factor of 18.68% | 5.9851 |
| | Rate M7 maximum interruptible charge | 6.2358 |
| Rate T1 Interruptible | Maximum interruptible delivery commodity charge | 6.2358 |
| Rate T2 Interruptible | Maximum interruptible delivery commodity charge | 6.2358 |
| Rate M7 - Commissioning and | Decommissioning Rate | |
| Delivery (cents / m ³) | | |
| Monthly Demand (1) | | 33.9994 |
| Annual Demand (line 15 x 12 | | 407.9928 |
| Daily Demand (line 16 / 365 | • / | 1.1178 |
| @ Class Average Firm Load | | 4.1896 |
| Delivery Commodity Charge | (1) | 0.2507 |
| | | |

Notes:

20

21

(1) Appendix A, p.9.

Delivery - Price Adjustment

Total Delivery Commissioning and Decommissioning (line 18 + line 19 + line 20)

Filed: 2020-10-06 EB-2020-0095 Exhibit D Tab 2 Rate Order Working Papers Schedule 8 Page 5 of 6

UNION RATE ZONES Union South Calculation of Supplemental Service Charges Effective January 1, 2021

| Line No. | Particulars | Union Supplies Fuel | Customer Supplies Fuel |
|-------------|--|------------------------|---------------------------|
| | | (a) | (b) |
| | Rate T1 / Rate T2 / Rate T3 - At 100% Load Factor | | |
| | Authorized Storage Overrun (\$ / GJ) | | |
| 1 | Monthly Demand (1) | 1.631 | 1.631 |
| 2 | Annual Demand (line 1 x 12 months) | 19.572 | 19.572 |
| 3 | Daily Demand (line 2 / 365 days) | 0.054 | 0.054 |
| 4 | @ 100% Load Factor | 0.054 | 0.054 |
| 5 | Commodity Charge (2) | 0.041 | 0.012 |
| 6 | Total Storage Overrun (line 4 + line 5) | 0.095 | 0.066 |
| | Rate T1 - At 100% Load Factor | | |
| | Authorized Transportation Overrun (cents / m³) | | |
| 7 | Monthly Demand (3) | 42.6346 | 42.6346 |
| 8 | Annual Demand (line 7 x 12 months) | 511.6152 | 511.6152 |
| 9 | Daily Demand (line 8 / 365 days) | 1.4017 | 1.4017 |
| 10 | @ 100% Load Factor | 1.4017 | 1.4017 |
| 11 | Commodity Charge (4) | 0.1529 | 0.1106 |
| 12 | Total Transportation Overrun (line 10 + line 11) | 1.5546 | 1.5123 |
| | Rate T2 - At 100% Load Factor | | |
| | Authorized Transportation Overrun (cents / m ³) | | |
| 13 | Monthly Demand (5) | 31.9851 | 31.9851 |
| 14 | Annual Demand (line 13 x 12 months) Daily Demand (line 14 / 365 days) | 383.8212 | 383.8212 |
| 15 16 | @ 100% Load Factor | 1.0516 1.0516 | 1.0516 1.0516 |
| 17 | Commodity Charge (6) | 0.0578 | 0.0210 |
| 18 | Total Transportation Overrun (line 16 + line 17) | 1.1094 | 1.0726 |
| | Rate T3 - At 100% Load Factor | | |
| | Authorized Transportation Overrun (cents / m ³) | | |
| 19 | Monthly Demand (7) | 18.7199 | 18.7199 |
| 20 | Annual Demand (line 19 x 12 months) | 224.6388 | 224.6388 |
| 21 | Daily Demand (line 20 / 365 days) | 0.6154 | 0.6154 |
| 22 | @ 100% Load Factor | 0.6154 | 0.6154 |
| 23 | Commodity Charge (8) | 0.1012 | 0.0511 |
| 24 | Total Transportation Overrun (line 22 + line 23) | 0.7166 | 0.6665 |

Notes:

- (1) Appendix A, p. 10.
- (2) Column (a) calculated as WACOG / Heat Value * Overrun Fuel Ratio + Injection Commodity = \$124.046 /10³m³ / 39.28 GJ/10³m³ * 0.918% + \$0.012/GJ.

(3) Appendix A, p.10.

(4) Column (a) calculated as WACOG / 10 * Transportation Fuel Ratio + Firm Commodity Transport = \$124.046 / 10³m³ / 10 * 0.341% + 0.1106 cents/m³.

(5) Appendix A, p.11.

(6) Column (a) calculated as WACOG / 10 * Transportation Fuel Ratio + Firm Commodity Transport = \$124.046 / 10³m³ / 10 * 0.297% + 0.0210 cents/m³.

(7) Appendix A, p.12.

(8) Column (a) calculated as WACOG / 10 * Transportation Fuel Ratio + Firm Commodity Transport = \$124.046 /10³m³ / 10 * 0.404% + 0.0511 cents/m³.

Filed: 2020-10-06 EB-2020-0095 Exhibit D Tab 2 Rate Order Working Papers Schedule 8 Page 6 of 6

UNION RATE ZONES Union South Calculation of Union Supplied Fuel Rates for In-Franchise Semi-Unbundled Rate T1, Rate T2 and Rate T3 Effective January 1, 2021

| Line No. | Particulars | Union Supplies Fuel | Customer Supplies Fuel |
|-------------|---|------------------------|---------------------------|
| | | (a) | (b) |
| | Rate T1 Transportation Service (cents/m ³) | | |
| 1 | Dawn Price as per EB-2020-0095 | 12.4046 | |
| 2 | 2021 Fuel Ratio as per EB-2020-0095 | 0.341% | |
| 3 | Fuel Rate (line 1 x line 2) | 0.0423 | |
| 4 | Firm Transportation Commodity Charge | 0.1106 | 0.1106 |
| 5 | All Volumes | 0.1529 | 0.1106 |
| 6 | Interruptible Transportation Commodity Charge - Maximum | 6.2358 | 6.1935 |
| | Rate T2 Transportation Service (cents/m ³) | | |
| 7 | Dawn Price as per EB-2020-0095 | 12.4046 | |
| 8 | 2021 Fuel Ratio as per EB-2020-0095 | 0.297% | |
| 9 | Fuel Rate (line 7 x line 8) | 0.0368 | |
| 10 | Firm Transportation Commodity Charge | 0.0210 | 0.0210 |
| 11 | All Volumes | 0.0578 | 0.0210 |
| 12 | Interruptible Transportation Commodity Charge - Maximum | 6.2358 | 6.1990 |
| | Rate T3 Transportation Service (cents/m ³) | | |
| 40 | Down Dries on por EB 2020 0005 | 12 4046 | |
| 13 | Dawn Price as per EB-2020-0095 | 12.4046 | |
| 14 | 2021 Fuel Ratio as per EB-2020-0095 | 0.404% | |
| 15 | Fuel Rate (line 13 x line 14) | 0.0501 0.0511 | 0.0511 |
| 16 17 | Firm Transportation Commodity Charge All Volumes | 0.1012 | 0.0511 0.0511 |
| | Rate T1, Rate T2 & Rate T3 Storage Service (\$/GJ) | | |
| | | | |
| 18 | Dawn Price as per EB-2020-0095 | 3.158 | |
| 19 | 2021 Fuel Ratio as per EB-2020-0095 | 0.424% | |
| 20 | Fuel Rate (line 18 x line 19) | 0.013 | |
| 21 | Storage Commodity Charge | 0.012 | 0.012 |
| 22 | All Volumes | 0.025 | 0.012 |
| | Rate T1, Rate T2 & Rate T3 Annual Firm Injection/Withdrawal Right | \$ / GJ | |
| | | (a) | |
| 23 | Customer provides deliverability Inventory Rate | 1.388 (1) | |
| | Inventory Carrying Costs | | |
| 24 | Space | 75,177,124 (2) | |
| 25 | Inventory Percentage | 20% | |
| 26 | Inventory (line 24 x line 25) | 15,035,425 | |
| 27 | Dawn Price as per EB-2020-0095 | 3.158 | |
| 28 | ICC % | 8.17% | |
| 29 | Inventory Carrying Costs (line 26 * line 27 * line 28 / 1000) | 3,879 | |
| 30 | Deliverability Demand Allocation Units | 1,332,764 (3) | |
| 31 | Line 29 / line 30 x 1000 / 12 | 0.243 | |
| 32 | Union provides deliverability Inventory as per EB-2020-0095 (line 23 + line 31) | 1.631 | |

Notes:

(1) EB-2019-0194, Exhibit D, Tab 2, Rate Order, Working Papers, Schedule 5, p.16, line 2, column (o).

(2) EB-2011-0210, Rate Order, Working Papers, Schedule 19, p.2, line 8, column (b).

(3) EB-2011-0210, Rate Order, Working Papers, Schedule 19, p.1, line 5, column (e).

| | | 2020 Base Revenue | 2 | 020 Revenue Change | 5 | 2020 Base Revenue | DSM | PDO | ICM | 2020 Total Revenue |
|------|---|-----------------------|------------------------|------------------------|------------------------|-------------------------------|-------------------|-------------------|-------------------|-------------------------------|
| Line | | EB-2019-0194 | EB-2019-0273 | EB-2020-0077 | EB-2020-0195 | EB-2020-0095 | EB-2019-0194 | EB-2019-0194 | EB-2019-0194 | EB-2020-0095 |
| No. | Particulars (\$000's) | 2020 Rates (1) (a) | Jan-20 QRAM (2) (b) | Apr-20 QRAM (3) (c) | Oct-20 QRAM (4) (d) | 2021 Rates (e) = (sum a:d) | 2020 Rates (f) | 2020 Rates (g) | 2020 Rates (h) | 2021 Rates (i) = (sum e:h) |
| | North Delivery | (4) | | (0) | (3) | (0) = (0011 010) | | (9) | () | () (can ch j |
| 1 | Rate 01 | 160,430 | 118 | (418) | 578 | 160,709 | 6,625 | - | - | 167,333 |
| 2 | Rate 10 | 19,650 | 36 | (126) | 175 | 19,734 | 3,127 | - | - | 22,861 |
| 3 | Rate 20 | 14,712 | 12 | (43) | 59 | 14,741 | 1,753 | - | - | 16,494 |
| 4 | Rate 25 | 5,114 | - | - | - | 5,114 | - | - | - | 5,114 |
| 5 | Rate 100 | 16,852 | 0 | (2) | 2 | 16,852 | 1,147 | - | - | 18,000 |
| 6 | Total In-Franchise North Delivery | 216,759 | 166 | (588) | 814 | 217,150 | 12,652 | - | - | 229,802 |
| | South Delivery & Storage | | | | | | | | | |
| 7 | Rate M1 | 400,304 | 214 | (764) | 1,058 | 400,813 | 27,446 | 11,732 | 7,195 | 447,186 |
| 8 | Rate M2 | 50,874 | 72 | (257) | 356 | 51,045 | 10,658 | 4,470 | 2,595 | 68,768 |
| 9 | Rate M4 | 12,959 | 23 | (81) | 112 | 13,013 | 4,743 | 1,094 | 1,256 | 20,106 |
| 10 | Rate M5A | 10,217 | 29 | (103) | 143 | 10,286 | 522 | 23 | 50 | 10,881 |
| 11 | Rate M7 | 3,934 | 8 | (30) | 42 | 3,954 | 2,034 | 811 | 604 | 7,403 |
| 12 | Rate M9 | 825 | 4 | (13) | 18 | 833 | - | 265 | 61 | 1,159 |
| 13 | Rate M10 | 13 | 0 | (0) | 0 | 13 | - | 2 | 0 | 15 |
| 14 | Rate T1 | 10,508 | 4 | (23) | 21 | 10,510 | 1,569 | 797 | 532 | 13,408 |
| 15 | Rate T2 | 50,997 | 14 | (74) | 64 | 51,000 | 4,725 | 4,115 | 3,258 | 63,098 |
| 16 | Rate T3 | 5,722 | - | - | - | 5,721 | - | 1,240 | 279 | 7,241 |
| 17 | Total In-Franchise South Delivery and Storage | 546,353 | 369 | (1,346) | 1,813 | 547,189 | 51,698 | 24,549 | 15,830 | 639,265 |
| 18 | Total In-franchise Delivery | 763,112 | 534 | (1,933) | 2,627 | 764,338 | 64,350 | 24,549 | 15,830 | 869,067 |

UNION RATE ZONES Summary of Approved 2020 Revenue Changes

Notes:

(1) EB-2019-0194, Exhibit D, Tab 2, Rate Order, Working Papers, Schedule 5, column (I).
(2) EB-2019-0273, Exhibit E, Tab 2, Schedule 2, p. 1, column (a); and EB-2019-0273, Exhibit E, Tab 2, Schedule 3, column (g)

(3) EB-2020-0077, Exhibit E, Tab 2, Schedule 2, p. 1, column (a); and EB-2020-0077, Exhibit E, Tab 2, Schedule 3, column (g)
(4) EB-2020-0195, Exhibit E, Tab 2, Schedule 2, p. 1, column (a); and EB-2020-0195, Exhibit E, Tab 2, Schedule 3, column (g)

Filed: 2020-10-06 EB-2020-0095 Page 241 of 273

Filed: 2020-10-06 EB-2020-0095 Exhibit D Tab 2 Rate Order Working Papers Schedule 9 Page 1 of 2

| Line No. | Particulars (\$000's) <u>North Transportation & Storage</u> | 2020 Base Revenue EB-2019-0194 2020 Rates (1) (a) | EB-2019-0273 Jan-20 QRAM (2) (b) | 2020 Revenue Chang EB-2020-0077 Apr-20 QRAM (3) (c) | es EB-2020-0195 Oct-20 QRAM (4) (d) | 2020 Base Revenue EB-2020-0095 2021 Rates (e) = (sum a:d) | DSM EB-2019-0194 2020 Rates (f) | PDO EB-2019-0194 2020 Rates (g) | ICM EB-2019-0194 2020 Rates (h) | 2020 Total Revenue EB-2020-0095 2021 Rates (i) = (sum e:h) |
|-------------|---|---|--|--|--|---|--|--|--|--|
| 1 | Rate 01 | 66,817 | 66 | (368) | 242 | 66,758 | - | 6 | - | 66,764 |
| 2 | Rate 10 | 19,439 | 23 | (120) | 85 | 19,427 | - | 2 | - | 19,429 |
| 3 | Rate 20 | 6,156 | 10 | (46) | 38 | 6,158 | - | 1 | - | 6,158 |
| 4 | Rate 25 | 450 | 2 | (7) | 6 | 450 | - | - | - | 450 |
| 5 | Rate 100 | 278 | 0 | (1) | 0 | 278 | - | - | - | 278 |
| 6 | Total Northern Transportation and Storage | 93,139 | 101 | (541) | 371 | 93,071 | - | 9 | - | 93,080 |
| 7 | Gas Supply Admin Charge | 6,887 | | - | - | 6,887 | | - | | 6,887 |
| 8 | Total In-Franchise | 863,138 | 635 | (2,475) | 2,998 | 864,297 | 64,350 | 24,558 | 15,830 | 969,034 |
| | Ex-Franchise | | | | | | | | | |
| 9 | Rate M12 | 273,633 | - | - | - | 273,633 | - | 560 | - | 274,193 |
| 10 | Rate M13 | 415 | 1 | (4) | 7 | 418 | - | - | - | 418 |
| 11 | Rate M16 | 1,045 | 4 | (14) | 19 | 1,054 | - | 2 | - | 1,056 |
| 12 | Rate M17 | - | - | - | - | - | - | - | - | - |
| 13 | Rate C1 | 50,834 | - | - | - | 50,834 | - | 167 | - | 51,002 |
| 14 | Total Ex-Franchise | 325,928 | 5 | (18) | 26 | 325,940 | - | 729 | - | 326,669 |
| 15 | Total Union Gas | 1,189,066 | 640 | (2,492) | 3,024 | 1,190,237 | 64,350 | 25,286 | 15,830 | 1,295,703 |

UNION RATE ZONES Summary of Approved 2020 Revenue Changes

Notes:

(1) EB-2019-0194, Exhibit D, Tab 2, Rate Order, Working Papers, Schedule 5, column (I).
(2) EB-2019-0273, Exhibit E, Tab 2, Schedule 2, p. 1, column (a); and EB-2019-0273, Exhibit E, Tab 2, Schedule 3, column (g)
(3) EB-2020-0077, Exhibit E, Tab 2, Schedule 2, p. 1, column (a); and EB-2020-0077, Exhibit E, Tab 2, Schedule 3, column (g)
(4) EB-2020-0195, Exhibit E, Tab 2, Schedule 2, p. 1, column (a); and EB-2020-0195, Exhibit E, Tab 2, Schedule 3, column (g)

Filed: 2020-10-06 EB-2020-0095 Page 242 of 273

Filed: 2020-10-06 EB-2020-0095 Exhibit D Tab 2 Rate Order Working Papers Schedule 9 Page 2 of 2

Filed: 2020-10-06 EB-2020-0095 Page 243 of 273

Filed: 2020-10-06 EB-2020-0095 Exhibit D Tab 2 Rate Order Working Papers Schedule 10 Page 1 of 4

UNION RATE ZONES 2020 and 2021 DSM Budget Allocation by Rate Class

| Line No. | Particulars (\$000s) | Board-Approved 2020 DSM Budget (1) | 2021 DSM Budget (2) | Change |
|-------------|--------------------------------|--|------------------------|---------------|
| | | (a) | (b) | (c) = (b - a) |
| | Union North | | | |
| 1 | Rate 01 | 6,625 | 6,625 | - |
| 2 | Rate 10 | 3,127 | 3,127 | - |
| 3 | Rate 20 | 1,753 | 1,753 | - |
| 4 | Rate 100 | 1,147 | 1,147 | - |
| 5 | Total Union North | 12,652 | 12,652 | - |
| | Union South | | | |
| 6 | Rate M1 | 27,446 | 27,446 | - |
| 7 | Rate M2 | 10,658 | 10,658 | - |
| 8 | Rate M4 | 4,743 | 4,743 | - |
| 9 | Rate M5 | 522 | 522 | - |
| 10 | Rate M7 | 2,034 | 2,034 | - |
| 11 | Rate T1 | 1,569 | 1,569 | - |
| 12 | Rate T2 | 4,725 | 4,725 | - |
| 13 | Total Union South | 51,698 | 51,698 | - |
| 14 | Total Union (line 5 + line 13) | 64,350 | 64,350 | |

Notes:

(1) EB-2019-0194, Exhibit D, Tab 2, Rate Order, Working Papers, Schedule 10, column (b).

(2) 2021 DSM Budget set to equal the 2020 DSM Budget for 2021 Rates as proposed in EB-2019-0271 (2021 DSM Plans).

Filed: 2020-10-06 EB-2020-0095 Exhibit D Tab 2 Rate Order Working Papers Schedule 10 Page 2 of 4

UNION RATE ZONES Derivation of 2021 Demand Side Management ("DSM") Rates

| | | 2021 | 2021 | 2021 |
|----------|---|-----------------------------------|------------|------------------------|
| | | | | |
| Line | | Forecast | DSM | DSM Rate |
| | Darticulara | Usage | Budget (1) | |
| No. | Particulars | (10 ³ m ³) | (\$000s) | (cents / m^3) |
| | Union North | (a) | (b) | (c) = (b / a) |
| | Rate 01 Small Volume General Service | | | |
| | Monthly Delivery Charge | | | |
| 1 | First 100 m ³ | 321,974 | 2,178 | 0.6763 |
| 2 | Next 200 m ³ | 352,380 | 2,178 | 0.6590 |
| 2 | Next 200 m ³ | 134,887 | 852 | 0.6390 |
| | Next 500 m ³ | | 548 | |
| 4 | | 90,338 | | 0.6063 |
| 5 | Over 1,000 m ³ | 123,872 | 725 | 0.5855 |
| 6 | Total Rate 01 | 1,023,451 | 6,625 | 0.6473 |
| | Rate 10 Large Volume General Service | | | |
| | | | | |
| 7 | Monthly Delivery Charge First 1,000 m ³ | 22.746 | 280 | 1 0007 |
| 7 | · | 22,746 | | 1.2327 |
| 8 | Next 9,000 m ³ | 131,356 | 1,314 | 1.0000 |
| 9 | Next 20,000 m ³ | 90,034 | 786 | 0.8726 |
| 10 | Next 70,000 m ³ | 66,079 | 520 | 0.7873 |
| 11 | Over 100,000 m ³ | 48,919 | 227 | 0.4639 |
| 12 | Total Rate 10 | 359,134 | 3,127 | 0.8706 |
| | Rate 20 Medium Volume Firm Service (2) | | | |
| | Delivery Demand Charge | | | |
| 13 | First 70,000 m ³ | 22,373 | 440 | 1.9651 |
| 13 | All over 70,000 m ³ | | 440 700 | 1.1556 |
| 14 | Delivery Commodity Charge | 60,564 | 700 | 1.1550 |
| 15 | | 201 202 | 200 | 0 1067 |
| 15 16 | | 301,892 | 322 | 0.1067 |
| 16 | All over 852,000 m ³ | 384,415 | 291 | 0.0758 |
| 17 | Total Rate 20 | 686,307 | 1,753 | 0.2554 |
| | Rate 100 Large Volume Firm Service (2) | | | |
| 18 | Delivery Demand Charge | 43,881 | 860 | 1.9609 |
| 19 | Delivery Commodity Charge | 1,089,225 | 287 | 0.0263 |
| 20 | Total Rate 100 | 1,089,225 | 1,147 | 0.1053 |
| 20 | | 1,003,220 | 1,177 | 0.1000 |

Notes:

(1) Exhibit D, Tab 2, Rate Order, Working Papers, Schedule 10, p. 1, column (b).

(2) Recovery between demand and commodity rates consistent with approved rate design by rate class.

Filed: 2020-10-06 EB-2020-0095 Exhibit D Tab 2 Rate Order Working Papers Schedule 10 Page 3 of 4

2021 2021 2021 DSM DSM Forecast Line Usage Budget (1) Rate (\$000s) No. Particulars (10³m³) (cents / m³) (b) (c) = (b / a)(a) Union South Rate M1 - Small Volume General Service Monthly Delivery Commodity Charge First 100 m³ 0.9578 1,024,850 9,816 1 2 Next 150 m³ 886,720 8,048 0.9077 9,582 0.7782 3 All over 250 m³ 1,231,298 4 Total - Rate M1 3,142,868 27,446 0.8733 Rate M2 - Large Volume General Service Monthly Delivery Commodity Charge 5 First 1,000 m³ 89,660 0.8641 775 6.000 m³ 0.8477 6 Next 387,949 3,289 7 13,000 m³ 371,413 0.7979 Next 2,964 8 20,000 m³ 0.7389 All over 491,412 3,631 9 Total Rate M2 1,340,433 10,658 0.7951 M4 Firm Commercial/Industrial Contract Rate (2) Monthly Demand Charge 10 First 8,450 m³ 22,504 1,859 8.2590 11 Next 19,700 m³ 22,181 821 3.7031 All over 28,150 m³ 5,323 166 3.1111 12 Monthly Delivery Commodity Charge 13 First Block 707,550 1,897 0.2681 0.0980 14 All remaining use 400 0 0.6699 15 Total Rate M4 707,951 4,743 M5A Interruptible Commercial/Industrial Contract Rate Firm contracts 9.2875 16 Monthly Demand Charge 521 48 Monthly Delivery Commodity Charge 6,033 0.6434 17 39 Interruptible contracts 18 Delivery Commodity Charge (Avg Price) 62,898 434 0.6908 Total Rate M5A 68,930 522 0.7568 19

UNION RATE ZONES

Derivation of 2021 Demand Side Management ("DSM") Rates

Notes:

(1) Exhibit D, Tab 2, Rate Order, Working Papers, Schedule 10, p. 1, column (b).

(2) Recovery between demand and commodity rates consistent with approved rate design by rate class.

Filed: 2020-10-06 EB-2020-0095 Exhibit D Tab 2 Rate Order Working Papers Schedule 10 Page 4 of 4

Derivation of 2021 Demand Side Management ("DSM") Rates 2021 2021 2021 DSM DSM Forecast Line Usage Budget (1) Rate (10³m³) (\$000s) (cents / m³) No. Particulars (a) (b) (c) = (b / a)M7 Special Large Volume Contract Rate Firm Contracts Monthly Demand Charge 44,597 1,806 4.0501 1 2 Monthly Delivery Commodity Charge 514,268 153 0.0298 Interruptible / Seasonal Contracts 3 Monthly Delivery Commodity Charge 80,964 75 0.0922 2,034 4 Total Rate M7 595,232 0.3418 Rate T1 Contract Carriage Service Monthly Demand Charge 5 First 28,150 m³ 14,606 946 6.4755 6 Next 112,720 m³ 533 4.4738 11,904 7 Interruptible Commodity Charge 35,053 91 0.2585 Total Rate T1 35,053 1,569 4.4759 8 Rate T2 Contract Carriage Service Monthly Demand Charge First 140,870 m³ 2.5816 9 59,066 1,525 10 All Over 140,870 m³ 223,234 3,048 1.3655 11 Interruptible Commodity Charge 154,339 152 0.0986 12 Total Rate T2 154,339 4,725 3.0617 13 Total In-franchise 64,350

UNION RATE ZONES

Notes:

(1) Exhibit D, Tab 2, Rate Order, Working Papers, Schedule 10, p. 1, column (b).

UNION RATE ZONES 2020 and 2021 PDO Adjustments Allocation by Rate Class Parkway Delivery Obligation (PDO) Reduction Costs and Parkway Delivery Commitment Incentive (PDCI) Costs

| | | 2020 PDO Adjustment | | 20 | 2021 PDO Adjustment | | | Change | | |
|------|---|---------------------|------------|---------------|---------------------|------------|---------------|---------------|---------------|---------------|
| Line | | Total PDO | Total PDCI | Total | Total PDO | Total PDCI | Total | Total PDO | Total PDCI | Total |
| No. | Particulars (\$000's) | Costs (1) | Costs (2) | Costs | Costs (3) | Costs (4) | Costs | Costs | Costs | Costs |
| | | (a) | (b) | (c) = (a + b) | (d) | (e) | (f) = (d + e) | (g) = (d - a) | (h) = (e - b) | (i) = (g + h) |
| 1 | Rate M1 | 5,700 | 6,032 | 11,732 | 5,780 | 6,328 | 12,108 | 80 | 296 | 376 |
| 2 | Rate M2 | 2,161 | 2,308 | 4,470 | 2,211 | 2,444 | 4,656 | 50 | 136 | 186 |
| 3 | Rate M4 | 510 | 584 | 1,094 | 507 | 605 | 1,112 | (3) | 21 | 18 |
| 4 | Rate M5 - Firm | 2 | 2 | 4 | 2 | 2 | 5 | 1 | 0 | 1 |
| 5 | Rate M5 - Interruptible | 5 | 15 | 20 | 5 | 16 | 21 | 0 | 1 | 1 |
| 6 | Rate M7 - Firm | 376 | 413 | 789 | 413 | 471 | 884 | 37 | 58 | 95 |
| 7 | Rate M7 - Interruptible | 5 | 17 | 22 | 6 | 20 | 26 | 1 | 3 | 4 |
| 8 | Rate M9 | 125 | 140 | 265 | 138 | 165 | 303 | 13 | 25 | 37 |
| 9 | Rate M10 | 1 | 1 | 2 | 1 | 1 | 2 | 0 | 0 | 0 |
| 10 | Rate T1 - Firm | 361 | 418 | 779 | 351 | 426 | 777 | (10) | 8 | (3) |
| 11 | Rate T1 - Interruptible | 4 | 13 | 18 | 4 | 14 | 18 | 0 | 0 | 0 |
| 12 | Rate T2 - Firm | 1,934 | 2,180 | 4,114 | 1,967 | 2,308 | 4,275 | 32 | 128 | 160 |
| 13 | Rate T2 - Interruptible | 0 | 0 | 0 | 3 | 9 | 12 | 3 | 9 | 12 |
| 14 | Rate T3 | 599 | 641 | 1,240 | 606 | 672 | 1,278 | 7 | 31 | 38 |
| 15 | Total South In-franchise | 11,783 | 12,766 | 24,549 | 11,993 | 13,482 | 25,475 | 210 | 716 | 926 |
| 16 | Excess Utility Storage Space | - | - | - | - | - | - | - | - | - |
| 17 | Rate C1 - Firm | 6 | - | 6 | 6 | - | 6 | 0 | - | 0 |
| 18 | Rate C1 - Interruptible | 161 | - | 161 | 174 | - | 174 | 13 | - | 13 |
| 19 | Rate M12 | 560 | - | 560 | 605 | - | 605 | 45 | - | 45 |
| 20 | Rate M13 | - | - | - | - | - | - | - | - | - |
| 21 | Rate M16 | 2 | - | 2 | 2 | - | 2 | 0 | - | 0 |
| 22 | Rate M17 | | | | | | | | | |
| 23 | Total Ex-franchise | 729 | | 729 | 788 | | 788 | 59 | | 59 |
| 24 | Rate 01 | 6 | - | 6 | 6 | - | 6 | 1 | - | 1 |
| 25 | Rate 10 | 2 | - | 2 | 2 | - | 2 | 0 | - | 0 |
| 26 | Rate 20 | 1 | - | 1 | 1 | - | 1 | 0 | - | 0 |
| 27 | Rate 100 | - | - | - | - | - | - | - | - | - |
| 28 | Rate 25 | | | | | | | | | - |
| 29 | Total North In-franchise | 9 | | 9 | 9 | | 9 | 1 | | 1 |
| 30 | Total Costs (line 15 + line 23 + line 29) | 12,521 | 12,766 | 25,286 | 12,790 | 13,482 | 26,272 | 270 | 716 | 985 |

Notes:

(1) EB-2019-0194, Exhibit D, Tab 2, Rate Order, Working Papers, Schedule 11, p.2, column (c).
(2) EB-2019-0194, Exhibit D, Tab 2, Rate Order, Working Papers, Schedule 11, p.2, column (f).

(3)

Exhibit D, Tab 2, Rate Order, Working Papers, Schedule 11, p.2, column (c). Exhibit D, Tab 2, Rate Order, Working Papers, Schedule 11, p.2, column (f). (4)

| | | | PDO Costs | | | PDCI Costs Total Costs | | | Total Costs | |
|------|---|------------------|----------------|---------------|------------------|------------------------|---------------|---------------|---------------|---------------|
| Line | | Dawn-Parkway | Compressor | Total PDO | Dawn-Parkway | Compressor | Total PDCI | Dawn-Parkway | Compressor | Total |
| No. | Particulars (\$000's) | Demand Costs (1) | Fuel Costs (2) | Costs | Demand Costs (3) | Fuel Costs (4) | Costs | Demand Costs | Fuel Costs | Costs |
| | | (a) | (b) | (c) = (a + b) | (d) | (e) | (f) = (d + e) | (g) = (a + d) | (h) = (b + e) | (i) = (g + h) |
| 1 | Rate M1 | 5,501 | 278 | 5,780 | 5,371 | 957 | 6,328 | 10,872 | 1,236 | 12,108 |
| 2 | Rate M2 | 2,095 | 116 | 2,211 | 2,046 | 399 | 2,444 | 4,141 | 515 | 4,656 |
| 3 | Rate M4 | 463 | 44 | 507 | 452 | 153 | 605 | 915 | 197 | 1,112 |
| 4 | Rate M5 - Firm | 2 | 0 | 2 | 2 | 0 | 2 | 4 | 0 | 5 |
| 5 | Rate M5 - Interruptible | - | 5 | 5 | - | 16 | 16 | - | 21 | 21 |
| 6 | Rate M7 - Firm | 386 | 27 | 413 | 376 | 94 | 471 | 762 | 122 | 884 |
| 7 | Rate M7 - Interruptible | - | 6 | 6 | - | 20 | 20 | - | 26 | 26 |
| 8 | Rate M9 | 126 | 12 | 138 | 123 | 41 | 165 | 249 | 53 | 303 |
| 9 | Rate M10 | 1 | 0 | 1 | 1 | 0 | 1 | 2 | 0 | 2 |
| 10 | Rate T1 - Firm | 317 | 34 | 351 | 309 | 117 | 426 | 626 | 151 | 777 |
| 11 | Rate T1 - Interruptible | - | 4 | 4 | - | 14 | 14 | - | 18 | 18 |
| 12 | Rate T2 - Firm | 1,809 | 158 | 1,967 | 1,766 | 542 | 2,308 | 3,575 | 700 | 4,275 |
| 13 | Rate T2 - Interruptible | - | 3 | 3 | - | 9 | 9 | - | 12 | 12 |
| 14 | Rate T3 | 573 | 33 | 606 | 560 | 113 | 672 | 1,133 | 146 | 1,278 |
| 15 | Total South In-franchise | 11,273 | 720 | 11,993 | 11,005 | 2,476 | 13,482 | 22,279 | 3,196 | 25,475 |
| 16 | Excess Utility Storage Space | - | - | - | - | - | - | - | - | - |
| 17 | Rate C1 - Firm | - | 6 | 6 | - | - | - | - | 6 | 6 |
| 18 | Rate C1 - Interruptible | - | 174 | 174 | - | - | - | - | 174 | 174 |
| 19 | Rate M12 | - | 605 | 605 | - | - | - | - | 605 | 605 |
| 20 | Rate M13 | - | - | - | - | - | - | - | - | - |
| 21 | Rate M16 | - | 2 | 2 | - | - | - | - | 2 | 2 |
| 22 | Rate M17 | | | | - | - | | | | |
| 23 | Total Ex-franchise | | 788 | 788 | | | | | 788 | 788 |
| 24 | Rate 01 | - | 6 | - 6 | - | - | - | - | 6 | - 6 |
| 25 | Rate 10 | - | 2 | 2 | - | - | - | - | 2 | 2 |
| 26 | Rate 20 | - | 1 | 1 | - | - | - | - | 1 | 1 |
| 27 | Rate 100 | - | - | - | - | - | - | - | - | - |
| 28 | Rate 25 | | | | | | | | | |
| 29 | Total North In-franchise | | 9 | 9 | | | | | 9 | 9 |
| 30 | Total Costs (line 15 + line 23 + line 29) | 11,273 | 1,517 | 12,790 | 11,005 | 2,476 | 13,482 | 22,279 | 3,993 | 26,272 |

| UNION RATE ZONES | |
|--|---|
| Summary of 2021 Rates Adjustments for | |
| Parkway Delivery Obligation (PDO) Reduction Costs and Parkway Delivery Commitment Incentive (PDCI) Costs | 3 |

<u>Notes:</u> (1)

(2) (3) (4)

Exhibit D, Tab 2, Rate Order, Working Papers, Schedule 11, p.3, column (g). Exhibit D, Tab 2, Rate Order, Working Papers, Schedule 11, p.4, column (d). Exhibit D, Tab 2, Rate Order, Working Papers, Schedule 11, p.6, column (b) + Exhibit D, Tab 2, Rate Order, Working Papers, Schedule 11, p.7, column (b). Exhibit D, Tab 2, Rate Order, Working Papers, Schedule 11, p.6, column (d) + Exhibit D, Tab 2, Rate Order, Working Papers, Schedule 11, p.7, column (d).

| Filed: 2020-10-06 |
|--------------------------------------|
| EB-2020-0095 |
| Page 248 of 273 Filed: 2020-10-06 |
| EB-2020-0095 |
| Exhibit D |
| Tab 2 |
| Rate Order |
| Working Papers |
| Schedule 11 |
| Page 2 of 10 |

Filed: 2020-10-06 EB-2020-0095 Filed: 2020-70-06 of 273 EB-2020-0095 Exhibit D Tab 2 Rate Order Working Papers Schedule 11 Page 3 of 10

| | | Based on 350 | 2 1 | Parkway capacity and the | | | | |
|-------------|-----------------------|--|---|--|---|---|---|--|
| Line No. | Particulars | 2021 Forecast Dawn-Parkway Design Day Demands (10 ³ m ³ /d) (a) | Dawn-Parkway Demand Costs of 200 TJ/d (1) (\$000's) (b) | Dawn-Parkway Demand Costs of 19 TJ/d (2) (\$000's) (c) | Dawn-Parkway Demand Costs of 132 TJ/d (3) (\$000's) (d) | Dawn-Parkway Demand Costs of 350 TJ/d (\$000's) (e) = (b + c + d) | Rate T2 BCD Revenue Credit (\$000's) (f) | Total Demand Costs (\$000's) (g) = (e + f) |
| 1 | Rate M1 | 24,218 | 4,283 | 399 | 2,833 | 7,514 | (2,013) | 5,501 |
| 2 | Rate M2 | 9,225 | 1,631 | 152 | 1,079 | 2,862 | (767) | 2,095 |
| 3 | Rate M4 | 2,037 | 360 | 34 | 238 | 632 | (169) | 463 |
| 4 | Rate M5 Firm | 10 | 2 | 0 | 1 | 3 | (1) | 2 |
| 5 | Rate M5 Interruptible | - | - | - | - | - | - | - |
| 6 | Rate M7 Firm | 1,697 | 300 | 28 | 199 | 527 | (141) | 386 |
| 7 | Rate M7 Interruptible | - | - | - | - | - | - | - |
| 8 | Rate M9 | 555 | 98 | 9 | 65 | 172 | (46) | 126 |
| 9 | Rate M10 | 5 | 1 | 0 | 1 | 1 | (0) | 1 |
| 10 | Rate T1 Firm | 1,394 | 246 | 23 | 163 | 432 | (116) | 317 |
| 11 | Rate T1 Interruptible | - | - | - | - | - | - | - |
| 12 | Rate T2 Firm | 7,964 | 1,408 | 131 | 932 | 2,471 | (662) | 1,809 |
| 13 | Rate T2 Interruptible | - | - | - | - | - | - | - |
| 14 | Rate T3 | 2,523 | 446 | 42 | 295 | 783 | (210) | 573 |
| 15 | Total | 49,627 | 8,776 (4 |) (5) | 5,805 (6) | 15,398 | (4,125) (7) | 11,273 |

UNION RATE ZONES 2021 Delivery Impacts to Union South In-Franchise customers of M12 Demand Costs Based on 350 TJ per day of M12 Dawn-Parkway capacity and the T2 Billing Contract Demand Revenue Cre

Notes:

(1) Allocated in proportion to column (a). Dawn-Parkway capacity of 200 TJ/d as per EB-2019-0194, Exhibit D, Tab 2, Rate Order, Working Papers, Schedule 11, p. 3, column (b).

(2) Allocated in proportion to column (a). Dawn-Parkway capacity of 19 TJ/d as per EB-2019-0194, Exhibit D, Tab 2, Rate Order, Working Papers, Schedule 11, p. 3, column (c).

(3) Allocated in proportion to column (a). Dawn-Parkway capacity of 132 TJ/d as per EB-2019-0194, Exhibit D, Tab 2, Rate Order, Working Papers, Schedule 11, p. 3, column (d).

(4) Calculated as 200 TJ x \$0.120/GJ/d x 365 = \$8.776 million. Rate represents the M12 Dawn-Parkway demand rate per EB-2020-0095.

(5) Calculated as 19 TJ x \$0.120/GJ/d x 365 = \$0.817 million. Rate represents the M12 Dawn-Parkway demand rate per EB-2020-0095.

(6) Calculated as 132 TJ x \$0.120/GJ/d x 365 = \$5.805 million. Rate represents the M12 Dawn-Parkway demand rate per EB-2020-0095.

(7) Allocated in proportion to column (a). Incremental revenue associated with the Rate T2 BCD increase of \$4.125 million calculated at 2021 Rate T2 rates prior to 2021 PDO adjustment.

| Line No. | Particulars | 2021 Forecast Union South Delivery Volumes East of Dawn (10 ³ m ³) | 2021 Forecast Union North Delivery Volumes excl. T-Service and R25 (10 ³ m ³) | Total PDO Reduction Fuel Impact (GJ) | Total Compressor Fuel Cost (1) (\$000's) |
|-------------|-------------------------------------|---|--|---|---|
| INU. | r ai liculais | (10 m) (a) | (10 m) (b) | (C) | $(a) = (c \times 3.158 / 1000)$ |
| | | | | | |
| 1 | Rate M1 | 2,406,084 | - | 88,130 | 278 |
| 2 | Rate M2 | 1,001,962 | - | 36,700 | 116 |
| 3 | Rate M4 | 384,337 | - | 14,077 | 44 |
| 4 | Rate M5 - Firm | 761 | - | 28 | 0 |
| 5 | Rate M5 - Interruptible | 40,239 | - | 1,474 | 5 |
| 6 | Rate M7 - Firm | 236,844 | - | 8,675 | 27 |
| 7 | Rate M7 - Interruptible | 50,841 | - | 1,862 | 6 |
| 8 | Rate M9 | 103,990 | - | 3,809 | 12 |
| 9 | Rate M10 | 391 | - | 14 | 0 |
| 10 | Rate T1 - Firm | 294,006 | - | 10,769 | 34 |
| 11 | Rate T1 - Interruptible | 35,053 | - | 1,284 | 4 |
| 12 | Rate T2 - Firm | 1,362,146 | - | 49,893 | 158 |
| 13 | Rate T2 - Interruptible | 22,760 | - | 834 | 3 |
| 14 | Rate T3 | 283,374 | - , | 10,379 | 33 |
| 15 | Total South In-franchise | 6,222,787 | · | 227,928 | (2) 720 |
| 16 | Excess Utility Storage Space | - | - | - | - |
| 17 | Rate C1 - Firm | - | - | 2,052 | (3) 6 |
| 18 | Rate C1 - Interruptible | - | - | 55,175 | |
| 19 | Rate M12 | - | - | 191,627 | |
| 20 | Rate M13 | - | - | - | - |
| 21 | Rate M16 | - | - | 580 | (6) 2 |
| 22 | Rate M17 | | <u> </u> | - | |
| 23 | Total Ex-franchise | | | 249,435 | 788 |
| 24 | Rate 01 | - | 1,023,451 | 1,991 | 6 |
| 25 | Rate 10 | - | 353,920 | 689 | 2 |
| 26 | Rate 20 | - | 147,928 | 288 | 1 |
| 27 | Rate 100 | - | - | - | - |
| 28 | Rate 25 | | <u> </u> | - | |
| 29 | Total North In-franchise | | 1,525,299 | 2,968 | (7)9 |
| 30 | Total (line 15 + line 23 + line 29) | 6,222,787 | 1,525,299 | 480,331 | 1,517 |

UNION RATE ZONES 2021 Commodity Cost Adjustments based on Parkway Delivery Obligation Reduction of 218 TJ/d and 151 TJ/d of M12 Turnback

Notes:

 (1) Compressor fuel cost based on Oct 2020 QRAM Dawn Reference Price of \$3.158/GJ per EB-2020-0195.
 (2) Exhibit D, Tab 2, Rate Order, Working Papers, Schedule 11, p.5, column (k), line 9. Allocated in proportion to column (a). (2)

 (3) Exhibit D, Tab 2, Rate Order, Working Papers, Schedule 11, p.5, column (k), line 3 +
 (4) Exhibit D, Tab 2, Rate Order, Working Papers, Schedule 11, p.5, column (k), line 4. Exhibit D, Tab 2, Rate Order, Working Papers, Schedule 11, p.5, column (k), line 3 + line 5.

(5) Exhibit D, Tab 2, Rate Order, Working Papers, Schedule 11, p.5, column (k), line 1 + line 2.

Exhibit D, Tab 2, Rate Order, Working Papers, Schedule 11, p.5, column (k), line 7. (6)

Exhibit D, Tab 2, Rate Order, Working Papers, Schedule 11, p.5, column (k), line 8. Allocated in proportion to column (b). (7)

Filed: 2020-10-06 EB-2020-0095 Page 250 of 273

| Line | | | Allocatior | n of Fuel (Upda | ated for PDO) | | Allocation of Fuel (as filed in EB-2011-0210) | | | | | |
|------|---------------------|-----------|------------|-----------------|---------------|-----------------|---|---------|---------|-----------|-----------------|---------------|
| No. | Particulars (GJ) | Dawn | Lobo | Bright | Parkway | Total | Dawn | Lobo | Bright | Parkway | Total | Difference |
| | | (a) | (b) | (c) | (d) | (e) = (a+b+c+d) | (f) | (g) | (h) | (i) | (j) = (f+g+h+i) | (k) = (e - j) |
| 1 | M12 Easterly | 1,133,586 | 665,880 | 798,741 | 1,209,042 | 3,807,250 | 1,135,933 | 644,630 | 772,860 | 1,062,411 | 3,615,834 | 191,415 |
| 2 | M12 Westerly | - | - | - | 1,221 | 1,221 | - | - | - | 1,009 | 1,009 | 212 |
| 3 | C1 LT Easterly | 3,382 | 2,077 | 2,490 | 6,509 | 14,458 | 3,356 | 2,017 | 2,413 | 5,593 | 13,379 | 1,079 |
| 4 | C1 ST Easterly | 227,077 | 122,287 | 149,110 | 303,661 | 802,136 | 226,118 | 116,353 | 141,989 | 262,500 | 746,960 | 55,175 |
| 5 | C1 LT Westerly | - | - | - | 5,691 | 5,691 | - | - | - | 4,718 | 4,718 | 973 |
| 6 | C1 ST Westerly | - | - | - | - | - | - | - | - | - | - | - |
| 7 | M16 to Pool | 145 | 434 | - | - | 580 | - | - | - | - | - | 580 |
| 8 | Infranchise - North | 41,262 | 17,233 | 24,990 | - | 83,484 | 41,084 | 15,975 | 23,457 | - | 80,516 | 2,968 |
| 9 | Infranchise - South | 210,955 | 100,900 | 128,214 | - | 440,069 | 106,631 | 46,265 | 59,245 | - | 212,141 | 227,928 |
| 10 | Total | 1,616,407 | 908,812 | 1,103,546 | 1,526,124 | 5,154,888 | 1,513,121 | 825,240 | 999,964 | 1,336,232 | 4,674,557 | 480,331 |

UNION RATE ZONES Estimated Fuel Impact of the Parkway Delivery Obligated Reduction

Notes:

(1) Sales of Dawn to Parkway transportation services were reduced by 151 TJ per day.

(2) Compressor throughput was adjusted to account for a shift of 219 TJ of delivered supply from Parkway to Dawn and 151 TJ/d of M12 turnback.

(3) Compressor fuel costs increased to reflect the change in flows outlined in note (2).

(4) Based on contract quantities from 2013 Rates filing.

(5) Allocation of fuel is consistent with YCR formula in the current M12 Rate Schedule.

(6) The total fuel excludes C1 Dawn to Dawn-Vector and C1 Dawn to Dawn-TCPL fuel of 31,960 GJ.

Filed: 2020-10-06 EB-2020-0095 Filed: 2020 0 250 of 273 EB-2020-0095 Exhibit D Tab 2 Rate Order Working Papers Schedule 11 Page 6 of 10

UNION RATE ZONES Derivation of the 2021 Sales Service PDCI Costs

| | | Demand | Costs | Commodi | ty Costs | | |
|-------------|-----------------------|---|---|---|--|---|--|
| Line No. | Particulars | 2021 Forecast Dawn-Parkway Design Day Demands (10 ³ m ³ /d) (a) | 11 TJ Sales Service Demand Costs (1) (\$000's) (b) | 2021 Forecast Delivery Volumes East of Dawn (10 ³ m ³) (c) | 11 TJ Sales Service Fuel and UFG Costs (3) (\$000's) (d) | Total Sales Service PDCI Costs (\$000's) (e) = (b + d) | |
| | | | | (-) | | | |
| 1 | Rate M1 | 24,218 | 235 | 2,406,084 | 42 | 277 | |
| 2 | Rate M2 | 9,225 | 90 | 1,001,962 | 17 | 107 | |
| 3 | Rate M4 | 2,037 | 20 | 384,337 | 7 | 26 | |
| 4 | Rate M5 Firm | 10 | 0 | 761 | 0 | 0 | |
| 5 | Rate M5 Interruptible | - | - | 40,239 | 1 | 1 | |
| 6 | Rate M7 Firm | 1,697 | 16 | 236,844 | 4 | 21 | |
| 7 | Rate M7 Interruptible | - | - | 50,841 | 1 | 1 | |
| 8 | Rate M9 | 555 | 5 | 103,990 | 2 | 7 | |
| 9 | Rate M10 | 5 | 0 | 391 | 0 | 0 | |
| 10 | Rate T1 Firm | 1,394 | 14 | 294,006 | 5 | 19 | |
| 11 | Rate T1 Interruptible | - | - | 35,053 | 1 | 1 | |
| 12 | Rate T2 Firm | 7,964 | 77 | 1,362,146 | 24 | 101 | |
| 13 | Rate T2 Interruptible | - | - | 22,760 | 0 | 0 | |
| 14 | Rate T3 | 2,523 | 24 | 283,374 | 5 | 29 | |
| 15 | Total | 49,627 | 482 (2) | 6,222,787 | 108 (| 4) 590 | |

Notes:

(1) Allocated in proportion to column (a). Parkway Delivery Obligation of 11 TJ/d as per Exhibit B, Tab 1, Appendix A, column (g), line 25.

(2) Calculated as $11 \text{ TJ x} \pm 0.120/\text{GJ/d x} = \pm 0.482 \text{ million}$. Rate represents the M12 Dawn-Parkway demand rate per EB-2020-0095.

(3) Allocated in proportion to column (c).

(4) Calculated as 11 TJ x \$0.027/GJ/d x 365 = \$0.108 million. Rate represents the average Dawn-Parkway (TCPL / EGT) fuel rate per EB-2020-0095 Rate M12 Schedule 'C' at October 2020 QRAM Dawn Reference WACOG.

Filed: 2020-10-06 EB-2020-0095 Filed: 2020 0095 EB-2020-0095 Exhibit D Tab 2 Rate Order Working Papers Schedule 11 Page 7 of 10

| | | Demand C | osts | Commodity | | |
|-------------|-----------------------|---|--|---|--|--|
| Line No. | Particulars | 2021 Forecast Dawn-Parkway Design Day Demands (10 ³ m ³ /d) (a) | 240 TJ DP Demand Costs (1) (\$000's) (b) | 2021 Forecast Delivery Volumes East of Dawn (10 ³ m ³) (c) | 240 TJ DP Fuel and UFG Costs (3) (\$000's) (d) | Total DP PDCI Costs (\$000's) (e) = (b + d) |
| 1 | Rate M1 | 24,218 | 5,135 | 2,406,084 | 916 | 6,051 |
| 2 | Rate M2 | 9,225 | 1,956 | 1,001,962 | 381 | 2,337 |
| 3 | Rate M4 | 2,037 | 432 | 384,337 | 146 | 578 |
| 4 | Rate M5 Firm | 10 | 2 | 761 | 0 | 2 |
| 5 | Rate M5 Interruptible | - | - | 40,239 | 15 | 15 |
| 6 | Rate M7 Firm | 1,697 | 360 | 236,844 | 90 | 450 |
| 7 | Rate M7 Interruptible | - | - | 50,841 | 19 | 19 |
| 8 | Rate M9 | 555 | 118 | 103,990 | 40 | 157 |
| 9 | Rate M10 | 5 | 1 | 391 | 0 | 1 |
| 10 | Rate T1 Firm | 1,394 | 296 | 294,006 | 112 | 407 |
| 11 | Rate T1 Interruptible | - | - | 35,053 | 13 | 13 |
| 12 | Rate T2 Firm | 7,964 | 1,689 | 1,362,146 | 518 | 2,207 |
| 13 | Rate T2 Interruptible | - | - | 22,760 | 9 | 9 |
| 14 | Rate T3 | 2,523 | 535 | 283,374 | 108 | 643 |
| 15 | Total | 49,627 | 10,524 (2) | 6,222,787 | 2,368 (4) | 12,891 |

UNION RATE ZONES Derivation of the 2021 Direct Purchase (DP) PDCI Costs

Notes:

(1) Allocated in proportion to column (a). Parkway Delivery Obligation of 249 TJ/d as per Exhibit B, Tab 1, Appendix A, column (g), line 13 + line 19 adjusted by 9 TJ/d to reflect the annual impact of a seasonal Parkway Delivery Obligation.

(2) Calculated as 240 TJ x \$0.120/GJ/d x 365 = \$10.524 million. Rate represents the M12 Dawn-Parkway demand rate per EB-2020-0095.

(3) Allocated in proportion to column (c).

(4) Calculated as 240 TJ x \$0.027/GJ/d x 365 = \$2.368 million. Rate represents the average Dawn-Parkway (TCPL / EGT) fuel rate per EB-2020-0095 Rate M12 Schedule 'C' at October 2020 QRAM Dawn Reference WACOG.

Filed: 2020-10-06 EB-2020-0095 Exhibit D Tab 2 Rate Order Working Papers Schedule 11 Page 8 of 10

UNION RATE ZONES

Deriviation of 2021 Parkway Delivery Obligation ("PDO") Rates

| Line No. | Particulars | 2021 Forecast Usage (10³m³) | 2021 PDO Costs (1) (\$000s) | 2021 PDO Rate (cents / m³) |
|-------------|--|--------------------------------------|--------------------------------------|-------------------------------------|
| <u> </u> | Fatticulars | (a) | (\$0003) (b) | (c) = (b / a) |
| | Union North | (4) | (6) | (0) = (0 / a) |
| | Rate 01 Small Volume General Service | | | |
| | Storage | | | |
| 1 | Union North West | 289,410 | 1 | 0.0003 |
| 2 | Union North East | 734,041 | 5 | 0.0007 |
| 3 | Total Rate 01 | 1,023,451 | 6 | 0.0006 |
| | Rate 10 Large Volume General Service | | | |
| | Storage | | | |
| 4 | Union North West | 85,414 | 0 | 0.0003 |
| 5 | Union North East | 268,505 | 2 | 0.0007 |
| 6 | Total Rate 10 | 353,920 | 2 | 0.0006 |
| | Rate 20 Medium Volume Firm Service (2) | | | |
| | Gas Supply Demand Charge | | | |
| 7 | Union North West | 1,644 | 0 | 0.0122 |
| 8 | Union North East | 7,010 | 1 | 0.0101 |
| 9 | Gas Supply Demand - 20 | 8,654 | 1 | 0.0105 |
| | Storage (\$ / GJ) | | | |
| 10 | Demand | 141,504 | - | - |
| 11 | Commodity | 568,469 | - | - |
| 12 | Total Rate 20 | 709,973 | 1 | - |
| | Rate 100 Large Volume Firm Service (2) Storage (\$ / GJ) | | | |
| 13 | Demand | - | - | - |
| 14 | Commodity | | | |
| 15 | Total Rate 100 | - | - | - |
| | <u>Union South</u> <u>Rate M1 - Small Volume General Service</u> Monthly Delivery Commodity Charge | | | |
| 16 | First 100 m ³ | 1,024,850 | 4,330 | 0.4225 |
| 17 | Next 150 m ³ | 886,720 | 3,551 | 0.4004 |
| 18 | All over 250 m ³ | 1,231,298 | 4,227 | 0.3433 |
| 19 | Total - Rate M1 | 3,142,868 | 12,108 | 0.3852 |

Notes:

(1) Exhibit D, Tab 2, Rate Order, Working Papers, Schedule 11, p. 2, column (i).

(2) Recovery between demand and commodity rates consistent with approved rate design by rate class.

Filed: 2020-10-06 EB-2020-0095 Exhibit D Tab 2 Rate Order Working Papers Schedule 11 Page 9 of 10

UNION RATE ZONES

Deriviation of 2021 Parkway Delivery Obligation ("PDO") Rates

| Line | | 2021 Forecast Usage | 2021 PDO Costs (1) | 2021 PDO Rate |
|------|---|-----------------------------------|--------------------------|---------------------------|
| No. | Particulars | (10 ³ m ³) | (\$000s) | (cents / m ³) |
| | | (a) | (b) | (c) = (b / a) |
| | Rate M2 - Large Volume General Service | | | |
| | Monthly Delivery Commodity Charge | | | |
| 1 | First 1,000 m ³ | 89,660 | 338 | 0.3775 |
| 2 | Next 6,000 m ³ | 387,949 | 1,437 | 0.3703 |
| 3 | Next 13,000 m ³ | 371,413 | 1,295 | 0.3485 |
| 4 | All over 20,000 m ³ | 491,412 | 1,586 | 0.3228 |
| 5 | Total Rate M2 | 1,340,433 | 4,656 | 0.3473 |
| | M4 Firm Commercial/Industrial Contract Rate (2) | | | |
| | Monthly Demand Charge | | | |
| 6 | First 8,450 m ³ | 22,504 | 436 | 1.9365 |
| 7 | Next 19,700 m ³ | 22,181 | 193 | 0.8683 |
| 8 | All over 28,150 m ³ | 5,323 | 39 | 0.7295 |
| | Monthly Delivery Commodity Charge | | | |
| 9 | First Block | 707,550 | 445 | 0.0629 |
| 10 | All remaining use | 400 | 0 | 0.0230 |
| 11 | Total Rate M4 | 707,951 | 1,112 | 0.1571 |
| | M5A Interruptible Commercial/Industrial Contract Rate | | | |
| | Firm contracts | | | |
| 12 | Monthly Demand Charge | 521 | 4 | 0.8185 |
| 13 | Monthly Delivery Commodity Charge | 6,033 | 0 | 0.0065 |
| | Interruptible contracts | | | |
| 14 | Delivery Commodity Charge (Avg Price) | 62,898 | 21 | 0.0329 |
| 15 | Total Rate M5A | 68,930 | 25 | 0.0367 |
| | M7 Special Large Volume Contract Rate | | | |
| | Firm Contracts | | | |
| 16 | Monthly Demand Charge | 44,597 | 762 | 1.7084 |
| 17 | Monthly Delivery Commodity Charge | 514,268 | 122 | 0.0237 |
| | Interruptible / Seasonal Contracts | | | |
| 18 | Monthly Delivery Commodity Charge | 80,964 | 26 | 0.0323 |
| 19 | Total Rate M7 | 595,232 | 910 | 0.1528 |
| | M9 Large Wholesale Service | | | |
| 20 | Monthly Demand Charge | 6,040 | 249 | 4.1269 |
| 21 | Monthly Delivery Commodity Charge | 103,990 | 53 | 0.0514 |
| 22 | Total Rate M9 | 103,990 | 303 | 0.2911 |
| | | | | |

Notes:

(1) Exhibit D, Tab 2, Rate Order, Working Papers, Schedule 11, p. 2, column (i).

(2) Recovery between demand and commodity rates consistent with approved rate design by rate class.

Filed: 2020-10-06 EB-2020-0095 Exhibit D Tab 2 Rate Order Working Papers Schedule 11 Page 10 of 10

UNION RATE ZONES

Deriviation of 2021 Parkway Delivery Obligation ("PDO") Rates

| Line No. 1 2 | Particulars M10 Small Wholesale Service Monthly Delivery Commodity Charge Total Rate M10 | 2021 Forecast Usage (10 ³ m ³) (a) <u>391</u> | 2021 PDO Costs (1) (\$000s) (b) 2 2 | 2021 PDO Rate (cents / m³) (c) = (b / a) 0.5741 0.5741 |
|-----------------------|---|---|---|--|
| | Rate T1 Contract Carriage Service | | | |
| | Monthly Demand Charge | | | |
| 3 | First 28,150 m ³ | 14,606 | 400 | 2.7406 |
| 4 | Next 112,720 m ³ | 11,904 | 225 | 1.8934 |
| 5 | Firm Commodity Charge | 409,921 | 117 | 0.0285 |
| 6 | Interruptible Commodity Charge | 35,053 | 14 | 0.0398 |
| 7 | Customer Supplied Fuel | | 38 (3) | |
| 8 | Total Rate T1 | 444,974 | 795 | 0.1786 |
| 9 10 | Rate T2 Contract Carriage ServiceMonthly Demand ChargeFirst140,870 m³All Over140,870 m³ | 59,066 223,234 | 1,192 2,383 | 2.0182 1.0675 |
| 11 | Firm Commodity Charge | 4,417,252 | 542 | 0.0123 |
| 12 | Interruptible Commodity Charge | 154,339 | 9 | 0.0059 |
| 13 | Customer Supplied Fuel | | 160 (3) | |
| 14 | Total Rate T2 | 4,571,591 | 4,286 | 0.0938 |
| | Rate T3 Contract Carriage Service | | | |
| 15 | Monthly Demand Charge | 28,200 | 1,133 | 4.0166 |
| 16 | Firm Commodity Charge | 283,374 | 113 | 0.0398 |
| 17 | Customer Supplied Fuel | | 33 (3) | |
| 18 | Total Rate T3 | 283,374 | 1,278 | 0.4511 |
| 10 | Ex-Franchise Rate M12 Transportation Service | | | |
| 19 | Customer Supplied Fuel <u>Rate M16 Transportation Service</u> | | 605 (3) | |
| 20 | Customer Supplied Fuel | | 2 (3) | |
| 21 | Rate C1 - Cross Franchise Transportation Service Customer Supplied Fuel | | 181 (3) | |
| 22 | Total PDO Costs | | 26,272 | |

Notes:

(1) Exhibit D, Tab 2, Rate Order, Working Papers, Schedule 11, p. 2, column (i).

(2) Recovery between demand and commodity rates consistent with approved rate design by rate class.

(3) Customer supplied fuel PDO costs are included in the derivation of 2021 fuel ratios shown at Exhibit D, Tab 2, Rate Order, Working Papers, Schedule 7.

Filed: 2020-10-06 EB-2020-0095 Exhibit D Tab 2 Rate Order Working Papers Schedule 12 Page 1 of 1

UNION RATE ZONES Total Upstream Transportation Costs in Union North Rates Effective January 1, 2021

| Line No. | Particulars (\$000s) | Upstream Transportation Costs per EB-2019-0194 (1) | Jan-20 QRAM Update (2) | Apr-20 QRAM Update (3) | Oct-20 QRAM Update (4) | Upstream Transportation Costs per EB-2020-0095 |
|-------------|----------------------------|---|------------------------------|------------------------------|------------------------------|---|
| | | (a) | (b) | (C) | (d) | (e) = (a+b+c+d) |
| | Rate 01 | | | | | |
| 1 | Delivery Rates | 1,836 | - | - | - | 1,836 |
| | Transportation Rates | | | | | |
| 2 | Union North West | 14,647 | 26 | (112) | 82 | 14,642 |
| 3 | Union North East | 11,840 | 27 | (133) | 98 | 11,833 |
| | Storage Rates | | | | | |
| 4 | Union North West | 797 | 6 | (24) | 27 | 807 |
| 5 | Union North East | 17,464 | 7 | (99) | 35 | 17,407 |
| | Rate 10 | | | | | |
| 6 | Delivery Rates | 485 | - | - | - | 485 |
| | Transportation Rates | | | | | |
| 7 | Union North West | 3,942 | 8 | (32) | 25 | 3,942 |
| 8 | Union North East | 4,327 | 10 | (50) | 38 | 4,326 |
| | Storage Rates | | | | | |
| 9 | Union North West | 187 | 2 | (7) | 8 | 190 |
| 10 | Union North East | 4,860 | 3 | (30) | 14 | 4,847 |
| | Rate 20 | | | | | |
| 11 | Delivery Rates | 132 | - | - | - | 132 |
| | Gas Supply Demand | | | | | |
| 12 | Union North West | 1,128 | 3 | (13) | 11 | 1,130 |
| 13 | Union North East | 1,174 | 3 | (12) | 11 | 1,175 |
| | Commodity Transportation 1 | | | | | |
| 14 | Union North West | 741 | 2 | (8) | 8 | 743 |
| 15 | Union North East | 471 | 1 | (8) | 5 | 469 |
| | Bundled Storage | | | | | |
| 16 | Demand | 845 | - | (3) | - | 842 |
| 17 | Commodity | 10 | 0 | (2) | 2 | 11 |
| | Rate 25 | | | | | |
| 18 | Delivery Rates | - | - | - | - | - |
| 19 | Transportation Rates | 433 | 2 | (7) | 6 | 434 |
| 20 | Storage Rates | - | - | - | - | - |

Rate 100

| 21 | Delivery Rates | 9 | - | - | - | 9 |
|----------|---|--------|-----|-------|-----|--------|
| 22 23 | Gas Supply Demand Union North West Union North East | - - | - | - | - | - |
| | Commodity Transportation 1 | | | | | |
| 24 | Union North West | - | - | - | - | - |
| 25 | Union North East | - | - | - | - | - |
| | Bundled Storage | | | | | |
| 26 | Demand | 133 | - | (0) | - | 132 |
| 27 | Commodity | 2 | 0 | (0) | 0 | 2 |
| 28 | Total Union North | 65,460 | 101 | (541) | 371 | 65,391 |

Notes:

(1) EB-2019-0194, Exhibit D, Tab 2, Rate Order, Working Papers, Schedule 12, column (a).

(2) EB-2019-0273, Exhibit E, Tab 2, Schedule 2, column (a).

(3) EB-2020-0077, Exhibit E, Tab 2, Schedule 2, column (a).

(4) EB-2020-0195, Exhibit E, Tab 2, Schedule 2, column (a).

Filed: 2020-10-06 EB-2020-0095 Page 258 of 273 Filed: 2020-10-06 EB-2020-0095 Exhibit D Tab 2 Rate Order Working Papers Schedule 13 Page 1 of 3

UNION RATE ZONES Calculation of 2021 NAC Target Percentage Change to General Service Rate Classes

| Line No. | Particulars (m³) | 2018 Actual NAC (1)(3) (b) | 2019 Actual NAC (1)(3) (b) | NAC Variance (c) = (b - a) | 2021 NAC Target % Change (d) = (c / a) |
|-------------|------------------|-------------------------------------|-------------------------------------|----------------------------------|---|
| 1 | Rate 01 | 2,893 | 2,889 | (4) | -0.1% |
| 2 | Rate 10 | 168,964 | 171,540 | 2,576 | 1.5% |
| 3 | Rate M1 | 2,817 | 2,776 | (41) | -1.5% |
| 4 | Rate M2 | 171,679 | 168,419 | (3,260) | -1.9% |

Notes:

(1) NAC based on 2013 Board-approved 50:50 weather normal methodology.

(2) 2018 actual NAC calculated using 2020 weather normal.

(3) 2019 actual NAC calculated using 2021 weather normal.

Filed: 2020-10-06 EB-2020-0095 Page 259 of 273 Filed: 2020-10-06 EB-2020-0095 Exhibit D Tab 2 Rate Order Working Papers Schedule 13 Page 2 of 3

UNION RATE ZONES Calculation of 2021 NAC Target Percentage Change Volumetric Adjustments to Union North General Service Rate Classes

| Line No. | Particulars (10³m³) | Approved 2020 Billing Units (1) (a) | 2021 NAC Target % Change (2) (b) | Change in Billing Units (c) = (a x b) | Proposed 2021 Billing Units (d) = (a + c) |
|----------------------------|--|---|---|--|---|
| | Rate 01 Delivery | | | | |
| 1 2 3 4 5 | First 100 m ³ Next 200 m ³ Next 200 m ³ Next 500 m ³ All Over 100 m ³ Total Rate 01 Delivery | 272,864 309,830 135,160 92,316 115,194 925,363 | -0.1% -0.1% -0.1% -0.1% | (377) (428) (187) (128) (159) (1,279) | 272,486 309,401 134,973 92,188 115,035 924,083 |
| | Rate 01 Storage | | | | |
| 7 8 | Union North West Union North East | 267,367 657,996 | -0.1% -0.1% | (370) (910) | 266,998 657,086 |
| 9 | Total Rate 01 Storage | 925,363 | | (1,279) | 924,083 |
| | Rate 10 Delivery | | | | |
| 10 11 12 13 14 | First 1,000 m ³ Next 9,000 m ³ Next 20,000 m ³ Next 70,000 m ³ All Over 100,000 m ³ | 25,422 137,252 87,303 66,196 30,447 | 1.5% 1.5% 1.5% 1.5% 1.5% | 388 2,093 1,331 1,009 464 | 25,810 139,344 88,634 67,205 30,911 |
| 15 | Total Rate 10 Delivery | 346,621 | | 5,285 | 351,905 |
| | Rate 10 Storage | | | | |
| 16 17 | Union North West Union North East | 82,889 263,731 | 1.5% 1.5% | 1,264 4,021 | 84,153 267,752 |
| 18 | Total Rate 10 Storage | 346,621 | | 5,285 | 351,905 |

Notes:

(1) EB-2019-0194, Exhibit D, Tab 2, Rate Order, Working Papers, Schedule 5, column (n).

(2) Exhibit D, Tab 2, Rate Order, Working Papers, Schedule 13, p. 1, column (d).

Filed: 2020-10-06 EB-2020-0095 Page 260 of 273 Filed: 2020-10-06 EB-2020-0095 Exhibit D Tab 2 Rate Order Working Papers Schedule 13 Page 3 of 3

UNION RATE ZONES Calculation of 2021 NAC Target Percentage Change Volumetric Adjustments to Union South General Service Rate Classes

| Line No. | Particulars (10³m³) | Approved 2020 Billing Units (1) (a) | 2021 NAC Target % Change (2) (b) | Change in Billing Units (c) = (a x b) | Proposed 2021 Billing Units (d) = (a + c) |
|-------------|--------------------------------|---|---|--|---|
| | Rate M1 Delivery | | | | |
| 1 | First 100 m ³ | 897,770 | -1.5% | (13,067) | 884,704 |
| 2 | Next 150 m ³ | 797,194 | -1.5% | (11,603) | 785,592 |
| 3 | All Over 250 m ³ | 1,285,807 | -1.5% | (18,714) | 1,267,093 |
| 4 | Total Rate M1 Delivery | 2,980,772 | | (43,384) | 2,937,389 |
| 5 | Rate M1 Storage | 2,980,772 | -1.5% | (43,384) | 2,937,389 |
| | Rate M2 Delivery | | | | |
| 6 | First 1,000 m ³ | 63,266 | -1.9% | (1,201) | 62,064 |
| 7 | Next 6,000 m ³ | 307,886 | -1.9% | (5,846) | 302,040 |
| 8 | Next 13,000 m ³ | 347,897 | -1.9% | (6,606) | 341,290 |
| 9 | All Over 20,000 m ³ | 444,454 | -1.9% | (8,440) | 436,014 |
| 10 | Total Rate M2 Delivery | 1,163,503 | | (22,094) | 1,141,409 |
| 11 | Rate M2 Storage | 1,163,503 | -1.9% | (22,094) | 1,141,409 |

Notes:

(1) EB-2019-0194, Exhibit D, Tab 2, Rate Order, Working Papers, Schedule 5, column (n).

(2) Exhibit D, Tab 2, Rate Order, Working Papers, Schedule 13, p. 1, column (d).

Filed: 2020-10-06 EB-2020-0095 Exhibit D Tab 2 Rate Order Working Papers Schedule 14 Page 1 of 10

UNION RATE ZONES

| Line No. | Particulars (\$000's) | 2020 Capital Pass-Through Adjustment (1) (a) | 2021 Capital Pass-Through Adjustment (b) | <u>Change</u> (c) = (b - a) |
|-------------|-------------------------------------|---|---|--------------------------------|
| | Union North In-Franchise | | | |
| 1 | R01 | 3,183 | 3,996 | 813 |
| 2 | R10 | 2,165 | 2,269 | 104 |
| 3 | R20 | 2,180 | 2,238 | 57 |
| 4 | R25 | 395 | 413 | 18 |
| 5 | R100 | 2,459 | 2,488 | 29 |
| 6 | Total Union North In-Franchise | 10,383 | 11,404 | 1,021 |
| | Union South In-Franchise | | | |
| _ | | (1 = 2 2) | . – . | |
| 7 | Rate M1 | (1,500) | 174 | 1,674 |
| 8 | Rate M2 | 2,328 | 2,531 | 203 |
| 9 | Rate M4 | 1,875 | 1,951 | 76 |
| 10 | Rate M5 | (465) | (400) | 66 |
| 11 | Rate M7 | 612 | 608 | (4) |
| 12 | Rate M9 | 117 | 119 | 3 |
| 13 | Rate M10 | 3 | 3 | 0 |
| 14 | Rate T1 | 1,013 | 984 | (29) |
| 15 | Rate T2 | 8,135 | 7,756 | (379) |
| 16 | Rate T3 | 857 | 873 | 15 |
| 17 | Total Union South In-Franchise | 12,975 | 14,600 | 1,625 |
| | Ex-Franchise | | | |
| 18 | Excess Utility Space | (123) | (92) | 31 |
| 19 | Rate M12 | 102,122 | 101,859 | (263) |
| 20 | Rate M13 | (7) | (6) | . í |
| 21 | Rate M16 | 319 | 291 | (28) |
| 22 | Rate M17 | - | - | - |
| 23 | Rate C1 | 2,664 | 2,526 | (138) |
| 24 | Total Ex-franchise | 104,975 | 104,577 | (398) |
| 25 | Gas Supply Admin | (64) | (62) | 2 |
| 26 | Grand Total (line 6 + 17 + 24 + 25) | 128,269 | 130,519 | 2,250 |
| | | | | |

2020 and 2021 Capital Pass-through Adjustments Allocation by Rate Class

Notes:

(1) EB-2019-0194, Exhibit D, Tab 2, Rate Order, Working Papers, Schedule 14, p. 1, column (b).

Filed: 2020-10-06 EB-2020-0095 Page 262 of 273 Filed: 2020-10-06 EB-2020-0095 Exhibit D Tab 2 Rate Order Working Papers Schedule 14 Page 2 of 10

| UNION RATE ZONES |
|--|
| Summary of 2021 Capital Pass-Through Adjustments |
| Allocation to Rate Class by Rate Component |

| Line | | Delivery | Tanana atati | 01 | T -4-1 |
|------|-------------------------------------|-----------------|-----------------------|----------------|-------------------------|
| No. | Particulars (\$000's) | Delivery (a) | Transportation (b) | Storage (c) | Total (d) = (a + b + c) |
| | | () | (~) | | |
| | Union North In-franchise | | | | |
| 1 | Rate 01 | (1,842) | 37 | 5,802 | 3,996 |
| 2 | Rate 10 | 753 | (2) | 1,519 | 2,269 |
| 3 | Rate 20 | 1,840 | (8) | 406 | 2,238 |
| 4 | Rate 25 | 417 | (4) | - | 413 |
| 5 | Rate 100 | 2,462 | (3) | 29 | 2,488 |
| 6 | Total Union North In-Franchise | 3,630 | 20 | 7,755 | 11,404 |
| | Union South In-franchise | | | | |
| 7 | Rate M1 | 798 | - | (624) | 174 |
| 8 | Rate M2 | 2,744 | - | (213) | 2,531 |
| 9 | Rate M4 | 1,983 | - | (32) | 1,951 |
| 10 | Rate M5A | (352) | - | (48) | (400) |
| 11 | Rate M7 | 620 | - | (12) | 608 |
| 12 | Rate M9 | 125 | - | (6) | 119 |
| 13 | Rate M10 | 3 | - | (0) | 3 |
| 14 | Rate T1 | 994 | - | (10) | 984 |
| 15 | Rate T2 | 7,802 | - | (46) | 7,756 |
| 16 | Rate T3 | 890 | - | (18) | 873 |
| 17 | Total Union South In-franchise | 15,608 | <u> </u> | (1,008) | 14,600 |
| | Ex-franchise | | | | |
| 18 | Excess Utility Space | - | (92) | - | (92) |
| 19 | Rate M12 | - | 101,859 | - | 101,859 |
| 20 | Rate M13 | - | (6) | - | (6) |
| 21 | Rate M16 | - | 291 | - | 291 |
| 22 | Rate M17 | - | - | - | - |
| 23 | Rate C1 | - | 2,526 | - | 2,526 |
| 24 | Total Ex-franchise | - | 104,577 | - | 104,577 |
| 25 | Total (line 6 + line 17 + line 24) | 19,238 | 104,596 | 6,747 | 130,581 |
| 26 | Gas Supply Admin | | | | (62) |
| 27 | Total In-franchise and Ex-franchise | | | | 130,519 |

Filed: 2020-10-06 EB-2020-0095 Exhibit D Tab 2 Rate Order Working Papers Schedule 14 Page 3 of 10

UNION RATE ZONES Summary of 2021 Capital Pass-Through Adjustments Allocation to Rate Class by Capital Pass-through Project

| Line No. | Particulars (\$000's) | Parkway Projects (a) | BOP (b) | 2016 D-P Expansion (c) | 2017 D-P Expansion (d) | Panhandle Reinforcement (e) | Sudbury Replacement (f) | Total (g) = sum(a - f) |
|-------------|-------------------------------------|----------------------------|------------|------------------------------|------------------------------|-----------------------------------|-------------------------------|---------------------------|
| | Union North In-franchise | | | | | | | |
| 1 | Rate 01 | 1,822 | (221) | 942 | (559) | (474) | 2,487 | 3,996 |
| 2 | Rate 10 | 634 | (31) | 363 | 127 | (64) | 1,239 | 2,269 |
| 3 | Rate 20 | 111 | (20) | 46 | (101) | (47) | 2,249 | 2,238 |
| 4 | Rate 25 | (29) | (6) | (24) | (63) | (13) | 549 | 413 |
| 5 | Rate 100 | (60) | (15) | (55) | (160) | (35) | 2,813 | 2,488 |
| 6 | Total Union North In-Franchise | 2,477 | (292) | 1,272 | (756) | (633) | 9,337 | 11,404 |
| | Union South In-franchise | | | | | | | |
| 7 | Rate M1 | (1,342) | 2,417 | 262 | (1,788) | 1,573 | (947) | 174 |
| 8 | Rate M2 | 112 | 910 | 512 | 406 | 844 | (253) | 2,531 |
| 9 | Rate M4 | 30 | 298 | 154 | 130 | 1,409 | (70) | 1,951 |
| 10 | Rate M5A | (76) | (10) | (57) | (155) | (13) | (89) | (400) |
| 11 | Rate M7 | 28 | 108 | 80 | 82 | 324 | (15) | 608 |
| 12 | Rate M9 | 15 | 36 | 33 | 38 | (2) | (1) | 119 |
| 13 | Rate M10 | 0 | 1 | 1 | 1 | (0) | (0) | 3 |
| 14 | Rate T1 | (14) | 257 | 57 | 34 | 697 | (46) | 984 |
| 15 | Rate T2 | 46 | 1,927 | 475 | 426 | 4,958 | (76) | 7,756 |
| 16 | Rate T3 | 111 | 247 | 234 | 294 | (9) | (5) | 873 |
| 17 | Total Union South In-franchise | (1,090) | 6,192 | 1,752 | (532) | 9,781 | (1,502) | 14,600 |
| | Ex-franchise | | | | | | | |
| 18 | Excess Utility Space | (31) | (7) | (28) | (2) | (20) | (4) | (92) |
| 19 | Rate M12 | 34,005 | (180) | 22,037 | 46,524 | (329) | (197) | 101,859 |
| 20 | Rate M13 | (1) | (3) | (1) | (2) | (0) | (0) | (6) |
| 21 | Rate M16 | (2) | (0) | (2) | (6) | 302 | (0) | 291 |
| 22 | Rate M17 | - | - | - | - | - | - | - |
| 23 | Rate C1 | (30) | (2) | 1,005 | (49) | 1,603 | (1) | 2,526 |
| 24 | Total Ex-franchise | 33,940 | (192) | 23,011 | 46,465 | 1,556 | (203) | 104,577 |
| 25 | Total (line 6 + line 17 + line 24) | 35,327 | 5,708 | 26,035 | 45,177 | 10,703 | 7,632 | 130,581 |
| 26 | Gas Supply Admin | (26) | (1) | (11) | (23) | (2) | (0) | (62) |
| 27 | Total In-franchise and Ex-franchise | 35,301 | 5,707 | 26,024 | 45,153 | 10,702 | 7,632 | 130,519 |

Filed: 2020-10-06 EB-2020-0095 Exhibit D Tab 2 Rate Order Working Papers Schedule 14 Page 4 of 10

UNION RATE ZONES 2019 - 2023 Parkway West Project Revenue Requirement

| Line | | | Reve | nue Requirem | ent | |
|------|---|---------|---------|--------------|---------|---------|
| No. | Particulars (\$000's) | 2019 | 2020 | 2021 | 2022 | 2023 |
| | | (a) | (b) | (C) | (d) | (e) |
| | Rate Base Investment | | | | | |
| 1 | Capital Expenditures | 1,504 | - | - | - | - |
| 2 | Average Investment (1) | 210,033 | 205,267 | 199,738 | 194,208 | 188,678 |
| | Revenue Requirement Calculation: | | | | | |
| | Operating Expenses: | | | | | |
| 3 | Operating and Maintenance Expenses | 2,121 | 2,163 | 2,206 | 2,250 | 2,295 |
| 4 | Depreciation Expense (2) | 5,508 | 5,532 | 5,532 | 5,532 | 5,532 |
| 5 | Property Taxes | 557 | 568 | 579 | 591 | 602 |
| 6 | Total Operating Expenses (line 3 + line 4 + line 5) | 8,185 | 8,263 | 8,317 | 8,373 | 8,430 |
| | Required Return: | | | | | |
| 7 | Interest Expense | 5,135 | 5,018 | 4,883 | 4,748 | 4,613 |
| 8 | Equity Return | 6,752 | 6,599 | 6,421 | 6,243 | 6,066 |
| 9 | Total Required Return (line 7 + line 8) (3) | 11,887 | 11,617 | 11,304 | 10,991 | 10,678 |
| | Income Taxes: | | | | | |
| 10 | Income Taxes - Equity Return (4) | 2,435 | 2,380 | 2,315 | 2,251 | 2,187 |
| 11 | Income Taxes - Utility Timing Differences (5) | (3,280) | (2,587) | (1,966) | (1,438) | (988) |
| 12 | Total Income Taxes (line 10 + line 11) | (845) | (207) | 350 | 813 | 1,199 |
| | · · · · · · · · · · · · · · · · · · · | | | | | |
| 13 | Total Revenue Requirement (line 6 + line 9 + line 12) | 19,227 | 19,673 | 19,971 | 20,178 | 20,307 |
| 14 | Incremental Project Revenue (6) | - | - | - | - | - |
| 15 | Net Revenue Requirement (line 13 - line 14) | 19,227 | 19,673 | 19,971 | 20,178 | 20,307 |

Notes:

(1) 2019 - 2023 average investment calculated on total project capital expenditures of \$233.1 million.

- (2) Depreciation expense at 2013 Board-approved depreciation rates.
- (3) The required return assumes a capital structure of 36% common equity at the 2013 Board-approved return of 8.93% and 64% long-term debt at the assumed long-term debt rate of 3.82%.
- (4) Taxes related to the equity component of the return at a tax rate of 26.5%.
- (5) Taxes related to the utility timing differences are negative as the capital cost allowance deduction in arriving at taxable income exceeds the provision of book depreciation in the year.
- (6) There is no incremental project revenue associated with the Parkway West project.

Filed: 2020-10-06 EB-2020-0095 Exhibit D Tab 2 Rate Order Working Papers Schedule 14 Page 5 of 10

UNION RATE ZONES

2019 - 2023 Brantford to Kirkwall and Parkway D Compressor Project Revenue Requirement

| Line | | | Reve | nue Requirem | ent | |
|------|---|---------|---------|--------------|---------|---------|
| No. | – Particulars (\$000's) | 2019 | 2020 | 2021 | 2022 | 2023 |
| | | (a) | (b) | (c) | (d) | (e) |
| | Rate Base Investment | | | | | |
| 1 | Capital Expenditures | - | - | - | - | - |
| 2 | Average Investment (1) | 177,700 | 172,704 | 167,709 | 162,713 | 157,718 |
| | Revenue Requirement Calculation: | | | | | |
| | Operating Expenses: | | | | | |
| 3 | Operating and Maintenance Expenses | - | - | - | - | - |
| 4 | Depreciation Expense (2) | 4,995 | 4,995 | 4,995 | 4,995 | 4,995 |
| 5 | Property Taxes | 995 | 995 | 995 | 995 | 995 |
| 6 | Total Operating Expenses (line 3 + line 4 + line 5) | 5,990 | 5,990 | 5,990 | 5,990 | 5,990 |
| | Required Return: | | | | | |
| 7 | Interest Expense | 4,344 | 4,222 | 4,100 | 3,978 | 3,856 |
| 8 | Equity Return | 5,713 | 5,552 | 5,392 | 5,231 | 5,070 |
| 9 | Total Required Return (line 7 + line 8) (3) | 10,057 | 9,774 | 9,492 | 9,209 | 8,926 |
| | Income Taxes: | | | | | |
| 10 | Income Taxes - Equity Return (4) | 2,060 | 2,002 | 1,944 | 1,886 | 1,828 |
| 11 | Income Taxes - Utility Timing Differences (5) | (3,234) | (2,625) | (2,097) | (1,638) | (1,239) |
| 12 | Total Income Taxes (line 10 + line 11) | (1,174) | (623) | (153) | 248 | 589 |
| 13 | Total Revenue Requirement (line 6 + line 9 + line 12) | 14,874 | 15,142 | 15,329 | 15,447 | 15,506 |
| 14 | Incremental Project Revenue (6) | - | - | - | - | - |
| 15 | Net Revenue Requirement (line 13 - line 14) | 14,874 | 15,142 | 15,329 | 15,447 | 15,506 |

Notes:

(1) 2019 - 2023 average investment calculated on total project capital expenditures of \$197.4 million.

- (2) Depreciation expense at 2013 Board-approved depreciation rates.
- (3) The required return assumes a capital structure of 36% common equity at the 2013 Board-approved return of 8.93% and 64% long-term debt at the assumed long-term debt rate of 3.82%.
- (4) Taxes related to the equity component of the return at a tax rate of 26.5%.
- (5) Taxes related to the utility timing differences are negative as the capital cost allowance deduction in arriving at taxable income exceeds the provision of book depreciation in the year.
- (6) Incremental project revenue reflected in rates as an increase to Rate M12 and Rate C1 billing units.

Filed: 2020-10-06 EB-2020-0095 Exhibit D Tab 2 Rate Order Working Papers Schedule 14 Page 6 of 10

UNION RATE ZONES

| 2016 Dawn-Parkway Expansion |
|--|
| 2019 - 2023 Hamilton-Milton Pipeline and Lobo C Compressor Project Revenue Requirement |

| Line | | Revenue Requirement | | | | |
|------|---|---------------------|---------|----------|----------|---------|
| No. | - Particulars (\$000's) | 2019 | 2020 | 2021 | 2022 | 2023 |
| | | (a) | (b) | (C) | (d) | (e) |
| | Rate Base Investment | | | | | |
| 1 | Capital Expenditures | - | - | - | - | - |
| 2 | Average Investment (1) | 323,388 | 315,128 | 306,868 | 298,609 | 290,349 |
| | Revenue Requirement Calculation: | | | | | |
| | Operating Expenses: | | | | | |
| 3 | Operating and Maintenance Expenses | 825 | 847 | 863 | 879 | 898 |
| 4 | Depreciation Expense (2) | 8,261 | 8,261 | 8,261 | 8,261 | 8,261 |
| 5 | Property Taxes | 1,163 | 1,186 | 1,210 | 1,234 | 1,258 |
| 6 | Total Operating Expenses (line 3 + line 4 + line 5) | 10,248 | 10,293 | 10,333 | 10,374 | 10,417 |
| | Required Return: | | | | | |
| 7 | Interest Expense | 6,954 | 6,777 | 6,599 | 6,421 | 6,244 |
| 8 | Equity Return | 10,396 | 10,131 | 9,865 | 9,600 | 9,334 |
| 9 | Total Required Return (line 7 + line 8) (3) | 17,350 | 16,907 | 16,464 | 16,021 | 15,578 |
| | Income Taxes: | | | | | |
| 10 | Income Taxes - Equity Return (4) | 3,754 | 3,658 | 3,562 | 3,466 | 3,370 |
| 11 | Income Taxes - Utility Timing Differences (5) | (6,294) | (5,250) | (4,335) | (3,533) | (2,828) |
| 12 | Total Income Taxes (line 10 + line 11) | (2,540) | (1,592) | (773) | (67) | 542 |
| | | | | <u> </u> | <u> </u> | |
| 13 | Total Revenue Requirement (line 6 + line 9 + line 12) | 25,059 | 25,609 | 26,024 | 26,328 | 26,537 |
| 14 | Incremental Project Revenue (6) | - | - | - | - | - |
| 15 | Net Revenue Requirement (line 13 - line 14) | 25,059 | 25,609 | 26,024 | 26,328 | 26,537 |

Notes:

(1) 2019 - 2023 average investment calculated on total project capital expenditures of \$348.0 million.

(2) Depreciation expense at 2013 Board-approved depreciation rates.

(3) The required return assumes a capital structure of 36% common equity at the 2013 Board-approved return of 8.93% and 64% long-term debt at the assumed long-term debt rate of 3.36%.

(4) Taxes related to the equity component of the return at a tax rate of 26.5%.

(5) Taxes related to the utility timing differences are negative as the capital cost allowance deduction in arriving at taxable income exceeds the provision of book depreciation in the year.

(6) Incremental project revenue reflected in rates as an increase to Rate M12 and Rate C1 billing units.

Filed: 2020-10-06 EB-2020-0095 Exhibit D Tab 2 Rate Order Working Papers Schedule 14 Page 7 of 10

UNION RATE ZONES 2019 - 2023 Burlington to Oakville Project Revenue Requirement

| Line | | Revenue Requirement | | | ent | | |
|------|---|---------------------|---------|---------|--------|--------|--|
| No. | – Particulars (\$000's) | 2019 | 2020 | 2021 | 2022 | 2023 | |
| | | (a) | (b) | (c) | (d) | (e) | |
| | Rate Base Investment | | | | | | |
| 1 | Capital Expenditures | - | - | - | - | - | |
| 2 | Average Investment (1) | 78,277 | 76,545 | 74,814 | 73,082 | 71,351 | |
| | Revenue Requirement Calculation: | | | | | | |
| | Operating Expenses: | | | | | | |
| 3 | Operating and Maintenance Expenses | 16 | 17 | 17 | 17 | 18 | |
| 4 | Depreciation Expense (2) | 1,732 | 1,732 | 1,732 | 1,732 | 1,732 | |
| 5 | Property Taxes | 131 | 132 | 134 | 137 | 140 | |
| 6 | Total Operating Expenses (line 3 + line 4 + line 5) | 1,879 | 1,880 | 1,883 | 1,886 | 1,889 | |
| | Required Return: | | | | | | |
| 7 | Interest Expense | 1,683 | 1,646 | 1,609 | 1,572 | 1,534 | |
| 8 | Equity Return | 2,516 | 2,461 | 2,405 | 2,349 | 2,294 | |
| 9 | Total Required Return (line 7 + line 8) (3) | 4,200 | 4,107 | 4,014 | 3,921 | 3,828 | |
| | Income Taxes: | | | | | | |
| 10 | Income Taxes - Equity Return (4) | 909 | 889 | 868 | 848 | 828 | |
| 11 | Income Taxes - Utility Timing Differences (5) | (1,539) | (1,280) | (1,058) | (869) | (705) | |
| 12 | Total Income Taxes (line 10 + line 11) | (631) | (391) | (190) | (20) | 123 | |
| 13 | Total Revenue Requirement (line 6 + line 9 + line 12) | 5,447 | 5,596 | 5,707 | 5,787 | 5,840 | |
| 14 | Incremental Project Revenue (6) | - | - | - | - | - | |
| 15 | Net Revenue Requirement (line 13 - line 14) | 5,447 | 5,596 | 5,707 | 5,787 | 5,840 | |

Notes:

(1) 2019 - 2023 average investment calculated on total project capital expenditures of \$83.3 million.

(2) Depreciation expense at 2013 Board-approved depreciation rates.

(3) The required return assumes a capital structure of 36% common equity at the 2013 Board-approved return of 8.93% and 64% long-term debt at the assumed long-term debt rate of 3.36%.

(4) Taxes related to the equity component of the return at a tax rate of 26.5%.

(5) Taxes related to the utility timing differences are negative as the capital cost allowance deduction in arriving at taxable income exceeds the provision of book depreciation in the year.

(6) There is no incremental project revenue associated with the Burlington to Oakville project.

Filed: 2020-10-06 EB-2020-0095 Exhibit D Tab 2 Rate Order Working Papers Schedule 14 Page 8 of 10

UNION RATE ZONES

2017 Dawn-Parkway Expansion 2019 - 2023 Lobo D, Bright C and Dawn H Compressor Project Revenue Requirement

| Line | | Revenue Requirement | | | | |
|------|---|---------------------|----------|----------|---------|---------|
| No. | – Particulars (\$000's) | 2019 | 2020 | 2021 | 2022 | 2023 |
| | | (a) | (b) | (C) | (d) | (e) |
| | Rate Base Investment | | | | | |
| 1 | Capital Expenditures | 6,960 | - | - | - | - |
| 2 | Average Investment (1) | 583,664 | 569,784 | 552,367 | 534,951 | 517,534 |
| | Revenue Requirement Calculation: | | | | | |
| | Operating Expenses: | | | | | |
| 3 | Operating and Maintenance Expenses | 1,627 | 1,727 | 1,761 | 1,796 | 1,832 |
| 4 | Depreciation Expense (2) | 17,306 | 17,418 | 17,418 | 17,418 | 17,418 |
| 5 | Property Taxes | 1,089 | 1,089 | 1,089 | 1,089 | 1,089 |
| 6 | Total Operating Expenses (line 3 + line 4 + line 5) | 20,022 | 20,234 | 20,268 | 20,304 | 20,340 |
| | Required Return: | | | | | |
| 7 | Interest Expense | 12,290 | 11,997 | 11,631 | 11,264 | 10,897 |
| 8 | Equity Return | 18,764 | 18,317 | 17,758 | 17,198 | 16,638 |
| 9 | Total Required Return (line 7 + line 8) (3) | 31,053 | 30,315 | 29,388 | 28,462 | 27,535 |
| | Income Taxes: | | | | | |
| 10 | Income Taxes - Equity Return (4) | 6,764 | 6,603 | 6,402 | 6,200 | 5,998 |
| 11 | Income Taxes - Utility Timing Differences (5) | (16,923) | (13,758) | (10,905) | (8,470) | (6,392) |
| 12 | Total Income Taxes (line 10 + line 11) | (10,159) | (7,155) | (4,503) | (2,270) | (394) |
| | | | | | | |
| 13 | Total Revenue Requirement (line 6 + line 9 + line 12) | 40,916 | 43,394 | 45,153 | 46,495 | 47,480 |
| 14 | Incremental Project Revenue (6) | - | - | - | - | - |
| 15 | Net Revenue Requirement (line 13 - line 14) | 40,916 | 43,394 | 45,153 | 46,495 | 47,480 |

Notes:

(1) 2019 - 2023 average investment calculated on total project capital expenditures of \$622.5 million.

(2) Depreciation expense at 2013 Board-approved depreciation rates.

(3) The required return assumes a capital structure of 36% common equity at the 2013 Board-approved return of 8.93% and 64% long-term debt at the assumed long-term debt rate of 3.29%.

(4) Taxes related to the equity component of the return at a tax rate of 26.5%.

(5) Taxes related to the utility timing differences are negative as the capital cost allowance deduction in arriving at taxable income exceeds the provision of book depreciation in the year.

(6) Incremental project revenue reflected in rates as an increase to Rate M12 and Rate C1 billing units.

Filed: 2020-10-06 EB-2020-0095 Exhibit D Tab 2 Rate Order Working Papers Schedule 14 Page 9 of 10

UNION RATE ZONES 2019 - 2023 Panhandle Reinforcement Project Revenue Requirement

| Line | | Revenue Requirement | | | | |
|------|---|---------------------|---------|---------|---------|---------|
| No. | Particulars (\$000's) | 2019 | 2020 | 2021 | 2022 | 2023 |
| | | (a) | (b) | (c) | (d) | (e) |
| | Rate Base Investment | | | | | |
| 1 | Capital Expenditures | 500 | - | - | - | - |
| 2 | Average Investment (1) | 223,844 | 218,902 | 213,957 | 209,013 | 204,069 |
| | Revenue Requirement Calculation: | | | | | |
| | Operating Expenses: | | | | | |
| 3 | Operating and Maintenance Expenses | 16 | 16 | 16 | 17 | 17 |
| 4 | Depreciation Expense (2) | 4,939 | 4,944 | 4,944 | 4,944 | 4,944 |
| 5 | Property Taxes | 1,742 | 1,776 | 1,812 | 1,848 | 1,885 |
| 6 | Total Operating Expenses (line 3 + line 4 + line 5) | 6,697 | 6,737 | 6,773 | 6,809 | 6,846 |
| | Required Return: | | | | | |
| 7 | Interest Expense | 4,713 | 4,609 | 4,505 | 4,401 | 4,297 |
| 8 | Equity Return | 7,196 | 7,037 | 6,878 | 6,719 | 6,560 |
| 9 | Total Required Return (line 7 + line 8) (3) | 11,909 | 11,646 | 11,383 | 11,120 | 10,857 |
| | Income Taxes: | | | | | |
| 10 | Income Taxes - Equity Return (4) | 2,594 | 2,537 | 2,480 | 2,422 | 2,365 |
| 11 | Income Taxes - Utility Timing Differences (5) | (5,145) | (4,366) | (3,691) | (3,106) | (2,598) |
| 12 | Total Income Taxes (line 10 + line 11) | (2,550) | (1,829) | (1,211) | (684) | (233) |
| 13 | Total Revenue Requirement (line 6 + line 9 + line 12) | 16,056 | 16,554 | 16,945 | 17,246 | 17,470 |
| 14 | Incremental Project Revenue (6) | 4,340 | 5,415 | 6,243 | 7,069 | 7,895 |
| 15 | Net Revenue Requirement (line 13 - line 14) | 11,715 | 11,139 | 10,702 | 10,177 | 9,576 |

Notes:

(1) 2019 - 2023 average investment calculated on total project capital expenditures of \$232.8 million.

- (2) Depreciation expense at 2013 Board-approved depreciation rates.
- (3) The required return assumes a capital structure of 36% common equity at the 2013 Board-approved return of 8.93% and 64% long-term debt at the assumed long-term debt rate of 3.29%.
- (4) Taxes related to the equity component of the return at a tax rate of 26.5%.
- (5) Taxes related to the utility timing differences are negative as the capital cost allowance deduction in arriving at taxable income exceeds the provision of book depreciation in the year.
- (6) Incremental project revenue reflected as a reduction to the revenue requirement recovered in rates and includes incremental project transmission and distribution margin.

Filed: 2020-10-06 EB-2020-0095 Exhibit D Tab 2 Rate Order Working Papers Schedule 14 Page 10 of 10

UNION RATE ZONES 2019 - 2023 Sudbury Replacement Project Revenue Requirement

| Line | | Revenue Requirement | | | | |
|------|---|---------------------|--------|--------|--------|--------|
| No. | - Particulars (\$000's) | 2019 | 2020 | 2021 | 2022 | 2023 |
| | ````````````````````````````````` | (a) | (b) | (c) | (d) | (e) |
| | Rate Base Investment | | | | | |
| 1 | Capital Expenditures | - | - | - | - | - |
| 2 | Average Investment (1) | 86,944 | 84,221 | 81,498 | 78,774 | 76,051 |
| | Revenue Requirement Calculation: | | | | | |
| | Operating Expenses: | | | | | |
| 3 | Operating and Maintenance Expenses | - | - | - | - | - |
| 4 | Depreciation Expense (2) | 2,723 | 2,723 | 2,723 | 2,723 | 2,723 |
| 5 | Property Taxes | - | - | - | - | - |
| 6 | Total Operating Expenses (line 3 + line 4 + line 5) | 2,723 | 2,723 | 2,723 | 2,723 | 2,723 |
| | Required Return: | | | | | |
| 7 | Interest Expense | 2,031 | 1,967 | 1,904 | 1,840 | 1,777 |
| 8 | Equity Return | 2,795 | 2,708 | 2,620 | 2,532 | 2,445 |
| 9 | Total Required Return (line 7 + line 8) (3) | 4,826 | 4,675 | 4,524 | 4,373 | 4,221 |
| | Income Taxes: | | | | | |
| 10 | Income Taxes - Equity Return (4) | 1,008 | 976 | 945 | 913 | 881 |
| 11 | Income Taxes - Utility Timing Differences (5) | (763) | (658) | (560) | (468) | (381) |
| 12 | Total Income Taxes (line 10 + line 11) | 245 | 318 | 385 | 446 | 501 |
| 12 | | 240 | 010 | 000 | | |
| 13 | Total Revenue Requirement (line 6 + line 9 + line 12) | 7,794 | 7,716 | 7,632 | 7,542 | 7,446 |
| 14 | Incremental Project Revenue (6) | - | - | - | - | - |
| 15 | Net Revenue Requirement (line 13 - line 14) | 7,794 | 7,716 | 7,632 | 7,542 | 7,446 |
| | | | | | | |

Notes:

- (1) 2019 2023 average investment calculated on total project capital expenditures of \$89.7 million and a net book value of \$88.3 million as of January 1, 2019 per EB-2018-0305 Decision and Order, p. 23.
- (2) Depreciation expense at 2013 Board-approved depreciation rates.
- (3) The required return assumes a capital structure of 36% common equity at the 2013 Board-approved return of 8.93% and 64% long-term debt at the assumed long-term debt rate of 3.65%.
- (4) Taxes related to the equity component of the return at a tax rate of 26.5%.
- (5) Taxes related to the utility timing differences are negative as the capital cost allowance deduction in arriving at taxable income exceeds the provision of book depreciation in the year.
- (6) There is no incremental project revenue associated with the Sudbury Replacement project.

Filed: 2020-10-06 EB-2020-0095 Page 271 of 273

Filed: 2020-10-06 EB-2020-0095 Exhibit D Tab 2 Rate Order Working Papers Schedule 15 Page 1 of 3

UNION RATE ZONES Lost Revenue Adjustment Mechanism ("LRAM") Volume Adjustment for 2021 Rate Calculations Total 2017 DSM Total 2018 DSM 2021 Rates **Total Volume** Line **DSM Volume** DSM Volume No. Particulars (103m3) Adjustment (1) Adjustment (2) Adjustment (a) (b) (c) = (a + b)Union South Rate M4 (19, 619)(19, 810)(39, 429)1 2 (5,753) (12,297) Rate M5 (6,544)3 (631) (498) Rate M7 (1, 129)4 Rate T1 (8,587) (6, 271)(2,316)5 Rate T2 (7,967)(7, 509)(15,476) 6 **Total Union South** (41,032) (35,886) (76,918) Union North (2,564) 7 Rate 20 (575) (3, 139)8 Rate 100 (1,635)(544)(2, 179)(2,210)9 (3, 108)(5,318) **Total Union North** (43,242) 10 Total (line 6 + line 9) (38,994) (82,236)

Notes:

(1) Exhibit D, Tab 2, Rate Order, Working Papers, Schedule 15, p. 2, column (c).

(2) Exhibit D, Tab 2, Rate Order, Working Papers, Schedule 15, p. 3, column (c).

Filed: 2020-10-06 EB-2020-0095 Page 272 of 273

Filed: 2020-10-06 EB-2020-0095 Exhibit D Tab 2 Rate Order Working Papers Schedule 15 Page 2 of 3

UNION RATE ZONES Lost Revenue Adjustment Mechanism ("LRAM") Volume Adjustment for 2021 Rate Calculations

| Line No. | Particulars (10³m³) <u>Union South</u> | 2017 Audited Full Year Impact DSM Volumes (a) | Customer Rate Class Adjustment (1) (b) | Total 2017 DSM DSM Volume Adjustment (c) = (a + b) |
|-------------|---|--|---|---|
| 1 | Rate M4 | (19,314) | (305) | (19,619) |
| 2 | Rate M5 | (3,582) | (2,962) | (6,544) |
| 3 | Rate M7 | (3,899) | 3,267 | (631) |
| 4 | Rate T1 | (6,271) | | (6,271) |
| 5 | Rate T2 | (7,967) | | (7,967) |
| 6 | Total Union South | (41,032) | <u> </u> | (41,032) |
| | Union North | | | |
| 7 | Rate 20 | (706) | 131 | (575) |
| 8 | Rate 100 | (1,504) | (131) | (1,635) |
| Ū | | (1,001) | (101) | (1,000) |
| 9 | Total Union North | (2,210) | - | (2,210) |
| 10 | Total (line 6 + line 9) | (43,242) | · | (43,242) |

Notes:

(1) To attribute the Rate M7 LRAM volumes adjustments to Rate M4 and Rate M5 and the Rate 20 LRAM volumes adjustments to Rate 100 based on the rate class of the customer in Board-approved rates.

Filed: 2020-10-06 EB-2020-0095 Page 273 of 273

Filed: 2020-10-06 EB-2020-0095 Exhibit D Tab 2 Rate Order Working Papers Schedule 15 Page 3 of 3

UNION RATE ZONES Lost Revenue Adjustment Mechanism ("LRAM") Volume Adjustment for 2021 Rate Calculations

| Line No. | Particulars (10 ³ m ³) | 2018 Audited Full Year Impact DSM Volumes (a) | Customer Rate Class Adjustment (1) (b) | Total 2018 DSM DSM Volume Adjustment (c) = (a + b) |
|-------------|---|--|---|---|
| | Union South | | | |
| 1 | Rate M4 | (19,329) | (481) | (19,810) |
| 2 | Rate M5 | (702) | (5,051) | (5,753) |
| 3 | Rate M7 | (6,030) | 5,532 | (498) |
| 4 | Rate T1 | (2,316) | | (2,316) |
| 5 | Rate T2 | (7,509) | | (7,509) |
| 6 | Total Union South | (35,886) | - | (35,886) |
| | Union North | | | |
| 7 | Rate 20 | (2,564) | | (2,564) |
| 8 | Rate 100 | (2,304) | | (544) |
| - | | | | (-) |
| 9 | Total Union North | (3,108) | - | (3,108) |
| 10 | Total (line 6 + line 9) | (38,994) | - | (38,994) |
| | | | | |

Notes:

(1) To attribute the Rate M7 LRAM volumes adjustments to Rate M4 and Rate M5 and the Rate 20 LRAM volumes adjustments to Rate 100 based on the rate class of the customer in Boardapproved rates.